Child Protection AoR Localization Dashboard - Myanmar July - December 2022

Published on: 10 July 2023

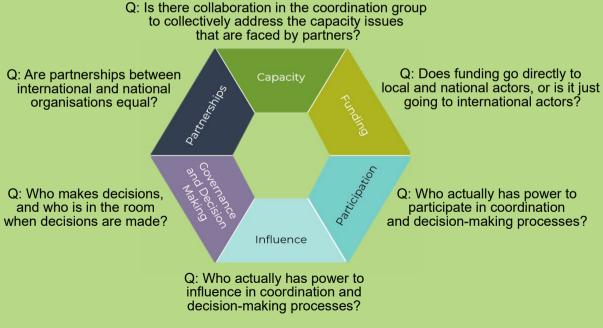
Objective:

This dashboard has been developed for establishing a baseline to track progress of CP AoR towards localization. The dashboard will also sensitize child protection coordination group in Myanmar to issues of localization and provide the basis to create an action plan towards increasing meaningful participation of local and national actors.

Methodology:

- 34 CP AoR partners were invited to participate in a baseline survey in April 2023.
- Survey period: July December 2022
- Survey was conducted around 5 pillars Governance and decision making, Influence and Participation, Partnerships, Funding, Institutional capacity.

Conceptualisation of localisation in the survey:

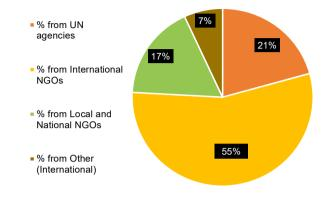


Local/National NGOs INGOs UN Agencies responses

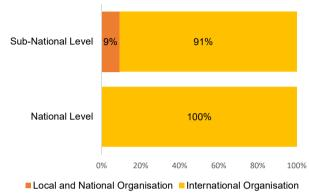


Governance and Decision Making

Membership by different partners in CP AoR



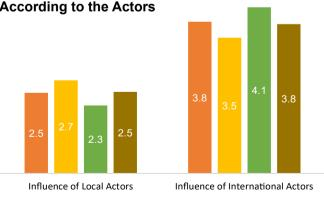
Leadership scenario in National and Subnational Level



Influence

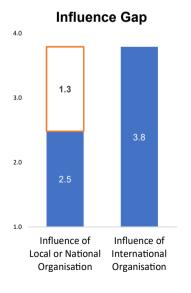
The Ask: On a scale of 1 to 5, how much influence do different organizations have in the CP AoR, where, 1 = No influence, 2 = Limited influence, 3 = Moderate influence, 4 = Influential, 5 = Very highly influential

Perception of Influence Level of Different Actors According to the Actors





- According to: Local or National Organisation
- According to: International NGO
- According to: UN Agency



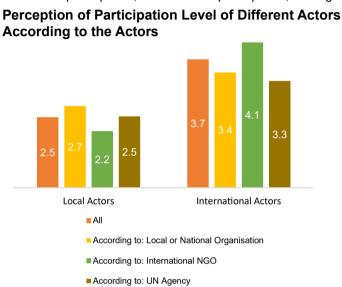
Child Protection AoR Localization Dashboard - Myanmar

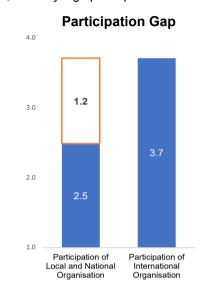
July - December 2022

Published on: 10 July 2023



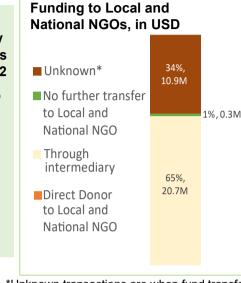
The Ask: On a scale of 1 to 5, how much do different organizations participate in CP AoR where, 1 = No participation, 2 = Limited participation, 3 = Moderate participation, 4 = High participation, 5 = Very high participation





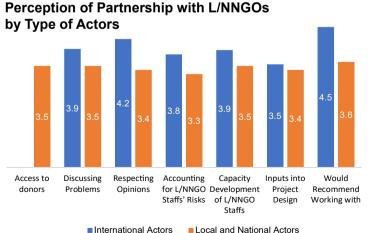






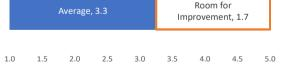
*Unknown transactions are when fund transfer was reported upto INGOs but further transaction to Local/National actors is unknown

Partnerships



Quality of Partnerships

(on a scale of 1-5 across the sector)



13 out of 15 international actors identified in the survey working with L/NNGOs

Capacity

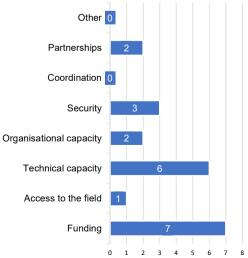
Type of Capacity Strengthening Activities Provided to Local and National Actors by UN Agencies and INGOs



Are UN agencies/INGOs actively approaching Local and National Actors' Staff?



Top Constraints of Local and National Actors



Access to donors = L/NNGO attends meetings with the donor, alongside UN/INGO partners (3 = Sometimes, 4 = Frequently, 5 = Always);
Discussing Problems = how comfortable L/NNGOs are to approach UN/INGO partners to discuss problems (3 = Somewhat comfortable, 4 = Quite comfortable, 5 = Very comfortable);
Respecting Opinions = UN/INGOs respect L/NNGOs partners' point of view (3 = Some respect, 4 = Respectful), 5 = Very respectful);
Accounting for L/NNGOs' risk = Risks to L/NNGO staffs have been adequately taken into account in the partnership (3 = Moderately, 4 = Considerably, 5 = Completely);
Capacity Development of L/NNGOs staffs = by UN/INGO partners (3 = Ad hoc capacity development for organisation, 4 = Occasional capacity development for organisation, 5 = Work very well on capacity development Inputs into Project design = consideration of L/NNGOs and UN/INGOs partners inputs into project design = Consideration of L/NNGOs and UN/INGO partners would recommend others about each other (3 = Unsure, 4 = Likely to recommend, 5 = Very likely to recommend)