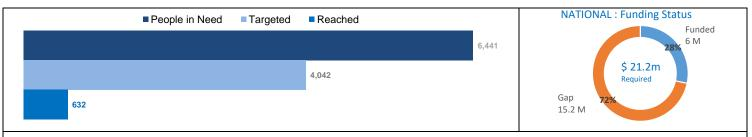
Myanmar: SHAN (North) Nutrition Sector Dashboard 2021 as of July 2021

CLUSTER OBJECTIVES

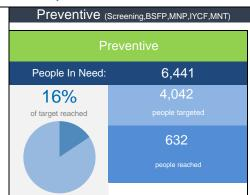
As per the HRP

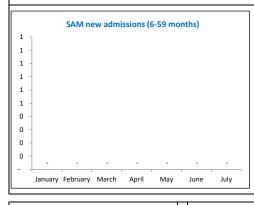
- Specific Objective 1: Children and women with acute malnutrition access appropriate management services.
- 2 Specific objective 2: Nutritionally vulnerable children and women access preventivenutrition-specific services.

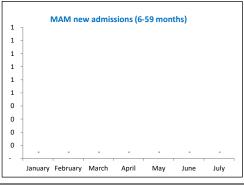


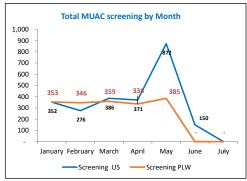
Nutrition Response is Broken Down into Treatment and Preventive Response











1406		
	MNP 6-59 Target	1602
5%	Percentage to target	11%
236	BSFP 6-59 Reached	320
870	BSFP 6-59 Target	1614
27%	Percentage to target	20%
312	TSFP PLW Reached	0
864	TSFP PLW Target	61
36%	Percentage to target	0%
	236 870 27% 312 864	Percentage to target 236 BSFP 6-59 Reached BSFP 6-59 Target Percentage to target 312 TSFP PLW Reached TSFP PLW Target

100% —						
90% —	SPHERE stds Min Cure rate 75%					
80% -	SPHERE Stus Willi Cure rate 75%					
70% —						
60% —						
50% -						
40%						
30% —			PHERE stds Max Defaulte	r rato 1E%		
20% —	STITENE SIUS IVIAX DEIAUILEI TALE 15%					
10% —						
0% —						
	Cured %	Defaulters %	Non respondents %	Dead %		

90% -						
80% -	SPHERE stds Min Cure rate 75%					
70% -						
60% -						
50% -						
40% -						
30% -		SI	PHERE stds Max Defaulter	rate 15%		
30% — 20% —		J.				
20% -						

Updated Date : August 2021 | Data sources : Nutrition Sector

Reporting Partners: CPI, HPA, IRC, KMSS, MHDO, RI , SCI, WCM, WHH, WFP