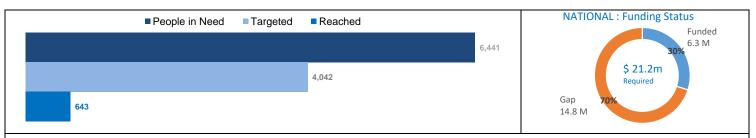
## Myanmar: SHAN (North) Nutrition Sector Dashboard 2021 as of August 2021

## 8

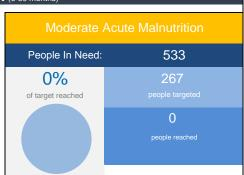
## **CLUSTER OBJECTIVES**

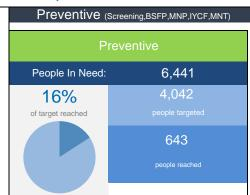
As per the HRP

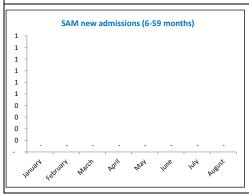
- 1) Specific Objective 1: Children and women with acute malnutrition access appropriate management services.
- 2 Specific objective 2: Nutritionally vulnerable children and women access preventivenutrition-specific services.

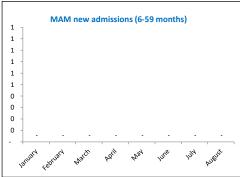


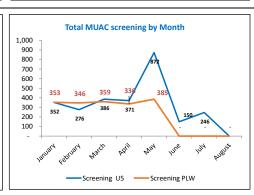
## **Nutrition Response is Broken Down into Treatment and Preventive Response**











MNT PLW Reached	65	MNP 6-59 Reached	331
MNT PLW Target	1406	MNP 6-59 Target	1602
Percentage to target	5%	Percentage to target	21%
BSFP PLW Reached	257	BSFP 6-59 Reached	330
BSFP PLW Target	870	BSFP 6-59 Target	1614
Percentage to target	30%	Percentage to target	20%
IYCF PLW Reached	312	TSFP PLW Reached	0
IYCF PLW Target	864	TSFP PLW Target	61
Percentage to target	36%	Percentage to target	0%

100% —			
90% -		PHERE stds Min Cure rate	750/
80% -	3	PHEKE Stas Will Cure rate	2 /5%
70% —	 		
60%			
0070			
50% —			
50% —		DHEDE etde May Dofaulte	r rato 15%
50% — 40% —	S	PHERE stds Max Defaulte	r rate 15%
50% — 40% — 30% —	S	PHERE stds Max Defaulte	r rate 15%

90% -		
80% -	SPHERE stds Min Cure rate 75%	
70% —	***************************************	
60% —		
50% -		
400/		
40% —		
30%		
	SPHERE stds Max Defaulter rate 15%	5
30% —	SPHERE stds Max Defaulter rate 15%	

Updated Date : September 2021 | Data sources : Nutrition Sector

Reporting Partners: CPI, HPA, IRC, KMSS, MHDO, RI, SCI, WCM, WHH, WFP