
Myanmar: SHAN (North) Nutrition Cluster Dashboard 2022, as of August 2022

CLUSTER OBJECTIVES





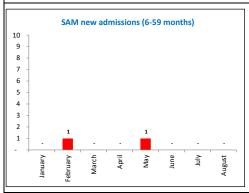


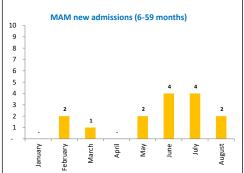


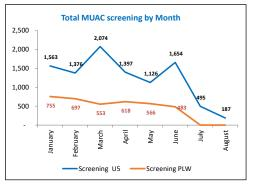
Nutrition Response is Broken Down into Treatment and Preventive Response












| MNT PLW Reached | 111 | MNP 6-59 Reached | 47 |
|----------------------|--------|----------------------|-------|
| MNT PLW Target | 38705 | MNP 6-59 Target | 70373 |
| Percentage to target | 0% | Percentage to target | 0% |
| | | | |
| BSFP PLW Reached | 362 | BSFP 6-59 Reached | 339 |
| BSFP PLW Target | 232 | BSFP 6-59 Target | 463 |
| Percentage to target | 156% | Percentage to target | 73% |
| | | | |
| IYCF PLW Reached | 1065 | TSFP PLW Reached | 0 |
| IYCF PLW Target | 38705 | TSFP PLW Target | 2013 |
| Percentage to target | 2.752% | Percentage to target | 0% |
| | | | |
| | | | |

| | OTF periorilar | ice indicators 6-59 | 9 months (2022) | |
|----------------|----------------|---------------------|---------------------------|-------------|
| 100% — | | | | |
| 90% - | | | PHERE stds Min Cure rate | 750/ |
| 80% - | | 3 | PHEKE Stas Will Cure rate | 175% |
| 70% — | | | | |
| 60% - | | | | |
| 50% - | | | | |
| 40% | | | | |
| | | | PHERE stds Max Defaulte | r rata 1E9/ |
| 30% — | | | | 11416 13% |
| 30% — 20% — | | , | | |
| | 0% | 0% | 0% | 0% |
| 20% — | 0% | | 0% | 0% |



Updated Date: 19 Septembert 2022 | Data sources: Nutrition Sector

Reporting Partners: CPI, HDI, IRC, KMSS, MHDO, MM, SSYCB, SCI, WCM, WHH, WV, UNICEF, WFP