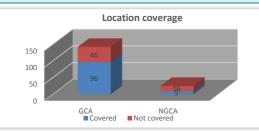
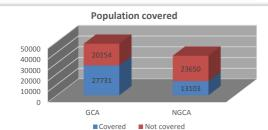
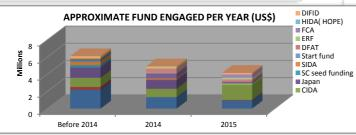


HIGHLIGHT OF THE MONTH

- Release of a WASH situation monitoring report in 105 camps out a total of 152
- > Release of a first water quality data report undertook by WASH cluster members and including water quality test of 346 water points
- > Follow up the impact on wash situation of clashes in Mansi township that led to the displacement of 208 HHs in three IDPs camps,
- > KAP survey carried out by Shalom in Hpakant area with the support of WASH cluster team and including 407 interviewees





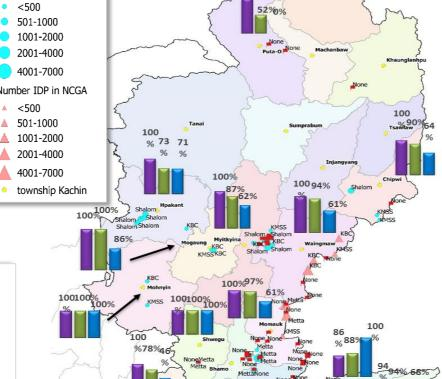


Legend

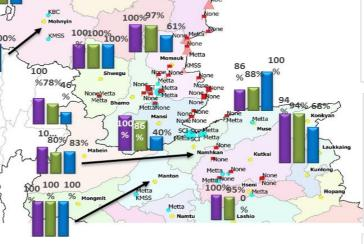
- IDP without Agnecy Number of IDP in GCA
- 9 501-1000
- 0 1001-2000
- 2001-4000
- 4001-7000

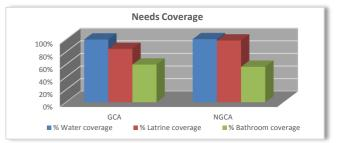
Number IDP in NCGA

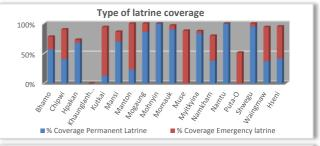
- <500
- **▲** 501-1000
- **1001-2000**
- 2001-4000
- 4001-7000
- township Kachin

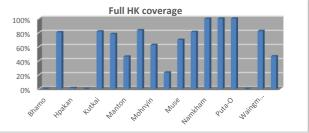


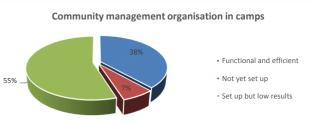
100%













Receive Wash services:

43,769



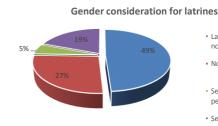
99 500 Water 100% covered: 85,624



Sanitation target 99,500 99.500 Sanitation 100% covered: HP population covered: 78,162 49,868

Limitation of analysis:

- Some location remain undocumented due to
- Wash in school for surrounding camp location under evaluation
- Good Water access reported do not report enough closely about safe drinking water remaing low
- Target 20,000 small scale emergency



- · Latrine shared by families, not separated
- Not separated yet
- Separate, but not clearly perceived
- · Separate, clearly perceived