

This report has been prepared at the request of the Multi-Stakeholder Group (MSG) in charge with the implementation of the Extractive Industries Transparency Initiative in Myanmar (MEITI). The opinion expressed in the report are those of the Independent Administrator and did not reflect the official opinion of the MEITI-MSG. This report has been prepared exclusively for use by EITI Myanmar and must not be used by other parties, nor for any purposes other than those for which it is intended. Neither the authors nor BDO LLP accept or assume any responsibility or duty of care to any third party.

TABLE OF CONTENTS

INTRO	ODUCTION	. 6
Extr	ractive Industries Transparency Initiative	6
EITI	in Myanmar	8
Obje	ective	9
Nati	ure and Extent of our work	9
1.	EXECUTIVE SUMMARY	10
1.1.	Revenue Generated from the Forestry Sector	10
	Contribution to Myanmar Economy	
1.3.	Timber Production	12
1.4.	Timber Sales	12
1.5.	Timber Exports	13
1.6.	Comprehensiveness and Reliability of Data	13
1.7.	Summary of the Reconciliation Results	14
1.8.	Findings and Recommendations	14
2.	APPROACH AND METHODOLOGY	16
2.1.	Scoping Study	16
2.2.	Data Collection	16
2.3.	Reconciliation and Investigation of Discrepancies	17
2.4.	Reliability and Credibility of Data Reported	17
2.5.	Basis and Period of Reporting	19
2.6.	Procedures for the Management and Protection of the Data Collected	19
3.	NON-FINANCIAL INFORMATION	20
3.1.	Forestry Sector in Myanmar	20
3.2.	Legal Framework	51
3.3.	Fiscal Regime	80
3.4.	Budget Process	83
3.5.	Public Finance and Revenues Management Reforms	88
3.6.	Fiscal Devolution	95
3.7.	Revenues Collection	96
3.8.	Beneficial Ownership	99
3.9.	Audit and Assurance Practices	02
4.	DETERMINATION OF THE RECONCILIATION SCOPE	05
4.1.	Selection of Payment Flows	105
4.2.	Selection of Companies	06
4.3.	Selection of SOE1	06
4.4.	Selection of Government Agencies1	06

4.5	. Fiscal	Year	106
4.6	. Level	of Disaggregation	106
4.7	. Other	Considerations	107
5.	REC	ONCILIATION RESULTS	108
5.1	. Forest	try Revenues	108
5.2	. Break	down by Government Agencies	110
5.3	. Break	down by Taxpayer	110
5.4	. Break	down by Payment Flow	111
5.5	. Analys	sis of Forestry Revenues	112
5.6	. Inforn	nation about other companies	118
5.7	. Revie	w of Other Accounts	118
6.	REC	OMMENDATIONS	119
6.1	. New F	Recommendations	119
6.2	. Follov	v up of the Previous Recommendations	126
7.	ANN	IEXES	141
Ann	ex 1:	Production of Minor Forest Products (2008/09 to 2016/17)	142
Ann	ex 2:	Breakdown of Exports by Product and Destination (2016/17)	143
Ann	ex 3:	Employment Data	149
Ann	ex 4:	Detail of Production (FY 2016/17)	151
Ann	ex 5:	Stock balance of Teak and Hardwood (FY 2016/17)	152
Ann	ex 6:	Breakdown of Timber Sales (FY 2016/17)	153
Ann	ex 7:	Details of Hardwood species	162
Ann	ex 8:	Details of Timber seized during the FY 2016/17 by product	163
Ann	ex 9:	Contract Templates	165
Ann	ex 10:	SEE's Profit and Loss Statement	181
Ann	ex 11:	MTE's Financial Statements	182
Ann	ex 11:	Payment Flows Description	190
Ann	ex 13:	Information about other companies	191
Ann	ex 14:	Calendar for Open Tender Sales for the FY 2016/17 (Teak/Hardwood, Logs/Conversions)	194
Ann	ex 15:	Persons Contacted or Involved	195
Ann	ex 16:	Glossary of terms	199

LIST OF TABLES

Table 1: Breakdown of EITI countries by continent	7
Table 2: Breakdown of EITI countries by validation status	7
Table 3: Myanmar Forestry revenues by sub-sector (FY 2016/17)	10
Table 4: Evolution of forestry revenues (FY 2014/15 to 2016/17)	10
Table 5: Timber Sales (FY 2016/17)	12
Table 6: Reconciliation Adjustments (FY 2016/17)	14
Table 7: New recommendations	14
Table 8: Follow-up of the implementation of previous recommendations	15
Table 9: Evolution of forest area over the last decade	20
Table 10: Forest types in Myanmar	21
Table 11: Key indicators about the Forestry sector in Myanmar	22
Table 12: Teak and Hardwood Logs extraction in Myanmar (2008 to 2017)	26
Table 13: Summary of Steps, related documents and responsible actors	27
Table 14: Breakdown of Myanmar's GDP by sector (FYs 2016/17 and 2017/18)	30
Table 15: Breakdown of Myanmar's revenues by source (FY 2016/17)	30
Table 16: Timber exports (FYs 2016/17 and 2017/18) (FD data)	31
Table 17: Timber exports (FYs 2016/17 and 2017/18) (CSO data)	32
Table 18: Breakdown of timber exports by product (FYs 2016/17 and 2017/18)	32
Table 19: Breakdown of exports volume and value by destination (FYs 2016/17 and 2017/18)	32
Table 20: Employment data in Myanmar (2017)	33
Table 21: Employment in the forestry sector (FY 2016/17)	33
Table 22: Volumes of hardwood and teak harvested by region/state (FY 2016/17)	34
Table 23: Stock of teak at the beginning and end of FYs 2016/17 to 2017/18	34
Table 24: Stock of hardwood at the beginning and end of FYs 2016/17 to 2017/18	35
Table 25: Evolution of plantation of teak trees between 2008/09 and 2016/17	36
Table 26: Evolution of plantation of hardwood trees between 2008/09 and 2016/17	37
Table 27: Breakdown of Timber sales	39
Table 28: Top 5 - Sales in US\$ (For Export) Figures in US\$ million	40
Table 29: Top 5 - Sales in MMK (For Local) Figures in US\$ million	40
Table 30: List of Sales in USD (For Export) reviewed	41
Table 31: List of Sales in MMK (For Local) reviewed	42
Table 32: List of minor forest products	44
Table 33: Breakdown of timber seized by Authority (FY 2016/17)	46
Table 34: Evolution of Timber Seized	47
Table 35: Definition of the WGI	49

Table 36: Worldwide Governance Indicators (2018, 2017 and 2008)	50
Table 37: MONREC's organisation structure	52
Table 38: Major Tree Species in Myanmar	59
Table 39: Round Logs Process	59
Table 40: MTE income statement	65
Table 41: MTE's Balance Sheet	65
Table 42: Laws and regulations governing the forestry sector in Myanmar	66
Table 43: Key findings of the Stakeholder Mapping Report (2016)	77
Table 44: Definition of common taxes	80
Table 45: Royalties' tariffs	82
Table 46: Objectives of IRD strategic plan (2014/20)	90
Table 47: IRD reform journey's strategic outcomes	91
Table 48: Focus areas and strategic objectives of the CRMS	94
Table 49: List of PEP	100
Table 50: Reconciliation Coverage Rate	108
Table 51: Breakdown of tax payments by Government Agencies	110
Table 52: Breakdown of Tax Payments by Taxpayer	110
Table 53: Breakdown of tax payments by payment flow	111
Table 54: Breakdown of royalties by State and Region	112
Table 55: Breakdown of commercial tax by State and Region	114
Table 56: Breakdown of Income tax by quarter	115
Table 57: Breakdown of State Contribution by quarter	116
Table 58: Monthly evolution of MTE's OA (EV 2016/17)	118

LIST OF FIGURES

Figure 1: Evolution of EITI Countries (2007 to 2020)	6
Figure 2: EITI Process	8
Figure 3: Timeline of MEITI	8
Figure 4: Evolution of forestry revenues (FYs 2014/15 to 2016/17) (Figures in MMK billion)	. 11
Figure 5: Macro-economic indicators for the forestry sector (FY 2016/17)	. 11
Figure 6: Timber Sales (FY 2016/17)	. 12
Figure 7: Evolution of Timber sales (2014/15 to 2016/17) Figures in US\$ million	. 12
Figure 8: Timber exports (FY 2014/15 to 2016/17) (US\$ Million)	. 13
Figure 9: Follow-up of the implementation of previous recommendations	. 15
Figure 10: Evolution of forest area over the last decade	. 20
Figure 11: Forest types in Myanmar	. 21
Figure 12: Teak and Hardwood Logs Extraction in Myanmar (2008 to 2017) in Hoppus ton	. 26
Figure 13: Flow chart for private export of timber products	. 29
Figure 14: Breakdown of exports value by destination (FY 2016/17)	. 32
Figure 15: Evolution of plantation of teak trees between 2008/09 and 2016/17	. 36
Figure 16: Evolution of plantation of hardwood trees between 2008/09 and 2016/17	. 37
Figure 17: Breakdown of timber sales by product	. 39
Figure 18: Breakdown of timber sales by Currency	. 39
Figure 19: Evolution of Timber Seized	. 47
Figure 20: Geographic distribution of CMRS	. 47
Figure 21: Pictures of seizure operations	. 48
Figure 22: China's Imports of Timber Products from Myanmar (2005-2017)	. 48
Figure 23: MONREC's organisation structure	. 53
Figure 24: FD's organisation structure	. 54
Figure 25: Brief history of MTE	. 55
Figure 26: Organisation of MTE	. 55
Figure 27: Extraction department's organisation structure	. 56
Figure 28: Export Marketing and Milling Department's organisation structure	. 56
Figure 29: MTE Agencies map	. 58
Figure 30: Sales process	. 61
Figure 31: Figure Achievements of CF	. 68
Figure 32: CF area (Hectares) in Myanmar (1996/97 - 2018/19)	. 69
Figure 33: Budget Preparing Process	. 84
Figure 34: Structure of the Union Fund Account (UFA) for FY 2012/13	. 85
Figure 35: Operation of UFA	. 87

Figure 36: Operation of UFA and UGDA	8/
Figure 37: Monthly consolidated A/C of UFA	88
Figure 38: Revenue flow chart	98
Figure 39: Reconciliation coverage rate	108
Figure 40: Breakdown of tax payments by Government Agencies	110
Figure 41: Breakdown of tax payments by Taxpayer	110
Figure 42: Breakdown of tax payments by payment flow	111
Figure 43: Breakdown of royalties by State and Region	112
Figure 44: Evolution of royalties between 2014/15 and 2016/17 (in MMK billion)	113
Figure 45: Breakdown of commercial tax by State and Region	114
Figure 46: Evolution of Commercial tax between 2014/15 and 2016/17 (in MMK billion)	114
Figure 47: Evolution of Income tax between 2014/15 and 2016/17 (in MMK billion)	115
Figure 48: Evolution of State contribution between 2014/15 and 2016/17 (in MMK billion)	116

INTRODUCTION

Extractive Industries Transparency Initiative

The Extractive Industries Transparency Initiative (EITI) is a global Standard to promote open and accountable management of natural resources. It seeks to strengthen government and company systems, inform public debates and enhance trust. In each implementing country, it is supported by a coalition of governments, companies and civil society organisations working together.

The EITI Standard sets out the requirements which countries need to meet in order to be recognised, through validation, as having made Satisfactory progress', 'Meaningful progress', 'Inadequate progress' or 'No progress'. The Standard is overseen by the International EITI Secretariat, which comprises members from Government Agencies, extractive companies and civil society organisations.¹

EITI was first announced at the World Summit on Sustainable Development in Johannesburg in 2002 (the Earth Summit 2002) and was officially launched in London in 2003. EITI is currently implemented in 53 countries around the world.

Figure 1 below show the evolution of EITI Countries over the years. Niger was the last country to join EITI in February 2020.²

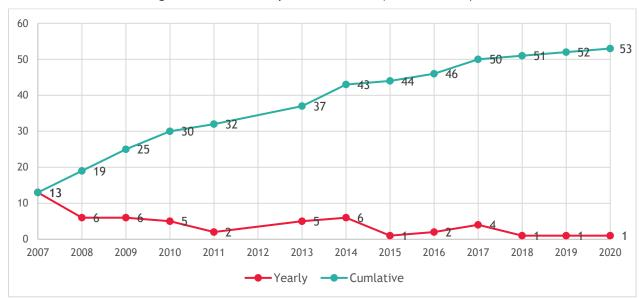


Figure 1: Evolution of EITI Countries (2007 to 2020)

Tables 1 and 2 below show the breakdown of EITI countries by continent and validation status.

¹ https://eiti.org/

² https://eiti.org/news/niger-rejoins-eiti

Table 1: Breakdown of EITI countries by continent

Continent	Africa	Asia	South America	Europe	Oceania
Number	25	10	10	7	1
%	48%	19%	19%	13%	2%
List of countries	1. Burkina Faso 2. Cameroon 3. Central African Republic 4. Chad 5. DRC 6. Ethiopia 7. Ghana 8. Ivory Coast 9. Liberia 10. Madagascar 11. Malawi 12. Mali 13. Mauritania 14. Mozambique 15. Niger 16. Nigeria 17. Republic of Congo 18. Republic of Guinea 19. São Tomé and Príncipe 20. Senegal 21. Seychelles 22. Sierra Leone 23. Tanzania 24. Togo 25. Zambia	 Afghanistan Indonesia Iraq Kazakhstan Kyrgyz Republic Philippines Mongolia Myanmar Tajikistan Timor Leste 	1. Argentina 2. Colombia 3. Dominican Republic 4. Guatemala 5. Guyana 6. Honduras 7. Mexico 8. Peru 9. Suriname 10. Trinidad and Tobago	1. Albania 2. Armenia 3. Germany 4. Netherlands 5. Norway 6. Ukraine 7. United Kingdom	1. Papua New Guinea

Table 2: Breakdown of EITI countries by validation status

Continent	Satisfactory	Meaningful	Inadequate (suspended)	Yet to be assessed
Number	8	33	6	6
%	15%	63%	11%	11%
List of countries	 Colombia Germany Mongolia Nigeria Norway Philippines Senegal Timor-Leste 	 Albania Burkina Faso Cameroon Chad Dominican Republic DRC Indonesia Iraq Ivory Coast Liberia Ethiopia Ghana Guinea Honduras Kazakhstan Madagascar Malawi Mali Mauritania Mozambique Myanmar Papua New Guinea Peru Republic of the Congo São Tomé and Príncipe Seychelles Sierra Leone Tanzania Togo Ukraine United Kingdom 	 Afghanistan Central African Republic Guatemala Kyrgyz Republic Mexico Tajikistan 	 Argentina Armenia Guyana Netherlands Niger Suriname.

The methodology we followed for this EITI project included six (6) phases as shown in Figure 2 below.

Phase II Phase III Phase IV Phase V Phase VI Phase I Completion Scoping Capacity Analysis and Data General building Study collection investigation of and reporting awareness and planning discrepancies Scoping and Initial EITI Report Inception Reconciliation Reports Report

Figure 2: EITI Process

EITI in Myanmar

The EITI timeline in Myanmar (MEITI) is summarised in Figure 3 below.¹

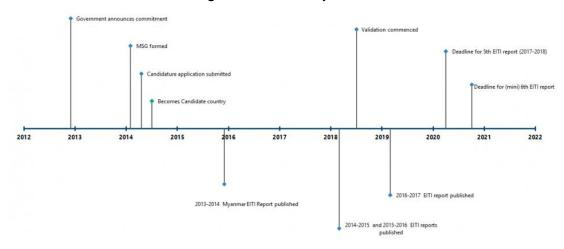


Figure 3: Timeline of MEITI

Myanmar is among the very few EITI countries which include the forestry sector within their reconciliation scope. To date two Reports have been published covering the FYs 2014/15 and 2015/16. The current assignment aims to produce the third and fourth Reports covering the FYs 2016/17 and 2017/18 of the Myanmar Forestry sector.

¹ https://eiti.org/myanmar

Objective

The purpose of this Report is to reconcile the data provided by companies operating in the forestry sector (hereafter referred to as "Companies") with the data provided by relevant Government Ministries and Bodies (hereinafter referred to as "Government Agencies").

The overall objectives of the reconciliation exercise are to assist the Government of the Union of Myanmar (GOUM) in identifying the positive contribution that the forestry sector makes to the economic and social development of the country and to realise its potential through improved resource governance that encompasses and fully implements the EITI principles and criteria.

Nature and Extent of our work

We have performed our work in accordance with the International Auditing Standards applicable to related services (ISRS 4400 Engagements to perform agreed upon procedures regarding Financial Information). The procedures performed were those set out in the ToR and in the Request for Proposal as approved by MSG.

The reconciliation procedures carried out were not designed to constitute an audit or review in accordance with International Standards on Auditing or International Standards on Review Engagements and as a result we do not express any assurance on the transactions beyond the explicit statements set out in this report. Had we performed additional procedures other matters might have come to our attention that would have been reported to you.

The Report consists of six sections presented as follows:

- 1. Executive summary
- 2. Approach and methodology
- 3. Non-Financial information
- 4. Determination of the reconciliation scope
- 5. Reconciliation results
- 6. Recommendations

Reported data disaggregated by company, Government Agency and revenue stream are included as Annexes to this Report. The amounts in this Report are stated in **Myanmar Kyat (MMK) million or billion**, unless otherwise stated.

This Report incorporates information received up to 9 **April 2020**. Any information received after this date has not been included in the Report.

1. EXECUTIVE SUMMARY

This Report summarises information about the reconciliation of tax and non-tax revenues from the forestry sector in Myanmar as part of the EITI implementation. Additionally, this Report includes the reconciliation of cash flows contributed by MTE to the State budget.

1.1. Revenue Generated from the Forestry Sector

Total revenues collected from the forestry sector amounted to MMK 480 billion (or US\$ 381 million) during the FY 2016/17. The revenue stream from the forestry sector comprises mainly timber. The contribution of Non-Timber Forestry Products (NTFP) is less than 1%.

Details of these revenue streams are set out in Table 3 below:

Table 3: Myanmar Forestry revenues by sub-sector (FY 2016/17)

Revenue stream	Reconciliation status	Paid by	Paid to	Total in MMK billion	Equivalent in USD million	%
Income Tax (IT)	Reconciled	MTE	IRD	19.76	15.68	4.12%
State Contribution (SC)	Reconciled	MTE	TD	15.81	12.54	3.29%
Commercial Tax (CT)	Reconciled	MTE	IRD	24.71	19.60	5.15%
Special Goods Tax (SGT)	Reconciled	MTE	IRD	50.75	40.26	10.57%
Royalties	Reconciled	MTE	FD	5.78	4.59	1.20%
Other revenues	Unilateral disclosure	Private	FD	2.39	1.89	0.50%
Dividends	Reconciled	FPJVC	FD	0.03	0.02	0.01%
Revenues from Timber				119.22	94.58	24.84%
Revenues from NTFP and others	Unilateral disclosure	Private	FD	3.66	2.90	0.76%
		Sub	-Total I	122.89	97.48	25.60%
Sales in USD (For Export)	Unilateral disclosure	Private	MTE	230.77	183.06	48.07%
Sales in MMK (For Local)	Unilateral disclosure	Private	MTE	126.40	100.27	26.33%
		Sub-	Total II	357.17	283.33	74.40%
			Total	480.05	380.81	100.00%

Source: EITI Data.

The reconciliation covered **95**% of the total Government receipts from the forestry sector as detailed in Section 5.1.1 below. EITI figures indicate that IRD and TD accounted for more than 90% of revenues collected during the FY 2016/17.

Forestry revenues have been in constant decline since the FY 2014/15 with a negative Compound Annual Growth Rate (CAGR) of 14% between FY 2014/15 and 2016/17.

Table four and Figure four below set out the evolution of forestry revenues between the FYs 2014/15 and 2016/17.

Table 4: Evolution of forestry revenues (FY 2014/15 to 2016/17)

Total forestry revenues	2016/17	2015/16	2014/15	CAGR (2014/15 to 2016/17)
in MMK billion	480.05	584.94	655.17	-14.40%
Exchange rate USD/MMK	1,260.60	1,223.58	995.26	12.54%
in US\$ million	380.81	478.06	658.29	-23.94%

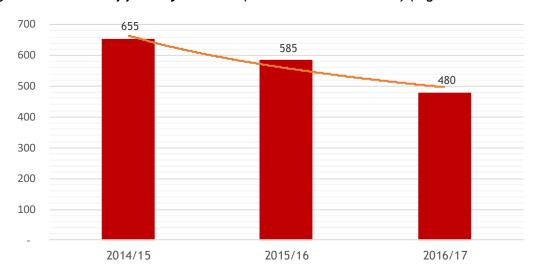


Figure 4: Evolution of forestry revenues (FYs 2014/15 to 2016/17) (Figures in MMK billion)

1.2. Contribution to Myanmar Economy

The contribution of the forestry sector to GDP, State revenues, exports and employment for the FY 2016/17 is presented in Figure 5 below. More details are set out in Section 3.1.4 of the Report.

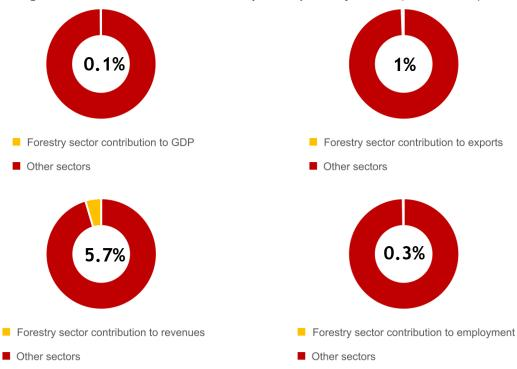


Figure 5: Macro-economic indicators for the forestry sector (FY 2016/17)¹

It is worth highlighting that although the contribution of the forestry sector to employment is low, 85% of the population depend on firewood and charcoal for cooking, and roughly while 42% of lives in upland areas and depends on forests for their direct livelihoods.

¹ Source: CSO and EITI data.

1.3. Timber Production

MTE has produced **1,247 hoppus tons** of teak and **9,587 hoppus tons** of hardwood during the FY 2016/17.

It is worth to highlight that these figures exclude illegal logging outside of MTE control (seized and unknown volumes).

Timber production is detailed by state and regions in Sections 3.1.6 of the Report. Myanmar has also produced other minor forestry products as detailed in Annex 1 to the Report.

1.4. Timber Sales

According to the data provided by MTE, timber sales amounted to **US\$ 283 million** during the FY 2016/17.

Table 5 and Figure 6 below show that approximately 65% of timber sales were made in US\$.

Table 5: Timber Sales (FY 2016/17)

Sales	US\$ million	%
Sales in USD (For Export)	183.06	64.61%
Sales in MMK (For Local)	100.27	35.39%
Total	283.33	100.00%

Figure 6: Timber Sales (FY 2016/17)



Figure 7 below shows the decrease in timber sales since the FY 2014/15 with a negative CAGR of 16% over the last three fiscal years.

296 283

FY 2015/16

Figure 7: Evolution of Timber sales (2014/15 to 2016/17) Figures in US\$ million

Further details of timber sales are presented in Section 3.1.7 below.

FY 2014/15

FY 2016/17

1.5. Timber Exports

According to the data published by the Central Statistical Organization (CSO), timber exports amounted to **US\$ 118 million** during FY 2016/17 of which **US\$ 35 million** (or 30%) were destined for India.

Figure 8 below shows the evolution of timber exports since the FY 2014/15.

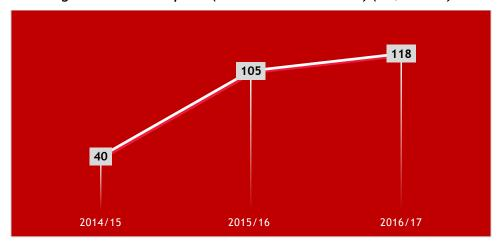


Figure 8: Timber exports (FY 2014/15 to 2016/17) (US\$ Million)

Further details of timber exports are presented in Section 3.1.4 below.

1.6. Comprehensiveness and Reliability of Data

1.6.1. Data submission

Both companies and Government Agencies included in the reconciliation scope have submitted their reporting templates (RT) according to the reporting instructions and within the deadline approved by MSG.

1.6.2. Reliability and data submitted

Selected companies

As decided by MSG, RTs should be approved by an authorised company official, supported by details of payments reported and accompanied by a copy of the audit report.

Accordingly, FPJVC followed the agreed instructions.

Government Agencies

With regards to Government Agencies including MTE, RTs should be signed by an authorised officer, supported by details of payments reported and certified by the Office of Auditor General (OAG).

All Government Agencies submitted signed RTs, supported by details of payments reported.

OAG has certified RTs provided by MTE and all other Government Agencies.

1.6.3. Summary

We did not audit the figures presented and relied solely on assurances given by reporting entities. FPJVC submitted a copy of its audited financial statements for the FY 2016/17.

We concluded that the final assessment of the overall comprehensiveness and reliability of reconciled financial data from the companies, MTE and Government Agencies is **satisfactory**.

1.7. Summary of the Reconciliation Results

Income tax, State contribution and Dividends were reconciled, with the figures agreeing and no adjustments deemed necessary. However, we made some adjustments to SGT, commercial tax and royalties totalling MMK 5.82 billion (or US\$ 4.62 million). Payments were fully reconciled as detailed in table 6 below.

Table 6: Reconciliation Adjustments (FY 2016/17)

in MMK billion **Figures** MTE and FPJVC IRD, TD and FD Discrepancy Initial 116.84 122.66 -4.75% 0.00 -5.83 -99.95% IA adjustments 5.82 116.84 Final 116.84 0.00 0.00%

Source: EITI data.

1.8. Findings and Recommendations

We raised six (6) findings and have made recommendations with a view to improve the EITI process in Myanmar and revenue management. Table 7 below sets out the recommendations we proposed.

Table 7: New recommendations



Table 8 and Figure 9 below show the follow-up of the implementation of previous recommendations made in the first and second Reports.

Table 8: Follow-up of the implementation of previous recommendations

Ν°	Recommendations	Implementation Status
	Governance of the Forestry Revenues	
1	Lack of Unique Taxpayer Identification Number	Partially implemented
2	Lack of Resource Revenue Sharing System for Forestry Revenues	Not yet implemented
3	Lack of distinction between Forestry and Non-Forestry Revenues	No longer applicable
	Management of the Forestry Sector	
4	Lack of Timber Trade and Traceability	Partially implemented
5	Regulatory Framework and Law Enforcement	Partially implemented
6	Improving Governance of MTE	Partially implemented
	EITI implementation	
7	Completeness of the data reported on License Register	No longer applicable
8	Award of contracts	No longer applicable
9	Lack of Reporting System for Employment data	Partially implemented
10	Lack of reporting at project level	Implemented
11	Lack of EITI Reporting Regulations	Not yet implemented

Figure 9: Follow-up of the implementation of previous recommendations



These findings and the associated recommendations are detailed in Section 6 of this Report.

Tim Woodward Partner BDO LLP 55 Baker Street London W1U 7EU United Kingdom

14 April 2020

2. APPROACH AND METHODOLOGY

The reconciliation of revenues from the forestry sector consisted of the following steps:

- conduct a scoping study to determine the scope of the reconciliation exercise;
- preparation of a RT and reporting instructions;
- collection of payment and other data from Government Agencies and companies which provide the basis for reconciliation;
- comparison of payments and other data reported by Government Agencies and companies to determine if there are discrepancies between the amounts reported as being received by the authorities and the amounts reported as being paid by taxpayers; and
- contact Government Agencies and companies to investigate and resolve identified discrepancies.

2.1. Scoping Study

Under the ToR for the Engagement, we were required to carry out a scoping study which eventually determined the scope of the second MEITI Report for forestry sector, including a proposal of:

- the materiality threshold for receipts and payments;
- taxes and revenues to be included;
- companies and Government Agencies to be included in the report; and
- assurances to be provided by reporting entities to ensure credibility of the data being reported.

The financial flows to be included in the reconciliation, the Government Agencies and companies which were required to report were determined by MSG based on the scoping study we conducted.

The scope of the EITI Report as decided by MSG during their meeting of 27 November 2019 is described in Section 4 of this Report.

2.2. Data Collection

A standard RT and instructions were designed to facilitate the process for the reporting entities. The RT was designed to include the revenue streams paid to each Government Agency and was formatted in such a way that companies could easily identify and determine the appropriate amounts to be disclosed. The RTs were sent electronically to the reporting entities.

We held a three-day workshop between 11-13 December 2019 in Yangon and Nay Pyi Taw to assist companies and Government Agencies in understanding the EITI process and completing the reporting package within the agreed timeframe.

Companies and Government Agencies were required to report directly to the IA and to submit a breakdown of payments by date and by receipt in the supporting schedules. They were also requested to direct any questions on the RTs to the IA.

The MSG has agreed that the deadline for submission of the RTs by companies would be 27 December 2019 for the soft copies and 10 January 2020 for the signed hard copies.

It was also agreed that the Government Agencies should submit their templates certified by the OAG by 28 January 2020. This was to give enough time to OAG for the certification.

2.3. Reconciliation and Investigation of Discrepancies

The reconciliation exercise was carried out on-site and remotely as follows:

1-17 January 2020	21-31 January 2020	1-20 February 2020
Remotely	On site (Yangon)	Remotely

In carrying out the reconciliation, we performed the following procedures:

2.3.1. Initial Reconciliation Procedures

Figures reported by companies were compiled item by item and compared with figures reported by Government Agencies. As a result, all discrepancies identified have been listed by item in relation to each Government Agency and company.

In cases where the revenue reported by Government Agencies agreed with a company's reported payment data, with deviation within the allowable variance as described in Section 2.3.2 below, the Government figures were confirmed, and no further action was undertaken.

In cases where the reported revenue data from Government Agencies did not agree with a company's reported payment data and the difference was not within the allowable variance, discrepancies were identified for each company and Government Agency and the discrepancies were subject to further investigations before completing the initial reconciliation report.

2.3.2. Reconciliation Variance and Level of Effort

As part of the RT finalisation, a variance threshold of MMK 8 million was set to help determine an acceptable level of effort to be spent in attempting to resolve discrepancies.

In cases where the reported revenue data from Government Agencies did not agree with the company's reported payment data, and the discrepancies were at or below the variance threshold, we concluded that the discrepancies were not material to the MEITI Report.

2.3.3. Follow-up Procedures to Investigate Differences

In cases where the reported revenue data from Governmental Agencies did not agree with the company's reported payments and the discrepancies were outside the variance, we considered the discrepancies to be material and further investigations were performed in a bid to resolve these discrepancies. In such instances, the Government Agencies and companies were requested to provide supporting documents and/or confirmations in respect of any adjustments to the data provided in the original RTs.

We contacted the reporting entities and arranged meetings with relevant officials. We also reviewed additional supporting documentation evidencing the payments reported. In instances where we were unable to identify the reasons for the discrepancies following the review of additional supporting evidence, we concluded that the discrepancies were "undetermined / unexplained". The results of our work are presented in Section 5 of this Report.

2.4. Reliability and Credibility of Data Reported

2.4.1. Initial assessment of assurance procedure

The EITI Standard requires that a credible assurance process applying international standards should be in place. The approach adopted for the 2016/17 MEITI Report considered existing barriers in Myanmar and shortcomings noted during the previous reconciliation exercises.

We applied our professional judgement to assess the extent to which reliance could be placed on the Existing Controls and Audit Framework (ECAF) of the companies, MTE and Government Agencies. This step helped in determining the Initial Assessment of Assurance (IAA) for each of the reporting template. In short, when the AF is rated low, the IAA is rated low (i.e. low assurance).

The assessment is based on key factors such as accounting standards adopted (international standards, local reliable standards, other standards), existing governance and internal controls, audit standards applied where the entities are audited and the reliability of the auditor where an auditor has been appointed.

In order to comply with Requirement 4.9 of the EITI Standard (2016) which aims to guarantee the credibility of the data submitted by reporting entities, MSG agreed the following approach for the preparation of the 2016/17 MEITI Report.

a. Companies

The classification was made based on the accounting standards adopted (see Section 3.9.1), auditing standards applied where the companies are audited. ECAF and IAA for the companies were considered low.

Companies selected in the scope were requested to submit their RTs:

- signed by a person authorised to represent the company; and
- supported by details of payments reported.

Companies which were audited were also requested to provide us with a copy of their audited financial statements.

b. Government Agencies and MTE

Usually, in most developing countries central Government Agencies and SOEs are in a low range of the rating for ECAF and thus for IAA.

Based on the above, MSG agreed that for the 2016/17 Report all Government Agencies and MTE selected in the scope should submit a RT:

- signed by a person authorised to represent the Government Agency;
- · accompanied by payment details reported; and
- certified by OAG.

2.4.2. Final assessment of assurance procedures

We have analysed the data received from Government Agencies and from companies as described in the above section and applied the following criteria for assurance:

- non-submission of a RT signed by a person authorised to represent the Government Agency, MTE or the company reduced the level of assurance;
- non-submission of payment details for the amounts reported also reduced the level of assurance;
- lack of audit reports or reporting reduced the level of assurance.

Thus, the level of assurance for each entity selected was categorised as follows:

- Low: entities which are not audited and did not provide signed copies of the RT;
- Medium: entities which provided audit reports but not signed copies of the RT; and
- High: entities which provided signed copies of the RT as well as audit reports.

We can assess the level of assurance for companies within **high range** as all companies have submitted signed copies of the RT together with copies of their audit reports for the FY 2016/17.

We can assess the level of assurance for Government Agencies and MTE within **high range** as they have submitted signed copies of the RT together with OAG's certification.

2.4.3. Assessment of the overall comprehensiveness and reliability of reconciled data

We concluded that the final assessment of the overall comprehensiveness and reliability of reconciled financial data from companies, MTE and Government Agencies were **satisfactory**.

2.5. Basis and Period of Reporting

In order to comply with Requirement 2 of the 2016 EITI Standard, MSG agreed that the 2016/17 MEITI Report would be based on data for the FY 2016/17.

MSG defined the reporting period as the FY. For the 2016/17 MEITI Report, the reconciliation has been carried out on data for FY 2016/17, which is 1 April 2016 to 31 March 2017.

The revenue streams included in the reconciliation scope relate only to the payments made by companies and revenues received by Government Agencies during the FY 2016/17. The period in which companies incurred the fees is not relevant, but rather the period in which the fees were actually paid.

The reporting currency is million Myanmar Kyats (MMK million) unless stated otherwise.

Where actual rates were not available or not disclosed, we applied the average rate for the period as published by the Central Bank of Myanmar.¹ The average rate used was **US\$ 1 = MMK 1,260.60**.

2.6. Procedures for the Management and Protection of the Data Collected

In order to protect the confidentiality of the data collected from the reporting entities, the following measures have been applied:

- only the data required by the EITI Standard, ToR and reconciliation exercise have been requested. Any irrelevant information inadvertently communicated has been deleted and/or destroyed;
- data collected is processed on password-protected laptops and e-mail communications are done via secure messaging servers;
- reporting entities were requested to address the completed RT and any information considered sensitive or confidential directly to the IA's generic email address: (MEITI@bdo.co.uk); and
- all requests for additional information from Government Agencies or companies for the reconciliation purposes were processed in accordance with the above protocol.

_

¹ https://www.cbm.gov.mm/foreign-exchange-market

3. NON-FINANCIAL INFORMATION

3.1. Forestry Sector in Myanmar

3.1.1. Forest Lands and Ownership

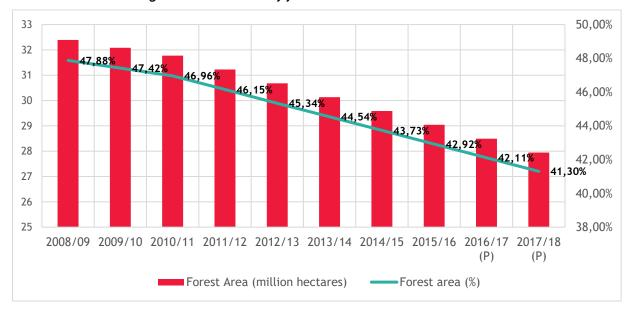
Myanmar is the largest country on mainland South East Asia with a total area of 67 million hectares. Forested areas accounts approximately for 44% of the country's surface area. Despite a high proportion of remaining forest cover, the country has seen substantial deforestation and forest degradation over recent decades, with annual deforestation rates of approximately 1.8% between 2010/2015. The remaining primary forests ecosystems are of global significance due to their high biodiversity.

Table 9 and Figure 10 below show the decrease of forest area between 2008/09 and 2017/18.

Table 9: Evolution of forest area over the last decade

N°	FY	Total area (million hectares)	Forest Area (million hectares)	Forest area (%)
1	2008/09	67.66	32.39	47.88%
2	2009/10	67.66	32.08	47.42%
3	2010/11	67.66	31.77	46.96%
4	2011/12	67.66	31.23	46.15%
5	2012/13	67.66	30.68	45.34%
6	2013/14	67.66	30.13	44.54%
7	2014/15	67.66	29.59	43.73%
8	2015/16	67.66	29.04	42.92%
9	2016/17 (P)	67.66	28.49	42.11%
10	2017/18 (P)	67.66	27.95	41.30%
			Sou	ırce: The FD.

Figure 10: Evolution of forest area over the last decade



¹ FD, Myanmar Agricultural Statistics (2008/09 to 2017/18) and FAO Global Forest Resource Assessment 2015.

According to the Forest Department (FD),¹ the main reason of losing forest cover in Myanmar are:

- 1. Conversion of land use to other purposes;
- 2. Over-logging in the formal sector;
- 3. Increase in population and extension of villages and towns;
- 4. Increase in demand for timber and woods for fire-wood, charcoal, and other products of local; household daily use and living; and
- 5. Over-logging and illegal timber extraction in the informal sector.

According to Forest Trends, deforestation hotspots in Myanmar in the 1990s were in the Ayeyarwady Delta Region (mangrove deforestation - clearing for paddy and shrimp and fuelwood) and in northern central dry zone - areas with some of the highest population density in the country. However, since the 2000s, the deforestation hotspots have shifted to the forest frontiers in ethnic states, primarily Kachin State and Tanintharyi Region. These are very low population density areas - which suggests that the country's deforestation rate increase the past two decades is not due to population growth (and other population-related demands). Instead it is likely that the big increase is due to large scale agriculture/plantations, legal and illegal over-exploitation and insecure land and forest tenure for local people.²

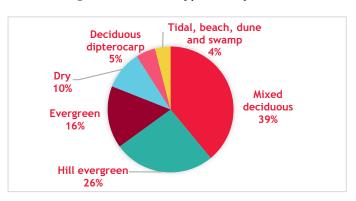
For further information about the forestry sector in Myanmar including a map for forest and protected areas, please visit the FD website on https://www.forestdepartment.gov.mm/eng.

Because of Myanmar's wide geographical spread, its forests are very varied. Table 10 and Figure 11 below present the forest types in Myanmar.

Table 10: Forest types in Myanmar

in million hectares	%
11	39%
8	26%
5	16%
3	10%
1	5%
1	4%
29	100%
	million hectares 11 8 5 3 1

Figure 11: Forest types in Myanmar



Myanmar is well known for its natural Teak (Tectona grandis) forests, which are classified among the mixed deciduous forests.³ Of the world's 19 million hectares of natural Teak forests, more than 16 million are found in Myanmar.⁴

¹ Stakeholder Mapping, August 2016, FLEGT Action Plan of Myanmar.

² Daw Khin Saw Htay, Policy Analyst, Forest Trends.

³ http://myanmartimberassociation.org/about_myanmar.html

⁴ ITTO, 2011.

Table 11 below highlights some key indicators about the Forestry sector in Myanmar.

Table 11: Key indicators about the Forestry sector in Myanmar

Land area	67 million hectares ¹
Forest area	29 million hectares (44%) ⁵
Protected areas	4.8 million hectares (16%) ²
Forest type	11% primary ⁵ 86% regenerated ⁵
Forest ownership	99% State-owned
VPA Status	No ³
Chain of Custody Cerfication	FSC certfication: 1 CoC Cerficate (2018)
Raw logs export ban	Since 1 April 2014
Temporary one-year logging ban	From 1 April 2016 to 31 March 2017
10-year logging ban in the Bago Yoma region	From May 2016 to April 2026
Prohibition of exports of products based on confiscated timber	Since 1 April 2017
EU/UN sanctions on timber exports or imports	No ⁴

Natural production forest represents the main source of timber and currently the only source of timber for export. There is no timber coming from the Natural Forest Conversion, Community Forests and Forest Plantations established by the FD. Teak and hardwood harvested so far come from the natural forests. We present below the five broad sources of timber in Myanmar.

• Natural production forests under State management

These form the main source of timber and currently the only source of timber for export. They are managed by FD using the Myanmar Selection System (MSS). The harvest is allocated by AAC and timber harvest and sales are conducted by MTE. This category includes:

- Reserved Forests (RF)
- Protected Public Forests (PPF)
- Un-classified Forests (UCF)

• Natural Forest Logging Concessions

Although provided in the Forest Law (1992), these are not currently being awarded.

Natural Forest Conversion

This includes timber from land clearing operations in concessions awarded for agricultural or infrastructure development. The FD has oversight for assessing commercial volumes and MTE has formal responsibility for extraction and sales of commercial timber.

• Plantations

This includes timber sourced from tree farms although this is not yet a source of timber for export.

FAO, FAO Country Profiles: Myanmar (2018). Available at: http://www.fao.org/countryprofiles/index/en/?iso3=MMR

² UNEP-WVMC. Protected Area Profile for Myanmar from the World Database of protected Areas (2018). Available at https://www.protectedplanet.net/country/MM

http://www.fiapng.com/PDF_files/MIS_16-31_Jan2020.pdf

⁴⁴ While there are no EU sanctions, Myanmar is considered by European Competent Authorities (CA) to be "high risk" https://ec.europa.eu/environment/forests/pdf/Briefing%20note%20March-April%202019_public.pdf

• Community Forests

Production currently includes timber produced for non-commercial use from forests co-managed with FD by rural communities. The Community Forestry Instructions (CFI) allows communities to commercialise some of the timber they produce.

Imports

This represents a relatively minor source, but steep reductions in the domestic harvest and a recent elimination of import duties on raw timber is likely to increase this source of timber.

Around 20.5 million ha (70%) of the forests are designated for production. In 2013, the area of planted forests was 944,000 ha (roughly 4% of production forest), including plantations established for timber production, village wood supply, and watershed management.

In Myanmar, the State owns all lands. The responsibility for management of forest resources rests with the FD, a division of the Ministry of Natural Resources and Environmental Conservation (MONREC). By law, MTE, the state-owned forest enterprise, has the monopolistic right to extract timber. Teak and other valuable hardwoods are 'reserved species' in the forest policy. This means that they are owned by the State and that only the State has permission to harvest them and profit from their sale.

The CFI (2016) gives legal backing for rural communities to co-manage forests. The overall principles of CFI are for local communities to fulfil basic livelihood needs for firewood, farm implements and small timber, as well as reforest degraded forestlands. The role of community forests in the county's commercial forestry sector is very small.

GOUM has adopted the following actions to address forest loss and degradation:

- 2014 raw log export ban;
- 2016/17 temporary one-year logging ban;
- 10-year logging ban in the Bago Yoma region staring from May 2016; and
- reduction of the AAC.

3.1.2. Main actors

FD and MTE are the main two actors operating in the forestry sector in Myanmar:

- The Forest Department (FD) falls under MONREC and is responsible for the management and conservation of forests and the regulation of the forestry sector; and
- Myanma Timber Enterprise (MTE), a State-Owned Enterprise, which is solely responsible for the extraction and sale of timber. It also operates timber processing facilities.

Ethnic groups have also a substantial role in the forestry sector.

The Government needs the cooperation of ethnic armed groups across the country to fight deforestation.

U Ye Myint Swe, Deputy Minister of Natural Resources and Environmental Conservation, said the Government needs all the help it could get in its fight against the scourge of forest destruction.

It is impossible to do by the ministry or Myanmar government alone. It will be successful only if there is the cooperation of all concerned," he said at a workshop on forest protection in September 2019.¹

Seizure

The Kayah State government is officially permitting 10,000 tons of timber to be sold after being harvested illegally from the eastern bank of the Salween River. The logs were cut from lands controlled

¹ https://www.mmtimes.com/news/officials-want-enlist-ethnic-armed-groups-deforestation-fight.html

by armed groups. During 2019, with official permission from Government bodies, the Karenni National People's Liberation Front, known as the Karenni Border Guard Force, produced 5,000 tons of timber.¹

Trade

According to the Tropical Timber Market Report (TTMR), Myanmar exported, in November 2019, some 100 tons of teak sawn wood to Thailand via a cross trade arrangement being the first of around 1,100 tons set to be shipped. The export process was witnessed by Minister Ohn Win and supervised by the FD, the GAD, the MCD, the Immigration Department and the Myanmar Police.²

According to the FD, Tin Myint Yee Company has bought 2,812.208 tons of teak through a contract from MTE. The volume allowed for export through Myanmar-Thai Bridge from Tachileik to Masai in Thailand was for 1,112.9657 tons. This has been approved by the Union Ministry of Natural Resources and Environmental Conservation dated 26 March 2019.

The export process was observed and approved by a Monitoring Group including representatives from the FD, MTE, MCD, Myanmar Police Forces, the Trade Department, GAD and the Immigration Department.

Two batches were exported so far detailed as follows:

Batch	Date	Volume (in tons)	Cumulated volume (in tons)
1	21 November 2019	99.7830	99.7830
1	27 November 2019	99.2006	198.9836
2	20 March 2020	201.4456	400.4292

On 31 March 2020, the FD has confirmed that there were no timber export through the borders during the FYs 2016/17 and 2017/18.

3.1.3. Forest management and products

Myanmar's formal forest management system was originally established during the British colonial era to manage its vast teak (*Tectona grandis*) forests. The management system is based on sustainable utilisation of forest resources, defined by the estimated growth and yield of the forests and the AAC. To ensure the sustained yield of the forests, the volume of timber extracted should be lower than the AAC, which is defined by FD. Forests are managed following a 30-year Master Plan for the period from 2001 to 2031, 10-year forest district management plans and annual operational plans.

During recent decades, the formal management system has not been fully implemented, which has resulted in significant deforestation and degradation of the country's forests.³ For a long time, the volumes harvested have exceeded the AAC defined by the FD. The development has been driven by the timber production targets set by the government, which have arisen from political and financial pressures and not from the actual AAC. Based on these state revenue requirements, target production volumes were calculated which have subsequently been translated downwards into logging quotas for each logging district.

Until early 2016, MTE subcontracted a significant part (up to 70%) of extraction tasks to private sector subcontractors, which partially resulted in poor law enforcement and non-transparent supply chains of timber.

Following major political reforms in Myanmar, the forestry and timber sector is also currently undergoing a reform process. This is indicated by several policy changes, most significantly the 2014 log export ban which made it illegal to export unprocessed logs, the 2016 logging ban which halted all timber extraction in the country for one logging season, and the 10-year logging ban in the Bago

¹ https://en.kantarawaddytimes.org/?p=1426

http://www.fiapng.com/PDF_files/MIS_16-31_Jan2020.pdf

³ EU FLEGT Facility, Baseline Study 4, Myanmar: Overview of Forest Law Enforcement, Governance and Trade, August 2011.

Yoma region. Furthermore, the government's engagement in a Voluntary Partnership Agreement (VPA) process with the European Union's Forest Law Enforcement Governance and Trade (EU FLEGT) initiative, requires transparency and compliance improvements within the sector. Myanmar is also engaged in the REDD+ process, an initiative to reduce emissions from deforestation and forest degradation and foster conservation, sustainable management of forests, and enhancement of forest carbon stocks.

A significant step towards sustainability and improved transparency of the forestry sector was seen in early 2017, when MTE announced further decreases in timber production targets, and agreed that all future timber extraction would be carried out directly by MTE. Due to the lack of harvesting and transport equipment within MTE, contractors are still being used for extraction, but they are now operating under MTE and will be paid in cash instead of in-kind timber allocations. MTE's production target for the FY 2017/18 for teak is 15,000 hoppus tons (27,000 m³) and for other hardwood 350,000 hoppus tons (631,000 m³). This is only around 10% of the volume of teak extracted in Myanmar between 2006 and 2014, and around 40% of the volume of other hardwoods extracted during the same period. Most of the timber is sourced from natural forests.

The forest plantation made during the FY 2016/17 can be summarised as follows:

Public Plantation:

Type of plantation	Acre	Budget (in MMK million)
Commercial Plantation		
Teak	4,600	782,690
Pyinkado	500	86,075
Padauk	200	34,220
Pine	400	68, <i>44</i> 0
Total Commercial Plantation (A)	5,700	971,425
Watershed Plantation (B)	900	94,635
Mangrove Plantation (C)	1,000	125,300
Total Plantation (A+B+C)	7,600	1,191,360

Source: The FD.

Private Plantation

Product	Acre
Teak	4,063
Hardwood	16,741
Bamboo	205
Total	21,010
	Source: The FD.

Silvicultural Operations

Acre	Budget (in MMK million)
37,114	831.72
9,540	141.76
1,552	31.04
1,570	31.40
49,776	1,035.92
	37,114 9,540 1,552 1,570

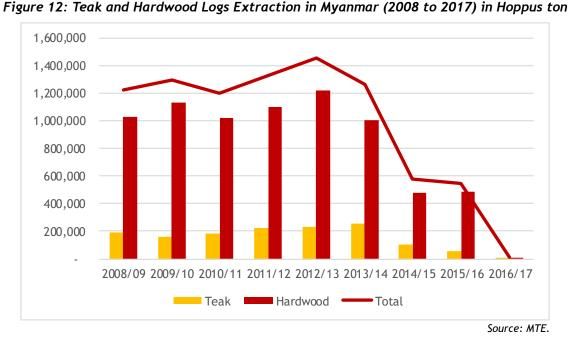
Source: The FD.

¹ Current Situation of MTE and the Future Plans & Documentation for Myanmar Timber Export, August 2017.

The volumes of teak and hardwood extracted from 2008 to 2017 are presented in Table 12 and Figure 12 below. The official volumes do not account for the illegal extraction of timber, which has been reported to be widespread especially in areas close to China. This can also be seen from MTE's timber sales statistics, where a significant source of revenue has been confiscated (i.e. illegally extracted timber). To mitigate the risks of illegal cross-border timber trade, the Myanmar government has made significant attempts to ensure that all timber is transported to and exported out of Yangon's ports. Furthermore, the extracted volume does not account for the timber extracted when clearing land prior to development of land concessions (i.e. agricultural plantations, hydropower, mines and road projects).

Table 12: Teak and Hardwood Logs extraction in Myanmar (2008 to 2017)

Hoppus ton CAGR (%) 2012/13 **Product** 08/09 09/10 10/11 11/12 12/13 14/15 15/16 16/17 13/14 2016/17 **Teak** 194,481 158,110 182,618 225,639 235,685 258,643 100,704 55,627 1,247 -73.03% Hardwood 1,033,890 1,136,986 1,019,357 1,103,575 1,223,732 1,008,784 481,863 487,921 9,587 -70.25% **Total** 1,228,371 1,295,096 1,201,975 1,329,214 1,459,417 1,267,428 582,567 543,547 10,834 -70.65% Source: MTE.



The most valuable and commonly harvested species has traditionally been teak, but the country is also a source of several other high-valued tropical hardwood species, such as rosewoods. While the teak resources have depleted, the role of other hardwoods has increased. Timber remains a significant source of revenue for the government, although relatively less as the oil, gas, hydropower and other energy related business surge.

Until 2014, most of the logged timber has been exported as roundwood logs, with the largest export destinations being India, China, and Thailand. It is highly likely that Myanmar wood is being re-exported from these countries, although it is difficult to track this information systematically. The 2014 log export ban was announced to stop roundwood exports and support of the domestic wood processing industries to capture more value before export. However, the wood processing industry in Myanmar is still relatively

¹ Myanmar Agricultural Statistics, CSO. 2017.

undeveloped and consists mostly of small-scale sawmills and a small number of plywood and other wood processing factories. In general, the capacity to process timber further to produce higher value products is limited, and most of the extracted timber is now exported mostly in rough sawn and semi-finished format. Very little information can be found about the domestic supply and demand for wood products.¹

For further information about MTE sawmills, please visit: http://www.mte.com.mm/index.php/en/sawmills-factories/sawmills.

In addition to timber, the forests in Myanmar provide other goods and services, especially for rural communities. The main commercial NTFP extracted include charcoal, rattan and bamboo poles. Furthermore, more than 70% of the Myanmar population resides in rural areas and depend heavily on forests for basic needs. Moreover, harvesting and utilisation of NTFP and hunting support rural people for their sustenance and additional income.²

We understand that it is illegal to produce charcoal in Myanmar for commercial use, so figures of cross-border trade are sketchy at best. A 2017-2018 Mongabay investigation found that approximately US\$ 10 million worth of charcoal was being smuggled from Katha (northern Myanmar) into China.³

Details of production of Minor Forest Products between 2008/09 and 2017/18 can be found in Annex 1 to this report.

3.1.4. Myanmar timber chain of custody process

MONREC published its timber Chain of Custody (CoC) including the process, documents and the actors in 2018.⁴ The document describes all checks from the declaration of the AAC to the export point including all the relevant documents. It aims to:

- assist operators who trade in timber products to demonstrate that the timber has been legally sourced, and the products have been legally produced; and
- provide operators with documents required to prove traceability of timber purchased from Myanmar.

Table 13 below sets out the 30 steps of the CoC.

Table 13: Summary of Steps, related documents and responsible actors

Step	Activity	Documents	Actors
Step 1	Annual Allowable Cut Allocation	* Notification of AAC * Tree marking plan for states and regions	FD
Step 2	MTE Annual Harvesting Plan	* AHP	MTE
Step 3	Tree Marking	* Standing tree notebook or tree marking notebook (form S-32) * Tree marking map	FD
Step 4	Request to enter the forest and to conduct harvesting operations	*Letter from MTE to FD requesting permit to enter the forest and conduct harvesting operations	FD
Step 5	Permit to enter the forest and to conduct harvesting operations	*Permit to enter the forest and conduct harvesting operations from FD to MTE	FD
Step 6	Hammer Mark Registration	* Hammer Mark Registration	MTE EXT
Step 7	Exploration Report	* Form AC or Exploration Report	MTE EXT
Step 8	Tree Felling and Bucking	* Form AG or Felling Order * Instructions for felling * Form B	MTE EXT
Step 9	Daily summary and compilation of form C	* Form C * Form F	MTE EXT

¹ EU FLEGT Facility, Baseline Study 4, Myanmar: Overview of Forest Law Enforcement, Governance and Trade, August 2011.

² Source: Forest landscape restoration for Asia-Pacific forests, Bangkok, 2016.

³ https://news.mongabay.com/2017/10/burning-down-the-house-myanmars-destructive-charcoal-trade/

⁴ https://www.forestdepartment.gov.mm/books/other/myanmar-timber-chain-custody-process-documents-and-actors

Step	Activity	Documents	Actors
Step 10	Skidding logs to the Measuring Point	* N/A	MTE EXT
Step 11	Measuring and Marking of logs by FD and MTE	* Form D * Form S- 18	FD/MTE
Step 12		* Progress report on road construction	MTE EXT
Step 13	Transportation of Logs from Measuring Point to Agency Depot	* Trucking note	MTE EXT
Step 14	FD inspection during and after felling	* Form 1 * Form 2 * Form 3	FD
Step 15	Receiving Logs at-MTE Agency Depot	* Register log list * Depot entry ledger book	MTE EXT
Step 16	Forest road construction and delivery of compartment to FD	* Road decommission report* Road decommission map* Road decommission pictures	MTE EXT
Step 17	Preparation of Completion Report	* Form AJ or Completion Report	MTE EXT
Step 18	Logs Sorting		MTE EXT
Step 19	Log transportation from MTE Agency Depot to another MTE Extraction Agency Depot or to MTE Export Depot in Yangon	* See below step 19 A.1, 19 A2 and 19 A.3	MTE EXT
Step 19A.1	Transportation of logs by truck	* Trucking note	MTE EXT
Step 19 A.2	Transportation of logs by barge/raft/train	* Form AT * Form AU	MTE EXT
Step 19A.3	Transportation of logs by barge/raft/train	* Form AS	MTE EXT
Step 20	Receipt of logs at Yangon Depot	* Form T1 or statement of daily teak log receipt * Form T2 or daily teak log receipt	MTE EXT
Step 21	Log Measuring and Grading	* Form T4 or daily log measurement and grading registry	MTE EXT
Step 22	Preparation of logs for sale	* Specifications old form * Specifications current form * Specifications new form	MTE EXT
Step 23	Sale of logs	* Sale contract * Commercial invoice * Delivery order * Advance information for parcel transfer * Reference parcel transfer * Purchase confirmation letter	MTE EXT
Step 24	Transportation of logs after sale	* MTE material transfer note * Removal Pass	Buyer
Step 25	Receipt of logs at private log yard	* Buyer's acceptance letter	Buyer/FD
Step 26	Permission to process Timber	* Permit to cut	FD
Step 26 A	Out-turn Percentage Approval	* Out-turn permit	FD
Step 27	Preparation of timber Products for shipment	* Packing list * Certificate of ligality of Timber Products	Buyer/TCFPE
Step 28	Aproval for export of timber products	* Export Licence * Export Declaration	Buyer/Department of Commerce and Consumer Affairs Custom Department
Step 29	Loading Containers	* Report with Photos	Buyer/TCFPE
Step 30	Timber products at Yangon Port-Customs Procedures		TCFPE Custom Department

Figure 13 below presents the flow chart for private export of timber products¹

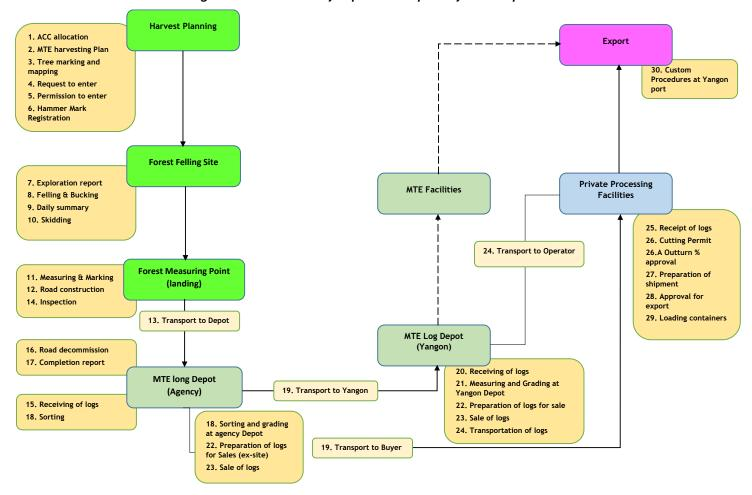


Figure 13: Flow chart for private export of timber products

¹ https://www.forestdepartment.gov.mm/books/other/myanmar-timber-chain-custody-process-documents-and-actors

3.1.5. Contribution in the Economy

a. Gross Domestic Product (GDP)

The forestry sector accounted for approximately **0.1**% to the country's GDP during FY 2016/17. Table 14 shows the breakdown of Myanmar's GDP by sector:

Table 14: Breakdown of Myanmar's GDP by sector (FYs 2016/17 and 2017/18)

Sectors	FY 2016/17 in MMK million	%	FY 2017/18 in MMK million	%
Agriculture	20,313,708	25.5%	21,106,493	23.3%
Agriculture	13,748,224	17.2%	13,964,771	15.4%
Livestock and Fishery	6,506,757	8.2%	7,058,572	7.8%
Forestry	58,727¹	0.1%	83,150	0.1%
Industry	27,940,921	35.0%	32,828,745	36.3%
Processing and Manufacturing	2,669,961	3.3%	3,422,785	3.8%
Construction	835,280	1.0%	902,025	1.0%
Energy	18,189,397	22.8%	21,575,921	23.9%
Electric Power	1,112,366	1.4%	1,207,150	1.3%
Mining	5,133,917	6.4%	5,720,864	6.3%
Services	31,505,468	39.5%	36,515,710	40.4%
Trade	8,944,506	11.2%	10,003,830	11.1%
Transportation	1,638,900	2.1%	1,785,085	2.0%
Social and Administrative Services	239,804	0.3%	297,897	0.3%
Rental and Other Services	2,806,429	3.5%	2,920,447	3.2%
Communications	2,159,037	2.7%	2,718,801	3.0%
Financial Institutions	15,716,793	19.7%	18,789,651	20.8%
Gross Domestic Product	79,760,097	100.0%	90,450,949	100.0%

Source: Central Statistical Organization, 2018 Myanmar Statistical Yearbook, Table 8.01.

b. Revenues

The forestry sector accounted for approximately 6% to the country's revenues during FY 2016/17. Table 15 shows the breakdown of Myanmar's revenues by source.

Table 15: Breakdown of Myanmar's revenues by source (FY 2016/17)

Designation	MMK billion	%
Taxes	6,219.76	73.37%
Receipts from SOEs	572.09	6.75%
Other current receipts	494.17	5.83%
Interest receipts	79.05	0.93%
Capital receipts	4.73	0.06%
Receipts from Foreign Aids	315.38	3.72%
Loans	789.66	9.31%
Receipts from investment in Organisations	2.55	0.03%
Total State Receipts	8,477.37	100.00%
Total State Receipts from the forestry sector	480.05	5.66%

Source: Union Budget Law 2016.

¹ This very low compared to the EITI data amounting to MMK 480.05 billion (or 0.6% of total GDP).

c. Exports

FD data

Timber exports amounted to US\$ 279 million and US\$ 174 million during respectively during FY 2016/17 and FY 2017/18 representing 2.36% and 1.17% of total Myanmar export during the same periods. These figures were approved by the FD.

Table 16: Timber exports (FYs 2016/17 and 2017/18) (FD data)

		-	FY 2016/17		FY 2017/18		
N°	Category	Unit	Volume	Value in US\$	Volume	Value in US\$	
Α	Teak		35,668	113,943,936	28,470	81,214,631	
1	Rough Sawn	CBT	25,976	83,379,025	10,799	33,054,272	
2	Flitches for Veneer	CBT	2,457	9,431,307	3,422	10,947,276	
3	Finished Products	CBT	3,185	10,010,945	3,061	9,593,091	
4	Plywood	CBT	15	105,101	0	0	
5	Veneer	CBT	532	2,332,008	<i>7</i> 55	3,817,894	
6	Scantling	CBT	3,331	8,193,989	10,231	23,105,498	
7	S4S	CBT	162	453,660	182	606,940	
8	Layer	CBT	10	37,900	20	89,659	
В	Hardwood		22,799	40,783,616	13,605	20,437,488	
1	Rough Sawn	CBT	22,306	39,385,591	13,505	20,260,240	
2	Flitches for Veneer	CBT	327	1,137,241	17	59,235	
3	Finished Products	CBT	153	243,553	62	89,536	
4	Scantling	CBT	-	-	22	28,476	
5	S4S	CBT	12	17,230	-	-	
С	Other		167,451	122,248,191	98,833	49 707 917	
1	Rough Sawn	CBT	5,447	4,349,654	3,377	68,797,817 3,580,959	
2	Flitches for Veneer	CBT	3,447	3,931	92	90,766	
3	Finished Products	CBT	225	290,516	222	233,894	
4	Plywood	CBT	6,875	5,156,321	8,635	6,653,458	
5	Veneer	CBT	154,826	112,366,478	86,135	57,869,872	
6	Scantling	CBT	69	67,249	00,133	37,007,072	
7	S4S	CBT	7	14,043	373	368,868	
,	313	CDI	,	1 1,0 13	3/3	300,000	
D	MFP			1,855,281		3,883,669	
1	Bamboo			495,131		397,865	
	Bamboo Splits	(Nos)	7,566,400	234,375	6,198,000	223,922	
	Bamboo Stick	(Kg)	72,625	30,506	87,761	58,209	
	Mat	(Sheet)	30,000	63,250	60,004	72,709	
	Pole	(Pole)	1,183,500	167,000	142,560	43,025	
II	Bark Powder	(M/T)	20	4,851	24	5,887	
III	Bird Nest	(Viss)			4,326	1,613,775	
IV	Cutch			223,905		269,718	
	Block	(M/T)	81	93,292			
	Cutch Block/ Liquid	(M/T)	183	118,187	441	269,718	
	Liquid	(M/T)	75	12,426			
<i>V</i>	Dried Nipa Palm	(Kg)			5,003	20,292	
VI		(M/T)	936	14,034		4 884 465	
VII	Rattan	(D)	440.045	1,117,360	F44 435	1,576,132	
	Finish Products	(Pcs)	449,915	1,019,346	514,635	1,495,732	
	Pole	(Pole)	88,540	46,874	54,250	51,600	
	Rattan Cores	(Nos)	133,500	34,660	308,000	28.800	
Tel	Rattan Peal	(Nos)	885,000	16,480	295,000	28,800	
101	tal Exports (A+B+C-	(טי		278,831,023		174,333,604	

Source: FD

The breakdown of exports by company and destination is presented in Annex 2 to this Report.

CSO data

Timber exports amounted to US\$ 105 million and US\$ 118 million during FYs 2015/16 and 2016/17 respectively, representing less than 1% of total Myanmar export during the same periods:

Table 17: Timber exports (FYs 2015/16 and 2016/17) (CSO data)

Designation —	(in US\$ million)				
Designation	FY 2015/16	FY 2016/17			
Total exports	11,137	11,952			
Timber exports	105	118			
%	0.94%	0.99%			
Source: Myanmar Statistical Book, 2018, Table 14.					

Details by product

Table 18 below sets out the breakdown of timber exports by product during the FYs 2015/16 and 2016/17.

Table 18: Breakdown of timber exports by product (FYs 2015/16 and 2016/17)

	FY 20)15/16	FY 2016/17		
Product	Quantity in CBT ('000)	Value in US\$ million	Quantity in CBT ('000)	Value in US\$ million	
Teak	43	81	36	81	
Hardwood	22	24	31	37	
Total	65	105	67	118	

Source: Myanmar Statistical Book, 2018, Table 14.04

Details by destination

Almost 40% of timber volume were exported to India during FYs 2016/17. The top 5 countries contributed to 75% of total timber export value during the FY 2016/17. Table 19 and Figure 14 below present the breakdown of exports by destination.

Table 19: Breakdown of exports volume and value by destination (FYs 2015/16 and 2016/17)

	Destination		2015/16		FY 2016/17				
N°		Volume in CBT	%	Value in US\$ million	%	Volume in CBT	%	Value in US\$ million	%
1	India	28	42%	44	37%	26	39%	35	30%
2	China	3	4%	9	8%	6	9 %	16	14%
3	Thailand	7	10%	10	9%	12	18%	19	16%
4	Malaysia	9	13%	8	6%	5	7 %	10	9 %
5	Singapore	10	15%	14	12%	4	6%	8	7%
	Top 5	57	85%	85	72%	53	79%	89	75%
	Other destinations	8	12%	20	17%	14	21%	29	25%
	Total	65	97%	105	89%	67	100%	118	100%
	Source: Myanmar Statistical Book, 2018, Table 14.06								14.06

Figure 14: Breakdown of exports value by destination (FY 2016/17)



¹ http://www.mmsis.gov.mm/sub_menu/statistics/fileDb.jsp

Comparison between FD and CSO data

The tables below show some discrepancies on exports data between the FD and CSO hence the need to set up new procedures between those Government Agencies to ensure the data accuracy.

FY 2016/17

		FD		С	SO	Difference	
N°	Category	Volume in CBT ('000)	Value in US\$ million	Volume in CBT ('000)	Value in US\$ million	Volume in CBT ('000)	Value in US\$ million
1	Teak	36	114	36	81	0	33
2	Hardwood	23	41	31	37	-8	4
3	Other	167	122	nc	nc	-	-
4	MFP		2	nc	nc	-	-
	Total		279	67	118	-9	37

FY 2017/18

		FD		C	SO	Difference	
N°	Category	Volume in CBT ('000)	Value in US\$ million	Volume in CBT ('000)	Value in US\$ million	Volume in CBT ('000)	Value in US\$ million
1	Teak	28	81	35	63	-7	18
2	Hardwood	14	20	25	25	-11	-5
3	Other	99	69	nc	nc	-	-
4	MFP		4	nc	nc	-	-
	Total 174			60	88	-18	14

3.1.6. Employment

The following table sets out key figures of labour force statistics in 2017, the latest available information.

Table 20: Employment data in Myanmar (2017)

in million Designation Male **Female** Total Working age population (15 years and above) (a) 16.62 19.77 36 12.79 Labour force (b) 9.46 22 Labour force participation rate (b) / (a) 76.96% 47.85% 61.14% 12.66 9.36 **Employment** 22 Unemployment (d) 0.13 0.1 0 1.02% 1.06% 1.03% Unemployment rate (d) / (b) Monthly average wage (in MMK '000) 224.6 165.8 390.4

Source: Myanmar Labour Force, Child Labour and School-to-Work Transition Survey-2017.

The forestry sector's contribution to employment represents **0.2**% of the total Country's 2017 labour force. It comprises staff working at FD, MTE and companies and detailed in the table below:

Table 21: Employment in the forestry sector (FY 2016/17)

		Total
9,087	0	9,087
19,510	0	19,510
5,571	50	5,621
34,168	50	34,218
	9,087 19,510 5,571	employees employees 9,087 0 19,510 0 5,571 50

Source: EITI Data.

Employment data are detailed by company and gender in Annex 3 to this Report.

3.1.7. Timber harvesting

a. Hardwood and Teak¹

MTE has the exclusive right to harvest timber in Myanmar. This was made through its own facilities and its sub-contractors until 1 April 2016. The GOUM has banned timber harvesting during the FY 2016/17. Harvesting has resumed starting from 1 April 2017 with MTE's facilities only.

Table 22 below presents the volumes of hardwood and teak felled during FY 2015/16 and hauled out from compartment to depot after 31 March-2016 (i.e. FY 2016/17).

Table 22: Volumes of hardwood and teak harvested by region/state (FY 2016/17)

			Hoppus Ton				
No.	State / Region	Hardwood	Teak				
1	Tanintharyi	7,879	0				
2	Sagaing	750	517				
3	Kayah	489	730				
4	Magway	300	0				
5	Mandalay	169	0				
	Total	9,587	1,247				
			Course MTE				

Source: MTE.

Production data is detailed by product, extraction agency, region and state in Annex 4 to the Report.

b. Production value

This information has yet to be provided to us.

c. Stock at the beginning and end of each period

Table 23 below presents the stocks of teak at the beginning and end of FYs 2016/17 and 2017/18 disaggregated by State/Regions.

Table 23: Stock of teak at the beginning and end of FYs 2016/17 to 2017/18

Hoppus Ton Stock Balance as **Production FY** Production FY Stock Balance as Stock Balance as No Region and State at 31 March 2016 2016/17 at 31 March 2017 2017/18 at 31 March 2018 1 Kachin State 1,160 2,051 Kayah State 2,929 731 170 **Kayin State** 725 709 Chin State 4,027 542 4 6,796 5 Sagaing Region 35,735 517 9,931 9,270 Tanintharyi Region 7 Bago Region 2,074 452 167 Magway Region 3,330 154 2,001 1,230 5,227 Mandalay Region 7,256 4,763 10 Mon State 11 Rakhine State 3,843 12 Shan State 45,792 39,444 41,641 13 Ayeyarwady Region 14 Nay Pyi Taw 317 161 1,247 57,780 Total 100,591 58,109 15,416

Source: MTE.

¹ These timbers were produced by MTE during the FY 2015/16.

Table 24 below presents the stocks of hardwood at the beginning and end of FYs 2016/17 and 2017/18 disaggregated by States/Regions.

Table 24: Stock of hardwood at the beginning and end of FYs 2016/17 to 2017/18

Hoppus tons Stock Balance as Production Stock Balance as Production Stock Balance as No. Region and State at 31 March 2016 FY 2016/17 at 31 March 2017 FY 2017/18 at 31 March 2018 Kachin State 13,276 810 17,608 0 55 Kayah State 4,768 489 547 3 Kayin State 1,623 0 26 7,241 4 Chin State 3,837 6,615 182 5 Sagaing Region 474,936 750 127,869 208,439 7,673 Tanintharyi Region 6 26,773 7,879 7,828 6,096 1,080 Bago Region 18,819 1,400 4,500 0 300 25,525 454 Magway Region 31,751 18,789 9 Mandalay Region 30,258 169 58,019 8,983 3,086 Mon State 1,093 0 0 10 9,314 Rakhine State 8,346 699 0 Shan State 52,149 13,733 18,492 9,915 12 Ayeyarwady Region 20,231 2,735 12,660 0 14 Naypyidaw 4,757 525 6,780 0 **Total** 696,020 9,587 236,817 325,012 22,446

Source: MTE.

Figures listed in both tables 22 and 23 related to the volumes managed by the extraction Department under MTE. The overall stock balance of teak and hardwood is presented by department in Annex 5 to this Report.

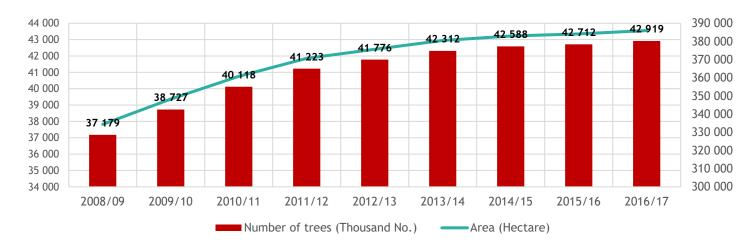
Plantation of teak trees¹

Table 25 and Figure 15 below show the evolution of plantation of teak trees between 2008/09 and 2016/17.

Table 25: Evolution of plantation of teak trees between 2008/09 and 2016/17

			-								
N°	Description	Unit	2008/09	2009/10	2010/11	2011/12	2012/13	2013/14	2014/15	2015/16	2016/17
1	At the beginning of the year										
	Number of trees	Thousand No.	35,710	37,179	38,728	40,118	41,222	41,776	42,311	42,588	42,712
	Area	Hectare	321,156	334,370	348,291	360,790	370,726	375,704	380,520	383,008	384,121
2	Planted during the year										
	Number of trees	Thousand No.	1,469	1,548	1,390	1,105	554	536	277	124	207
	Area	Hectare	13,213	13,922	12,499	9,935	4,978	4,816	2,489	1,113	1,862
3	At the end of the year										
	Number of trees	Thousand No.	37,179	38,727	40,118	41,223	41,776	42,312	42,588	42,712	42,919
	Area	Hectare	334,370	348,291	360,790	370,726	375,704	380,520	383,008	384,121	385,983

Figure 15: Evolution of plantation of teak trees between 2008/09 and 2016/17



¹ CSO, Myanmar Agricultural Statistics (2008/09 - 2017/18), pp 148-149.

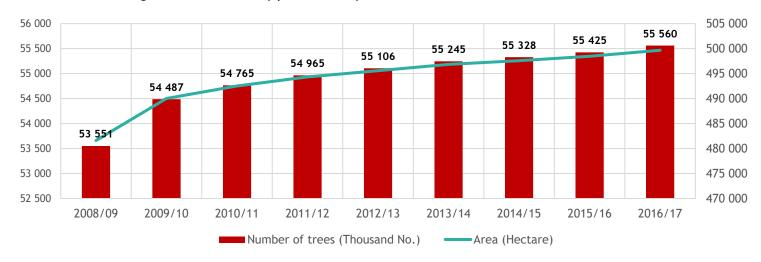
Plantation of hardwood trees¹

Table 26 and Figure 16 below show the evolution of plantation of hardwood teak trees between 2008/09 and 2016/17

Table 26: Evolution of plantation of hardwood trees between 2008/09 and 2016/17

N°	Description	Unit	2008/09	2009/10	2010/11	2011/12	2012/13	2013/14	2014/15	2015/16	2016/17
1	At the beginning of the year										
	Number of trees	Thousand No.	52,320	53,551	54,487	54,765	54,966	55,105	55,245	55,328	55,425
	Area	Hectare	470,532	481,605	490,023	492,524	494,325	495,579	496,834	497,583	498,453
2	Planted during the year										
	Number of trees	Thousand No.	1,231	936	278	200	140	140	83	97	135
	Area	Hectare	11,073	8,418	2,501	1,801	1,255	1,255	749	870	1,214
3	At the end of the year										
	Number of trees	Thousand No.	53,551	54,487	54,765	54,965	55,106	55,245	55,328	55,425	55,560
	Area	Hectare	481,605	490,023	492,524	494,325	495,579	496,834	497,583	498,453	499,667

Figure 16: Evolution of plantation of hardwood trees between 2008/09 and 2016/17



¹ Myanmar Agricultural Statistics (2008/09 - 2017/18), pp 154-155.

Standing Orders for Extraction Staff

MTE extraction department is responsible for timber harvesting for the supply of logs both for local and export markets. In order to run the process of extraction activities smoothly, MTE's Head Office is established in Yangon There are also 27 agencies throughout the country: 25 extraction agencies and two rafting agencies. Several sections are sub-divided with regards to human resources, elephant, mechanical strength, management, budget, planning, and work.

All staff should abide by the rules, regulations, orders and instructions by his own department, in addition to Forests Laws and Rules. SOS can be prescribed for the staff to facilitate office matters as well as the harvesting operations.

SOS includes twelve chapters listed as follows:1

No.	Chapter
1	General introduction
2	Disciplines and Procedures
3	Diaries
4	Preparation for Timber Extraction
5	Felling of Teak and Logging
6	Measurement of logs
7	Facilitating smooth flow of dry teak logs in the streams and counting logs stranded along floating streams
8	Extraction of Logs
9	Log deport and Log landings
10	Transportation of logs by railway and deports
11	General Instructions for Extraction
12	Instructions for Hardwood Extraction

SOS is publicly available on: https://www.dropbox.com/s/82b5uwe8n9gd9rg/SOS.pdf.

MTE has exclusive rights to harvest timber in Myanmar. This was made through its own facilities and its sub-contractors until 1 April 2016. GOUM has banned timber harvesting during the FY 2016/17. Harvesting resumed from 1 April 2017 with MTE's facilities only.

¹ Unofficial brief translation from Myanmar Language to English made by the NCS.

3.1.8. Timber Sales

Total Sales

Before 1 April 2016, two options were applied for timber sales:

- direct sales upon approval of the Ministerial Executive Committee; and
- contractor sales: MTE allowed its private sub-contractors to buy a portion of the timber extracted (Timber sharing system).

183.06 65%

Starting from the FY 2016/17, open tender had become the only way to sell timber.

Table 27 and Figures 17-18 below set out the breakdown of MTE's timber sales detailed by product and market (currency).

Sales in USD (For Export) Type Unit % US\$ million 1 1/5 2 2/6 Hardwood Log Hoppus Tons 246,623 47% 124.93 65% 35,440 61% Teak Log Hoppus Tons 46.88 77% Hardwood conversion Cubic tons 1,356 4% 2.38 16% Teak conversion Cubic tons 4,407 57% 5.54 61% Woodbase and others 3.33 56%

Table 27: Breakdown of Timber sales

	Sales in MMK (For Local)											
Volume	%	MMK million	US\$ million ¹	%								
3	3/5		4	4/6								
278,020	53%	84,825.20	67.29	35%								
22,963	39 %	17,917.33	14.21	23%								
29,486	96%	15,864.30	12.58	84%								
3,359	43%	4,487.02	3.56	39%								
		3,306.43	2.62	44%								
		126,400	100.27	35%								

Т	otal	
Volume	US\$ million	
5=1+3	6=2+4	%
524,643	192.22	68%
58,403	61.09	22%
30,842	14.97	5%
7,766	9.09	3%
	5.96	2%
	283.33	100%

Source: MTE.

Figure 17: Breakdown of timber sales by product

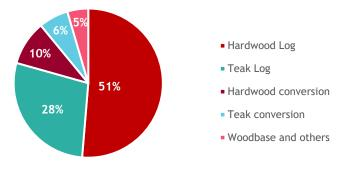


Figure 18: Breakdown of timber sales by Currency



¹ Equivalent in USD using the annual average market exchange rate published by the CBM for the same period (USD vs MMK = 1,260.60).

Timber is bought by private companies from MTE through open tenders. Tables 28 and 29 below highlight Top 5 buying companies in US\$ and MMK respectively.

Table 28: Top 5 - Sales in US\$ (For Export) Figures in US\$ million

	Teak Lo	og		Hardwood Log				Teak conversion				Hardwood conversion				
N°	Buying company	Total sales	%	N°	Buying company	Total sales	%	N°	Buying company	Total sales	%	N°	Buying company	Total sales	%	
1	Pacific Timber	6.63	14%	1	Century Ply Myanmar	10.86	9%	1	Thein Than Htun	0.64	12%	1	Central Luck	1.00	42%	
2	FJV	5.70	12%	2	MRT	10.64	9%	2	BDS Timber	0.55	10%	2	Glaxy Star	0.35	15%	
3	Champaca / Wa "4"	4.83	10%	3	Fine Ply	10.36	8%	3	KKN	0.53	10%	3	Glory Star	0.24	10%	
4	Ma Naw Phyu	3.68	8%	4	Austin Ply	7.33	6%	4	Rangoon INV	0.52	9%	4	Thein Than Htun	0.22	9 %	
5	SK Wood	2.88	6%	5	MAK (Myanmar)	7.19	6%	5	MGP TDG;	0.47	8%	5	YPN Group	0.21	9%	
	Total top 5	23.72	51%		Total top 5	46.38	37%		Total top 5	2.72	49%		Total top 5	2.03	85%	
	Total others	23.16	49%		Total others	78.54	63%		Total others	2.82	51%		Total others	0.36	15%	
	Total	46.88	100%		Total	124.93	100%		Total	5.54	100%		Total	2.38	100%	

Table 29: Top 5 - Sales in MMK (For Local) Figures in US\$ million

Source: MTE.

	Teak Log			Hardwood Log				Teak conversion				Hardwood conversion				
N°	Buying company	Total sales	%	N°	Buying company	Total sales	%	N°	Buying company	Total sales	%	N°	Buying company	Total sales	%	
1	Honda Myammar	0.61	4%	1	Nature Timber Trading	5.73	9%	1	KKN	0.08	2%	1	Triangle Power Trading	0.35	3%	
2	Jewellery Teak Timber	0.60	4%	2	JLPC	2.45	4%	2	Win & Win	0.06	2%	2	Win Htet Myanmar	0.27	2%	
3	SK Wood Industries	0.45	3%	3	Honda Myammar	1.65	2%	3	Maha Nadi	0.05	1%	3	San Thit Lwin	0.20	2%	
4	Myat Noe Thu	0.44	3%	4	Myat Noe Thu	1.62	2%	4	Super Smile	0.05	1%	4	Kywe Wa Soe San	0.07	1%	
5	National Myanmar	0.38	3%	5	MRT	1.46	2%	5	Triangle Power Trading	0.05	1%	5	Nan Hteike Khaung Co., Ltd	0.07	1%	
	Total top 5	2.49	17%		Total top 5	12.91	19%		Total top 5	0.28	8%		Total top 5	0.96	8%	
	Total others	11.73	83%		Total others	54.38	81%		Total others	3.28	92%		Total others	11.63	92%	
	Total	14.21	100%		Total	67.29	100%		Total	3.56	100%		Total	12.58	100%	

Source: MTE.

Annex 6 to this Report sets out the breakdown of timber sold during FY 2016/17 disaggregated by product type, buying company, volume and unit price.

Review of timber sales process

We attended the open tender session held on Monday 27 January 2020 in Yangon and reviewed a sample of twenty (20) sale transactions. We did not raise any material findings but suggested some improvements to the open tender process (please refer to Section 7 below).

Tables 30 and 31 below summarise the review of timber sales we performed.

Table 30: List of Sales in USD (For Export) reviewed

					Volumes sold	Povoni	ies receive	vd (B)						
N		FY	Name of Buying	Product	volumes sold	-	ies receive	` '	1. Open tender	2. Sale	3.	4. Sale	5. Delivery	6.
.,			company	type	Total Unit	Unit Price	Amount	Curre ncy	notice	confirmation	Specification	Contract	Order (DO)	Invoice
1	ı	2016/17	SK Wood Industries Ltd.	Teak Log	33.294 H. Tons	1,745	58,098	USD	15 Oct. 2016	1 Nov. 2016	9 Nov. 2016	23 Nov. 2016	26 Dec. 2016	26 Dec. 2016
2	2	2016/17	MYAT KYAW KYAW, CO Ltd	Teak Log	24.764 H. Tons	3,754	92,964	USD	15 Nov. 2016	2 Dec. 2016	5 Dec. 2016	23 Dec. 2016	2 Feb. 2017	2 Feb. 2017
3	3	2016/17	ROYAL RIVER TDG;	Teak Conversion	1.6713 Tons	568	949	USD	14 June 2016	1 July 2016	15 July 2016	12 July 2016	22 August 2016	22 August 2016
2	1	2016/17	KUDUSON Trade Services Pte, Ltd	Teak Conversion	3.6821 Tons	5,510	20,288	USD	5 April 2016	5 May 2016	20 May 2016	17 May 2016	21 July 2016	27 June 2016
5	5	2016/17	LOTUS WOOD Industries	Hardwood Log	1183.864 H. Tons	332	392,538	USD	04 April 2016	3 May 2016	11 May 2016	11 May 2016	31 May 2016	31 May 2016
ć	5	2017/18	THARAPHU DÉCOR, Co Ltd	Teak Log	25.172 H. Tons	3,608	90,821	USD	11 June 2017	30 June 2017	12 June 2017	21 July 2017	18 August 2017	18 August 2017
7	7	2017/18	Win Entrerprise, Co Ltd	Teak Log	28.834 H. Tons	2,511	72,402	USD	11 July 2017	7 August 2017	10 July 2017	10 August 2017	20 Sept. 2017	20 Sept. 2017
8	3	2017/18	MGP Trading Co. Ltd	Teak Conversion	2.2658 Tons	1,955	4,430	USD	8 Sept. 2017	9 Oct. 2017	20 Oct. 2017	17 Oct. 2017	10 Nov. 2017	10 Nov. 2017
ç)	2017/18	CHOON BOK WOOD Industries, Pte, Ltd	Teak Conversion	6.6441 Tons	1,509	10,028	USD	8 Sept. 2017	9 Oct. 2017	19 Oct. 2017	17 Oct. 2017	27 Nov. 2017	31 Oct. 2017
1	0	2017/18	SHWE WOOD Industry Co. Ltd	Hardwood Log	303.518 H. Tons	357	108,356	USD	10 March 2017	28 March 2017	6 April 2017	31 March 2017	1 June 2017	1 June 2017

Table 31: List of Sales in MMK (For Local) reviewed

				Volumes sold	Revenue	s received (P	rice)						6. Payment
N°	FY	Name of Buying company	Product type	Total Unit	Unit Price	Amount	Curr	1. Open tender notice	2. Specification	3 . Summary of winners	4. Payment	5. Delivery Order (DO)	Order PO (to pay back the garantee)
1	2016/17	Boston. Co. Ltd	Teak Log	9.41 H. Ton	1,500,000	14,115,000	MMK	25-27 October 2016	25 October 2016	27 October 2016	22 November 2016	22 November 2016	8 December 2016
2	2016/17	Maha Nadi Co.,Ltd	Teak Conversion	7.5342 Ton	1,805,102	13,600,000	MMK	25-27 October 2016	25 October 2016	27 October 2016	15 November 2016	15 November 2016	17 November 2016
3	2016/17	Super Smile	Teak Conversion	7.7962 Ton	2,049,973	15,982,000	MMK	25-27 October 2016	25 October 2016	27 October 2016	15 November 2016	15 November 2016	17 November 2016
4	2016/17	Moe Ma Kha Naing Co.,Ltd	Teak Conversion	5.3064 Ton	2,020,014	10,719,000	MMK	25-27 October 2016	25 October 2016	27 October 2016	1 November 2016	1 November 2016	3 November 2016
5	2016/17	Win & Win Co.,Ltd	Teak Conversion	17.7358 Ton	4,005,007	71,032,000	MMK	25-27 October 2016	25 October 2016	27 October 2016	31 October 2016	31 October 2016	3 November 2016
6	2016/17	Shwe Chain Co.,Ltd	Hardwood Conversion	2.7484 Ton	3,555,159	9,771,000	MMK	25-27 October 2016	25 October 2016	27 October 2016	1 November 2016	3 November 2016	10 November 2016
7	2016/17	San Thit Lwin Co.,Ltd	Hardwood Conversion	13.9498 Ton	6,557,513	91,476,000	MMK	25-27 October 2016	25 October 2016	27 October 2016	17 November 2016	17 November 2016	8 December 2016
8	2017/18	Mother Trading Co,ltd	Hardwood Log	61.062 H. Ton	400,511	24,456,000	MMK	7-09 October 2017	Not dated	9 November 2017	11 December 2017	14 December 2017	24 January 2018
9	2017/18	Hight United Co., Ltd	Teak Log	18.636 H. Ton	863,114	16,085,000	MMK	18 November 2017	Not dated	7 December 2017	19 January 2018	24 January 2018	23 March 2018
10	2017/18	Jewellery Luck Co;Ltd	Hardwood Log	75.15 H. Ton	405,323	30,460,000	MMK	9-10 January 2018	Not dated	11 January 2018	2 February 2018	7 February 2018	26 February 2018

3.1.9. Transportation of Timber

Following a meeting held with MTE officials, we were informed that the transportation of timber was done by service providers (local entrepreneurs) who own freight boats, barges and the boat pulling rafts.

In return, MTE paid them transportation fees in cash after deduction of 2% withholding tax that will be subsequently transferred to the IRD.

Financial terms of the transportation cost are found in the contract.

3.1.10. Non-Timber Forest Products

a. Brief information on harvesting of forest product

Forest Produce means trees, leaves, flowers and fruits grown on or found in forest land or land at the disposal of the Government and their by-products. This expression also includes wild animals and insects, their parts and their by-products.¹

Minor Forest Produce means forest produce declared as a minor forest produce under this Law.²

The Director-General may, with the approval of the Minister, determine the following in respect of the permission for extraction of forest produce:³

- variety of minor forest produce;
- rate of royalty and other fees;
- extraction volume of each forest produce;
- penalty for any breach of the permit's conditions; and
- terms and conditions.

-

¹ Forest Law 1992, Article 2, Sub-article (e).

² Forest Law 1992, Article 2, Sub-article (f).

³ Forest Law 1992, Article 20.

b. Variety of minor forest product

Table 32 below shows the list of 58 items derived from minor forest produce:

Table 32: List of minor forest products

N°	Name	N°	Name	N°	Name
1	Kanyin Resin (Resin of Dipterocarp)	21	Taunktarphu (Bud of Kaempferia candida)	41	Variety of Grass
2	Kalamet (Black Sandalwood)	22	Taung-htan (<i>Livistona</i> speciose)	42	Cutch (Acacia catechu)
3	Caraway (Cinnamonmum impressinervium)	23	Htamathaing (Thysanolaena agrostis)	43	Bat's Guano
4	Kyu Phyar (Reed mat)	24	Turpintine (Pinis insularis and Pinus Khasya)	44	Shaw (Fibre)
5	Khaingpyint (Flower of Minesithea striata, Wild Grasses)	25	Da-yin-gauk root, Roots of Fern-leaf tree (Filicium decipiens)	45	Elephant foot yam or white yam or Konjac (dry/fresh)
6	Kyaukkyaw	26	Dani/Thetke (Thatch)	46	Bamboo Products
7	Lac	27	Danon (Calamus arborescens)	47	Bamboo Leave
8	Gamone U (Rhizome)	28	Turmeric root (Curcuma longa)	48	Thanaka (Limonia acidissima)
9	Ginger (Zingiber officinale)	29	Nathaphyu, Sandalwood (Santalum album)	49	Thabaw phyar (mat)
10	Pepper (<i>Piper longum</i>)	30	Nathani, Red Sandalwood (Pterocarpus santalinus)	50	Thin (Schumannianthus dichotomus)
11	Salu (Licuala peltata, Thatching palm)	31	Nat Myar	51	Thitsi, Lacquer (Melanorrhoea usitata)
12	Salu Bud (Bud of <i>Licuala</i> peltata)	32	Variety of Lien	52	Orchid
13	Se-gandama (<i>Tanacetum</i> cinerariifolium)	33	Bee Wax	53	Bark (for tanning)
14	Se-myinkywa (Hydrocotyle rotundifolia)	34	Natural Honey	54	Variety of Nut
15	Ta-zaung (Euphorbia neriifolia)	35	Peik-chin, Long Pepper (<i>Piper cubebe</i>)	55	Indwe/Pwenyet (Resin of Dipterocarpus tuberculatus)
16	Tabin-shwe-hti (<i>Jetropha</i> podagrica)	36	Elephant foot yam or white yam or Konjac	56	Leaf of Dipterocarpus tuberculatus
17	Te Juice (Juice of <i>Diospyros</i> burmanica)	37	Bomma-Yaza (Rauvolfia serpentina)	57	Globular Fungi under the Dipterocarpus tuberculatus
18	Taw-shauk-root (Roots of Citrus medica)	38	Marlar rymzone /bud, Aromatic herbs	58	Edible bird's nest and others.
19	Taung -kyar Leaf (Leaf of Stephania discolor)	39	Dry mushroom		Source: FD data.
20	Taung-tangyi (Premna integrifolia)	40	Bamboo Shoot		

A brief description of the main products along with some pictures provided by the FD are included in a separate Annex to be published with this EITI Report.

Edible bird's nest

Successful bidders

The successful bidders were:

U Khin Maung Myint (Ngwe Pinlae Company) for the following three areas:

- Palaw township (Mali island)
- Launglon Township (Moscos Island tract)
- Kyunsu Township (Yay Aye Island tract)

U Myo Win Than (Grand Andaman Islands Co, Ltd) for Kawthaung Township (Kawhnar/ Ka Saing Hla Tract).

Production

Edible bird's nest harvested by both companies during the bird's nest harvesting season 2016/2017 (which runs from 1 December 2016 to 30 November 2017) totalled 1,514 viss (Eq. 2,472 kg) as detailed below:

	11.	
า	VICC	

District /	leland / companies		1 st Time		2	2 nd Time			3 rd Time			4 th Time			Total	
Townships	Island / companian	White	Black	Total	White	Black	Total									
Palaw Township	Mali bird's nest island	59.2	-	59.2	108.8	-	108.8	91.1	165.5	256.6		60.8	60.8	259.1	226.3	485.4
Kawthaung District	Ka Saing Hal bird's nest island	17.2	-	17.2	11.7	-	11.7	9.8	568.8	578.6		420.8	420.8	38.7	989.6	1,028.2
	Total	76.4	-	76.4	120.5	-	120.5	100.9	734.2	835.2	-	481.6	481.6	297.8	1,215.8	1,513.6

Source: FD.

❖ Income tax collected

Income tax collected amounted to MMK 10 million (Eq. US\$ 8 thousands).

	Income tax				
Company	in MMK million	Eq. in US\$			
Ngwe Pinlae Company	7.03	5,573.15			
Grand Andaman Islands Co, Ltd	3.00	2,379.82			
Total	10.03	7,952.97			

c. Commercial harvesting of minor forest produce and issuing of license

A private person shall extract minor forest produce for commercial purpose. He/she may apply for a license for collecting of minor forest produce at the Township Forest Office. After receiving the application, the beat officer of that forest range shall observe the availability of the product, following which permission can be granted, he/she shall pay revenue for collection of forest products.

d. Revenue collecting system for minor forest produce

Prevailing price of minor forest produce is usually determined by the FD with the approval of District General Administration Department.

The revenue for minor forest produce is levied at 25% of the prevailing price.

3.1.11. Hardwood species

There are eighty-three species of hardwood in Myanmar divided into five groups as follows:

- Group 1 (6 species)
- Group 2 (26 species)
- Group 3 (23 species)
- Group 4 (17 species)
- Group 5 (11 species)

Details of these species are presented in Annex 7 to the Report.

3.1.12. Illegal logging¹

FLEGT defines illegal logging as the harvesting, processing, transporting, buying or selling of timber in contravention of national and international laws.²

Despite the efforts made by the FD and other Government Agencies, illegal logging continues to be a reality in Myanmar. The volume of illegal timber seized by FD and other related departments amounted to 50,027 Hoppus tons during FY 2016/17.

Table 33 below provides the breakdown of timber seized by Authority during FY 2016/17.

Table 33: Breakdown of timber seized by Authority (FY 2016/17)

in Hoppus tons No Authority FY 2016/17 1 Forestry Department 43,347 87% 2 Forest Police Force 3,034 6% 3 Defence 2,842 6% 4 Myanmar Police Force 802 2% 5 Mobile Team 2 0% 6 MCD 0 0% Total 50,027 100%

Source: FD

¹ The FD has provided more detailed data about the timber confiscated during the FYs 2016/17 and 2017/18. We are still waiting for its translation into English.

² http://www.euflegt.efi.int/illegal-logging

Table 34 and Figure 19 below show the evolution of timber seized over the last five years.

Table 34: Evolution of Timber Seized

FY in Hoppus tons

2013/14 45,466

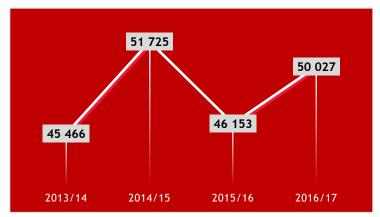
2014/15 51,725

2015/16 46,153

2016/17 50,027

Source: FD

Figure 19: Evolution of Timber Seized



The breakdown of timber seized during the FY 2016/17 is detailed by product in Annex 8 to the Report.

Community Monitoring and Reporting System

The FD confiscated **15,412 hoppus tons** between September 2017 to August 2019 with people participation by using the Community Monitoring and Reporting System (CMRS).¹

Local communities are invited to inform FD of any trade in illegal timber and forest products.

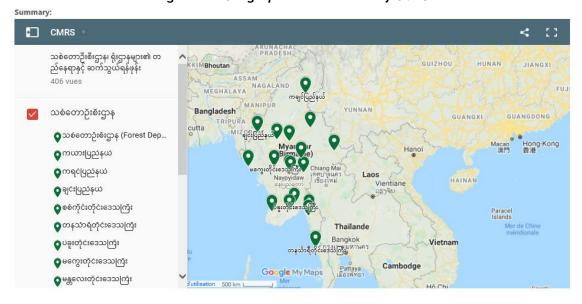


Figure 20: Geographic distribution of CMRS²

https://www.forestdepartment.gov.mm/node/24072

² https://www.forestdepartment.gov.mm/node/24072

Figure 21: Pictures of seizure operations¹







Figure 22 below shows that a significant portion of China Timber products imported from Myanmar during FY 2015/16 were in the form of logs despite the ban on log exports.² Nevertheless, the volumes have decreased significantly between 2013 and 2017.

This was mainly due to illegal logging and undeveloped wood processing industry, hence a significant shortfall for Myanmar which could have been avoided or reduced by improving the management of the forestry sector. (Please see recommendations we made in Section 6 of the Report).

2.0M

1.8M

1.6M

1.4M

1.2M

1.2M

0.8M

0.6M

0.4M

0.2M

0.0M

Figure 22: China's Imports of Timber Products from Myanmar (2005-2017)

A Memorandum of Understanding (MOU) for cooperation on the forestry sector between MONREC and the State Forestry Administration (SFA) of China was signed on 10 April 2018. This MOU aims to:

- make common efforts against illegal timber extraction and trade including Sustainable Forest Management, promotion of timber legal trade, forest law enforcement and effective management and exchange of information;
- prevent and control forest fires in border areas;
- fulfil the requirement of timber for wood-based industries and other industries on a sustainable supply, investment from China for setting up forest plantation shall be encouraged in line with Myanmar Investment Law, regulations and procedures;
- reduce dependency on extraction of timber in Myanmar;
- enhance industrial cooperation and scientific research in sustainable forest management; and
- encourage the use of rattan and bamboo resources.

-

¹ Source: FD.

² Source: China Customs statistics as compiled by Forest Trends. Myanmar/China Forest Products Trade, Forest Trends, February 2018

The FD-SFA Joint Working Group (JWG) be composed of thirteen (13) members including:

- 1 member from MONREC:
- 6 members from the FD (including the Director General);
- 1 member from MTE;
- 1 member from MCD;
- 1 member from The Department of Trade;
- 1 member from The Directorate of Investment and Company Administration (DICA);
- 1 member from forest police department; and
- 1 member from Myanmar Fire Services Department (FSD).

Although initially planned in China between 24-28 June, the FD-SFA JWG met for the first time in Mansi Township (Kachin State) between 25 and 29 September 2019 to monitor the implementation of the activities listed above.

3.1.13. Governance Indices

The World Bank (WB)

The WB published the updated Worldwide Governance Indicators (WGI) updated in 2018.1

The Worldwide Governance Indicators (WGI) are a research dataset summarising the views on the quality of governance provided by many enterprises, citizens and expert survey respondents in industrial and developing countries. These data are gathered from several survey institutes, think tanks, nongovernmental organisations, international organisations and private sector firms. The WGI do not reflect the official views of the World Bank, its Executive Directors, or the countries they represent. The WGI are not used by the World Bank Group (WBG) to allocate resources. Table below defines each indice.

Table 35: Definition of the WGI

Į.	N°	Indice	Description
	1	Control of Corruption	Reflects perceptions of the extent to which public power is exercised for private gain, including both petty and grand forms of corruption, as well as "capture" of the state by elites and private interests.
	2	Voice and Accountability	Reflects perceptions of the extent to which a country's citizens can participate in selecting their government, as well as freedom of expression, freedom of association and a free media.
	3	Political Stability - No Violence	Measures perceptions of the likelihood of political instability and/or politically motivated violence, including terrorism.
Ī	4	Government Effectiveness	Reflects perceptions of the quality of public services, the quality of the civil service and the degree of its independence from political pressures, the quality of policy formulation and implementation, and the credibility of the government's commitment to such policies.
	5	Regulatory Quality	Reflects perceptions of the ability of the government to formulate and implement sound policies and regulations that permit and promote private sector development.
	6	Rule of Law	Reflects perceptions of the extent to which agents have confidence in and abide by the rules of society, and the quality of contract enforcement, property rights, the police, and the courts, as well as the likelihood of crime and violence.
			c was

Source: WBG.

Table 36 below shows that Myanmar is ranked amongst the lowest nations when it comes to good governance despite some improvement between 2008 and 2018.

¹ http://info.worldbank.org/governance/wgi/#home

Table 36: Worldwide Governance Indicators (2018, 2017 and 2008)

N°	Indice	2018	2013	2008
1	Control of	Corruption		
	Highest	Finland, Rank 1, Score = 100	Denmark, Rank 1, Score = 100	Denmark, Rank 1, Score = 100
	Myanmar	Rank = 146, Score = 30.29	Rank = 178, Score = 16.11	Rank = 205, Score = 0.97
	Lowest	Somalia, Rank 209, Score = 0	Equatorial Guinea, Rank 212, Score = 0	Somalia, Rank 207, Score = 0
2	Voice and	Accountability		
	Highest	Norway, Rank 1, Score = 100	Norway, Rank 1, Score = 100	Norway, Rank 1, Score = 100
	Myanmar	Rank = 156, Score = 23.65	Rank = 197, Score = 7.98	Rank = 208, Score = 0.48
	Lowest	Korea, Dem. Rep., Rank 204, Score = 0	Korea, Dem. Rep., Rank 214, Score = 0	Korea, Dem. Rep., Rank 209, Score = 0
3	Political S	tability - No Violence		
	Highest	Greenland, Rank 1, Score = 100	Greenland, Rank 1, Score = 100	Luxembourg, Rank 1, Score = 100
	Myanmar	Rank = 189, Score = 10.48	Rank = 182, Score = 14.22	Rank = 177, Score = 15.38
	Lowest	Yemen, Rep., Rank 211, Score = 0	Somalia, Rank 212, Score = 0	Somalia, Rank 209, Score = 0
4	Governme	ent Effectiveness		
	Highest	Singapore, Rank 1, Score = 100	Finland, Rank 1, Score = 100	Singapore, Rank 1, Score = 100
	Myanmar	Rank = 183, Score = 12.50	Rank = 203, Score = 4.27	Rank = 201, Score = 2.91
	Lowest	South Sudan, Rank 209, Score = 0	Somalia, Rank 212, Score = 0	Somalia, Rank 207, Score = 0
5	Regulator	y Quality		
	Highest	Hong Kong SAR, China, Rank 1, Score = 100	Singapore, Rank 1, Score = 100	Hong Kong SAR, China, Rank 1, Score = 100
	Myanmar	Rank = 162, Score = 22.60	Rank = 201, Score = 5.21	Rank = 206, Score = 0.49
	Lowest	Korea, Dem. Rep., Rank 209, Score = 0	Korea, Dem. Rep., Rank 212, Score = 0	Somalia, Rank 207, Score = 0
6	Rule of La	w		
	Highest	Finland, Rank 1, Score = 100	Norway, Rank 1, Score = 100	Norway, Rank 1, Score = 100
	Myanmar	Rank = 177, Score = 15.38	Rank = 193, Score = 9.86	Rank = 202, Score = 3.37
	Lowest	Venezuela, RB, Rank 209, Score = 0	Somalia, Rank 214, Score = 0	Somalia, Rank 209, Score = 0
				Source: WRG

Source: WBG

Financial Action Task Force (FATF)

Myanmar has been added to the list of countries on the money laundering "grey-list" of the Paris-based Financial Action Task Force (FATF), an intergovernmental financial monitoring group. 1

The listing was considered necessary as the efforts by Myanmar to curb these illegal acts have failed, according to FATF. This will mean that Myanmar will be subject to increased monitoring by FATF and member governments.

Aside from drugs, illegal jade mining and illegal logging is also a major problem in the country.

In February 2020, Myanmar made a high-level political commitment to work with the FATF and Asia/Pacific Group (APG) to strengthen the effectiveness of its Anti-Money Laundering / Countering the Financing of Terrorism (AML/CFT) regime.

Since the completion of its Mutual Evaluation Report (MER) in September 2018,² Myanmar has proactively made progress on a number of its MER recommended actions to improve technical compliance and effectiveness, including by introducing various legislative measures and establishing a regulatory framework for the registration of hundi operators.

¹ https://www.fatf-gafi.org/publications/high-risk-and-other-monitored-jurisdictions/documents/increased-monitoring-february-2020.html/myanmar

https://www.fatf-gafi.org/media/fatf/documents/reports/fur/APG-Follow-Up-Report-Myanmar-2019.pdf

Myanmar will work to implement its action plan, including by:

- (1) demonstrating an improved understanding of ML risks in key areas;
- (2) ensuring the supervisory body for DNFBPs is sufficiently resourced, onsite/offsite inspections are risk-based, and hundi operators are registered and supervised;
- (3) demonstrating enhances in the use of financial intelligence in LEA investigations, and increasing operational analysis and disseminations by the FIU;
- (4) ensuring that ML is investigated/prosecuted in line with risks;
- (5) demonstrating investigation of transnational ML cases with international cooperation
- (6) demonstrating an increase in the freezing/seizing and confiscation of criminal proceeds, instrumentalities, and/or property of equivalent value;
- (7) managing seized assets to preserve the value of seized goods until confiscation; and
- (8) demonstrating implementation of TFS related to PF, including training on PF sanctions evasion.

3.2. Legal Framework

3.2.1. Government Agencies

The main Government Agencies involved in the forestry sector in Myanmar are:

- the Ministry of Planning, Finance and Industry; and
- the Ministry of Natural Resources and Environmental Conservation.

a. Ministry of Planning and Finance

The Ministry of Planning and Finance (MoPF)¹ aims to formulate and implement effective fiscal policies to meet political, economic, social, and other development objectives laid down by the State.

Further information on MoPF is available on its website https://www.mopfi.gov.mm/

The main departments under MoPF that are involved in the forestry sector are detailed as follows:

Budget Department

The Budget Department (BD) formulates and implements Annual State Budget within a macroeconomics framework under the guidance of MoPF for a given period.

According to Section five of the State Constitution, BD is responsible to draw the Union Budget and State/Region Budgets. To fulfil this responsibility, BD opened fourteen State/Regional Budget offices, one Self-Administered Division Budget office and five Self-Administered Zone Budget offices in year 2010 and every State/Region Budget office formed two Sections, (1) Admin, Cash and State/Region fund and (2) Budget.

Internal Revenue Department

The Internal Revenue Department (IRD) offers taxpayers education programmes and other services so they understand their tax obligations. Furthermore, IRD contributes towards the building of a new, modern and developed nation by collecting relevant tax revenues.

¹ Currently, Ministry of Planning, Finance and Industry (MoPFI).

From the FY 2011/12 onwards, IRD has been collecting the following taxes and duties:

No.	Tax	Relevant Law
1	Income tax	Income Tax Law (1974)
2	Commercial tax	Commercial Tax Law (1990)
3	Stamp duty	Myanmar Stamp Act (1899)
4	State Lottery	Directives Pertaining to State Lottery
5	Specific Goods Tax	Specific Goods Tax Law (2016)

Customs Department

The Myanmar Customs Department (MCD) aims to enhance trade facilitation through simplification of customs procedures while at the same time ensuring proper collection of customs duties and taxes. MCD collects customs duties pursuant to the Sea Customs Act (1878)¹ and the Land Customs Act (1924) as amended in 2015 and December 2018.²

Treasury Department

The Treasury Department's (TD) main objectives are to strengthen financial reporting system and develop cash management and debt management effectively. It comprises the following six divisions:

- (1) Cash Management;
- (2) Debt Management;
- (3) Accounting and Reporting;
- (4) Treasury Policy and Quality Promotion;
- (5) Information Technology; and
- (6) Administration and Accounts.

Central Statistical Organization

The Central Statistical Organization (CSO) is the national statistical authority of GOUM. Its mission is to build a coherent National Statistical System in Myanmar that produces comprehensive, accurate and socio-economic statistics.

Further information on CSO is available on its website: https://www.csostat.gov.mm/.

Statistical information can either be purchased in hard copies from CSO or can be downloaded in electronic version from Myanmar Statistical Information Service (MMSIS) platform: www.mmsis.gov.mm/.

b. Ministry of Natural Resources and Environmental Conservation

The Ministry of Natural Resources and Environmental Conservation (MONREC) comprises six departments and five (5) enterprises. Table 37 and Figure 23 below show MONREC's organisational structure.

Table 37: MONREC's organisation structure

N°	Department	N°	Enterprise
1	Forest Department	1	Myanma Timber Enterprise
2	Dry Zone Greening Department	2	No.1 Mining Enterprise
3	Environmental Conservation Department	3	No.2 Mining Enterprise
4	Survey Department	4	Myanmar Gems Enterprise
5	Department of Mines	5	Myanmar Pearl Enterprise
6	Department of Geological Survey and Mineral Explorer		

¹ This law is publicly available on: https://www.myanmarcustoms.gov.mm/pdf/Sea%20Customs%20Act%20(27.7.2015).pdf.

² This law is publicly available on: https://www.myanmarcustoms.gov.mm/pdf/The%20Land%20Customs%20Act%20(27.7.2015)-1.pdf.

Ministry of Natural Resources and **Environmental Conservation** (MONREC) **Permanent Secretary Office Permanent Secretary Office** (Environment and Forestry Sectors) (Mining Sector) **Forest Department Department of Mining** Environmental Department of Geological **Conservation Department** Survey and Mineral Exploration No 1. and No 2. **Dry Zone Greening Department** Mining Enterprise **Survey Department** Myanmar Gems Enterprise Myanmar Pearl Enterprise **Myanma Timber Enterprise** University of Forestry and Environmental Science

Figure 23: MONREC's organisation structure¹

Further information on MONREC is available on its website http://monrec.gov.mm/.

The main departments within MONREC which are involved in the forestry sector are detailed as follows:

¹ Source: Myanmar Timber Chain of Custody Process, June 2018.

Forest Department

Figure 24 below shows MONREC's organisation structure.

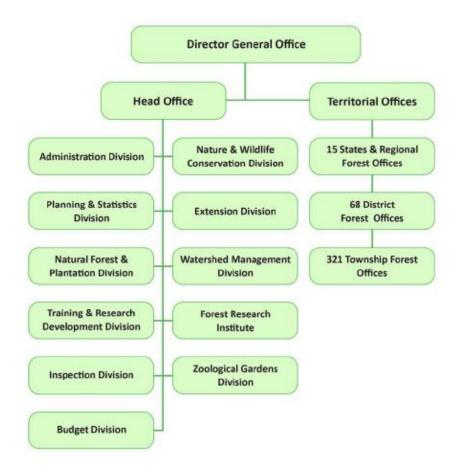


Figure 24: FD's organisation structure¹

The functions and responsibilities of the FD are as follows:²

- implementation of Government's forestry policies;
- implementation of the plans relating to conservation of water, soil, biodiversity and environment, sustained yield of forest products and protection of forest covered land;
- management of forest lands;
- submit proposals to the Minister of Natural Resources and Environmental Conservation to determine, alter or cancel of reserved forest, protected public forest and species of reserved trees;
- set up and manage schools and training courses relating to the forestry sector and send trainees abroad;
- administer a Forestry Institute;
- · carry out inventory of forest resources; and
- · carry out forest research.

¹ Source: Myanmar Timber Chain of Custody Process, June 2018.

² Source: Forest Law, Chapter IV, Article 9.

Myanma Timber Enterprise

Myanma Timber Enterprise (MTE) is the unique SOE operating in the forestry sector in Myanmar.

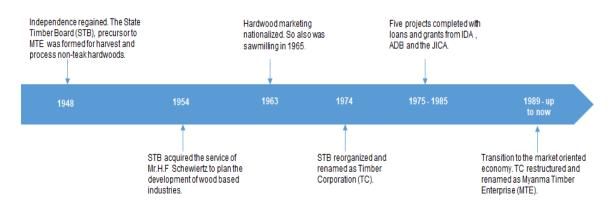
It plans harvesting operations, carries out forest road construction, logging and skidding operations and transport of logs forest (measuring or landing) points to depots in Yangon and other regional agencies.

MTE is solely responsible for timber sales either at agencies (ex-site) or in Yangon.

Brief History

Figure 25 below presents a brief history about how MTE was formed.

Figure 25: Brief history of MTE



Organisation

MTE comprises eight departments as detailed in Figure 26 below.

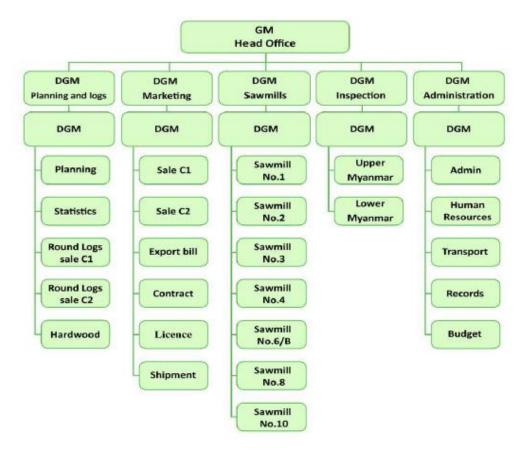
Figure 26: Organisation of MTE



GM **Head Office** DGM DGM DGM DGM Work Force (excluding HR) Opreation Administration Budget **DGMs Extraction Regions/States** AGM/Manager **Extraction/Rafting Agency Offices** AM **Extraction/Rafting Range Offices** STR Extraction/Rafting 2nd Range-in-charge Extraction/Rafting Deport/Compartment/ Store/Road/-in-charge

Figure 27: Extraction department's organisation structure

Figure 28: Export Marketing and Milling Department's organisation structure



Local Sales and Milling Department

Local Sales and Milling Department aims to:

- fulfil the annual internal revenue project by accepting the logs transferred from logging department, cutting it into teak conversion, distribution and selling of teak conversion, selling the log/teak conversion through open tender system.
- contribute the development of the private sector, starting from FY 2013/14, teak (log/conversion) is sold through the open tender system transparently for all Micro, Small and Medium Enterprises (MSME) as well as Large Enterprises in those timber production area/no timber production area depending on the region situation. There are no longer any direct sales.

The rare varieties of wood, high price wood types and high-quality log/teak conversion from State/Region are sold through **open tender** held at MTE head office, Yangon once a month.

The medium quality log and the remaining teak conversion are sold through **local open tender** held at State/Region depending on the needs of local people, local development businesses and local Wood Based Industries. The private project is developing for MSME starting from FY 2018/19.

Additionally, MTE has opened in 2018 three public sales shops for teak conversion in Mandalay Region, Monywa (Sagaing Region) and Southern Shan State to fulfil the needs of local people.

There is no selling under the name of region development program.



Figure 29: MTE Agencies map

Main Tree Species in Myanmar

The following table shows the main Tree Species in Myanmar.

Table 38: Major Tree Species in Myanmar

No.	Local Name	Scientific Name
1	Teak	Tectona grandis
2	Pyinkado	Xylia dolarbriformis
3	Padauk	Pterocarpus Macrocarpus
4	In / Kanyin	Dipterocarpus tuberculus
5	Thinwin	Mellettia pendula
6	Yemane	Gmelina arborea
7	Hnaw	Adina cordifolia
8	Thitya	Shorea oblongifolia
9	Taukkyant	Terminalia tomentosa
10	Thadi	Protium serratum

Source: MTE.

Round Logs Process

Table 39 below shows the seven phases that comprise the round logs process:

Table 39: Round Logs Process

Phase	Description
1 - Transportation	Green teak logs and hardwood logs are carried CB, rail and trucks.
2 - Receiving	Counting / Measuring / Checking.
3 - Measuring	Line up / measuring tape in feet-inches / girth at mid-length of log in feet-inches / length of two extreme ends of log in feet / volume measurement in hoppus ton / measurement imperial system.
4 - Classification	 teak veneer quality (Special, 1st, 2nd, 3rd, 4th Quality) teak sawing grade quality (SG-1, 2, 3, 4, 5, 6 and 7) padauk (Grade 1, 2, 3, 4, 5, and 6) hardwood (export quality and non-exportable quality)
5 - Grading	Prescribed export grading rules / based on defects of the log / teak veneer quality / teak sawing grades quality.
6 - Parcel Preparation	Species wise, quality wise, grade wise / piling, stacking / numbering / paint marking / pieces per lot.
7 - Preparation of specification	Prepared lot by lot / contract no. / merchandise / grade / measurement / pieces / hoppus ton / revenue no., royalty mark, standing tree no. / price, buyer, destination.

Sales Systems

MTE has three organised committees:

- Local and Export Sales Committee;
- Open Tender Sales Committee; and
- Pricing Committee.

Teak logs, hardwood logs, teak conversion and hardwood conversion are sold as follows:

Tender type	Open Tender	Special Open Tender
Product sold	Higher grade teak logs	Lower grade teak logs and hardwood logs / Teak and hardwood conversions
Frequency	Monthly	Monthly
Sales currency	US\$	US\$
Basis	Ex-depot	Ex-site

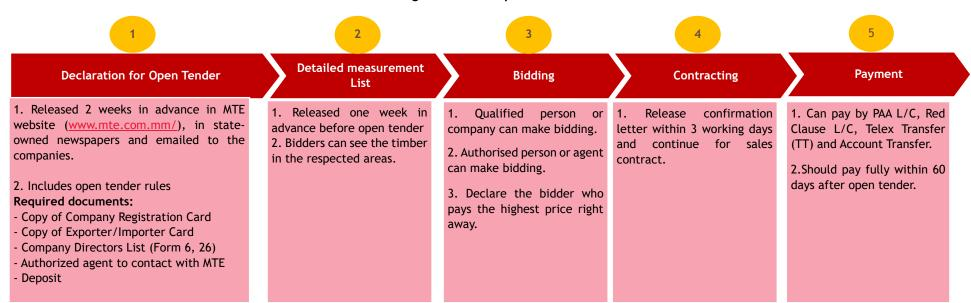
Open Tender rules

- 1. Foreign companies must make a deposit of US\$ 10,000 while local companies need to deposit US\$ 5,000 to participate in any monthly open tender process.
- 2. Deposits should be accompanied by Bank Guarantees valid up to four months from the date of Open Tender Sale. Cash deposit or remittance are not accepted.
- 3. Sales system:
 - Monthly open tender (Yangon): Ex-Depot Basis in US\$).
 - Monthly open tender (Other townships): Ex-site Basis in US\$.
- 4. Payment and Payment Terms: Payment by PAA LC with TT reimbursement/ Red Clause L/C, Telex Transfer (TT) and Account Transfer are also acceptable.
- 5. Should pay within 60 days after winning open tender by PAA L/C, Red Clause L/C, Telex Transfer (TT), Account Transfer.
- 6. If payment fails within 60 days from the date of Open Tender Sales, deposit will be seized, and the defaulting company will be suspended for future sales for a certain period.
- 7. Carrying of cargo must be made within (90) days of the successful tender being announced.
- 8. Delivery Order (DO) will be issued once payment made and can be transported freely within Myanmar except to some restricted regions.
- 9. Timber with DO can be sold locally or exported. However, they cannot be exported as logs, Baulk Square and Boule cut-logs.
- 10. Export of timber finished products is to be made as Private Shipper.
- 11. MTE assumes that the bidders have checked and approved the type of timbers, grade, measurements and volume.

Sales process

Figure 30 below summarises the timber sales process followed by MTE:

Figure 30: Sales process



Harvesting practices

FD (district level) and MTE (agency level) agreed to exercise the Annual Contract System for timber harvesting transparently. Harvesting is done using MTE's own resources without any sub-contractors. But due to its limited assets and resources, MTE contacted Local Service Owners who can hire and provide equipment, elephants and transportation carriers for the following five types of activities and hired the necessary equipment, elephants and transportation carriers for each Regions and States to finish the activities in time according to the Departmental Instruction Number (39) and selected by State and Regional Management Committee:

- Felling;
- Stumping;
- Road construction;
- Trucking; and
- · Loading and unloading.

Payment for these services is payment in cash.

MTE's sub-contractors could harvest timber until 31 March 2016. Starting from 1 April 2016, MTE can rely on service providers for some specific activities only.

The contract templates used by MTE are attached in Annex 9 to this Report in Burmese Language.

Selection criteria for service providers

If MTEs' own facilities alone cannot meet the needs for timber, service provides can be called upon to fulfil its mandate.

There are four categories of services:

- rental of elephants;
- road construction;
- · trucking; and
- felling;

We present below the selection criteria, in force starting from the FY 2019/20, for each service.

Selection criteria for rental of elephants

The procurement committee should:

- (A) check whether the application documents are complete;
- (B) check the ability of the elephant to perform the extractive work;
- (C) review the applicant's extractive experience;
- (D) inspect the performance of elephants;
- (E) check whether the applicant meets the business requirements;
- (F) evaluate the documents submitted by the applicant;
- (G) follow a rating system on a 50-point scale to evaluate the proposals as follows (Top three scores will be selected):
 - previous experience (20 points);
 - qualification (10 points);
 - strength of elephants, (5 points);
 - elephant Leader (5 points);
 - proof of tax payment (5 points); and
 - frequency (5 points).
- (H) select the lowest rate.

Selection criteria for road construction

The procurement committee should:

- (A) check whether the application documents are complete;
- (B) examining the strength of the applicant to carry out the road construction work;
- (C) examine the applicant's road construction experience;
- (D) inspect the robustness and performance of the machinery;
- (E) check whether the applicant meets the business requirements;
- (F) evaluate the documents submitted by the applicant;
- (G) follow a rating system on a 50-point scale to evaluate the proposals as follows (Top three scores will be selected):
 - previous experience (20 points);
 - qualification (5 points);
 - oil storage status, (5 points);
 - robustness of the machinery (5 points);
 - driving skills (5 points);
 - availability of the machinery (5 points); and
 - proof of tax payment (5 points).
- (H) select the lowest charge our rate for 8 hours.

Selection criteria for trucking

The procurement committee should:

- (A) check whether the application documents are complete;
- (B) Examine the applicant's car permit;
- (C) Examine the applicant's car experience;
- (D) Inspect the performance of vehicles;
- (E) check whether the applicant meets the business requirements;
- (F) evaluate the documents submitted by the applicant
- (G) follow a rating system on a 50-point scale to evaluate the proposals as follows (Top three scores will be selected):
 - previous experience (20 points);
 - qualification (5 points);
 - oil storage status (5 points);
 - strength of the wooden vehicle (5 points);
 - driving skills (5 points);
 - car repair plan (5 points); and
 - proof of tax payment (5 points).
- (H) select the lowest fare per mile.

Selection criteria for felling

The procurement committee should:

- (A) check whether the application documents are complete;
- (B) examine the strength of the applicant to proceed with timber logging;
- (C) Examine the applicant's logging experience;
- (D) inspect the robustness and performance of the machinery;
- (E) check whether the applicant meets the business requirements;
- (F) evaluate the documents submitted by the applicant
- (G) follow a rating system on a 50-point scale to evaluate the proposals as follows (Top 50 scores will be selected):
 - previous experience (20 points);
 - robustness of the machinery (5 points);
 - oil storage status (5 points);
 - strength of the sawmill (5 points)
 - driving skills (5 points);
 - car repair plan (5 points); and
 - proof of tax payment (5 points).
- (H) select the lowest logging rate per ton.

Financial statements

Income statement

Table 40: MTE income statement

			M	MK billion		U	S\$ million
FY		2014/15	2015/16	2016/17	2014/15	2015/16	2016/17
Total income	а	395.68	465.10	364.91	397.56	380.11	289.48
Total expenses	b	159.42	147.58	142.65	160.18	120.61	113.16
Profit before tax	с	236.26	317.52	222.26	237.38	259.50	176.32
%	c/a	60%	68%	61%	60%	68%	61%
Commercial Tax	d	73.73	87.31	18.16	74.08	71.36	14.41
Specific Goods Tax	е	0.00	0.00	59.39	0.00	0.00	47.12
Income Tax	f	40.63	57.55	36.18	40.82	47.03	28.70
Profit after tax		121.89	172.65	108.53	122.47	141.10	86.09
State Contribution	g	32.51	46.04	28.94	32.66	37.63	22.96
Net Profit		89.39	126.61	79.59	89.81	103.48	63.14
Income tax rate	f/(c-d-e)	25.00%	25.00%	25.00%	25.00%	25.00%	25.00%
State contribution rate	g/(c-d-e)	20.00%	20.00%	20.00%	20.00%	20.00%	20.00%

Source: MTE.

Balance sheet

Table 41: MTE's Balance Sheet

28,085.06	22.28
7,460.57	5.92
1,324.94	1.05
-13,204.43	-10.47
23,666.13	18.77
291,320.81	231.10
314,986.94	249.87
192,797.47	152.94
236.67	0.19
193,034.14	153.13
121,952.80	96.74
314,986.94	249.87
	7,460.57 1,324.94 -13,204.43 23,666.13 291,320.81 814,986.94 192,797.47 236.67 193,034.14 121,952.80

Source: MTE

SEE's Profit and Loss account and MTE's detailed financial statements are presented respectively in Annexes 10 and 11 to this Report.

Further information on MTE are available on its website http://www.mte.com.mm/

3.2.2. Laws and Regulations

Table 42 below lists out the legislations applicable to the forestry sector in Myanmar.

Table 42: Laws and regulations governing the forestry sector in Myanmar

N°	Management	Ν°	Environment	Ν°	Investment	N°	National Plans
1	Forest Law, 1992 and 2018	1	Protection of Wildlife and Conservation of Natural Areas Law, 1994	1	SOEs Law, 1989	1	National Forest Master Plan (2001-2002 to 2030-2031)
2	Forest Policy, 1995	2	National Environmental Conservation Rule, 1994	2	Investment Law, 2016	2	National Comprehensive Development Plan (2011/12 to 2030/31)
3	Community Forestry Instruction, 2016	3	Myanmar Agenda 21, 1997	3	Investment Guidebook of Forestry Sector in Myanmar, 2016	3	National Biodiversity Strategy and Action Plan (NBSAP) 2015-2020
4	National Land Use Policy, 2016	4	Rules relating to the Protection of Wildlife and conservation of Natural Areas, 2002			4	Myanmar Reforestation and Rehabilitation Plan (MRRP) (2017/18 to 2026/27)
5	FD instruction, 2015	5	Environmental Conservation Law, 2012				
6	Conservation of Biodiversity and Protected Areas Law (2018)						

a. Management

❖ Forest Law

1992

This Law highlights forest protection, environmental and biodiversity conservation. It also expands coverage of permanent forest estates and protected areas and encourages stronger community participation-based approach towards managing natural forests and plantations.¹

The law aims to:

- implement Government's forestry policies;
- implement Government's environmental conservation policies;
- promote public co-operation in implementing Government's forestry and environmental conservation policies;
- develop Myanmar's economy, satisfy public food, clothing, and shelter needs, and ensure enjoyment of the forests;
- carry out policies relating to conservation of forests and of environment in accordance with international agreements;
- prevent the dangers of forest destruction and biodiversity loss, fire outbreaks, insect infestation, and plant diseases;
- carry out natural forest conservation and forest plantations development; and
- contribute towards the fuel requirement of the country.

This law is publicly available on: http://www.burmalibrary.org/docs11/Forest-Law-1992.pdf

¹ Source: http://www.forestlegality.org/risk-tool/country/myanmar

New forest Law (2018)¹

With the objective of putting deforestation and degradation activities in check, the new Forest Law 2018 was passed on 20 September 2018, replacing the old Forest Law 1992. The Law includes certain objectives to ensure long-lasting forest management and sustainable development. It is directed towards implementation of the forest policy and environmental conservation policy and endeavours to reduce the occurrence of natural disasters in line with international standards.

The MONREC may further issue relevant rules and regulations with the approval of the Union Government. The MONREC and the FD may also issue Notifications, Orders and Directives, as required. However, any such rules and regulations shall be in line with the Law.

The Law sets out two types of permit for carrying out the below stated business activities:

- · extraction of forest produce; and
- establishment of wood-based industry.

The permit for extraction of forest produce can be obtained from the relevant Forestry Department. We are informed that forest produce permits may be granted without going through competitive bidding. However, the process of application is yet to be tested.

The permit for establishment of wood-based industry can be obtained from the relevant Forest Officer for the purpose of carrying out activities involving sawmills, sawpits, tongue-in-groove mills, plywood mills, veneer mills or wood-based industries.²

For the first time the Law provided a formal delegation of legal authority to MONREC and to FD to establish CF (carried out in accordance with the Community Forestry Instructions) thus recognising the CFI previously endorsed by the ministry and making them applicable to all ministries and institutions. The Law clearly states that it is the responsibility of FD to support and supervise CF implementation. Additionally, the amendments allow for the extraction of forest produce from CF areas without the use of competitive bidding restrictions found elsewhere in the Law. The Law now also permits, with authorisation from the Ministry, ownership of teak and other restricted trees in areas where CF has been established.³

❖ Forest Policy (1995)⁴

Forest policy focuses on sustainable production, satisfying basic needs, institutional strengthening, and improvements in efficiency, forest and biodiversity protection, and participatory forestry. It also formalised the commitment and intent of the Government to ensure sustainable development of forestry resources while conserving wildlife, plants and ecosystems.¹

The rules deal with reserved forest, the declaration of areas as protected public forest, the management of forest lands, the establishment of forest plantations, and the procedures for obtaining permission to extract forestry products. They also cover procedures for:

- harvesting forest products;
- establishing and operating timber depots;
- establishment of wood-based industries;
- investigation of violations;
- administrative actions, such as imposing fines and confiscating the timber, to penalize violations;
 and
- offences and penalties.

¹ http://myanmar-law-library.org/IMG/pdf/_forestry_law_no29_2018.pdf

² https://newsviews.thuraswiss.com/new-forest-law-deforestation-degradation/

³ http://documents.worldbank.org/curated/en/296791560179425744/Myanmar-Country-Environmental-Analysis-Environmental-Impact-Assessment-Systems-Diagnostic

http://www.burmalibrary.org/docs20/1995-Forest_Policy+1996-Forest_Policy_Statement-en-tu.pdf

Community Forestry Instructions (1995, 2016 and 2019)

1995

In exercising the power conferred by Section 70 (b) of the Forest Law 1992, MONREC has issued the Community Forestry Instructions (CFI) in 1995 to provide a regulatory framework to promote community forestry in the country as a policy response to the widespread forest degradation and increased demand of growing rural communities for forest products and services.

2016

CFI has been repealed by a new instruction in 2016, which aims to:²

- support basic forestry related needs such as wood and NTFP for local communities;
- reduce rural poverty through employment and income opportunities for local communities;
- increase forest cover area and ensure sustainable utilisation of forestry products;
- promote forest management system with people participation; and
- enhance environmental services that can support climate change mitigation and adaption by protecting against deforestation and forest degradation.

2019

Myanmar passed a new CFI in 2019³ that strengthens the role of villagers in protecting forests, as part of the government's plan to create community forests on 920,000 hectares.⁴

This CFI aims to:

- provide forest and tree related basic needs such as timber and non-timber forest products for local communities:
- enhance employment and income opportunities for local community and reduce poverty;
- increase forest covered area in a sustainable manner and to ensure sustainable use;
- promote participation in forest management system; and
- enhance environmental services that can support climate change mitigation and adoption through preventing deforestation and forest degradation.

Community Forestry means all sustainable forest management and utilisation activities, in which the local community itself is involved. This includes establishing new plantations and managing existing forests 1) to create employment and income opportunities, 2) to generate food, 3) to stabilise ecosystem and 4) to improve the environment conditions.

Community Forest User Group (CFUG) or user Group means a group formed by households who have lived continuously for five (5) years in or within five (5) miles from the periphery of the forest.

Achievements of Community Forestry

Figures 31 and 32 present the Achievements of Community Forestry as of 31 March 2019.⁵

Figure 31: Figure Achievements of CF

CF	User Groups	Members
248,819 hectares	4,707	120,005

¹ http://www.share4dev.info/kb/documents/5360.pdf

² Source: Community Forestry Instructions, Notification N°84/2016, 16 August 2016.

https://www.pointmyanmar.org/en/lawsandpolicies/community-forestry-instructions

https://www.recoftc.org/projects/asfcc/news/asean-officials-tackle-legal-reforms-forestry

⁵ Source: FD.

300 000 250 000 200 000 150 000 100 000 50 000 0 05/06 06/07 07/08 02/03 0310A OAIOS 09/10 08/09 1017 13/14 Alls

Figure 32: CF area (Hectares) in Myanmar (1996/97 - 2018/19)

While the recent scale up of CF is impressive, many CFUGs are considered inactive and progress is below the NFMP target of 920,000 ha by 2030/31.1

Additional information about can be found in the Myanmar Country Environmental Analysis issued by the WB in June 2019.²

National Land Use Policy (2016)³

This National Land Use Policy aims to implement, manage and carry out land use and tenure rights in the country systematically and successfully, including both urban and rural areas, in accordance with the objectives of the Policy and shall be the guide for the development and enactment of a National Land Law, including harmonisation and implementation of the existing laws related to land and issues to be decided by all relevant departments and organisations relating to land use and tenure rights.

The objectives of the National Land Use Policy are to:

- promote sustainable land use management and protection of cultural heritage areas, environment, and natural resources for the interest of all people in the country;
- strengthen land tenure security for the livelihoods improvement and food security of all people in both urban and rural areas of the country;
- recognise and protect customary land tenure rights and procedures of the ethnic nationalities;
- develop transparent, fair, affordable and independent dispute resolution mechanisms in accordance with rule of law;
- promote people centred development, participatory decision making, responsible investment in land resources and accountable land use administration in order to support the equitable economic development of the country; and
- develop a National Land Law in order to implement the above objectives of National Land Use Policy.

http://documents.worldbank.org/curated/en/426331560178787853/pdf/Myanmar-Country-Environmental-Analysis-Forest-Resources.pdf

http://documents.worldbank.org/curated/en/296791560179425744/Myanmar-Country-Environmental-Analysis-Environmental-Impact-Assessment-Systems-Diagnostic

¹ Myanmar Country Environmental Analysis, 2019.

² Myanmar Country Environmental Analysis - Sustainability, Peace, and Prosperity: Forests, Fisheries, and Environment Management - Assessing the Opportunities for Scaling Up Community Forestry and Community Forestry Enterprises in Myanmar: Myanmar - Country Environmental Analysis: Environmental Impact Assessment Systems Diagnostic,

³ http://extwprlegs1.fao.org/docs/pdf/mya152783.pdf.

FD instruction on confiscated timber (2015)

This instruction to the FD, dated on 9 October 2015, regulates the management of confiscated timber. FD should comply with the following procedure:

- determine the volume of damaged timber;
- inform MTE of the remaining balance within twenty days;
- transfer the balance to MTE within ten days; and
- make public sales if MTE refuses to accept the confiscated timber or in case of no response within the twenty days.

Conservation of Biodiversity and Protected Areas Law (2018)¹

The Conservation of Biodiversity and Protected Areas Law was enacted by the National Assembly in May 2018. Like the new Forest Law, this legalisation makes direct reference to the establishment of CF. The Law states that CF may be established in defined buffer zones. The Law defines buffer zones as the designated area in or next to the border of a Protected Area defined by this Law..., in which natural resource utilisation and development activities can be allowed through sustainable methods without having any adverse impacts on the core zone.

b. Environment

Protection of Wildlife and Conservation of Natural Areas Law (1994)²

This law aims to:

- implement Government policies for wildlife protection;
- implement Government policies for natural areas conservation;
- carry out the protection and conservation of wildlife, ecosystems and migratory birds in accordance with International Conventions;
- protect endangered species of wildlife and their natural habitats;
- contribute to the development of research on natural science; and
- protect wildlife by the setting up zoological and botanical gardens.

National Environmental Policy (1994)

This Policy was drafted by the National Commission for Environmental Affairs (NCEA) in 1994 to ensure sound environment policies, utilisation of water, land, forests, mineral, marine resources and other natural resources, in order to conserve the environment and prevent its degradation.¹

Myanmar Agenda 21 (1997)

Myanmar Agenda 21 was developed in 1997 and was a collaborative effort made by several government agencies including NCEA in order to form the National Land Commission (NLC) to steer a process of sustainable land use management. It is divided into four parts and nineteen chapters and it reviews policies to be undertaken for improving environmental protection in Myanmar. It also aims at creating a national framework legislation on the environment to improve coordination and cooperation between ministries on issues related to the environment and creating legislation that requires environmental impact assessments to be done before any development project is undertaken.

https://www.pointmyanmar.org/sites/pointmyanmar.org/files/document/new-the_protection_of_biodiversity_and_conservation_areas_law.pdf

http://www.burmalibrary.org/docs15/1994-Protection-of-Wildlife-and-Conservation-of-Natural-Areas-Law-1994.pdf

The objective of the Agenda 21 framework are as follows:1

- strengthening protected area management;
- promoting international cooperation;
- developing a national database of biodiversity;
- strengthening laws and legislation for biodiversity conservation management;
- protecting threatened and endangered species of plants and animals;
- strengthening sustainable use of natural resources;
- enhancing institutional capacity for biodiversity conservation and management;
- promoting education awareness and involvement of local communities in biodiversity conservation and management; and
- studying the economic issues related to biodiversity.

Rules relating to the Protection of Wildlife and conservation of Natural Areas (2002)

These rules were implemented in October 2002 to support the previous law published in 1994. The purposes of these rules are detailed as follows:²

- to define criteria of how determining natural areas;
- how to set up zoological gardens or botanical gardens;
- how determine the wildlife that should be protected; and
- to determine rights, prohibitions and duties relating to natural areas and wildlife protected.

Environmental Conservation Law n°9 (2012)³

The Law is designed to reclaim ecosystems as may be possible which are starting to degenerate and disappear and to ensure that the relevant Government Agencies and organisations shall, in accordance with the guidance of the Union Government and the Committee, carry out the conservation, management, beneficial use, sustainable use and enhancement of regional cooperation of forest resources.

c. Investment

State-owned Economic Enterprises (SEE) Law (1989)⁴

The SEE Law sets out twelve economic activities that can only be carried out by the GOUM:

- 1. extraction and sale of teak in Myanmar and abroad;
- 2. cultivation and conservation of forest plantations, with the exception of village-owned firewood plantations cultivated by the villagers for their personal use;
- 3. exploration, extraction and sale of petroleum and natural gas and production of products of the same;
- 4. exploration, extraction and exportation of pearls, jade and precious stones;
- 5. breeding and production of fish and prawns in fisheries that have been reserved for research by the GOUM;
- 6. postal and telecommunications services;
- 7. air and railway transport services;
- 8. banking and insurance services;
- 9. broadcasting and television services;
- 10. exploration, extraction and exportation of metals;

¹ Source: http://www.forestlegality.org/risk-tool/country/myanmar#tab-laws

² Source: Rules relating to the Protection of Wildlife and Conservation of Natural Areas, Notification n° 37/2002, October 2002.

³ http://www.altsean.org/Docs/Laws/Environmental%20Conservation%20Law.pdf.

⁴ http://www.burmalibrary.org/docs12/SOEAct.pdf.

- 11. electricity generating services, other than those permitted by law to private and cooperative electricity generating services; and
- 12. manufacture of products relating to security and defence which the GOUM has, from time to time, prescribed by notification.

Myanmar Investment Law (2016)¹

In October 2016, the Government passed a new Myanmar Investment Law (MIL),² which supersedes the previous 2012 Foreign Investment Law (MFIL)³ and the 2013 Myanmar Citizens Investment Law⁴ to create a single law for both foreign and domestic/citizen investors. In March 2017, the Myanmar Investment Rules (MIR) were adopted.⁵ The new Law introduces several changes to the previous 2012 Foreign Investment Law, including:

• An 'endorsement' process, instead of a full Myanmar Investment Commission (MIC) permit:

There are now types of permit possible, one being a 'full' MIC Permit, and the other an approval or 'Endorsement' for permission to use land; the second process supposedly being a faster process. Full MIC Permits will be necessary for strategic, large or environmentally or socially impactful projects (Section 36 MIL, defined further in Article 3-11 of the MIR).

• The Law applies to all investors:

The previous 2012 MFIL applied only to those foreign investors holding an MIC permit. Under the new Law, everyone who invests in Myanmar is an investor subject to the 2016 MIL, irrespective of whether they hold an MIC permit or not.

• Tax incentives have changed:

The 5-year tax holiday which was previously automatically granted to foreign investors receiving an MIC permit has been removed. The granting of tax holidays is now at the discretion of MIC. Several other tax incentives have also changed.

Myanmar law has been brought in line with international investment laws:

The new law includes common international standards of protection for investors found in many bilateral investment treaties, including national treatment, most favoured nation, and fair and equitable treatment. This is in line with Myanmar's obligations in some of its existing bilateral investment treaties.

• New protections for workers:

The law includes a new set of employer obligations regarding workers: investors can only cease or close their business after compensating workers; workers need to be paid during a temporary closure; and investors must pay compensation for workplace injury, sickness, death or loss of limbs.

How these new provisions will play out in practice remains to be seen and there are several aspects that warrant further clarification/elaboration in subsequent regulation or notifications to the Law, including:

- defining what types of projects will fall under Article 36, i.e. be classified as types of projects that will require a full MIC permit because they inter alia have a large potential impact on the environment and the local community;
- defining how the provisions and definitions of the new Law relate to connected legal requirements; for example, how community consultation and consent provisions pursuant to Article 5 of the 2015 Law on Protection of the Rights of Ethnic Nationalities and Environmental Investigation Agency (EIA) requirements outlined in the 2012 Environmental Conservation Law and 2015 EIA Procedure are reflected in MIC decision-making processes regarding the granting of permits and approvals;

⁴ 2013 Myanmar Citizens Investment Law.

¹ Updates provided Myanmar Centre for Responsible Business (MCRB).

² VDB, <u>Client Briefing Note: What Changes in Practice Under the New Investment Law?</u>, 8 October 2016.

²⁰¹² Foreign Investment Law.

⁵ Myanmar Investment Rules, MIC Notification 35/2017, 31 March 2017.

- clarifying what types of projects will trigger the Article 46 requirement for national parliamentary approval for projects;
- elaborating the role of state/region governments in permitting decision-making, including
 provisions for consultation with the local communities who are potentially impacted by a project
 early in the permitting decision-making, e.g. through a requirement that MIC must seek comments
 from regional/state governments who in turn are obliged to consult with the relevant local
 communities.

In April 2017, MIC issued an updated list of Restricted Investment Activities¹ under Chapter 10, which restated the previous approach and that in the 2015 Amended Mining Law.

The 2016 MIL and 2017 Rules include transparency and information disclosure provisions for projects seeking MIC permits but these have yet to be properly implemented. According to Rule 45 the Commission will, after screening a Proposal for a Permit (which should probably happen at Feasibility stage for the mine), publish a summary of this within 10 working days. Rule 196 requires the investor to publish online an annual report giving details on the investment.

The 2016 MIL does not contain requirements for local content or employment of Myanmar nationals.² The previous 2012 MFIL contained thresholds for minimum percentage appointments of Myanmar nationals and the requirement that foreign and Myanmar workers holding the same qualifications ought to be paid the same salary.

In most circumstances, land cannot be sold or transferred to a foreign individual or company by a private transaction. However, the Government may allow exemptions from these restrictions. Furthermore, private investors cannot acquire Vacant, Fallow and Virgin (VFV) land rights or farmland through private transactions without the permission of the Government. Under the 2016 MIL, foreign investors with a Permit or Endorsement can obtain leases for up to 50 years, extendable for 10 years twice.³ Foreign investors are prohibited from leasing religious lands or areas of cultural or natural heritage.⁴

Investment Guidebook of Forestry Sector in Myanmar (2016)

The investment Guidebook of Forestry Sector was implemented to support foreign companies or investors wishing to invest in the forestry sector in Myanmar, such as the setting up plantation, management and trade with the existing laws, policies, rules and regulations by using as the reference book as a guide.

This guidebook aims at:5

- controlling illegal timber trade in Myanmar;
- understanding existing laws, rules and regulations related to plantation, management, trade and investment for the foreign investment company or investors;
- guiding the investment company or investor on the utilisation of forest resources and in accordance with existing laws, rules and regulations, and to develop their investment;
- enhance the mutual understanding and goodwill between the host and investor, and
- get mutual benefits in technology and employment opportunities for both host and investor countries.

d. National Plans

The forestry sector is also governed by:

- National Forest Master Plan (NFMP) (2001/02 to 2030/31)
- National Comprehensive Development Plan (NCDP) (2011/12 to 2030/31)

¹ MIC Notification 15/2017, <u>List of Restricted Investment Activities</u> 10 April 2017.

² VDB, What Changes in Practice Under the New Investment Law, 8 October 2016, p. 7.

³ VDB, What Changes In Practice Under the New Investment Law, 8 October 2016, p. 2.

⁴ Government of the Republic of the Union of Myanmar, Notification 11/2013, Foreign Investment Rules, 31 January 2013, Chapter 15, paragraph 125.

⁵ Investment Guidebook of Forestry Sector in Myanmar, June 2016.

- National Biodiversity Strategy and Action Plan (NBSAP) (2015/20)
- Myanmar Reforestation and Rehabilitation Plan (MRRP) (2017/18 to 2026/27)¹

NFMP

The NFMP outlines the long-term plan for the sector development between 2001 and 2030.

It is comprehensive and covers natural forest management, forest plantation development, forest protection, forest regeneration and rehabilitation, environmental conservation, and watershed management.

It sets out Community Forestry as an integral part of the strategy to achieve sustainable forest management and to obtain forestry products on a sustainable basis.

The NFMP includes a target of increasing Reserved Forest (RF) and Protected Public Forest (PPF). The aim is to increase RF and PPF to 30% of total land area by 2030 (up from 24.5%). (Source: Myanmar Country Environmental Analysis, 2019)

NCDP

The NCDP prepared by FD outlines the long-term plan for the sector development between 2011 and 2030 in order to maintain sustainable land management and implement environmentally sound policies and practices.

NBSAP

The NBSAP prepared by FD with the collaboration of the International Union for Conservation of Nature (IUCN) and published in October 2015.

The revised NBSAP takes advantage of a wealth of new data and information to set targets that preserve the species and habitats that are truly irreplaceable and influence decisions across multiple sectors that impact biodiversity conservation.

The targets were designed to be specific and realistic given the five-year timeframe and available human resources. Some of the key targets relate to:¹

- launching an initiative to restore millions of hectares of forest that are commercially exhausted and subject to conversion to plantations or agriculture;
- expanding the protected area network to cover 30% of the country's coral reefs and key gaps in the terrestrial system, including mangrove forests, through both government and community-based approaches;
- developing an ecosystem-based fisheries management plan with private sector and civil society participation and endorsement and developing an inter-agency system to control illegal and destructive fishing in the Myeik Archipelago; and
- ensuring that national law recognises customary tenure as a way to protect indigenous knowledge and genetic plant resources and provide a practical incentive for community participation in biodiversity conservation.

NBSAP is publicly available on: https://www.cbd.int/doc/world/mm/mm-nbsap-v2-en.pdf.

MRRP

The MRRP aims to

- rehabilitate forests and make silviculture operations with appropriate methods;
- strengthen the private companies to invest in establishment of forest plantation;
- support in Agroforestry, Orchard and Community Forestry;
- develop the Myanmar Forest Plantation Policy through consultation with stakeholders;
- develop the work plan for establishing of the forest and to strengthen local people to participate in monitoring the illegal logging.

The MRRP includes ambitious targets to restore close to 1 million ha of degraded and deforested forest with the PFE by 2026. The plan is to achieve this through a combination of plantations, community forestry, assisted natural regeneration and enrichment planting projects. (Source: Myanmar Country Environmental Analysis, 2019)

For further information about MRRP, please visit: https://www.myanmarwaterportal.com/repository/413-myanmar-reforestation-and-rehabilitation-programme-2017-2026.html

https://www.myanmarwaterportal.com/repository/413-myanmar-reforestation-and-rehabilitation-programme-2017-2026.html

3.2.3. Ongoing reforms

a. Quick Response (QR) Code

MTE has introduced the QR Code (Quick Response) system for teak extracted from natural forests starting from the FY 2018/19. Several information relate to the timber have been accessible to the public such as:

- Forest Administration Township;
- Reserved and Compartment;
- Agency;
- Range;
- Depot;
- Extraction Year;
- Species;
- Standing Tree No./Log No;
- Revenue Number;
- Revenue Mark (Akauk);
- Standing Tree Location;
- Log Measurement.

b. Establishment of Plantation Department

MTE has established a new department responsible for plantation in some areas requested by the FD (e.g. Bago, Tharwaddy, Pathein, etc.).

c. Establishment of the Elephant-Conservation Based Tourism (ECBT)

Since 2016, MTE has opened twenty-two (22) ECBT with the intention of:

- promoting the understanding of the elephants' habit and behaviour;
- supporting the conservation of natural landscape and maintain the habitat of elephants through the reforestation programme;
- creating alternative job opportunities for elephant staff (Mahout) and local community; and
- providing the economy with an additional source of income through the collection of entrance and riding fees.

Further information on ECBT is available on its website http://www.myanmarelephantcamp.com/.

d. Myanmar REDD+ process, including the Roadmap

Myanmar joined the UN-REDD Programme (United Nations collaborative initiative on Reducing Emissions from Deforestation and Forest Degradation in developing countries) in 2011. The REDD+ Core Unit was set up at the Ministry of Environmental Conservation and Forestry. A REDD+ Readiness Roadmap has been prepared.

The REDD+ Readiness phase is putting in place capacities, infrastructure and systems necessary to conduct accurate national forest inventories, monitoring of forest cover and cover change, and measurement, reporting and verification (MRV) of forest-based greenhouse gas (GHG) emissions. Myanmar is taking actions in line with the REDD+ Roadmap. Preparatory studies have been completed or initiated.

In 2015, Myanmar submitted at the twelfth session of the Conference of the Parties to the United Nations Convention to Combat Desertification (UNCCD COP12) the Intended Nationally Determined Contribution (INDC), that identified mitigation actions and policies in the primary areas of forestry and energy they

will deliver both reductions in GHG emissions and significant development co-benefits, and based the 2030 target on the National Forestry Master Plan targets summarised above.

The 10th meeting of the Myanmar REDD+ Task Force was held at the Forest Department in Nay Pyi Taw, with the main purpose to report progress on Myanmar REDD+ and some important updates to members of the Task Force.

Additional information about Myanmar REDD+ process is available at http://www.myanmar-redd.org/

e. EU FLEGT and its VPA

Myanmar is committed to the FLEGT process. It joined the programme in 2014, and officially entered the preparation stage at the beginning of 2015. The purpose of the preparation phase is to prepare and establish strong foundations for a successful negotiation should Myanmar pursue the VPA.

A FLEGT Interim Task Force (ITF) has been set up and is currently transitioning towards a multi-stakeholder group (MSG). It has taken steps to develop a negotiation roadmap but a clearer understanding of the commitments is still being worked out. The first legality definition workshop took place in December 2017 and the existing chain of custody for timber in Myanmar is being mapped out, which are all important steps towards the development of the TLAS. The future TLAS will be expected to cover elements and controls related to compliance with legislation on taxation, royalties, duties, etc. As part of the preparation phase, the ITF (future MSG) is also discussing institutional reform needs and synergies with the peace process.

There are significant synergies between VPAs and EITI. Transparency is a key objective of VPAs, which include a specific annex on transparency and disclosure of information. The inclusion of Myanmar's timber sector into EITI reporting and the FLEGT process reinforce each other because they strengthen stakeholders' understanding on the need for greater transparency and expand multi-stakeholder engagement. Work on transparency as part of EITI reporting is expected to improve the understanding of transparency needs, which will facilitate and focus discussions once the VPA transparency annex is developed.¹

International Alert² has published this Conflict-Sensitivity Analysis³ in October 2017, it provided an overview analysis of forest governance in Myanmar to inform the process of negotiating the VPA.⁴

The main key forest governance issues identified in this analysis are listed as follows:

- Political economy of the timber trade;
- Illegal logging and timber legality system challenges;
- Community-driven action against illegal logging; and
- Land rights governance.

Additional information about EU FLEGT in Myanmar is available at http://www.euflegt.efi.int/myanmar
During our field visit in March 2020, we understood that VPA negotiations are no longer underway.

f. Forest Certification

The Myanmar Forest Certification Committee (MFCC) and PEFC International have announced in June 2019 the conclusion of PEFC membership for the MFCC. The MFCC is the latest and 51st national member of the PEFC Alliance.

¹ Source: European Union, Myanmar.

² International Alert is a non-profit organisation focusing on peacebuilding activities.

³ According to International Alert, "Conflict sensitivity" is a term that refers to recognising the two-way dynamics of the impact of an intervention on the context in which is undertaken, as well as the impact of context on interventions, such as governance reform.

http://www.international-alert.org/sites/default/files/Myanmar_ForestGovernanceTrade_EN_2017.pdf.

Currently, Myanmar does not have any internationally recognised forest certification standard, such as Forest Stewardship Council (FSC) of the Programme for the Endorsement of Forest Certification (PEFC).

Myanmar Forest Certification Committee (MFCC) has been formed and is currently formulating the Myanmar Forest Certification Scheme, which will include independent Timber Certification Bodies or Auditors. PEFC International has recently announced a joint initiative with MFCC to work on sustainable forest management in the country.

Furthermore, MFCC is implementing a project funded by Prince Albert II Monaco foundation to become a member of PEFC. MFCC in now under processing to seek endorsement of Forest Management scheme by PEFC and it would be in this year 2020.

Myanmar Forest Certification Committee (MFCC) has developed the Myanmar Timber Legality Assurance System (MTLAS) in 2013. It was based on the ASEAN Criteria and Indicators for Legality of Timber. Independent third-party Certification Bodies (CB) are carrying out compliance against MTLAS. Currently MFCC have assessed the four Certification Bodies as competent by based upon the minimum requirements set out in MFCC's Policy 5 Certification Body Requirements. MFCC will publish registers of Certified entities, consignments and Certification Bodies, update these registers monthly, and make all information available on the MFCC website, https://www.myanmarforestcertification.org.

- Nature Watch
- United Forestry Services
- Double Helix Tracking Technology

3.2.4. Latest Analysis

Table 43 below sets out the main key findings raised in the Stakeholder Mapping Report (2016) with regards to the forestry sector in Myanmar.

Table 43: Key findings of the Stakeholder Mapping Report (2016)

N°	Key findings	Description		
1	Unseen and disguised players	There are players such as brokers, agents, catalysts, international buyers behind local names, big buyers of informal sectors from border trade, etc., are found out. While there are some players obviously identified and visible in the market, there are other unnoticed players behind the scenes.		
2	Informal sector is not separate but intertwined with the formal one	The complex links between the formal and informal sectors can be seen in the Timber Flow Chart (Figure 5). The informal sector is parallel to the formal and in places intertwined with the formal sector. These are the main factors that contributed to informal timber flows: 1. Large demand by buyers from neighbouring countries, using the power of advanced payments which allow the informal suppliers to be able to invest and compete to get the quality products; 2. Huge domestic demand for timber and wood-based products from basic household needs to industrial demand and construction; 3. Livelihoods and socio-economic situation of communities in forest areas who mainly depending on timber and other forest products due to the lack of alternative options for their scarcity of other job opportunity, capital, technical know-how, education and awareness, etc.; 4. Easy access of equipment, supplies and informal supporting industry;		
		5. Incomplete system of legislation, rules and regulations for the industry;		
		6. Failure in rule of law, corruption, and mismanagement; and 7. Less/No control in the remote areas due to the security situation. (It is how the whole situation has been considered currently from the side of Union Government. On the other hand, to see the situation from the other side, it is rather political and it is based on the improvement of the peace building process which hopefully would be able to lead to a clearer decision of allocation and management of natural resource in those areas).		
3	The Government sector has many players	Many players who can influence the process are in the Government sector. Myanmar military and people's police forces are also counted in many roles significantly. Some of the Government players have primary roles in formal supply chains: i.e., in policy formulation, regulation and actual management while some of them are in the secondary roles such as law enforcement and security. However, some also have secondary roles, with a high level of influencing power and interest in		

N°	Key findings	Description
		the process. The likely reason is their role in regulation and management and the incomplete system of legislation, rules and regulations for the industry, as well as weak rule of law, corruption, and mismanagement.
4	Crony players remain in the High-Power - High-Interest group	The group recognised as "Cronies" remain in the system, despite policy having recently been changed to end sub-contracting by MTE for timber extraction. These players fall in the High-Power - High-Interest group due to their possession of financial, technical, material and human resources, as well as their access and relationship to power actors in the formal sector. One more interesting finding in this mapping is their involvement which used to be with formal system in the timber flow.

3.2.5. Types of permits

a. Permits for Timber Extraction

MTE has the exclusive right to harvest timber in Myanmar and starting from 1 April 2016 this has been carried out by its own means. Hence, there are currently no permits for Timber Extraction.

b. Permits for Extraction of Forest Produce

Forest produce may only be extracted after obtaining a permit. However, if it is for domestic or agricultural or piscatorial use not on a commercial scale, forest produce may be extracted in amounts not exceeding the stipulated quantities, without obtaining a permit.

In permitting the extraction of forest produce, FD shall apply the competitive bidding system if the extraction is on a commercial scale. However, extraction for the following purposes may be permitted without using the competitive bidding system:

- where extraction of forest produces and sales in and outside the country are carried out as a SEE;
- where the Minister is empowered by the GOUM in respect of the extraction of forest produce;
- where minor forest produce is permitted to be extracted on a commercial scale; and
- where forest produce to be used in the following works not on a commercial scale is permitted to be extracted:
 - research and education work; and
 - work beneficial to the public or religious work.

In respect of permission for extraction of forest produce on a commercial scale:

- the Minister may grant permission for a period of five years and above;
- DG may grant permission for a term extending from over two years to four years; and
- the State/Divisional Forest Officer may grant permission for a term which may extend to one year.

The person granting permission for extraction of forest produce may, for enough reason, extend the term of the permit for not more than six months at a time and not more than twice.1

c. Permits for household use²

A citizen has the right to produce and use the woods which are not prohibited to produce and grown naturally outside of reserved forest within 20 miles from their residing place in accordance with the Forest Law.

The types of wood that are prohibited from producing are:

- Teak, Pyinkado or Iron wood (Xylia xylocarpa);
- Thitya or yellow balau (Shorea oblongifolia);
- Ingyin (Pentacme Siamensis);

¹ Source: Forest Law, Chapter VI.

² Source: Notification N°31/88 issued by the Ministry of Agriculture and Forestry.

- Thingan (Hopea odorata);
- Padauk or Rose wood (Pterocarpus macrocarpus);
- Tamalan or Rose wood (Dalbergia oliveri);
- Thitka or Melunak (Pentace Burmanica);
- Thitsho (Pentace griffithii);
- Shar;
- Thayaw (Grewia tiliaefolia); and
- Pine.

After the applications are verified by the FD, a maximum of 10 Hoppus tons of wood logs may be permitted to be produced for household use per year in compliance with the directives. The provisions in the forest law and by laws shall be complied exactly for household use of woods.

d. Establishment of Forest Plantation

The Director General (DG) of the FD may, with the approval of the Minister, set up the following plantations on a forest land or land at the disposal of GOUM:

- commercial plantation;
- industrial plantation;
- environmental conservation plantation;
- local supply plantation;
- · village firewood plantations; and
- other plantations.

If permission is obtained from GOUM:

- any person or any organisation has the right to carry out plantation activities in joint venture; and
- any person or any organisation has the right to carry out in accordance with the stipulation, cultivation and maintenance of forest plantations apart from village-owned firewood plantations cultivated by the villagers for their use.

DG may grant permission to set up with stipulation the following village-owned firewood plantations in a reserved forest or protected public forest or on land at the disposal of the government in the vicinity of the village:

- firewood plantation set up by FD for one year and then transferred to be maintained and used as village-owned; and
- village-owned firewood plantation set up, maintained and used by the villages by collective labour.

An individual holding the rights to extract forest produce on a commercial scale who has the responsibility of setting up forest plantations or carrying out natural regeneration under a permit for the State shall carry out the same at his own expense and in accordance with stipulation.¹

e. Establishment of Wood-based Industry

A private entrepreneur who is desirous of establishing a sawpit, sawmill, tongue-and groove mill, plywood mill, veneer mill or a wood-based industry with the exception of wood-based cottage industries and furniture industries has to seek a permit from the Forest Officer empowered for this purpose.

DG may, with the approval of the Minister, determine the rates of royalties, and terms and conditions of the permit.²

79

¹ Source: Forest Law, Chapter V.

² Source: Forest Law, Chapter IX.

3.2.6. Local content and social payments

We understand that currently, there is no specific law relating to CSR in Myanmar. MTE confirmed the lack of any CSR activity. We have reviewed some of MTE's accounts and CSR expenditure do not appear to have been incurred during the FY 2016/17.

3.3. Fiscal Regime

3.3.1. Tax administration

a. Tax period

The taxable period of a company is the same as its financial year, which starts on 1 April and ends on 31 March.

b. Tax returns

In general, annual income tax returns must be filed within three months from the end of the financial year, i.e. by 30 June of the financial year.

c. Payment of tax

Advance corporate tax payments are made in quarterly instalments within **ten days** from the end of the relevant quarter throughout the income tax year based on the estimated total income for the year. The advance payments and any taxes withheld can be credited against the final tax liability. The date for settling the final tax liability is specified in the notice of demand issued by IRD.

3.3.2. Common taxes

Table 44 below sets out the list of main common taxes applicable in Myanmar:

Table 44: Definition of common taxes

Ν°	Taxes	Description
1	Income Tax	IT rates depend on whether the joint venture company is a 'resident' (i.e. formed under Myanmar law) or a non-resident formed under a law other than Myanmar law, such as a 'branch office'. For resident companies, the income tax rate is 25% of profits. For non-resident companies, the income tax rate has been 25% since April 2015. For enterprises or individuals permitted and operating under the Myanmar Investment Law (MIL), and foreign organisations engaged by special permission in a state-sponsored project, enterprise or undertaking, the income tax is 25%.
2	Capital Gains Tax (CGT)	The sale, exchange or transfer of capital assets are levied for income tax purposes on gains calculated based on the difference between gross sales and the purchase cost of assets plus any additions less depreciation . Capital assets for income tax purposes are defined as lands, buildings, vehicles, or any other asset owned by an entity including shares, bonds and intangibles. CGT is levied at 10% on the capital gain and payments are required to be made within 30 days from the date of disposal of the capital assets.
3	Commercial Tax (CT)	Commercial tax (CT) is levied on the sales of goods and services and applied to certain transactions as defined in the Commercial Tax Law. CT is applied to the gross sales of goods and services. For imported goods, CT is calculated on the cost, insurance and freight (CIF) value of goods plus customs duties. CT levied on the export is at zero percent except for electricity (8%) and crude oil (5%). The application for registration should be completed in the prescribed form one month before the commencement of business.
4	Stamp Duty	Stamp duties collected from the sale of judicial and non-judicial stamps. Judicial stamps represent fees payable under the Court Fees Act. Non-judicial stamp duty is levied on various types of instruments required to be stamped under the Myanmar Stamp Act.
5	Import duties	Goods imported in Myanmar are subject to Customs Duties and are required to be declared to MCD accordingly. Currently, Customs Duties levied on imported goods. The rate range from 0% to 40%. No export duties are levied on exported goods.

N°	Taxes	Description
6	Withholding Tax (WHT)	WHT is a tax where any person or company making certain payments is required to deduct from such payments and remit to the Government Agencies. The tax withheld must be paid to IRD within seven days from the date of withholding. Tax withheld from payments to residents will be set off against the tax due on their final tax assessments. Tax withheld from payments to non-resident companies (except the branches registered in Myanmar) is a final tax. Latest updates: Notification 51/2017 dated on 22 May 2017 WHT is not applicable to payments made in local currency of less than MMK 500,000 within a financial year. WHT is not applicable to payments made among Government Agencies, SEE or interest payments made to branches of foreign banks.
		Notification 47/2018 dated on 18 June 2018 Notification N°51/2017 has been replaced by Notification N°47/2018 staring from 1 July 2018. The main change is the removal of withholding tax on payments for goods and services to residents. However, payments made by the Government are still subject to a 2% withholding tax. In the new notification, for payment made by the government under paragraph (c) of the withholding tax rates table below, MoPF states the payment exemption threshold of MMK 1 million in a year. It is also stated that no withholding tax is required for payments made between the government agencies.
7	Specific Goods Tax (SGT)	SGT is payable on 1) imported goods, 2) manufacturing goods that are produced in the domestic market and 3) exported goods. There are seventeen (17) specific goods with tax rates from 5% to 80%. The specified tax rates on the specific good: - Natural gas: 8% - Raw Jade: 15% - Raw ruby, sapphire and precious stone: 10% - Finished products of jade, ruby, sapphire, and other precious stones jewellery made by finished products of jade, ruby, sapphire, and other precious stones: 5% - The exported log different type of timber: 10% The specific goods tax is not levied on the exports except from the above five specific goods.

The table below sets out the changes to the rates of WHT:

			Percentage to be withheld from payments to:					
Payment	Payer	Resident citizens and Resident foreigners	Residents		Non- resident Non-residen foreigners		dents	
		Starting from 1 July 2018	Between 1 April 2017 and 30 June 2018	Until 31 March 2017	Starting from 1 July 2018	Between 1 April 2017 and 30 June 2018	Until 31 March 2017	
Interest.	(a) All	0%	0%	0%	15%	15%	15%	
Royalties.	(b) All	10%	10%	15%	15%	15%	20%	
Payment for the purchase of goods,	(c) Union level organisations - Union Ministries - Naypyitaw Council - Regional or State Government - SOEs - Municipal organisations.	2%			2.50%			
work performed or supply of services, and hiring arrangements within the country under a tender, contract, quotation or other modes.	(d) Businesses which are performed in the form of JV with the Govt - The Partnership - JV - Company - Association of individuals - Organisation or association - Cooperative society and foreign companies - Foreigner owned enterprises.	0%	2%	2%	2,50%	2.50%	3.50%	

3.3.3. Specific tax

The main specific tax paid by MTE is royalty on extraction paid to the FD. Table 45 below sets out the latest update of royalties' tariffs.

Table 45: Royalties' tariffs

MMK Rates Starting from No. **Product** Unit Up to 30 April Between 1 May 2015 and October 30 September 2017 2015 2017² Hoppus Ton 3,750 15,000 30,000 Teak Hardwood (Group 1) Padauk/Tamalan Hoppus Ton 1,875 15,000 30,000 8,000 20,000 Except Padauk/Tamalan Hoppus Ton 1,875 Hardwood (Group 2) Hoppus Ton 938 4,000 10,000 Hardwood (Group 3) 3,000 6,000 Hoppus Ton 625 **Teak Post** Hoppus Ton 200 500 800 Hardwood Log Hoppus Ton 100 300 500 Pole (100) Hoppus Ton 200 500 1,000

Source: FD.

3.3.4. Overview of extractive SOEs

a. MTE

As other SEEs, MTE must allocate its profit as follows:

- Income Tax (25%) to be paid to IRD;
- State contribution (20%) to be paid to MoPF; and
- the residual profit (55%) to be held in other accounts.³

The template of Profit and Loss Statement used by SEEs is presented in Annex 10 of the Report.

b. Forest Products Joint Venture Corporation Ltd (FPJVC)

MTE and FD hold 45% and 10% respectively of the FPJVC's capital. The latter regularly distributes dividends.

FD has confirmed that dividends received from FPJVC are deposited annually to the Government Budget (the Union Fund).

c. FD

The FD collects other forestry revenues as follows:

- · Land rental fees;
- Fees: Sawmill license fees, elephant registration fees and premium fees for land;
- Fines: Fines from forest offences, compensation fees for clearing of trees by development projects;
 and
- Confiscation: Income from selling of seized forest products other than timber.

¹ Royalties' tariffs issued by the FD on 27 April 2015.

² Royalties' tariffs issued by the FD on 2 August 2017.

³ Other Accounts are used by SEEs to manage their own-source revenue under the supervision of Parliament.

3.4. Budget Process

In Myanmar, the fiscal year runs from 1 April to 31 March. MoPF issues the Budget Calendar to the Government Agencies. The Union level Organisations (including SEEs) submit their budget proposal to the BD (Head Office). BD is responsible for current expenditure. The Planning Department (PD) is responsible for capital expenditure and TD is responsible for financial expenditure. BD then compiles the current, capital and financial expenditure which it submits to the Deputy Minister of Planning and Finance. The Deputy Minister reviews the budget for each department after preliminary reviews. Then, Minister of Planning and Finance reviews and submits to Vice Presidents for their review. After the reviews by Vice Presidents, the proposed budget is submitted to the Financial Commission for further reviews and discussion. MoPF on behalf of the Union Government submits the Union Budget Bill and Budget Proposal to Pyidaungsu Hluttaw¹ with the recommendations of the Financial Commission. After discussion and approval by Pyidaungsu Hluttaw, the President signs the Union Budget Law (UBL) and it is enacted. It is published in newspapers and MoPF website (https://www.mopfi.gov.mm/). BD issues the Budget sanction to Government Agencies according to UBL. UBL includes the funds transfer from Union to States/Regions. Parliamentary discussions on Budget sanction can be found on TV channels and local newspapers.

The budget preparation process can be presented as follows:

-

¹ Assembly of the Union.

Approve Pyidaungsu Hluttaw **Union Budget Law** Discuss Contribution transfer PAC- Scrutiny Submit State/Region **Financial Commission** Recommend&Submit State/Region Hluttaw Government Approve Scrutiny&Submit State/Region Scrutiny&Submit **Budget Law** Vice President States/Regions Budget Vice President **Union Budget** Scrutiny &Submit Scrutiny&Submit **MoPF** Union+ States/Regions -Current BD/ **Budget Department (BD)** States/Regions Budget -Financial TD Supporting Data **Budget Department** (States/Regions) -Capital ← PD (Head Office) **Union Level Organizations** (Including SEEs) States/Regions Level **Organizations**

Figure 33: Budget Preparing Process

In Myanmar, Government accounting is on a cash basis, following the single-entry system. The budget of Myanmar is financed by funds from four primary sources:

- tax revenues;
- revenues from natural resources;
- income from SEEs; and
- other non-tax revenue (various government fees and charges).

As from FY 2012/13, there have been significant budgetary developments in Myanmar which include changes in the ways in which SEEs are financed and how they contribute to the budget. SEEs are required to find their own funding to finance raw materials, fuel and other direct costs of production, and they can borrow the money at an interest rate of 4% from MEB when needed. This is expected to increase overall fiscal space, as well as fiscal space of the social sector.

Although SEEs budget is included in the State Budget, some parts of their budgets run with their own funds. Financing of the budget deficit of SEEs will be provided or loaned from Union Fund which approved by cabinet of Union Government.¹ According to our interviews with BD representatives, the structure of the Union Fund for FY 2012/13 can be presented in Figure 34 below.

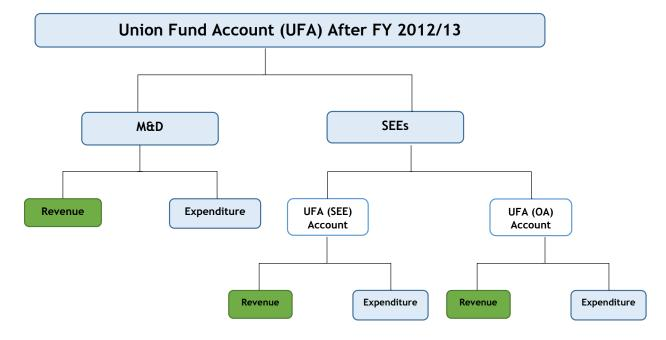


Figure 34: Structure of the Union Fund Account (UFA) for FY 2012/13

In 2015/16, if SEEs make profit, 100% of the purchase of raw materials, Commercial Tax, Income Tax and State Contribution under the current expenditure shall be carried out their own fund and the rest of current expenditure, capital expenditure and financial expenditure shall be carried out the Union Fund. If SEEs make losses, 100% of the cost of raw materials and commercial taxes under the current expenditure shall be incurred out their own funds and the remaining current expenditure, capital expenditure and financial expenditure shall be incurred out the Union Fund.

Moreover, according to UBL 2015, Section 16 (a) "the State-owned Economic Organisations shall, with their own budget programmes, incur purchase of raw materials, income tax, contribution to the State and commercial tax under the required current expenditure for production of goods, services and trading according to the organisations as the working capital for carrying out their functions in

¹ http://www.mof.gov.mm/en/content/budget-department

accordance with the stipulation of the MoPF in carrying out commercially and in accordance with the principle of subsistence on their own fund. If the working capital for carrying out their functions is not enough to carry out with their own budget programmes, it may take a loan from the State-owned banks established under the Myanmar Financial Institutions Law".¹

Section 16 (b) of UBL 2015 stipulates that "The State-owned Economic organisations shall carry out current expenditure other than the expenditure mentioned in section 16 (a), relating to the repayment of loans and capital expenditure within the Union Budget Programme".

Section 17 of UBL 2015 stipulates that "For the purpose of compiling the debit and credit of the State-owned Economic Organisations, it shall be shown in the accounts of the Union Fund".

From the above section of UBL and following our interviews with BD representatives, we understand that all the receipts and expenditure of the SEEs, including those carried from their Other Accounts are consolidated under the Union Budget.

Since 2011, the Parliament has set up two specialised committees for the purpose of providing oversight of the Government's public finances:

- The Public Accounts Committee (PAC) has a bipartisan membership and vets the budget bill and the audit report; and
- The Planning and Finance Development Committee is responsible for reviewing the national development plan and legislative matters relating to the financial sector.

Since 2012/13 these committees have reviewed and rationalised the executive budget proposal significantly and have been instrumental in having the approved Budget Law published in the local press.

In order to coordinate and integrate state and regional budgets with the Union Budget, the Government has also set up the Financial Commission and the National Planning Commission. Since 2011, the new planning and budgeting practices has resulted in a decentralisation of Public Financial Management (PFM) policy functions from the President's Office to the Ministry of Finance and the Ministry of National Planning and Economic Development (MNPED) respectively.

When it comes to the account of the Union Government, Union Fund Account (UFA) is opened and kept at MEB and Union Government Deposit Account (UGDA) is opened and maintained at CBM.

All the branch offices of MEB must consolidate the balances of the accounts of the Government. Thus, the Head Office of MEB must consolidate the UFA surplus or deficit balances, prepare a total consolidated balance of UFA surplus and deficits and go through the accounts with CBM weekly and monthly.

The funds that are deposited or drawn from UGDA at CBM are:

- Net surplus or deficit of the Union Fund Account;
- Contributions and return of the State-Owned economic enterprises to the Union;
- Sales or redemption of treasury bills;
- Sales or redemption of treasury bonds;
- Subsidies for budget deficits to the Region or State; and
- Net Surplus or deficit of Government Treasury's Offices.

Figures 35-37 below set out the operation of UFA and UGDA.

¹ http://www.mof.gov.mm/sites/default/files/Budget%20Law%20English%20PDF_0.pdf

Figure 35: Operation of UFA

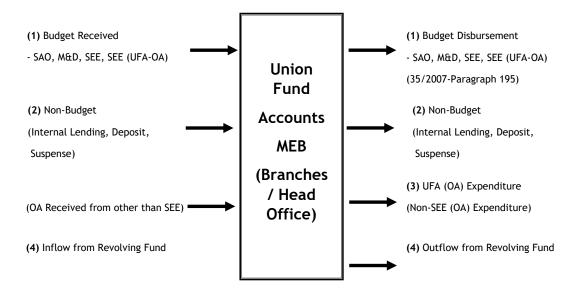


Figure 36: Operation of UFA and UGDA

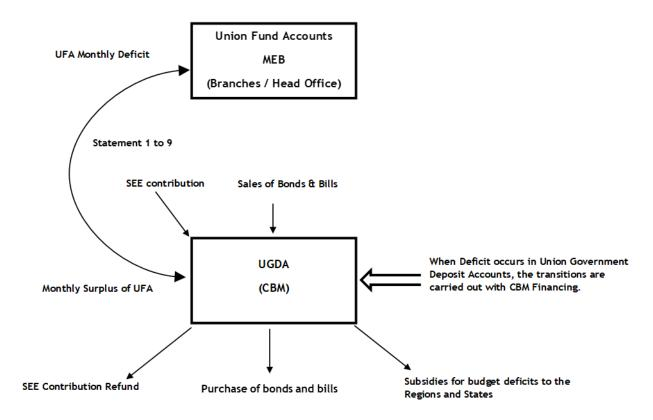
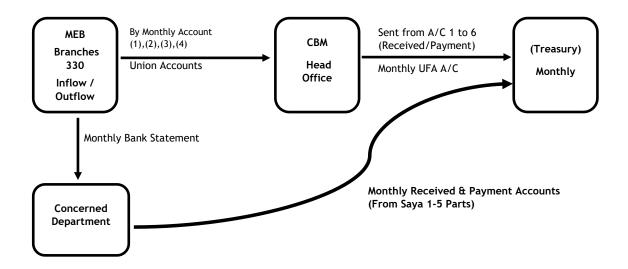


Figure 37: Monthly consolidated A/C of UFA



Further information on the Budget process are available on the MoPF website https://www.mopfi.gov.mm/en/content/budget-news

3.5. Public Finance and Revenues Management Reforms

3.5.1. Public Finance Management reform in Myanmar

The World Bank's Board of Executive Directors approved a US\$ 30 million credit from the International Development Association (IDA) for Myanmar's Modernisation of Public Finance Management Project in 2014. The Australian Government (US\$ 5 million) and the UK's Department for International Development (DfID) (US\$ 15 million) co-financed the project through a multi-donor trust fund for Myanmar.

The project aims to support efficient, accountable and responsive delivery of public services through the modernisation of Myanmar's Public Finance Management Systems. The project will also help strengthen revenue administration, which will increase the effectiveness of tax and non-tax revenue mobilisation. Increased revenues in turn will create fiscal space for increasing expenditure on public services that will help reduce poverty and promote shared prosperity.

The main steps achieved can be summarised as follows:

- assessment on Public Expenditure and Financial Accountability in Myanmar and publication of Public Financial Management Performance Report in 2013 with the collaboration of the World Bank;
- setting up of PFM Reform Strategy (2013) and adoption of a revised PFM Strategy in 2018;
- setting-up a Public Expenditure Review (PER) in order to analyse the resulting expenditure patterns
 and related sector outcomes from PFM System with the aim of assessing public resources achieving
 the desired development objective. There are six areas in PER's first phase: Macro Fiscal Context,
 Broad Revenue and Expenditure, Intergovernmental Fiscal Relation, Electric Power and Energy,
 Health and Education.
- setting-up a PFM Sub-Sector Working Group (SWG) under Public Administration Working Group among seventeen SWGs (Nay Pyi Taw Accord); and
- setting-up Myanmar Modernisation of Public Finance Management Project (MMPFMP), a five-year project from 2014 to 2019.

The PFM modernisation project has five components:

- 1. Improving Revenue Mobilisation;
- 2. Supporting Responsive Planning and Budgeting;
- 3. Supporting Effective Budget Executing and Financial Reporting;
- 4. Fostering External Oversight and Accountability; and
- 5. Establishing a Sustainable Institutional Platform and Skill-Base for PFM.

Improving Revenue Mobilisation

The following reforms are in progress:

- formulating Tax Policy and Tax Administration Reform;
- Set up Large Taxpayer Office (LTO) and Medium Taxpayer Office (MTO 1, 2 & 3);
- Transform Official Assessment System (OAS) into Self-Assessment System (SAS) and start to practice SAS at LTO and MTO;
- Identify Specific Goods Tax and Enact Specific Goods Tax Law in 2016;
- Change Commercial Tax to Value added tax and special commercial tax;
- Update information technology system;
- · Installation of IT Equipment; and
- Increased Tax to GDP ratio year by year.

Supporting Responsive Planning and Budgeting

The following reforms are being implemented in the budget preparation and planning:

- Separate the consolidated State Fund into the Union Fund and States/ Regions Fund since 2011;
- Practice Medium Term Fiscal Framework (MTFF) since FY 2015/16 in order to improve the budget formulation process year by year and to support macroeconomic stability and development;
- Allocate more expenditure to the Social Sector such as Education & Health by setting up the top point in Expenditure Policies with respect to prioritized areas of the country;
- Provide subsidies and fiscal transfers to the States/Regions by practising MTFF (six indicators: total population, poverty index, area, per capita GDP, urban population as percent of total state population and per capita tax collection);
- Develop a system of top-down budgeting and bottom-up planning;
- The Budget Department implements the MTFF process;
- Improved fiscal decentralization;
- Improved fiscal transparency:
 - Enacted Budget Law published in newspapers and MoPF website,

89

- Citizen's Budget and Year-End Budget Reports published in MoPF website starting from FY 2015/16.
- In-Year Budget Reports published in MoPF website starting from FY 2016/17,
- Mid-Year Budget Review published in MoPF website starting from FY 2017/18.
- · Updated Financial Rules and Regulation.

3.5.2. IRD Strategic plan 2014-2020

Table 46 sets out the objectives of IRD strategic plan 2014/20.

Table 46: Objectives of IRD strategic plan (2014/20)

No.	Objectives	Description
1	Develop a robust legal Framework within which the IRD can operate effectively	Legislation will be reviewed and updated to support the new administrative approaches such as self-assessment. A tax administrations procedures code will be developed and the revenue acts will be re-written. Value-Added Tax (VAT) legislation system will be introduced.
2	Re-organise IRD to fit with the new administrative approaches	The organisation will be restructured based on functions (taxpayer service, return and payment processing, return filing compliance and arrears, Audit, Disputes resolution, Legal and tax rulings) with a strong taxpayer segment (LTO, MTO and STO) orientation. Headquarters will be reorganized to better guide and direct the organisation.
3	Modernize the process for assessing taxation	Move from an official assessment system (OAS) where the IRD calculates the tax to a self-assessment system (SAS) where the taxpayer calculates the tax payable within strict guidelines. Introduce a VAT system of indirect taxation.
4	Streamline and simplify all business process and procedures and make full use of technology	All business processes will be reviewed, and technology will be utilized throughout the tax administration functions.
5	Balance services and enforcement approaches to address revenue risk	Develop capacity to focus on the management of systemic and segment-related risks. A range of taxpayer services will be developed based on the needs of taxpayers and the revenue. Enhance enforcement activity to ensure those who do not comply will be identified and dealt with.
6	Develop our people and maximise their potential	All human resource systems, processes and procedures will be reviewed and modified to support the new administrative approaches. Development programs will be established for segments, functions and individuals to bring skill levels in line with the changes.
7	Develop and implement leadership and governance arrangements to manage the changes	Capacity will be developed and put procedures in place to manage these significant changes as they impact on our systems, our people and stakeholders. Processes will be put in place to ensure engagement occurs with our people and key stakeholders.
8	Build transparency and accountability into all aspects of the administration	External and internal transparency and accountability structures will be built. These structures will help create an environment of public trust in the integrity of the tax system.

IRD uses the following approaches to manage the reforms:

- reforms will be managed and led by the Republic of the Union of Myanmar Internal Revenue Department;
- new approaches will be implemented progressively;
- all reforms will be implemented in LTO initially before being applied to the rest of IRD;
- headquarters will be re-organised to better support the new approaches, guide and direct the organisation;
- international best practices adjusted for Myanmar environment will be applied to the reforms;
- all projects and activities will be planned;
- project management disciplines will be applied to all activities; and
- all projects when completed will have a post implementation review undertaken so lessons can be learned.

3.5.3. IRD reform journey - a plan to mobilise domestic revenues 2017/18 to 2021/22

IRD commenced the process of transforming to a modem tax administration in 2012. The main changes are as follows:

- the national headquarters have been restructured along functional lines;
- a reform programme governance mechanism has been introduced;
- the Large Taxpayer Office has been established to manage high value taxpayers under a system of self-assessment;
- preparations have commenced for the first of Medium Taxpayer Offices to extend the self-assessment system to more taxpayers
- changes have been made to the tax policy and legislation framework with an excise tax (known as specific goods tax (SGT)), a unified Tax Administration Law (TAL) has been drafted and proposals are underway to modernise the Income Tax law;
- an interim IT system has been developed (Tax Revenue Management System) to support the LTO;
- implementation of a data centre to network key IRD offices and provide email, desktop applications and document sharing is nearing completion;
- improvements in service to taxpayers;
- improvements in enforcement activity; and
- steps taken to combat corruption.

Table 47 below sets out the strategic outcomes of the IRD reform journey.

Table 47: IRD reform journey's strategic outcomes

No.	Outcomes	Description	
1 Maximise revenue Maximise revenue collection over time and within t		Maximise revenue collection over time and within the law.	
2	Broaden the tax base	ase All those who should be in the system, are in the system. Indirect taxes in the form of VAT wi be a feature of the tax system.	
3	Maintain and improve compliance	Taxpayers will understand their obligations and comply voluntarily. Enforcement activity is targeted at those who choose not to comply. Systems and processes are aligned to ensure all taxpayers are treated equally and information is available.	
4	Modernise Tax administration	Tax administration is modernised and based on international best practice tailored for the needs of Myanmar.	

Integrity, transparency and accountability

Integrity, transparency and accountability will be achieved through several programmes such as modem tax laws, human resource management, technology and streamlined processes and procedures. The work outlined will build on the work done to date within IRD to address integrity issues. However, expanding the focus of Internal Audit and establishing the Internal Affairs Unit are tangible steps IRD will take to ensure the integrity of its operations.

The outcomes expected by 2022 are as follows:

- the Internal Audit Directorate has been set up and focuses on ensuring integrity of accounting and operational procedures and manage enterprise risks;
- the Internal Affairs unit has been set up to identify and take action against conapt behaviour;
- Segregation of duties to minimise opportunities for conapt behaviour;
- public perceptions of integrity have improved;
- the operational activities are monitored against an agreed set key performance indicators;
- extensive use of data to monitor IRD's core tax functions; and
- a taxpayer charter and staff code of conduct in place.

Modern Tax Laws

The tax laws need to be updated to meet good practice in tax administration and to support a system of self-assessment. The laws need to help taxpayers understand their obligations and compliance responsibilities. They must also ensure that we have the authority to collect taxes due under the law. Enacting a uniform tax procedure law, an updated income tax law and in time a new value added tax law will position Myanmar as a truly modern tax regime.

The outcomes expected by 2022 are as follows:

- Tax Administration and Procedures Law enacted;
- Income Tax Law rewritten; and
- VAT policy developed.

Functional based organisation with segmentation

Modem tax administrations have strong management team at its headquarters. IRD has made some important changes to organise its headquarters along functional lines. New directorates are building their capacity and capability. Further units/directorates will be added to the headquarters and it intends to enhance its management of both the delivery of its current operations, as well as the delivery of the changes detailed in this plan.

The outcomes expected by 2022 are as follows:

- headquarters structure and governance mechanisms strengthened;
- new headquarters units will be established: DDG Reform, Internal Affairs, Communications, Office of the Director General, Risk and Intelligence Unit;
- · taxpayer segments accurately identified; and
- proposal for expansion of self-assessment to small and micro taxpayers developed.

Large Taxpayer Office

IRD established an LTO based in Yangon. This group has paved the way for implementing a system of self-assessment for a selected group of large companies. They have also developed new processes and procedures for administering the tax laws. These processes and procedures will form the basis for the MTOs. However, over time the LTO needs to evolve to be the group responsible for all aspects of tax liabilities for the high value taxpayers in Myanmar.

The outcome expected by 2022 is to strengthen LTO to be able to manage all large taxpayers for all main tax types.

Medium Taxpayer Office

Building on the success of the Large Taxpayer operations IRD is establishing the MTOs. The first of the MTOs will start assessing returns based on the same approach as the LTO for the 2017/18 processing year (2016/17 income year).

The outcome expected by 2022 is to make MTOs operational in Yangon, Mandalay and other key sites.

Effective change management

Delivering the changes set out in a systematic and timely manner is crucial for the integrity of IRD going forward.

The outcomes expected by 2022 are as follows:

- Reform strategy, operational plans and key performance indicators reflect changes required;
- Progress is monitored and used to help decision making; and
- Staff and key stakeholders (members of parliament, tax agents and taxpayers).

People and Human Resources

A key focus is the development of human resources. As IRD becomes a more modem tax administration so too do the needs and capabilities of staff change. Recruiting new staff, developing existing staff and providing clear statements of its expectations of the roles and responsibilities of the staff of IRD are critical aspects for the next phase of reform.

The outcomes expected by 2022 are as follows:

- HR strategy for recruitment and retention of skilled staff, appropriate remuneration policies and practices to reduce corrupt behaviour will be developed and implemented; and
- Workforce planning and training programmes will be in place.

Streamlined processes and procedures

IRD needs to move away from paper-based processes and leverage the opportunities that technology provides. Streamlining processes will allow IRD to work in more rewarding jobs and ensure that its services and operations are effective and efficient.

The outcomes expected by 2022 are as follows:

- efficiencies in key areas: taxpayer services unit established, centralised data capture team and telephone services especially for LTO and MTO taxpayers;
- processes and procedures reflect good international practice and leverage technology; and
- headquarters monitor compliance across IRD with mandated processes.

Risk based service and enforcement

A self-assessment tax regime is supported by education of taxpayers who want to do the right thing and strict enforcement of the law where taxpayers do not comply with their legal obligations. To encourage compliance, IRD needs to have a balance between service and enforcement, a key characteristic of self-assessment systems. A Compliance Improvement Strategy based on analysis of data received directly by IRD and sourced from third parties will guide its service and enforcement strategies.

The outcome expected by 2022 is to use Risk based compliance (based on accurate data) to improve ontimely filing, on-timely payment and accurate reporting of tax liabilities for self-assessed taxpayers.

Technology

Technological improvements will be a key feature of this phase of the reform journey. Implementation of a data centre and networking the computers will enable staff to use an internal email domain (name@ird.gov.mm), share documents and communicate electronically. The implementation of the new core IT system (ITAS) will provide the platform for registration, processing, accounting, and case work.

The outcomes expected by 2022 are as follows:

- integrated tax administration system operating in key sites headquarters, Yangon, and Mandalay;
 and
- new and updated e-services: IRD intranet and email domain, website, telephone services, e-file and e-pay mandated for large and medium taxpayers.

System of Self-Assessment

A key feature of a modern tax administrations is the shift to self-assessment. IRD commenced this with its LTO and is in the process of expanding this to the first of its MTOs. In future VAT will depend on its ability to manage a system of self-assessment couple with a good information technology system.

The outcomes expected by 2022 are as follows:

- self-assessment taxpayers account for 80-90 percent of revenue collected; and
- more public information material is available in a variety of media (brochures and website).

3.5.4. Custom Reform and Modernisation Strategy 2017/21

Custom Reform and Modernisation Strategy (CRMS) is intended to guide MCD towards fulfilling its vision and mission, and thus to contribute to Government outcomes. CRMS promotes the progressive development of organisational capability in all the functions for which the Department is responsible, supported by the modernisation of systems, resources, and working practices. This will be achieved through a well-trained, flexible workforce that meets the highest standards of integrity and public service. CRMS reflects the reform objectives of the GOUM and is aligned with all relevant legislative frameworks.

Both the strategy and the strategic action plan will enable the MCD to:

- enhance revenue collection, and prevent tax evasion and loss of revenues, by implementing effective fiscal control measures on the one hand, whilst introducing a range of measures to facilitate trade on the other;
- protect society and the environment by implementing effective control measures to prevent smuggling of prohibited and restricted goods;
- modernise and standardise Customs procedures to bring them in line with international standards and best practices;
- collect data for compilation of statistics on foreign trade;
- co-operate with other customs administrations and law enforcement agencies; and
- promote public trust by enhancing the integrity of Customs personnel.

Table 48 below sets out the focus areas and strategic objectives of the CRMS:

Table 48: Focus areas and strategic objectives of the CRMS

No.	Focus areas	Strategic objectives
		- Achieve compliance with the Standards of the Revised Kyoto Convention;
		- Introduce an authorised economic operator scheme;
		- Introduce post clearance audits;
1	Implementation of modern	- To develop and apply a comprehensive and coherent system of risk management in all areas of customs control;
•	international customs practices	- To introduce an effective system of prevention, deterrence, investigation and enforcement; - To implement controls over the value of imported goods which are fully and consistently compliant with the World Trade Organization's Valuation Agreement;
		- To meet the customs standards in the WTO Trade Facilitation Agreement; and
		- To develop and introduce a modern system of customs warehousing.
	Establishment of a Modern IT Environment	- Establish, Staffs and Equip a New IT Division within the Department;
		- Continue the Rollout of MACCS and MCIS;
2		- Contribute to the Development of a National Single Window;
2		- Upgrade the Myanmar Customs Department Website;
		- Develop and Introduce a range of New IT Systems and Applications; and
		- Develop a Myanmar Customs Intranet.
	Reforming the	- To introduce and progressively allocate staff to a new organisation structure;
3	Organisation, and Developing its Human Resources	 To develop and introduce Human Resource Management (HRM) Systems and Procedures which win support the implementation of the strategy and organisation structure; and To develop and introduce Human Resource Development (HRD) Systems and Procedures which will support the implementation of the strategy and organisation structure.
	Creating and	- To develop effective relationship with the private sector;
4	Nurturing Effective Partnerships	- To develop effective cooperation arrangements with Other Government Departments and Customs Administrations.

3.5.5. Myanmar Sustainable Development Plan

The draft of Myanmar Sustainable Development Plan (MSDP) has been issued in February 2018. MSDP is conceived as an overarching national development policy framework for the Government that localises the global SDG agenda along with Myanmar's other regional and global commitments. It is also strategically linked to the development of general project screening and prioritisation framework for national development projects under the rubric of the new initiative known as Public Investment Programme (PIP).

MSDP is founded upon the objective of giving coherence to the policies and institutions necessary to achieve genuine, inclusive and transformational economic growth. The product of the work of multiple agencies and individuals in Myanmar and the active consultation of a myriad of stakeholders.

MoPF will serve as the focal entity responsible for overseeing implementation of MSDP and for housing the MSDP Implementation Unit (MSDP-IU), including the oversight of the creation of necessary implementation structures, coordination frameworks and monitoring mechanisms.

MSDP sets out an action plan for improving land governance and sustainably managing resource-based industries. Speeding up the compliance with the EITI requirements was defined as one of the actions to be implemented.

Myanmar Development Assistant Policy (MDAP), which is available online - Ministry of Information (MOI) web portal, has been prepared by the Development Assistance Coordination Unit together with the Foreign Economic Relations Department of MOPF. MDAP is the policy to implement the Sustainable Developments Goals, which are stated in the MSDP.

3.6. Fiscal Devolution

Under the current system, as Union government spending is recorded in the budget by sector ministry rather than by location, the total levels of Union government expenditure in each state or region are not available.¹

State and regional Governments in Myanmar were created by the 2008 Constitution and set up in March 2011. Myanmar today comprises seven states and seven regions, five self-administered zones, one self-administered division, and Nay Pyi Taw as a Union territory. State and regional Governments are led by chief ministers who are appointed by the President from among members of the state/region Hluttaw (parliament).

Under the 2008 Constitution, state and regional Governments are empowered to enact laws and collect taxes from the extractive sector, but only for marginally significant types of operation. In each state or region, there is a unicameral Hluttaw (with two elected members per township, and 25% of the parliament sourced from the Defense Services), as well a Chief Minister and a Cabinet. The Chief Minister is selected by the President and confirmed by the Hluttaw. The sub-national Hluttaw is entitled to set its own budgets (under Article 252), based on the threshold set by the annual Union budget.

Below regions and states there are several layers of sub-national authorities, including districts, townships, towns, villages and urban wards. These lower layers of administration have vague mandates and are controlled by the central government's General Administration Department (GAD) of the Ministry of Home Affairs (MOHA).²

¹ The deconcentrated channel of funds for states and region departments of union ministries are not presented in national budget documents; the parent union ministry is the primary budget unit, and there is not currently a secondary budget classification that clearly breaks out state/region spending at union level. Together, these factors mean that it is currently very difficult to answer the most basic question about fiscal decentralization: how much of Myanmar's public spending is decentralized, and to what levels?' (Nixon and Joelene, 2014).

² World Bank (2015) Myanmar Public Expenditure Review 2015. World Bank Group, September 2015.

Under the 2008 Constitution, sub-national involvement in natural resource management and revenue collection is limited. The legislative areas and administrative responsibilities of state and region Governments are listed in Schedule Two of the 2008 Constitution.

Schedule Five of the 2008 Constitution stipulates the taxes collected by states and regions. These include taxes on allowed timber species and forest products collected by the FD.

State and regional Governments may levy excise taxes, land taxes, water taxes, road tolls and taxes, and royalties on fisheries. They may also sell or lease state or regional government property and make profits on state or regional government-owned enterprises.

Self-administered zones and divisions operate differently according to Schedule Three of the 2008 Constitution. Revenues for self-administered zones and division are drawn from Union, regional and state budgets.

Amounts taxable on natural resources-paid to Union ministries or IRD are not generally reported to MoPF according to their region of origin. A company, for example, would pay income tax from its company headquarters to the township officer of IRD.

At present, the transfers made to the regions are not based on a revenue sharing formula. The only exception to this principle has been the 5% of fiscal transfers allocated to 'development funds' which are divided based on poverty incidence rates.¹

3.7. Revenues Collection

3.7.1. Public financial management

The Assembly of the Union (Parliament) and the Union Government are the main entities that oversee the management of the state financial system. GOUM prepares the projection of revenues and expenditure in the annual budget proposal and presents it to Parliament.

According to UBL, the national budget revenue consists of tax and non-tax revenues. Non-tax revenues include:

- Receipts from the State-owned Economic Organisations;
- Current receipts;
- Interest receipts;
- Grant receipt;
- Capital receipts;
- · Receipts from foreign aids;
- · Receipts from investment in organisations; and
- Receipts from saving.

In Myanmar, there is no single system for public financial management (PFM). Instead, Government Agencies and institutions each maintain separate systems and hence a lack of synergy. For example, there is no internal audit system in most ministries, meaning that in many cases there is no way of verifying compliance of applied process and transaction. Sub-national Governments are not informed of the size of fiscal transfers in a timely manner, resulting in inadequate planning of their budgets.

According to the World Bank's Public Expenditure and Financial Accountability (PEFA) assessment and the International Budget Partnership's Open Budget Survey, Myanmar's budgeting process has traditionally been one of the World's most opaque. Basic information on revenues and expenditure, debt stocks, financial assets and budget outcomes are not disclosed to the public. Audits and contracts on large capital projects have generally remained secret.

¹ https://asiafoundation.org/publication/local-development-funds-in-myanmar/

The ongoing Modernisation of the Public Financial Management project supported by the World Bank and the Australian and UK Governments is working to address several of these issues. The initiatives include:

- set up a Large Taxpayers' Office;
- implement a medium-term fiscal framework that includes the sub-national level;
- set up a single computerised financial management system to store and organise information;
- set up common procurement rules and practices;
- set up a Public Account Committee Office to undertake independent analysis of the budget; and
- improve the capacity of OAG.

3.7.2. Revenues collection

Currently, Myanmar employs a range of tax instruments. The most important are Commercial Tax, Income Tax and Specific Goods Tax.

Some of the revenues from the forestry sector are passed on to the Union Government and some are retained by MTE as shown in graphic below.

MTE contributes to the Union's budget through two main fiscal instruments. The first is the income tax applicable to all enterprises (both public and private) at a rate of 25%. The second instrument is a form of Union Dividend, consisting in a direct transfer of 20% of its profit to the Government budget. The remaining share is either used to self-finance investment or is transferred to the Union.

a. Revenues Collected by Regions or States

According to article 254 (a) of the Constitution of the Republic of the Union of Myanmar, 2008, the Region or State shall collect the taxes and revenues listed in schedule five in accordance with the law and deposit them in the Region or State fund.¹

The Region or State has the right to spend the Region or State fund in accordance with the law.

The list of taxes collected by regions or States as stated in schedule five is not yet provided.

b. Revenues Collected by the Union

According to article 231 of the Constitution, the Union shall, with the exception of the taxes and revenues listed in schedule five to be collected by Regions or States, collect all other taxes and revenues in accordance with the law and deposit them in the Union Fund.

The Union has the right to spend the Union Fund in accordance with the law.

Pursuant to the notification $n^{\circ}17/2013$ from MONREC dated on 14 February 2013, some revenue levied for Teak and Hardwood total are to be deposited in the Union Fund while others will be deposited in the State/Region Funds starting from 1 April 2013.

¹ Source: http://www.burmalibrary.org/docs5/Myanmar_Constitution-2008-en.pdf.

Commercial Tax, Income tax, Special Good Tax IRD Import duties MCD Volumes sold State contribution TD Timber MTE buving Revenues OA (55% net profit) Union Fund received Account Royalties Dividends Dividends FD Land rental fees, fees, fines, Confiscation, etc. Private taxpayers Payments levied on State/Region Funds Volume sold

Figure 38: Revenue flow chart

3.7.3. Revenues allocation

In the diagrams above, the Budget and Treasury Departments within MoPF coordinate the receipt of information on the types on tax and non-taxes received from MTE and its sub-contractors.

Meanwhile, IRD and MCD, under MoPF, collect taxes such as income tax (including withholding taxes), commercial tax, capital gains tax, stamp duties and customs duties either in Myanmar currency.

MTE is required to submit reports about their revenue sources and expenditure in cash and in kind at the time of the budget review on an annual basis.

Forestry revenue payments in cash are transferred by the taxpayer or the contractually responsible entity to the Myanmar Economic Bank (MEB) when the payment is in national currency and to the Myanmar Foreign Trade Bank (MFTB) when it is in foreign currency. Both MEB and MFTB are state owned commercial banks and are controlled by the Central Bank of Myanmar as well as by MoPF through its reporting line process.

Allocation of SOE Other Accounts

Pursuant to the notification n°547/2012 of MoPF, SEE has been allowed to open SEE Accounts and Other Accounts (OA). It was mainly based on two policies. The first policy is to operate their business activities more commercially and the other is to become financially devolved. These policies were introduced and implemented so that SEEs become more commercially in line with the market economic system as

opposed to a financial burden on the State. It differs in the fact that SEE account has strict regulations for transactions and SEE OA can facilitate transactions quickly.

The SEE OA has been opened at MEB to receive all the incomes including the revenues generated and to pay all expenditure incurred.

We understand that all expenditure paid out of the SEE OA account are submitted to the prior approval of the Union Government to Pyidaungsu Hluttaw (Union Parliament). If SEEs need amend their expenditure in accordance with their operations, they can do so after obtaining the prior approval from the Union Government to Pyidaungsu Hluttaw (Union Parliament). We also understand that SEEs OA are used under the supervision of MoPF.

After paying income tax in accordance with the Income Tax Law, State contribution, the remaining balance of SEE OA can be carried forward to the next FY. If SEEs have surplus funds, these can only be invested in Treasury Bills. But such investment can only be made after the SEEs have already paid in full any revolving funds borrowed from MEB, State contribution and taxes. An Economic Enterprise cannot lend the funds to another.

According to MoPF, SEEs OA are part of the Union Fund and therefore part of the Union Budget. As a result, SEEs OA are consolidated with the budget accounts and are used for make up the budget deficit which means that OA surplus are in fact spent for SEEs as well as the expenditure of non-revenue making ministries such as Education, Health and Sport, Social Welfare, Relief and Resettlement.

List of withdrawers

According to MTE, the list of withdrawers is presented by agency as follows:

Agency	Withdrawer		
Department/State/ Region/ Factory	Drawing Officer		
Departments	General Manager (or) Deputy General Manager		
DGM Office (State/ Region)	Deputy General Manager (State/ Region)		
Extraction Agencies	Assistant General Manager (or) Manager		
Milling & Marketing Agencies	Assistant General Manager (or) Manager		
Factories	Manager (or) Assistant Manager		

Transfers (departments)

Starting from FY 2012/13, SMEs can work as economically. According to the State financial management plan, SEEs should open the Union Budget Fund (commercial capital) (Other Account) at Myanmar Economic Bank (MEB) as per the instruction of MoPF.

The Union Budget Fund is transferred using "transfer account" method to the respective Other Account of the Department/State/ Region/ Factories as per the budget rules. Withdrawal and use as made as per the budgeted general and capital expenditures. There is no additional transfer to other departments.

3.8. Beneficial Ownership

3.8.1 Legal and Regulatory Framework Governing Companies

The legal framework governing companies incorporated in Myanmar is the Companies Act (1914) and subsidiary legislations including: Myanmar Companies Rules (1940), Myanmar Companies Regulations (1957) and Special Companies Act (1950) (if joint venture with government enterprise) (together, the "Companies Legislation").

The Companies Legislation provides guidelines for the formation, administration, and winding up of registered corporate bodies. The Companies legislation is expected to be reformed soon to include further transparency and disclosure provisions in the law.

There are various types of companies which can be formed in Myanmar; namely limited by shares, limited by guarantee and unlimited companies. Furthermore, in Myanmar a company can be classified either as a private company or a public company. A "private company" means a private company limited by shares, a company limited by guarantee or an unlimited company. On the other hand, a "public company" means a company incorporated as such, being a company satisfying §13A of the Companies Act (1914).

As the country moves towards compliance for this EITI Requirement, a roadmap was developed by the MSG that would address the definition of beneficial ownership and the threshold or percentage of ownership to be considered material. The roadmap is available at: https://eiti.org/sites/default/files/documents/bo_roadmap_-_myanmar.pdf.

3.8.2 Definition of Beneficial Owner

MSG has defined the beneficial owner as follows:

- an individual who holds, directly or indirectly, **5**% or more of the shares in the public or private company or corporate entity;
- an individual who holds, directly or indirectly, 5% or more of the voting rights in the public or private company or corporate entity;
- an individual who holds the right, directly or indirectly, to appoint or remove a majority of the board of directors of the public or private company or corporate entity;
- an individual who has the right to exercise, or exercises, significant influence or control over the public or private company or corporate entity; and
- for SOEs and their subsidiaries, disclose the parent ministry and country; and
- for publicly listed entities, disclose the name of the stock exchange and insert a web link to the stock exchange.

3.8.3 Definition of Politically Exposed Persons

The Myanmar Beneficial Ownership Taskforce and the MSG have defined Politically Exposed Persons (PEPs) as individuals who are or were entrusted with prominent public functions, either domestically or internationally.

The coverage also includes:

- family members defined as individuals related to a PEP, by common ancestry, through marriage or similar forms of partnership; and
- close associates defined as those who are closely connected to a PEP in their public roles, either socially or professionally.

Table 49 sets out the list of PEPs in Myanmar.

Table 49: List of PEP

Ν°	PEP category	Suggested rank (to be decided by the BO Taskforce)		
1	Heads & Deputy Heads of Union Government	PresidentVice PresidentState Counsellor		
2	Union Government Ministers	Union MinisterDeputy Union Minister		
3	Heads & Deputy Heads of State and Regional Governments	 Chief Minister Head of special regions (NPT Union Territory; Self- administered Zones, etc) 		
4	State and Regional Government Ministers	State and Regional government ministers		
5	Members of Union Legislatures	Member, Pyithu Hluttaw Member, Amyotha Hluttaw		
6	Members of States and Regional Legislatures	Member, State/ Regional Legislature		

N°	PEP category	Suggested rank (to be decided by the BO Taskforce)
7	Senior Civil Servants of Union Government	All senior positions equivalent to Director level and up
8	Senior Civil Servants of State and region	 All senior positions equivalent to Director level and up
9	Senior Members of the Armed Forces	All senior positions the rank of Lt-Lieutenant-Colonel and up
10	Senior Members of the Police Services	 All senior positions the rank of Lt-Lieutenant-Colonel and up
11	Senior Members of the Secret Services	All senior positions the rank of Lt-Lieutenant-Colonel and up
12	Senior Members of the Judiciary	 Union Attorney General and Judges Attorney Generals of all States and Regions Judges of the Constitutional Tribunal Judges of High Court All District Judges
13	City Mayors	Mayors and deputy mayors of all citiesMembers of YCDC, MCDC and NPT Council
14	Embassy & Consular Staff	AmbassadorDeputy Ambassador or Chargé affairsAttaches
15	Religious Leaders	• Leaders of all major religious organizations
16	Political Party Officials	Central executive committee members
17	International Organization Officials	 Heads and deputy heads of international organisations, including sporting organisations
18	Political Pressure and Labour Group Officials	• Central executive committee members of these groups (unions, etc.)
19	National NGO officials	Central executive committee members
20	Ethnic Armed Group Leaders (signatories; non-signatories; militia)	Central executive committee membersAll senior positions Lieutenant-Colonel and up
21	Foreign PEPs	• Individuals who hold equivalent positions in their country to PEPs in Myanmar as defined above
22	Relatives	 Immediately family (parents, children, siblings, grandparents, grandchildren, spouse, in-laws, etc)
23	Close associates	• (personal assistants/ secretaries to the PEPs listed above, etc.)
24	Key influencers	 Individuals who can influence politically, economically and socially

3.8.4 Beneficial ownership declaration

According to the above proposed definition, the companies to be selected for reporting information on their beneficial ownership would be required to submit a beneficial ownership declaration. Accordingly, the following information should be made available:

- Name of beneficial owner. full name(s) of the company's beneficial owner(s) and information on their identity (ies) including:
 - Name of any politically exposed person, where any owner is also a 'politically involved person', this should be mentioned.
 - **Identifying details.** Additional details are required in order to narrow down a beneficial owner to one individual.
- Contact. Means of contacting the beneficial owner such as business address.
- Means of control. A description of how the beneficial owner and any politically engaged persons exercise control over the company. If there is a chain of companies between the beneficial owner and the natural resource asset, for example, this would mean the name of every company within the chain. In some cases, there may be an additional link, such as a private agreement between the beneficial owner and the owner of the last company in the chain, in which case this additional link should also be declared. Third parties should then be able to verify some, if not all, information declared in the shareholder registers.
- Signed statement of accuracy: a senior official from the company should sign a statement to confirm that the information provided is accurate.

3.9. **Audit and Assurance Practices**

3.9.1. Private companies

Under the Myanmar Companies Act (MCA) companies must keep proper books of accounts at their registered office. Financial statements must be prepared in accordance with Myanmar Accounting Standards (MAS).

Accounting practices in Myanmar have been historically based on British accounting standards and Generally Accepted Accounting Principles (GAAPs). For several years, Myanmar adopted International Accounting Standards (IAS) for reporting purposes, while the Myanmar Accountancy Council (MAC), through the Myanmar Institute of Certified Accountants (MICPA) has adopted the majority of International Accounting Standards that existed in 2003 and 2004. In 2010, MAC withdrew all thirty International Accounting Standards and replaced them with twenty-nine new Myanmar Accounting Standards and eight new Myanmar Financial Reporting Standards (MFRS) that were identical to the 2010 International Financial Reporting Standards (IFRS). Such standards were published in the Official Gazette and became effective on 4 January 2011.

Public companies and financial institutions are required to apply MFRS (which are a word-for-word equivalent of IFRS). Small and Medium Enterprises (SMEs) must apply MFRS for SMEs (word-for-word equivalent of IFRS for SMEs).

Recently, Myanmar Accountancy Council has signed the agreement for the Supply of Data for the Adoption and Publication of IFRS Standards between Myanmar Accountancy Council and IFRS Foundation Cooperation in order to adopt International Financial Reporting Standards (IFRS) in Myanmar. Notifications on adoption IFRS will be issued later. After issuing the notification, all Public Interest Entities (PIEs) are required to apply IFRSs from effective date.

The tax assessment year runs from 1 April to 31 March. This is mandatory even for branches of foreign companies which may have a different financial year-end.

The Myanmar Companies Act 1914 and subsidiary legislation (Myanmar Companies Rules 1940 and Myanmar Companies 18 Detailed Report Regulations 1957) (together, the Companies Legislation) govern the conduct of companies and company affairs in Myanmar today. The Companies Legislation contains annual reporting requirements for companies registered in Myanmar, including the preparation of statutory reports setting out the share capital and details of the receipts and payment of a company (Section 77 of the Companies Act) and financial reports containing balance sheets and profit and loss statements (Section 131 of the Companies Act). Such reports are required to be audited and sent to the Companies Registrar as well as members of the companies. The Companies Legislation also imposes certain auditing requirements for companies in which the Government holds shares (Section 145A of the Companies Act). The Myanmar Companies Act also requires companies to appoint an auditor and companies are required to submit audited financial statements to the tax authorities annually by 30 June.

Section 145(1) of the Myanmar Companies Act requires an auditor to report to the members of a company on the financial statements examined by the auditor at the annual general meeting. The auditor's report must state, amongst others, whether or not in their opinion the balance sheet and profit and loss account referred to in the auditor's report are drawn up in accordance with law, whether or not the balance sheet gives a true and fair view of the state of affairs of the company. The opinion should also state whether the company's accounting records have been kept by the company as required by law.

In practice, however, the financial reporting and auditing provisions of the Companies Legislation are not comprehensively or consistently applied and there is limited transparency on the financial affairs of companies in Myanmar today. According to Pwint Thit Sa 2018 report published by MCRB,¹ most public companies are failing to meet their legal requirements.

Myanmar Companies Law was enacted by the Pyidaungsu Hluttaw on 6 December 2017, replacing the Myanmar Companies Act of 1914. The requirements of Financial Reports and Audit are prescribed in Division 24 of the Law. The requirement of Repeal of certain existing Regulations and continued effect of others is prescribed in Articles 471 and 472 of the Law.

The Yangon Stock Exchange (YSX) was established under Chapter 8 of the 2015 Securities Exchange Rules and is supervised by the Securities and Exchange Commission of Myanmar (SECM). It was launched in March 2016 as a partnership between Japanese investment bank Daiwa Securities Group and majority-owner Myanmar Economic Bank (MEB).

Five companies are currently listed on YSX, none of them directly involved in the forestry sector (First Myanmar Investment Co, Myanmar Thilawa SEZ Holdings Public Ltd, Myanmar Citizens Bank Ltd, First Private Bank Ltd, TMH Telecom Public Co Ltd).

3.9.2. Public sector and SEEs

In Myanmar there is an oversight body - Office of the Auditor General of the Union (OAGM) - the supreme audit institution of Myanmar, which is accountable to the President and the Parliament simultaneously. This body carries out controls over the execution of the State's budget and payment of taxes and other mandatory payments, including payments from SEEs and partners.

OAGM was set up under the 2008 Constitution as an independent agency, for the appointment of the Auditor General. This was made by the President with the approval of the Parliament.

OAGM performs audits consistent with Generally Accepted Auditing standards comparable with International Organisation of Supreme Audit Institutions (INTOSAI) audit standards.

All SOEs are required to submit bi-annual financial reports which have been prepared in accordance with Generally Accepted Accounting Standards to OAGM. According to OAGM, the annual audit includes all tax and non-tax payments made by all partners to the extractive industries sector project. Other Accounts, held by the SEEs, are state fund accounts that are audited by the OAGM, as are all the state accounts held at MEB.

We received MTE audited financial statements for the years ended 31 March 2017 and March 2018.

Union Auditor General has the authority to audit government ministries, SOEs and to give comment on the appointment of their Joint Ventures auditors. According to the amendment of Union Auditor General Law (2018), Union Auditor General has a duty to audit the Joint Ventures companies jointly owned by the Government if necessary. The Myanmar Economic Corporation (MEC), a military-affiliated company, remains exempt from auditing or taxation. Union Auditor General also has a duty to re audit the accounts of private companies which have been already audited by a certified public accountant and practicing accountant relating to taxes and revenues to be paid to the Union if necessary, but currently lacks the capacity and the resources to do so. OAG's effectiveness and capacity to hold government ministries, SEEs and the Parliament to account has yet to be determined, and its reports are not disclosed to the public.

OAGM submits report on audit findings to the President of the Union of Myanmar and Pyidaungsu Hluttaw (Union Parliament) simultaneously. However, there are no penalties for late submissions.

The Union General is also the Chairman of the Myanmar Accountancy Council which deals with accounting standards in Myanmar. Accounting standards have been developed for the commercial sector which is also applicable to SOEs in the "commercial" form of their accounts. But, to date, there are no standards

103

¹ http://www.myanmar-responsiblebusiness.org/pdf/TiME/2018-Pwint-Thit-Sa_en.pdf

or statements of practice that apply to the Government's financial statements which include SOEs activities prepared on a cash basis in parallel.

Government departments maintain their accounting system on cash basis and SEEs maintain their accounting system in accruals basis, however, the current form of the financial statements does not fully reflect the IPSAS requirements.

4. DETERMINATION OF THE RECONCILIATION SCOPE

The payment flows to be included in the reconciliation and the Government Agencies and companies which were required to report were determined by MSG based on the scoping study we performed before the reconciliation exercise.

4.1. Selection of Payment Flows

4.1.1. MTE

MSG agreed on 27 November 2019 to reconcile all payments made by MTE during the FY 2016/17.

4.1.2. Companies

MSG agreed to:

- reconcile payments made by forestry companies regardless their amounts;
- reconcile dividends distributed by the Forest Products Joint Venture Corporation Ltd (FPJVC) to the FD; and
- reconcile a sample of private entities which paid Land rental fees, fees and fines to the FD along with some other Government Agencies which have bought timber from the FD.

According to the above, seven revenues streams were included in the 2016/17 reconciliation scope detailed by taxpayer as follows:

		Paid by			
No.	Revenue stream		Forestry companies	FPJVC	Private
1	Specific Good Tax	1	✓		
2	State Contribution	✓			
3	Income tax	✓.	✓	✓	
4	Import duties	✓			
5	Commercial Tax (CT)	✓	✓	✓	
6	Land rental fees				✓
7	Income from timber sale to the Government Agencies				✓
8	Fees				✓
9	Fines				✓
10	Other Accounts (OA)	✓			

The description of each payment flow detailed as follows, are set out in Annex 12 to the Report.

4.1.3. Sale of the State' Share of production

For the sale of the State's Share of production, MSG decided to disclose the revenues received by MTE without reconciling with the trading companies.

The latter was requested to report details of timber sales during FY 2016/17 including the breakdown by:

- product type,
- buying company,
- volume,
- price, and
- market (USD for Export and MMK Local sales)

4.2. Selection of Companies

Based on the agreed approach, twenty-seven (27) companies were included in the reconciliation scope and formed part of the reconciliation exercise for the EITI Report for FY 2016/17. These companies are presented as follows:

No.	Company
1	Chin Su Myanmar Co., Ltd
2	Concorde Industries Ltd
3	FPJVC
4	Global Star Co., Ltd
5	Global Woodcraft Industries Ltd
6	Golden Flower Co., Ltd
7	Htoo Trading Co., Ltd
8	Khaing Su Thu Industrial Co., Ltd
9	KKN Enterprise Co., Ltd
10	Lucre Wood Co., Ltd
11	Ma Naw Phyu Co., Ltd
12	MAK (Myanmar) Plywood Industries Private Ltd
13	MGP Trading Co., Ltd
14	Momentun Trading Enterprise Ltd

No.	Company
15	Myanmar Korea Timber International Ltd
16	Myanmar Peltier Bois Company Limited
17	Myanmar Rice Trading Co., Ltd (MRT)
18	Myanmar SLP Wood Company Limited
19	Myat Noe Thu Co., Ltd.
20	Myat Zaw & Young Brother Co., Ltd
21	Nature Timber Trading Co., Ltd
22	Northwood Industries Ltd
23	San May Trading Co., Ltd
24	Tin Myint Yee Trading Co., Ltd
25	Tin Win Tun International Co., Ltd
26	Tin Win Tun Production Co., Ltd
27	Win Enterprise Ltd

4.3. Selection of SOE

Based on the agreed approach, MTE, the State-Owned Enterprise, was included in the reconciliation scope and formed part of the reconciliation exercise for the EITI Report for FY 2016/17.

4.4. Selection of Government Agencies

Based on the proposed approach of companies and payments flows selected for 2016/17 EITI Report, five (5) Government Agencies were required to report the revenues collected from forestry sector as follows:

No.	Government Agencies
1	Forest Department (FD)
2	Internal Revenue Department (IRD)
3	Treasury Department (TD)
4	Budget Department (BD)
5	Myanmar Customs Department (MCD)

4.5. Fiscal Year

The period covered by the third EITI Report for Myanmar is the FY 2016/17. Therefore, payment flows made between 1 April 2016 and 31 March 2017 should be reported by companies and Government Agencies in the 2016/17 EITI Report.

The dates to be considered are those mentioned on the flag receipts or the dates of the cheques/bank transfers.

4.6. Level of Disaggregation

MSG agreed that RTs and the data are submitted:

- by company;
- by Government Agency or SEE for each company selected in the reconciliation scope; and
- by tax and by type of payment flows as detailed in the RT.

For each payment flow reported, companies and Government Agencies should produce details by receipt payment, by date and by beneficiary.

The companies were also requested to provide:

- information on their beneficial ownership; and
- the audited financial statements for FY 2016/17.

4.7. Other Considerations

4.7.1. Sub-national payments

Based on the information collected and meetings held with Government focal points no revenue stream was paid by companies directly to subnational Government Agencies (EITI Requirement 4.6).

As a result, sub-national payments are not applicable in the context of forestry sector in Myanmar.

4.7.2. Sub-national transfer

We understand that 5% of income tax are transferred to the regional states.

We were informed on 6 March 2018, that the 5% of income tax transferred by IRD to the fund of State and Regional Government¹ related to income taxes paid by individuals only, hence falling outside the reconciliation scope.

4.7.3. Social expenditures

Based on the information received and meetings held with Government focal points no social expenditure was made by companies (EITI Requirement 6.1).

As a result, social expenditure is not applicable in the context of the forestry sector in Myanmar.

4.7.4. Infrastructure provisions and barter arrangements

Based on the data collected and meetings held with Government focal points, no infrastructure provisions and barter arrangements (including loans, grants and infrastructure works) took place or were ongoing during the FY 2016/17 (EITI Requirement 4.3).

As a result, infrastructure provisions and barter arrangements are not applicable in the context of the forestry sector in Myanmar.

4.7.5. Quasi fiscal expenditures

Quasi-fiscal expenditure includes arrangements whereby SEE(s) undertake public social expenditure such as payments for social services, public infrastructure, fuel subsidies and national debt servicing, etc. outside of the national budgetary process (EITI Requirement 6.2).

The MSG decided that MTE discloses unilaterally any quasi fiscal expenditure made during FY 2016/17 despite the fact no such expenditures appear as per its Consolidated Income Statement.

_

¹ Source: Income Tax Law, Article 59, Notification No. (49/2012), Nay Pyi Taw, dated on 22 June 2012.

5. RECONCILIATION RESULTS

We present below detailed results of the reconciliation exercise:

5.1. Forestry Revenues

5.1.1. Coverage rate

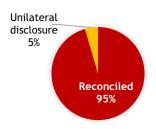
We have reconciled 95% of tax payments as detailed below:

Table 50: Reconciliation Coverage Rate

No.	Payment flow	MTE and FPJVC (MMK billion)	IRD, TD and FD (MMK billion)	Discre- pancy	%	Equivalent (USD million)
1	Reconciliation	116.84	116.84	0.00	0.00%	92.68
2	Unilateral disclosure	0.00	6.05	-	-	4.80
	Total	116.84	122.89	-6.05	-5%	97.48

Source: EITI Data.

Figure 39: Reconciliation coverage rate



5.1.2. Initial figures before reconciliation adjustments

No	Payment flow	Paid by	Paid to	As per the taxpayer (MMK billion)	As per Government Agencies (MMK billion)	Discrepancy	%	Equivalent (USD million)
1	SGT	MTE	IRD	50.75	52.86	-2.11	-4.00%	41.93
2	СТ	MTE	IRD	24.71	22.58	2.13	9.44%	17.91
3	IT	MTE	IRD	19.76	25.76	-6.00	-23.29%	20.44
4	SC	MTE	TD	15.81	15.81	0.00	0.00%	12.54
5	Royalties	MTE	FD	5.78	5.63	0.16	2.80%	4.46
6	Dividends	FPJVC	FD	0.03	0.03	0.00	11.63%	0.02
	Sub-total I (R	econciliat	ion)	116.84	122.66	-5.82	-4.75%	97.31

Source: EITI Data.

5.1.3. Final figures after reconciliation adjustments

No.	Payment flow	Paid by	Paid to	As per the taxpayer (MMK billion)	As per Government Agencies (MMK billion)	Discrepancy	%	Equivalent (USD million)
1	SGT	MTE	IRD	50.75	50.75	0.00	0.00%	40.26
2	СТ	MTE	IRD	24.71	24.71	0.00	0.00%	19.60
3	IT	MTE	IRD	19.76	19.76	0.00	0.00%	15.68
4	SC	MTE	TD	15.81	15.81	0.00	0.00%	12.54
5	Royalties	MTE	FD	5.78	5.78	0.00	0.00%	4.59
6	Dividends	FPJVC	FD	0.03	0.03	0.00	0.00%	0.02
	Sub-total I (Re	econciliat	ion)	116.84	116.84	0.00	0.00%	92.68

Source: EITI Data.

5.1.4. Final figures including unilateral disclosure

No.	Payment flow	Paid by	Paid to	As per the taxpayer (MMK billion)	As per Government Agencies (MMK billion)	Discrepancy	%	Equivalent (USD million)
Reco	onciliation							
1	SGT	MTE	IRD	50.75	50.75	0.00	0.00%	40.26
2	СТ	MTE	IRD	24.71	24.71	0.00	0.00%	19.60
3	IT	MTE	IRD	19.76	19.76	0.00	0.00%	15.68
4	SC	MTE	TD	15.81	15.81	0.00	0.00%	12.54
5	Royalties	MTE	FD	5.78	5.78	0.00	0.00%	4.59
6	Dividends	FPJVC	FD	0.03	0.03	0.00	0.00%	0.02
	Sub-total I (Reconciliation)			116.84	116.84	0.00	0.00%	92.68
Unila	ateral discolsure							
7	Land rental fees	Private	FD	0.00	2.81	-	-	2.23
8	Income for selling of seized forest products and Income from timber sale to the Government Agencies	Private	FD	0.00	2.39	-	-	1.89
9	Fees	Private	FD	0.00	0.61	-	-	0.49
10	Fines	Private	FD	0.00	0.08	-	-	0.06
11	Entrance fees for Parks, Departmental Instructions	Private	FD	0.00	0.07	-	-	0.05
12	Other income (Return from extra payment+Confiscations)	Private	FD	0.00	0.05	-	-	0.04
13	Income from selling old newspapers	Private	FD	0.00	0.01	-	-	0.01
14	Income from selling tender forms	Private	FD	0.00	0.00	-	-	0.00
15	Revenure for tender sale	Private	FD	0.00	0.03	•	-	0.02
а	Firewood	Private	FD	0.00	0.00	-	-	0.00
b	Charcoal	Private	FD	0.00	0.00	-	-	0.00
С	Bamboo	Private	FD	0.00	0.03	-	-	0.02
d	Non-timber forest product	Private	FD	0.00	0.00	-	-	0.00
	Sub-total II (Unilateral disclosure)			0.00	6.05	-	-	4.80
	Total			116.84	122.89	-6.05	-5%	97.48

Source: EITI Data.

5.2. Breakdown by Government Agencies

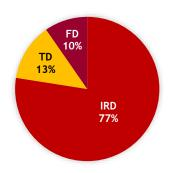
Table 51 and Figure 40 present the breakdown of tax payments by Government Agency.

Table 51: Breakdown of tax payments by Government Agencies

No.	Government Agencies	Total in MMK billion	Equivalent in USD million	%
1	IRD	95.22	75.53	77.48%
2	TD	15.81	12.54	12.87%
3	FD	11.86	9.41	9.65%
	Total	122.89	97.48	100.00%

Source: EITI Data.

Figure 40: Breakdown of tax payments by Government Agencies



5.3. Breakdown by Taxpayer

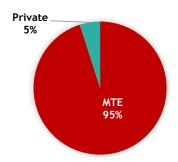
Table 52 and Figure 41 present the breakdown of tax payments by taxpayer.

Table 52: Breakdown of Tax Payments by Taxpayer

No.	Taxpayer	Total in MMK billion	Equivalent in USD million	%
1	MTE	116.81	92.66	95.06%
2	Private	6.05	4.80	4.92%
3	FPJVC	0.03	0.02	0.02%
	Total	122.89	97.48	100.00%

Source: MTE and FD.

Figure 41: Breakdown of tax payments by Taxpayer



5.4. Breakdown by Payment Flow

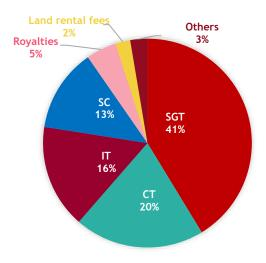
Table 53 and Figure 42 present the breakdown of tax payments by Government Agency.

Table 53: Breakdown of tax payments by payment flow

No.	Payment flow	Total in MMK billion	Equivalent in USD million	%
1	SGT	50.75	40.26	41.30%
2	СТ	24.71	19.60	20.11%
3	ΙΤ	19.76	15.68	16.08%
4	SC	15.81	12.54	12.87%
5	Royalties	5.78	4.59	4.71%
6	Land rental fees	2.81	2.23	2.29%
7	Income for selling of seized forest products and Income from timber sale to the Government Agencies	2.39	1.89	1.94%
8	Fees	0.61	0.49	0.50%
9	Fines	0.08	0.06	0.07%
10	Entrance fees for Parks, Departmental Instructions	0.07	0.05	0.05%
11	Other income (Return from extra payment+Confiscations)	0.05	0.04	0.04%
12	Revenure for tender sale	0.03	0.02	0.02%
13	Dividends	0.03	0.02	0.02%
14	Income from selling old newspapers	0.01	0.01	0.01%
15	Income from selling tender forms	0.00	0.00	0.00%
	Total	122.89	97.48	100.00%

Source: EITI Data.

Figure 42: Breakdown of tax payments by payment flow



5.5. Analysis of Forestry Revenues

5.5.1. Royalties

Royalties paid by MTE to the FD amounted to MMK 5.78 billion (eq. USD 4.59 million) during the FY 2016/17. Shan State, Sagaing and Bago Regions contributed to 72% of total royalties.

Table 54 and Figure 43 disaggregate the royalties by state and region.

Table 54: Breakdown of royalties by State and Region

No.	Degion and State	Develties (MMV million)	Pounities (Fa. In USD)	%	Pro	duction (Hop	pus ton)
NO.	Region and State	Royalties (MMK million)	Royalties (Eq. In USD)	76	Teak	Hardwood	Total
		1	2	3	4	5	6 = 4 + 5
1	Sagaing Region	2,144.54	1,701,205.71	37.08%	517	750	1,267.00
2	Shan State	1,397.33	1,108,466.91	24.16%	0	0	0.00
3	Bago Region	632.37	501,644.71	10.93%	0	0	0.00
4	Kachin State	438.48	347,834.24	7.58%	0	0	0.00
5	Kayah State	282.52	224,118.60	4.88%	730	489	1,219.00
6	Magway Region	243.64	193,273.09	4.21%	0	300	300.00
7	Mandalay Region	166.06	131,729.36	2.87%	0	169	169.00
8	Tanintharyi Region	179.32	142,249.70	3.10%	0	7,879	7,879.00
9	Naypyidaw Union Territory	79.86	63,348.51	1.38%	0	0	0.00
10	Chin State	70.95	56,281.14	1.23%	0	0	0.00
11	Rakhine State	42.52	33,727.05	0.74%	0	0	0.00
12	Ayeyarwady Region	88.68	70,351.01	1.53%	0	0	0.00
13	Mon State	8.97	7,116.42	0.16%	0	0	0.000
14	Yangon Region	5.92	4,692.28	0.10%	0	0	0.000
15	Kayin State	2.93	2,322.14	0.05%	0	0	0.000
	Total	5,784.08	4,588,360.88	100.00%	1,247	9,587	10,834.00

Source: MTE.

We should be able to determine the average royalties per hoppus ton once we collect the details of royalties by product (i.e. teak and hardwood). But we understand that royalties were high in some State and Regions because of the valuable seized timber.

Figure 43: Breakdown of royalties by State and Region

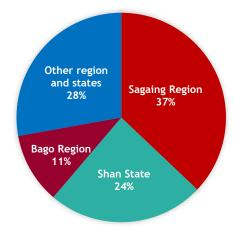
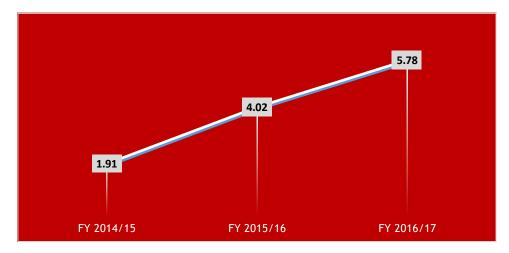


Figure 44 below shows the evolution of royalties between 2014/15 and 2016/17.

Figure 44: Evolution of royalties between 2014/15 and 2016/17 (in MMK billion)



5.5.2. Commercial tax

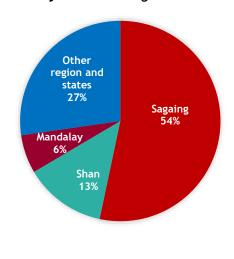
CT paid by MTE to IRD amounted to MMK 24.71 billion (eq. USD 19.60 million) during the FY 2016/17. Shan State, Sagaing and Mandalay Regions contributed to 73% of total CT.

Table 55 and Figure 45 disaggregate the CT by state and region.

Table 55: Breakdown of commercial tax by State and Region

No.	Region and State	CT (MMK million)	CT (USD million)	%
1	Sagaing Region	13,172.60	10.45	53.31%
2	Shan State	3,263.87	2.59	13.21%
3	Mandalay Region	1,532.43	1.22	6.20%
4	Magway Region	1,342.96	1.07	5.44%
5	Yangon Region	1,107.62	0.88	4.48%
6	Bago Region	1,107.01	0.88	4.48%
7	Kachin State	1,008.06	0.80	4.08%
8	Tanintharyi Region	814.71	0.65	3.30%
9	Rakhine State	424.38	0.34	1.72%
10	Ayeyarwady Region	302.73	0.24	1.23%
11	Naypyidaw Union Territory	251.98	0.20	1.02%
12	Mon State	234.50	0.19	0.95%
13	Kayah State	144.95	0.11	0.59%
	Total	24,707.81	19.60	100.00%
			Sa	urco: IPD

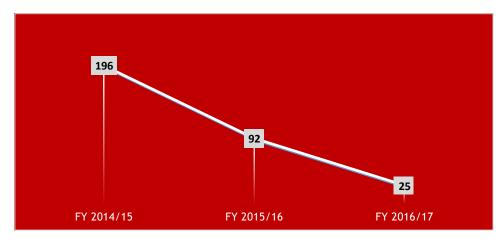
Figure 45: Breakdown of commercial tax by State and Region



Source: IRD.

Figure 46 below show the evolution of commercial tax between 2014/15 and 2016/17.

Figure 46: Evolution of Commercial tax between 2014/15 and 2016/17 (in MMK billion)



5.5.3. Income tax

IT paid by MTE to the IRD amounted to MMK 19.76 billion (eq. USD 15.68 million) during the FY 2016/17. Table 56 disaggregates the CT by quarter.

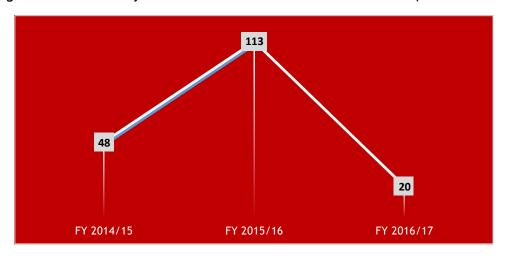
Table 56: Breakdown of Income tax by quarter

No.	Designation	IT (MMK billion)	IT (USD million)	%
1	First quarter - April to June - FY 2016/17	4.84	3.84	24.50%
2	Second quarter - July to September - FY 2016/17	4.84	3.84	24.50%
3	Third quarter - October to December - FY 2016/17	4.84	3.84	24.50%
4	Fourth quarter - January to March - FY 2016/17	5.23	4.15	26.46%
5	Payment related to FY 2014/15.	0.01	0.00	0.03%
	Total	19.76	15.68	100.00%

Source: MTE & IRD.

Figure 47 below show the evolution of income tax between 2014/15 and 2016/17.

Figure 47: Evolution of Income tax between 2014/15 and 2016/17 (in MMK billion)



5.5.4. State contribution

SC paid by MTE to the TD amounted to **MMK 15.81 billion** (eq. USD 12.54 million) during the FY 2016/17. Table 57 disaggregates the SC by quarter.

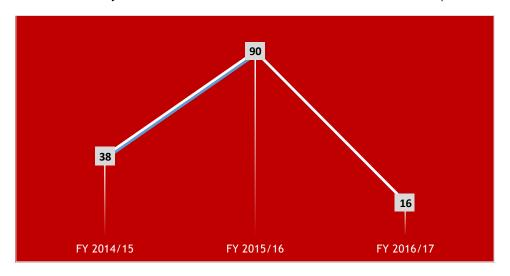
Table 57: Breakdown of State Contribution by quarter

No.	Designation	SC (MMK billion)	SC (USD million)	%
1	First quarter - April to June - FY 2016/17	3.87	3.07	24.50%
2	Second quarter - July to September - FY 2016/17	3.87	3.07	24.50%
3	Third quarter - October to December - FY 2016/17	4.03	3.20	25.50%
4	Fourth quarter - January to March - FY 2016/17	4.03	3.20	25.50%
	Total	15.81	12.54	100.00%

Source: MTE & TD.

Figure 48 below show the evolution of State Contribution between 2014/15 and 2016/17.

Figure 48: Evolution of State contribution between 2014/15 and 2016/17 (in MMK billion)



5.5.5. Dividends

Dividends paid by FPJVC to the FD amounted to MMK 27 million (eq. USD 21 thousands) during the FY 2016/17.

Total participation of FD in FPJVC's capital amounted to MMK 100 million (or 10%) since 11 September 2015, while its initial subscription dates to 26 January 1995 as detailed below:

N°	Subscription	Date	Amount in MMK million	
1	First call (50%)	26/01/1995	50.00	
2	Second Call (25%)	31/12/2002	25.00	
3	Final Call (25%)	11/09/2015	25.00	
		Total	100.00	

Source: The FD.

It is worth to highlight that MTE is also receiving dividends from FPJVC along with other companies. Dividends collected amounted to MMK 981 million (eq. USD 778 thousands) during the FY 2016/17.

			in MA	NK million
N°	Company Name	Received during	Related to FY	
IN	Company Name	FY 2016/17	2014/15	2015/16
1	International Business Centre	674.21		674.21
2	MKTI	176.09	176.09	-
3	FPJVC	123.75		123.75
4	City Furniture	4.83		4.83
5	FPJVC South Dagon (3.23 Acres)	0.34	0.34	-
6	FPJVC Shwepyithar (10 Acres)	0.34	0.34	-
7	Htoo Internatinal Company	0.33	0.33	-
8	FPJVC Amarapuya (4 Acres)	0.33	0.33	-
9	Myanmar Peltier Bois	0.31		0.31
	Total	980.55	177.44	803.10

Source: MTE.

5.6. Information about other companies

Following meetings with companies included in the reconciliation process between 21 and 24 January 2020, we understand that none of them operate in the forestry sector (i.e. logging). All of them confirmed that they did not make any business activity with MTE between the FY 2016/17, except buying timber through open tender just like any other firm.

As a result, they are out of the extractive sector and should be excluded from the EITI Report. However, as we collected and reconciled most of the payments it is worth to list them out here.

Payments made by these companies amounted to MMK 5,090 million (or US\$ 4.04 million)

In MMK million	Companies	Government Agencies	Difference	%
Initial figures	4,949.19	4,912.23	36.96	0.75%
Reconciliation adjustments	377.39	177.93	199.46	112.10%
Final figures	5,326.58	5,090.16	236.42	4.64%

The breakdown of these payments by company and tax is presented in Annex 13 to the Report.

5.7. Review of Other Accounts

As at March 31, 2017, MTE's OA shows a closing balance of **MMK 1,713 billion** (or US\$ 1,359 million). An amount reported by MTE, supported by MEB statements and confirmed by the BD.

Table 58 below shows the monthly evolution of MTE's OA between April 2016 and March 2017.

Table 58: Monthly evolution of MTE's OA (FY 2016/17)

				M	MK billion			ι	IS\$ million
N°	Month	Opening	Deposit	Withdrawl	Closing	Opening	Deposit	Withdrawl	Closing
1	April 2016	1,576.76	1.06	17.55	1,560.27	1,250.80	0.84	13.92	1,237.72
2	May 2016	1,560.27	20.70	6.93	1,574.04	1,237.72	16.42	5.49	1,248.65
3	June 2016	1,574.04	16.63	18.89	1,571.78	1,248.65	13.19	14.99	1,246.85
4	July 2016	1,571.78	28.04	17.21	1,582.62	1,246.85	22.25	13.65	1,255.45
5	August 2016	1,582.62	29.11	6.99	1,604.74	1,255.45	23.09	5.54	1,273.00
6	September 2016	1,604.74	36.33	17.19	1,623.88	1,273.00	28.82	13.64	1,288.18
7	October 2016	1,623.88	30.80	17.30	1,637.38	1,288.18	24.44	13.72	1,298.89
8	November 2016	1,637.38	20.79	6.55	1,651.63	1,298.89	16.49	5.19	1,310.19
9	December 2016	1,651.63	25.29	15.78	1,661.14	1,310.19	20.06	12.52	1,317.74
10	January 2017	1,661.14	17.95	24.90	1,654.18	1,317.74	14.24	19.75	1,312.22
11	February 2017	1,654.18	24.34	5.20	1,673.32	1,312.22	19.31	4.13	1,327.40
12	March 2017	1,673.32	52.93	13.47	1,712.78	1,327.40	41.99	10.69	1,358.70
	Total		303.98	167.96			241.14	133.24	

.

6. RECOMMENDATIONS

The recommendations below are based on the findings and weaknesses that we noted during the scoping and reconciliation phases for the preparation of the third and fourth EITI Reports on the forestry sector for the FY 2016/17 and 2017/18.

We also followed up of the recommendations made during the preparation of the first and second Reports.

6.1. New Recommendations

6.1.1. Management of the Forestry Sector

a) Update the SOE law

The current SOE Law¹ has been in existence for more than thirty years. There is an urgent need to update that legislation or replace it with a new one on order to keep up with developments in the sector.

The objective of the SOE law reform is to make SOEs (i.e. MTE for the forestry sector) more efficient and profitable.

Recommendation

The new Law should focus on improving the governance of SOEs operating in Myanmar It should, inter alia:

- define the governance structure and responsibilities of each department;
- define the list of key financial reports and KPIs to be prepared. the public disclosure of these reports should also be in line with the activity;
- set up internal controls and external audits to ensure the reliability of the data made available for the reconciliation;
- find an alternative treatment to avoid/reduce illegal logging. The current legislation stipulates that when FD seizes illegal timber, it can sell it back. The new Law may propose using such seizures for social projects such as schools, hospitals, etc.

MTE comments (March 2020)

MTE has no right to update the SOE Law. MTE is currently following the existing laws, rules and regulations and notifications. Such changes need to be performed at union level.

Further IA comment

We take note of your comments, but we maintain our recommendation. NCS and MSG are encouraged to pass this recommendation on to the appropriate legislative body.

¹ https://www.burmalibrary.org/docs15/1989-SLORC_Law1989-09-State-Owned_Enterprise_Act-en.pdf

b) Update the Forest Policy

Myanmar Forest Policy was formulated by the Forest Department (Ministry of Forestry) in 1995 and approved at the Cabinet Meeting of the Government of Union of Myanmar (n°27/95) on 20 July 1995. We understand that the Forest Policy has been prepared with the support of FAO but with limited consultation process.

The Forest Policy includes six chapters, namely, 1) Protection, 2) Sustainability, 3) Basic needs, 4) Efficiency, 5) Participation and 6) Public Awareness. Its thrust was on sustainable and intensive forest management for environmental and economic prosperity of the people of Myanmar.

The current Forest Policy has been then in existence for nearly twenty-five years. There is an urgent need to update that legislation or replace it with a new one on order to keep up with developments in the sector.

With a dynamic population, the Forest Policy cannot remain static. There for, it should be reviewed and revised periodically in order to consider socio-political environment as well as to determine the strengths and weaknesses of the strategies in place, hence the identification of new strategy options.

Recommendation

The new/revised Policy should focus on improving the governance of the forestry sector in Myanmar It should consider the recent changes in the forestry sector such as:

- the log export ban starting from April 2014;
- the huge drop in the annual allowable cut for teak to less than 20,000 trees;
- the reorganization of MTE;
- the logging ban during the FY 2016-2017 for the whole Myanmar and 10-year logging ban in the Bago Range.

Furthermore, the government's engagement in a VPA process with the EU FLEGT initiative, requires transparency and compliance improvements within the sector. Myanmar is also engaged in the REDD+ process. On the other hand, increasing exploitation of forest resources (legal and illegal logging), and clearing of forest areas due to expansion of commercial agriculture, monoculture plantations (rubber, teak, eucalyptus) and infrastructure projects such as roads and hydropower dams are implemented. Drivers from other sectors, increasing large-scale farming, plantation agriculture and associated pressures for land use change, for mining, strong land use changes in virgin rural areas, conflicts over land ownership and use are severely affected Myanmar forests as well as pollution of rivers and destruction of landscapes, soil pollution, and human health impacts are widespread.

As the forest policy is involving the entire range of environmental and development issues and opportunities, including the right to socio-economic development on a sustainable basis, the largest possible number of actors should take part in the reform process. This aims to reach an agreement among all stakeholders who have interests in the forest sector including obviously, the Government.

According to The FAO stated in 2010, a national forest policy should not be unilaterally imposed by the government.¹

_

¹ http://www.fao.org/3/i1679e/i1679e00.pdf

c) Improve the efficiency of the sales process

We understand that MTE has stopped direct sales, and accordingly all timber sales are now made through open tenders. However, we note that such calls for tenders are only made on MTE website and local papers and as a result, the target audience is rather restricted.

Recommendation

To increase its revenues, MTE should, inter alia,

- ensure a close follow up of timber sales over the time by monitoring the price by commodity and grade. This will allow the comparison with the trends in market prices for a systematic adjustment of the minimum price when it comes to the upcoming open tender;
- improve the communication so that more people are aware about the dates for the open tender in good time. The information is currently published in MTE website and two state newspapers. MTE should consider using other communication tools (e.g. e-mails, text message, etc.); and
- improve the transparency of the open tenders by inviting other stakeholders (e.g. CSOs, experts, journalists, etc.).

MTE comments (March 2020)

Open tenders are published transparently on government newspapers and submitted to regional government organisation, MTE, relevant regions, lumber mills and others. Anyone who is interested in attending the open tender sessions, can request a permission from the relevant authority.

MTE is using the Electronic Documents Management System (EDMS), Government Personal Management System (GPMS), Human Resource Management System (HRMS), Vehicle and Fuel Management System, Inventory Control System and Timber Extraction System (TES).

There is send the office letter with Email and maintain data in EDMS system, recording the staff personal profile data in GPMS and HRMS system, systematically recorded the vehicle and stock data and those facts can retrieve in application and there is recorded the timber which based on the quality of timber in TES Software in relation to implement the e-Government system and implemented the change in timber ownership and traceability which included the FLEGT VPA procedure. There is collaborate with MFCC to trade timber legally according to MTLS procedure.

Further IA comment

We take note of your comments, but we maintain our recommendation. It is encouraged to set up a close follow up of timber sales over the time by monitoring the price by commodity and grade.

d) Improve the Disclosure of the Sales Data

Timber Sales included in Annex 6 below were detailed by:

- Buying company;
- Product (i.e. teak log, teak conversion, hardwood log, hardwood conversion and others);
- Volume; and
- Value.

We understand that MTE do not monitor timber sales by grade.

Recommendation

In order to give more detailed breakdown, MTE is encouraged to publish timber sales by grade. This will allow close follow up of the pricing mechanisms by commodity and grade.

6.1.2. EITI implementation

a) Improve the Data Collection

The data collection has taken more time than expected. This is mainly due to lack of a computerised system for the exchange of information between different Government Agencies and between different department under the same Agency. Data were then collected manually.

In some instances, we were provided with several versions of the same data, each being different from the other. Hence, an extra time spent to make the necessary adjustments. This includes inter alia, extraction data, timber sales, etc.

We also faced challenges reconciling the data between companies and Government Agencies including IRD, FD and MCD. The reconciliation would not have been possible without a field visit involving the IA, companies, Government Agencies and the NCS team.

Recommendation

In order to speed up the EITI process, it is highly recommended that all Government Agencies and SOEs implement computerised systems.

In the meantime, GOUM needs to:

- encourage all the relevant ministries to collaborate together to improve data collection;
- appoint a focal point from NCS team at each Government Agency and SOEs, whose role is to collect data in a systematic manner; and
- arrange mini workshops for Government Agencies and SOEs with the objective of making the EITI requirements clear and dynamic, with the support of the IA if required.

FD Comment (March 2020)

The FD provided all information required for the EITI Report.

BD Comment (April 2020)

On the Ministry's website, the BD is publishing Myanmar Fiscal Data Summary, Executive's Budget proposal and its supporting documents reported by the Union Government when submitting the Budget report to Pyidaungsu Hluttaw (Union Parliament) which are publicly disclosed. The supporting documents are listed below:

- a. Budget Summary Book;
- b. Budget and Budget Bill;
- c. Minister Budget Speech;
- d. Financial Commission Endorsement and Excerpt;
- e. State Economic Enterprise's (SEE's) profit and loss; and
- f. Budget Brief.

Moreover, after the Budget Law has been issued, Citizen Budget reports are published annually on the website since the FY 2015/16, in order to raise the public financial awareness.

Quarterly Budget Report, bi-annual Budget Report, year-end Budget Report and mid-year financial assessment reports are also uploaded on the website.

The BD has prepared the budget templates with electronic system and conducted training workshops to the relevant government departments.

The financial information for six years has been disclosed with GFS Manual 2014 at the Ministry website.

Central Statistical Organization Comment (April 2020)

CSO is implementing the Common Data Platform Project in collaboration with UNDP in order to get the statistical data at one place.

It has disclosed the Annual Myanmar Statistical Bulletin (Books and CD), Monthly Economic Index Bulletin and the books published by CSO, Survey Reports and other Reports and Market Prices at the website https://www.csostat.gov.mm. CSO is also submitting the Annual Myanmar Statistical Bulletin (Books and CD), Monthly Economic Index Bulletin and the books published by CSO, Statistical Data, Survey Reports, the reports prepared by local and international organizations at the website https://www.mmsis.gov.mm respectively.

NCS comment (March 2020)

Myanmar is setting up an e-Government Integrated Data Center (e-GIDC).

In connection with the E-Government Leading Committee Meeting held on 27 February 2019, the State Counsellor said she is expecting work to be proceeding swiftly now that the working committee has been formed. E-Government Implementation Committee Meeting was held on 2 May 2019.

If e-Government procedures succeed, each government agency will exchange information openly among people and government.

Several information about the forestry sector and others are publicly available as follows:

N°	Agency	Website
	General information	
1	Ministry of Planning, Budget and Industry	https://www.mopfi.gov.mm/
2	Myanmar Statistical Information Service	http://www.mmsis.gov.mm/
3	Aid Information Management System	https://mohinga.info/en/
4	Myanmar Portal	https://www.myanmar.gov.mm/
5	Myanmar Companies Online (MyCO) (Register company and find information on all companies that are registered in Myanmar)	https://myco.dica.gov.mm/ (https://www.dica.gov.mm/en/link/ministry-investment-and-foreign- economic-relations-mifer)
	Forestry sector	
6	Myanma Timber Enterprise	http://www.mte.com.mm/
7	Forest Department	https://www.forestdepartment.gov.mm/
	Mining Sector	
8	Ministry of Natural resources and Environmental Conservation	http://www.mining.gov.mm/Minister_Office_mm/Default.asp
9	Department of Mines	http://www.mining.gov.mm/DM_mm/Default.asp
10	Mining Enterprise No. 1	http://www.mining.gov.mm/ME-1_mm/Default.asp
11	Department of Geological Survey and Exploration	http://www.mining.gov.mm/DGSE_mm/Default.asp
12	Myanmar Gem Enterprise	http://www.mining.gov.mm/MGE_mm/Default.asp
13	Mining Enterprise No. 2	http://www.mining.gov.mm/ME-2_mm/Default.asp
14	Myanmar Pearl Enterprise	http://www.mining.gov.mm/MPE_mm/Default.asp

Further IA comment

We take note of the comments provided by the FD and BD, but we maintain our recommendation.

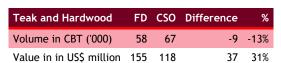
We believe that it is crucial to appoint a focal point from NCS team at each Government Agency and SOEs, whose role is to collect relevant data for the EITI process to boost EITI systematic disclosure.

b) Improve the Accuracy of Exports Data

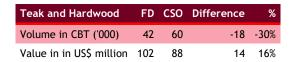
In accordance with the EITI Standard, implementing countries must disclose information about exports from the forestry sector in absolute terms and as a percentage of total exports (EITI Requirement 6.3 (c)).

We noted an unreconciled discrepancy on export data reported by the FD when compared with that of CSO, detailed as follows:

FY 2016/17



FY 2017/18



Recommendation

We recommend that the FD and CSO set up their own mechanisms, processes and procedures to collect and control exports data.

It is also recommended that the FD and CSO carry out periodic reconciliations of the export volumes declared by companies with the data reported by each agency. These reconciliations should be done at least quarterly and any significant discrepancies should be fully investigated and reported to the relevant agencies including NCS.

FD comment (March 2020)

The value of timber and products provided by the FD for EITI purposes were based on the prices which have been applied for export license together with sale contact and invoice.

The FD is not able to scrutinize the value of timber products, it can only make endorsement for the legality of timber with species, volume and measurement.

Further IA comment

We take note of your comments. We understand that the FD data are more accurate.

6.2. Follow up of the Previous Recommendations

6.2.1 Governance of the Forestry revenues

a) Lack of the Unique Taxpayer Identification Number

During the scoping phase, we noted that the statements of revenues received from IRD and MCD do not include the Taxpayer Identification Number (TIN) of the companies. The names of some companies have been spelt differently from one Government Agency to another. These differences may be also due to the translation of these statements from Burmese to English.

Moreover, we noted that IRD and MCD do not hold a comprehensive list of the extractive companies neither do they have any specific identification number for the forestry companies.

IRD and MCD identified the revenues based on the list of forestry companies provided by MTE only, which emphasises the risk regarding the comprehensiveness of their statements of revenues.

Recommendation

We recommend that all Government Agencies use a unique TIN to record the payments received from the extractive companies. This will require a perpetual and close cooperation among all Government Agencies in order to address the situation of the existing companies.

For the new companies, the TIN should be allocated at the time they are incorporated, and their TIN should be communicated to all Government Agencies. Their use should be mandatory for EITI reporting.

IRD Initial Comments (December 2018)

IRD has started using the TIN at Large Taxpayer Office (LTO) using the computerised system since FY 2014/15 and the use of TIN is being expanded phase by phase at Medium Taxpayer Office (MTO). It is intended that the new tax management system will be applied comprehensively across IRD on 1 April 2019 during the FY 2019/20. On the other hand, not only the extractive industries but also other Government Agencies related to IRD should use the same TIN number used by IRD.

In order to use the same TIN and develop the system, the network system must be installed as well as the new law needs to be enacted in compliance with the EITI Standard.

IRD Updated Comments (February 2020)

IRD coordinated with the Directorate of Investment and Company Administration (DICA), Trade Department and Customs Department so that Single Registration can be done among these departments. As a result, Trade Department is using TINs as a Unique ID instead of Importer/Exporter Registration Number starting from 5 January 2020 via Myanmar TradeNet 2.0 Online Licensing system.

IRD is conducting initial meetings with e-ID system working group of Ministry of Labour, Immigration and Population in order to issue TINs to individual taxpayers. The e-ID system issues a specific number once a person is enrolled as a resident. This specific number will be used as individual TIN for tax purposes.

Implementation status

Partially implemented

b) Lack of Resource Revenue Sharing System for Forestry Revenues

Forestry revenues are generated in nearly every state and region in Myanmar and mainly in the regions of Sagaing, Bago, Tanintharyi, Magway, Ayeyarwady, and states of Shan, Kayah and Chin. In these areas and others, extracted resources from forested areas have significantly impacted livelihoods of local inhabitants as well as the environment.

Although there are some payments made to these Region/State funds, the largest share is deposited in the Union Fund.

Recommendation

We recommend that the Government considers setting up a special fund arising from revenues earned from forestry companies or revenue sharing mechanisms so that these may be allocated towards projects that would contribute to:

- the rehabilitation and development of communities impacted by land-based operations;
- mitigate or prevent violent conflicts;
- respond to local claims for benefits, based on ideas of local ownership; and
- promote regional income equality between resource and non-resource rich regions.

For better transparency and efficiency, the revenue sharing system would require stakeholder consensus on any revenue sharing formula.

Initial Comments of the Technical and Reporting Sub-committee meeting held on 31 July 2018 and the 15^{th} MSG Meeting held on 3 August 2018

Revenues of the FD are remitted to the Union Fund as Well as State/Region funds.

FD Updated Comments (March 2020)

The FD is conducting the Revenue collection on Timber and NTFP for the forestry sector according to the constitutional provisions and is also paying the collected tax to Regional and State Fund. State/Regional Government and Union Parliament are allocating the budget following the approval of Pyidaungsu Hluttaw representatives. Although the recommendation is good, we will not be able to implement it according to the current law provisions.

MTE Updated Comments (March 2020)

MTE cannot create such fund. The Union Government is allocating the budget following the approval of Pyidaungsu Hluttaw representatives.

Further IA comment

We take note of your comments, but we maintain our recommendation. It is encouraged to set up a special fund or a revenue sharing system with a clear revenue sharing formula. Myanmar can learn from the experience of other countries that have already implemented similar funds.

The new regulations should inter alia:

- provide mechanisms that assist Myanmar to sustainably manage its forestry revenue;
- detail the parameters for operating and managing the forestry fund;
- govern the collection and management of receipts associated with the forestry fund; and
- regulate transfers to the State Budget.

Implementation status

Not yet implemented

c) Lack of distinction between Forestry and Non-Forestry Revenues

During the scoping phase we identified some companies making material payments to IRD despite their relatively low volume of production.

We understand that these companies operate in both forestry and non-forestry activities, thus their payments are not entirely related to the extractive sector.

It is therefore not currently possible for IRD to determine how much of each payment relates to forestry activities and how much relates to non-forestry at the time the payment is made.

Recommendation

When making payments to IRD, companies are highly encouraged to segregate forestry from non-forestry payments so that the payments can be allocated to the appropriate tax stream.

It is also highly recommended that IRD seeks to make amendments to its data recording systems to enable this distinction and include the information about the company activity(ies).

IRD Initial Comments (December 2018)

Based on total sale proceeds and receipts from services as well as total income received by the taxpayer within the income year, an assessment for income and commercial taxes is made in accordance with the tax rate defined in the Union Taxation Law. If the taxpayer carries out more than one activity, the tax is chargeable on the total amount generated from all activities that the taxpayer is operating within the income year. The tax chargeable cannot be identified for each activity and therefore it is not possible for IRD to distinguish how much of each payment relates to the extractive sector.

IRD does not currently distinguish between forestry income and other income for individual taxpayers participating in the forestry sector. Income is reported on an aggregate basis and as such there is no practical way of reporting the forestry income from existing records.

It would not be practical to change our processes to collect this information as it would involve the commitment of substantial resources in redesigning tax return forms and IT systems.

The best method would be to collect the data using an industry code and accept that there will be some element of non-forestry income (which could be eliminated by applying a discount, i.e. assume that 5% or 10% of the total income reported is forestry income).

Further IA comment

The elimination of a certain percentage for non-forestry incomes without clear basis will not ensure an exact assessment of forestry revenues. Accordingly, we maintain our recommendation.

IRD Updated comments (February 2020)

Based on total sale proceeds and receipts from service as well as total income received by the taxpayer within the income year, an assessment for income tax and commercial tax is made in accordance with the tax rate imposed in accordance with the Union Taxation Law. If the taxpayer carries out more than one activity, the tax is chargeable on the total amount generated from all activities that the taxpayer operates within the tax year. The tax chargeable cannot be identified for each activity and therefore it is not possible for IRD to distinguish how much of each payment relates to the extractive sector.

IRD does not currently distinguish between forestry income and other income for individual taxpayers participating in the forestry sector. Income is reported on an aggregate basis and as such there is no practical way of reporting the forestry income from existing records.

Nor would it be practical to change our processes to collect this information as it would involve the commitment of substantial resources in redesigning tax return forms and IT systems.

The best method would be to collect the data using an industry code and accept that there will be some element of non-forestry income (which could be eliminated by applying a discount-i.e. assume that 5% or 10 % of the total income reported is forestry income).

Implementation status

No longer applicable

6.2.2 Governance of the Forestry Revenues

a) Need to improve Timber Trade and Traceability

The complexity relating to the transfer of logs from harvest sites to the export site is a challenge for the Myanmar forestry sector. Although a log tracking system is in place, the actual log transport and ownership transfers are complex and involve multiple transactions where the risks for human errors and weak compliance of procedures can take place. Additionally, the current data collection system does not provide enough details of the origin of the wood. The current log tracking and reporting system does not separate timber from sustainably managed natural forests and tree plantations (both Government and private) properly. The system is unable to distinguish between the timber flows and as a result confiscated timber and timber originating from illegal conversion of forest lands could easily be mixed with timber from sustainably managed natural forests.

Recommendation

We therefore recommend, that the efforts towards improved chain-of-custody (CoC), data collection and reporting systems are strengthened. This includes investments in modern log-tracking systems as well as capacity building of relevant FD staff, MTE and Companies.

Over the past decade, several major timber product consumer regions and countries have put into place new regulations aimed at curtailing the import of illegally sourced wood products (e.g. the Lacey Act in the US, EU Timber Regulation (EUTR), the Australian Illegal Logging Prohibition Act). Illegal logging, as defined in these three regulations, is the harvesting of timber in contravention of the laws and regulations of the country of harvest. The main requirements of these regulations can be summarised as follows:

- illegal timber should not be placed on the international market; and
- due diligence is required, including calls for importers to:
 - provide access to information about the origin and legality of the material;
 - conduct risk assessment that timber originates from illegal sources; and
 - mitigate any significant risks.¹

These new regulations have changed the timber markets, providing challenges to timber exporting countries such as Myanmar.²

In order to remain abreast of developments in the international timber markets and to ensure market access for the export industry, we recommend that the Government of Myanmar adopts these new regulations. Some initiatives already exist to ensure compliance with the relevant standards (e.g. the development of Myanmar's Timber Legality Assurance System, MTLAS), but more effort is still required to the practical implementation of the standards (i.e. capacity building and reporting systems).

FD and MTE Initial Comments (December 2018)

Myanmar Timber Legality Assurance System (MTLAS) has been in place in timber extraction and marketing process for FD and MTE. FLEGT Programme has been implemented with the support of FAO and funded by EU and DFID, participating with FD, MTE and private sector.

Log tracking and reporting system will be improved.

MTE admits that it has many issues that have affected its supply chain process. Accordingly, a publication has been released in August 2017 to draw attention of its customers about the new

¹ Tackling Timber Regulations: A Guide for Myanmar, Forest Trends, 2013.

² http://www.flegt.org/news/content/viewltem/swedish-court-rules-myanmar-timber-documentation-inadequate-for-euimporters/15-11-2016/57

National Export Strategy. The main objectives were to improve timber chain-of-custody and its legality. This publication publicly available on: http://www.marineteakwood.com/2017/MTE.pdf.

FD and MTE Updated Comments (March 2020)

The FD and MTE are working in close cooperation with other stakeholders. Several activities were recently undertaken:

- CoC released in 2018 in coordination with the European Union (EU).
- QR Code System was implemented starting from the FY 2018/19 to track teak extracted from natural forests.
- New Form 8 was implemented in 2016 to prevent the inclusion of illegal timber. In fact, any illegal timber seized by the FD should be transferred to MTE for local use only, following the instruction of the Ministry of Natural Resources and Environmental Conservation, dated on 30 November 2016.
- As the export of timber by land was banned in 2017, MTE is currently trying to better implement the Supply Chain process and improve the CoC (i.e. logging and logistics)
- MTE is following Myanmar Timber Legality Assurance System (MTLAS), which guarantees that new timber is officially produced.
- Myanmar is currently engaging in a close negotiation with EU towards concluding the Forest Law Enforcement Governance and Trade Voluntary Partnership Agreements (FLEGT VPA).

Further IA comments

We take note of the updated comments, we upgrade then the implementation status from "Not implemented" to "Partially implemented".

We understand that the Government is actively working towards ensuring that only legally verifiable teak from the country enters the international market. However, in the absence of an airtight system to do that, effectively no Myanmar teak can be brought to the EU because of the high risk of it being illegally sourced. MTE documentation certifying legality is not enough because they are still not considered credible.¹

Implementation status

Partially implemented

https://news.mongabay.com/2019/12/tainted-timber-from-myanmar-widely-used-in-yachts-seized-in-the-netherlands/

b) Regulatory Framework and Law Enforcement

Forest Law

In paper, the current legislation and regulations for harvesting and transportation of forest products seem to form a relatively solid framework for the sustainable utilisation of Myanmar's forest resources. However, in practice it has been acknowledged that the framework governing forest resources appears inadequate to fully ensure legal and sustainable forest management. Therefore, the Forestry Law is currently being revised. It is important to ensure that the new law is in line with international best practices and promotes all aspects of sustainable forest management.

Recommendation

To ensure this, we recommend that the Government of the Union of Myanmar (GOUM) follows an international consultation process in the law's revision which involves international and non-governmental organisations as well as the private sector including EITI MSG Members.

FD Initial Comments (December 2018)

The revision of 1992 Forest Law was scrutinised by the Pyithu Hluttaw (Lower House). Currently the Amyothar Hluttaw (Upper House) is reviewing the Forest Law with the consultation with relevant Government Agencies and Civil Society Organisations.

Law enforcement

Forest Law enforcement in Myanmar is weak. FD is continuously making efforts to improve law enforcement and fight illegal timber trade, but its resources are extremely limited. Although the theoretical framework for sustained yield forest management exists, the policies, laws and rules do not appear to be followed in practice. FD does not have a presence in many areas where illicit timber trafficking occurs (especially along the border with China¹), and there is a general lack of resources to investigate possible crimes. This allows organised crime, as well as low/mid-level players, to continue trafficking timber with minimal fear of prosecution.

Recommendation

We recommend that the Government of Myanmar allocates more resources to FD and focuses on building its institutional capacity to improve forest law compliance. Guidance for this can be found, for example, from the FAO, which has gathered best practices to improve legal compliance in the forestry sector, based on the experiences of countries in Asia, Latin America and Africa, and supports countries in the efforts through the FAO-EU FLEGT Programme.

FD Initial Comments (December 2018)

The new forest law was already submitted to the parliament for approval. The draft version provided for the:

- intensification of penalties for forest offences particularly for illegal logging and trade;
- setting up of a community-based information system for illegal logging; and
- setting up of forest police force at the FD to improve law enforcement.

FD carries out systematically the following forest law enforcement operations:

- 1. special operations along the two major rivers;
- 2. special operations on the adjacent boundaries between the Naypyitaw, Bago and Magawe Divisions;
- 3. special operations on wood smuggling routes to neighbouring countries;

¹ Analysis of the China-Myanmar Timber Trade, Forest Trends, 2014.

- 4. special operations with the cooperation of the armed forces; and
- 5. routine operations.

FD also carries out other forest law enforcement operations in strategic potential area such as border, water way, junction, etc. in cooperation with Police, Military and other line agencies and actions are taken accordingly.

Moreover, FD is initiating the community monitoring and reporting system to get the information for the control of the illegal activities.

Because of these efforts, 51,725 Hoppus tons and 46,153 Hoppus tons of illegal timbers were seized during FY 2014/15 and FY 2015/16 respectively.

On the other hand, Myanmar is involved in the EU-FLEGT VPA process to eradicate the illegal timber and trade to EU, to get the good forest governance and manage the forest sustainably and to export Myanmar legal timber to EU.

Further IA comments (March 2020)

We acknowledge the efforts made by Myanmar over the last couple of years, and especially the adoption of the new Forest Law. However much work needs to be done to strengthen the regulatory framework for the forestry sector. This covers, inter alia, the control of illegal timber, the extraction procedures and the governance for CF and private.

It is highly recommended to establish effective co-ordination mechanisms between all stakeholders involved in the forestry sector and mainly MTE, the FD, GAD, MoALI and the Department of Trade. This will ensure timely and accurate data is generated (e.g. production, sales, exports, etc.) and help enforce law and rules.

Furthermore, we recommend also to revise the Forest Policy (1995) to be in line with the new Forest Law (2018)¹. Even the latter should be updated on a regular basis in order to consider any new development or if a difficulty should arise in its application.

It is encouraged to proceed with any reform process through national and international consultation process to ensure the provision of high-quality regulations in line with Myanmar's context.

Implementation status

Partially implemented

-

¹ Please refer to recommendation 6.1.1 (a) above).

c) Improving Governance of MTE

We understand that MTE must restructure to become a business enterprise. This will avoid conflicts of interests, improve its governance and will lead to better and longer-term regulations in the forestry sector.

Recommendation

We recommend that this restructuring is completed as soon as possible. It is also recommended that MTE publishes regular statistical reports including key financial indicators including revenues collected, profit margins, cash flow from forestry activities, gross investment, as well as transfers to the Government.

MTE Initial Comments (December 2018)

MTE can provide statistical report and it will be available on MTE website (http://www.mte.com.mm/).

With reference to the recommendations on statistics reports including financial indicators, that would be concerned with the policies of the government not only MTE but also other SOEs.

MTE is initiating the plan of reform process.

MTE Updated Comments (March 2020)

MTE operates in compliance with applicable laws and regulations. In order to improve its government, MTE has made the following actions:

- update of the Harvesting Standard Operating Procedures (SOP) in 2019;
- ongoing EU-FLEGT-VPA process for enhancing the forest management and the legality of timber;
- cooperation with the EITI Multi-Stakeholder Group (MSG) and other NGOs;
- implementation of the QR Code System during the FY 2018/19 to track all new timber produced. (including illegal timber);
- compliance with the Reduced Impact Logging (RIL) Guidelines, which has the least environmental impact in the extractive industries; and
- use of open tenders for all timber sales.

Further IA comments (March 2020)

While we acknowledge the efforts made so far by MTE, we recommend a set up an ad hoc committee in charge to monitor changes in its governance. For instance, MTE may consider assigning timber sales to a single department.

Furthermore, MTE should consider the new requirements set in the 2019 EITI Standard and applicable to SOEs. For instance, MTE is expected to publicly disclose their audited financial statements or main financial items (i.e. balance sheet, cash flows) (EITI Requirement 2.6.b).

Implementation status

Partially implemented

6.2.3 EITI Implementation

a) Completeness of the data reported on License Register

The EITI Standard requires implementing countries to maintain publicly available registers or cadastral systems including comprehensive information regarding each of the licenses relating to companies selected in the EITI Report (EITI Requirement 2.3-b).

This register should include the following information:

- i. license holder(s);
- ii. coordinates of the license area;
- iii. date of application, date of award and duration of the license; and
- iv. in the case of production licenses, the commodity being produced.

We note that license registers do not include all information about application dates, award dates, duration and coordinates of the licensed areas.

Recommendation

We recommend that MTE and FD systematically update these data in the register and that the register is made accessible to the public via their websites.

MTE Initial Comments (December 2018)

MTE has contracts for timber extraction and timber transportation. The data can be available on MTE website covering state/region wise, reserved forests, compartment, application date, grated date and expiry date.

MTE has already provided an example of contract. MTE does not have any information on the coordinates.

MTE Updated Comments (March 2020)

MTE has announced that it has ceased hiring of sub-contractors for the logging staring from 2016-2017. When using service providers, MTE collects the following information:

- license holdings; Borrowed Users
- Area Map Index
- · time allowed for the operation
- type of work permitted

The above information are published on its new website. http://www.mte.com.mm/

Implementation status

No longer applicable

b) Award of contracts

The information we received from MTE on the licensing process for timber does not disclose clearly the technical and financial criteria used to evaluate the license application.

Even though MTE follows an internal instruction for selecting sub-contractors for timber extraction, we note that this instruction has not been updated for approximately 60 years.

Permits have been awarded to sub-contractors based mainly on their production capacities and experience without clear technical and financial criteria.

Although, MTE no longer uses sub-contractors for timber extraction, it nevertheless uses external providers for equipment, elephants and transportation.

Recommendation

We recommend that these contracts are awarded following open and competitive processes. The evaluation of the bidders should be based on clear technical and financial criteria. MTE must disclose the identity of all the candidates and should investigate and record the beneficial owners of the licenses.

We also recommend that these contracts are made publicly available given that there is no legislation that prevents their publication.

MTE Initial Comments (December 2018)

MTE must hire the required resources from outside as the capacity of timber extraction is not enough.

When hiring sub-contractors, MTE has been preforming in line with the background of the contractors and other restrictions, and in accordance with the departmental directives and rules and regulations. Technical criteria, candidate's requirements, facilities and experiences, work efficiency are also considered.

There is no similarity with the selection of sub-contractors for other works in the selection of sub-contractors for timber extraction. As the work is done on the basis of the land topography which is annually not similar, permits are awarded to those (i) who are experienced, (ii) who are not black list persons, (iii) who are not violating the forest law and (iv) who are performing their works stage by stage in their relevant areas.

Consequently, sub-contractors are not selected only based on volume of capital, number of elephants and number of heavy machineries.

Money and extracted timber may be lost and/or timber cannot be timely extracted if permits are awarded otherwise.

For example, Tin Win Tun Company has 40 years of experience on timber extraction. For several years, there have been elephant owners, buffalo owners and sub-contractors. The names of these persons were even stated in the Extraction Manual for the staff of the Extraction Department.

The appraisal of sub-contractors and the award of contracts are then performed regardless the existence of a legal elephant grant issued by the FD and heavy machineries which comply with the required standards.

Furthermore, the Departmental Instruction (DI) N°39 states clearly that there are two types of sub-contractors for timber extraction that can operate with the extraction department.

Those types are listed as follows:

- First class: It includes those who have worked for seven years with this department; and
- Second class: It includes others who have not yet worked for seven years with this department.

By differentiating the two classes, it is not assumed that the selection will be based on the length of experience only. It is also prescribed that other facts should be considered such as competence, integrity, satisfactory performing of the works given annually and repayment of debt.

Implementation status

No longer applicable

c) Lack of Reporting System for Employment data

The EITI Standard stipulates that implementing countries must disclose information about employment in the forestry sector in absolute terms and as a percentage of the total employment (EITI Requirement 6.3 (e)).

We note that neither FD nor MTE has a system providing data on the direct impact of employment in the forestry sector. Thus, employment data collected and stated in this Report is partial and does not reflect the comprehensive forestry sector contribution to the country's total workforce.

Recommendation

In order to improve the accuracy and accessibility of contextual information, we recommend that FD and MTE periodically (at least annually) update their system with data on employment in the forestry sector.

MTE Initial Comments (December 2018)

A reporting system for employment data in the forestry sector will be set up at FD and MTE.

For the current report, companies have reported their employment data. This represents approximately 80%.

FD Updated Comments (March 2020)

According to the information from MEITI-NCS Office, although the FD gives the employment data for forest conservation activities, the data for the extraction activities is still required. MTE will send the employment data for the extraction and State and Regional Government is supervising the revenue of NTFP of Forest Department and collecting the tax according to the 2018 Constitution Law. On the other hand, there is no tender system for extraction and the local community performed individually and paid the tax to Forest Guard Office. So, it is difficult to provide employment data from Forest Department.

MTE Updated Comments (March 2020)

MTE has provided the employment data and daily labour records for permanent staff. The information that was lacking was for seasonal staff.

Implementation status

Partially implemented

d) Lack of reporting at project level

In accordance with EITI Requirement 4.7, reporting at project level is required in certain circumstances.

The MEITI Report does not contain this level of disaggregation because Government Agencies, MTE and companies do not allocate revenue streams between projects.

Recommendation

We recommend that Government Agencies, MTE as well as companies assess how to disaggregate revenue streams between projects wherever possible, in order to report these revenue streams at project level.

MTE Initial Comments (December 2018)

MTE has a system covering 64 financial accounts for production and financial data for each state/region and industry. These data were already provided to the IA.

MTE Updated Comments (March 2020)

MTE performs the timber production on annual plan and report the progress of operation on monthly, quarterly and bi-annual basis.

It prepares also a quarterly report for management unit level while the regional extraction agency are preparing a separate regional annual report.

Implementation status

Implemented

e) Lack of EITI Reporting Regulations

EITI has been adopted by Presidential Decree n°99/2012 of December 2012 in Myanmar, which formally states the Government's intention and commitment to implement EITI.

However, we understand that the EITI reporting obligations are not covered by any existing law in the country aimed at organising the process of collection. This can lead to delays in submitting EITI RTs by some companies and the lack of contextual information covering the forestry sector in Myanmar.

Recommendation

We recommend the strengthening of the legal framework for EITI in Myanmar, by enacting an EITI act that can be harmonised with existing legislations. The EITI act can include provisions relating to:

- reporting obligations for companies and Government Agencies, while specifying the level of disaggregation of the data to be submitted; and
- a time schedule for updating and publishing RTs and instructions as well as the selection of the reporting entities to be included within the scope and submission of declarations and completion of the reconciliation exercise.

NCS Initial Comments (December 2018)

The MEITI Work Plan includes the following two activities:

- · Research to recommend legal options to EITI institutionalisation; and
- Developing a draft EITI Law or amendments to Sectoral Laws.

The 11th MSG meeting held on 14 and 15 February 2018 decided to conduct a review of the existing policies and legislation to explore formulation of EITI policy and legislation. The draft TOR for this project was prepared and discussed at the 12th MSG meeting held on 16 March 2018 and sub-committee meetings. There are more than 30 policies and legislations related to Extractive Industries. The reviewing of existing policies and legislation will be organised in last quarter of 2018.

The amendment for existing laws as well as promulgation of new law is being undertaken at the Parliament. Recently amendment for Environmental Conservation Law was initiated at the Phyithu Hluttaw (Lower House). The developing a draft EITI Law or amendments to Sectoral Laws will be undertaken after reviewing the existing policies and legislation.

In addition, the Cabinet of the Government of the Union of Myanmar issued a notification dated on 29 June 2018 to support the implementation of MEITI process.

It states that "MEITI is a process that supports the country economic policy to raise financial resources with strong and transparent public financial management system. Furthermore, respective ministries, State and Regional Governments, private sectors and civil society organisations were being urged to participate deeply in MEITI process as a mainstreaming because MEITI is implementing practical, beneficial and sustainable forwarding reform actions for the country and public.

Therefore, respective Union Ministries, State and Regional Governments, union level government organisations were being urged to cooperate with MEITI Leading Committee, Working Committee, MEITI Multi-stakeholder Group and National Coordination Secretariat office in order to implement MEITI process and activities for sustainable development of Myanmar."

FD Updated Comment (March 2020)

We will be able to implement this recommendation once the EITI Law is enacted.

Implementation status

Not yet implemented

7. ANNEXES

Annex 1: Production of Minor Forest Products (2008/09 to 2016/17)¹

N°	Description	Unit	2008/09	2009/10	2010/11	2011/12	2012/13	2013/14	2014/15	2015/16	2016/17
1	Firewood	(000) Cubic Ton	22,542	23,166	20,683	22,466	22,747	23,020	23,320	20,911	21,001
2	Charcoal	(000) Cubic Ton	266	210	212	201	216	229	231	233	180
3	Bamboo	(000)No.	1,279,727	1,303,078	1,346,156	1,264,282	1282873 r	1,291,093	1,308,804	1,213,301	1,164,285
4	Rattan	(000)No.	42,831	39,111	38,506	35715 r	40327 r	37,690	40,944	35,769	31,697
5	Teak and Hardwood post	No.	71,443	63,087	131,031	-	-	-	-	-	-
6	Teak and Hardwood pole	No.	204,057	104,405	105,210	-	-	-	-	-	-
7	Cutch	(000) Viss	331	330	406	403	365	336	172	153	179
8	Indwe-Pwenyet	(000) Viss	297	261	223	249	221	230	258	260	198
9	Kanyin Resin	Viss	650	650	663 r	650	650	660	665	675	470
10	Turpentine	(000) Viss	31	40	45	2	1	0	13	1	2
11	Dani-Thetkye	(000) Byit	1,016,005	1,040,231	1,064,007	1,002,820	1,003,902	1,022,295	1,037,315	932,263	920,010
12	Honey	(000) Viss	38	41	43	47	49	50	51	51	47
13	Bees-Wax	Viss	1,036	1,025	1,120	1,102	1,101	1,128	1,147	1,193	2,646
14	Bat's Guano	(000) Viss	434	379	350	376	360	366	337	379	240
15	Orchids	(000)No.	23	203	24	81 r	20	15	22	20	-
16	Edible Bird's Nest	Viss	1,088	1,104	1,376	1,517	1,622	1,702	1,550	1,512	1,365
17	Lac	(000) Viss	83	60	116	108	102	80	81	66	41
18	Barks	(000) Viss	-	-	1,417	1,517	1,362	1,300	1,298	1,227	925
19	Thanatkha	(000) Viss	-	-	283	283	283	284	270	249	163
20	Jute	(000) Viss	-	-	83	73	61	73	81	77	30
21	Bastard Sandal Wood	(000) Viss	-	-	5	5	4	7	4	8	2
22	Cardanon	(000) Viss	-	-	498	1,315	1,118	1,069	1,016	58	85
23	Serpent Wood	(000) Viss	-	-	32	37	27	31	31	31	27
24	Lacquer	(000) Viss	-	-	31	34	31	31	32	33	31

¹ Myanmar Agricultural Statistics (2008/09 - 2017/18), pp 156-157.

Annex 2: Breakdown of Exports by Product and Destination $(2016/17)^1$

Breakdown of teak ²

N° C	Company Name	Volume in CBT
1 A	Ayanmar Rice Trading Co., Ltd	3,418.90
2 (Green Hardwood Enterprise Ltd;	3,417.91
3 P	Pacific Timber Enterprise	2,556.79
4 (Concorde Industries Ltd	2,263.85
5 T	Tharaphu Décor Co., Ltd	2,162.01
6 N	National Wood	1,944.70
7 S	SK Wood	1,581.83
8 1	Nyanmar Teak Wood Industries Co., Ltd	1,138.76
9 k	K.K.N Enterprise Co., Ltd	785.95
10 A	Asia Win Manufacturing	745.24
11 N	North Wood Industry Ltd	732.42
12 V	Vin & Win Co., Ltd	729.44
13 T	Thein Than Htun Manufacturing Co., Ltd	718.60
14 K	(MI Co.,Ltd	679.02
15 T	Fropical Wood Co., Ltd	600.47
16 C	Great Timber World Co.,Ltd	590.65
17 Y	angon Touch Wood Co., Ltd	558.54
18 H	Htet Myat Hlaing International Co;ltd	537.48
19 A	Maha Nadi Maritimes Services Co;ltd	526.02
20 P	Praise International Mining Co;ltd	504.10
21 A	Myat Noe Thu Co.,ltd	498.03
22 S	an May Trading Co., Ltd	426.93
23 L	Jnited Wood Industry Co., Ltd	420.05
24 N	A.G.P Trading Co., Ltd	409.63
25 A	Myanmar Technologies Industry Co., Ltd	404.43
26 V	Vin Enterprise Ltd	381.65
27 F	Royal River Trading Co.,Ltd	355.01
28 (Golden Pollen	316.39
29 F	Fudak Enterprise Co., Ltd	306.97
30 N	AC Coy Trading Co.,Ltd	277.13
31 T	Γhan Lwin Co.,Ltd	263.74
32 E	Ba Oh Family Manufacturing Co., Ltd	251.66
33 T	Fin Win Tun Co;ltd	251.26
34 A	Noe Htet Myint Moh	243.88
35 S	aung Hnin Cherry	240.13
36 A	Mogok Pride Trading Co., Ltd	228.56
37 Z	Zambu Yadana Co., Ltd	208.69
38 E	Diamond Mercury Wood Product Ltd	207.74

 $^{^{\}rm 1}$ Source: FD. $^{\rm 2}$ Details by value and destination are missing.

N°	Company Name	Volume in CBT
40	Nagani Group Co., ltd	174.19
41	Toe Tet Dana Co;ltd	163.10
42	Nature Timber Trading Co., Ltd	155.29
43	Hein Soe Co., Ltd	128.67
44	Hanuman International Trading	125.24
45	Win Marlar Aung Trading Co., Ltd	121.51
46	Oak Thar Kyaw Co., ltd	120.80
47	Moe Han Oo Trading Co;ltd	117.97
48	Green Laurel Pharmaceutical Trading Co;ltd	114.88
49	Nway Moe Saung	113.40
50	Jewellery Teak Timber Co.,Ltd	105.51
51	Kanbawza Thitsar Hlaing Co., Ltd	95.91
52	Sai Khan Naw Mining Co.,Ltd	90.34
53	Smart Export & Import Co., Ltd	89.84
54	Central Luck Co.,Ltd	86.47
55	Green Mast Trading Co., Ltd	85.61
56	Power Wing Co.,Ltd	85.31
57	Triangle Power Trading	78.75
58	Myanmar Tokiwa	77.54
59	Taw Win Thu Co.,Ltd	76.44
60	Khaing Su Thu Co;ltd	70.61
61	Pro Myanmar	70.50
62	Shwe Zalat Co., Ltd	69.74
63	U Maung Sein Family Co;ltd	62.96
64	Myitmakha International Co., Ltd	61.84
65	Lin Win Co., Ltd	60.75
66	Zabu Hlwan	57.64
67	N.W.S Co., Ltd	54.15
68	Lay Pyay Hnyin Trading Co.,Ltd	53.96
69	Myanmar 81 Co., Ltd	53.66
70	Aspen International Co.,Ltd	53.34
71	New Brother ltd	51.80
72	Myanmar May Kaung Wood Based Industry Co., Ltd	
73	Sheng Xing Da	45.68
74	Kaung Myint Mo Trading Co.,Ltd	39.95
75	Asia Wood Co., Ltd	39.49
76	Da Fong Co.,Ltd	38.99
77	Labh Phyo Thit Co;ltd	36.12
78	Golden One Star Co.,Ltd	34.16
79	Green Art La Min Aye International Co.,Ltd	29.65
80	Unilite Industrial & General Service Co., Ltd	28.85
82	Banner Wood Based Co;ltd	28.14 27.25
83	Jayson International Co.,Ltd	26.75
84	Sinma Furnishing	26.20
85	Phyo Teak International Co., Ltd	25.08
86	New Wave Wood Based Manufacturing Co., Ltd	25.07
00	manufacturing co., Eta	23.07

N°	Company Name	Volume in CBT
87	Kaung Kabar Kyaw Construction Co.,Ltd	17.69
88	Chin Su	17.69
89	YN Wood Co.,Ltd	15.30
90	Yadi Shinn Thant Co., Ltd	15.28
91	Global Geo Industry	15.02
92	Nan Hteik Khaung Co.,Ltd	13.22
93	Family Win	12.58
94	Shwe Wood Industries Co., Ltd	10.48
95	KK Myanmar Co.,Ltd	10.00
96	Ma Naw Phyu Co;ltd	9.97
97	Wood Deiwi Co.,Ltd	9.81
98	Chit Po Co.,Ltd	9.27
99	Myat Kyaw Kyaw Co., Ltd	6.96
100	United Eastern Commerce ltd	6.35
101	Zin Yu Cho	4.53
102	Opal International Co.,Ltd	3.24
	Total	35,668.04

Breakdown of other wood

N°	Company Name	Volume in CBT
1	Win & Win Co., Ltd	14,410.59
2	Centuryply Myanmar Private Ltd	14,264.66
3	Fine Ply Myanmar Private Ltd	12,841.36
4	Greenply Industries Myanmar PVT Ltd	10,663.27
5	Austinply Myanmar PVT Ltd	8,387.97
6	MAK	7,786.77
7	Global Woodcrafts Co., Ltd	6,857.06
8	Myanmar Rice Trading Co., Ltd	6,477.12
9	Myat Noe Thu Co.,Ltd	5,923.15
10	Chin Su	5,786.78
11	North Wood Industry Ltd	4,920.38
12	Win Shwe Sin Co., Ltd	4,445.30
13	Nature Timber Trading Co., Ltd	4,302.93
14	Myanmar Veneer & Plywood Private Ltd	4,174.95
15	Ruby Lion Manufacturing Co., Ltd	3,820.02
16	Bamaw Veneer	3,282.66
17	Lotus Wood Industries Ltd	3,240.59
18	MC Coy Trading Co., Ltd	3,199.87
19	Green Hardwood Enterprise Ltd;	3,177.13
20	Myanmar Evergreen Gurjan Wood Co., Ltd	2,969.75
21	Wartayar Veneer Industries	2,952.30
22	Prime Pacific Co., Ltd	2,921.38
23	Golden Pollen	2,458.34
24	Wood Land Co., Ltd	2,392.35
25	Kaung Myat Co., Ltd	2,347.88
26	Bamaw Veneer and Timber Products Co., Ltd	1,967.70
27	Veneer International Myanmar Co., Ltd	1,575.16
28	Myanmar May Kaung Wood Based Industry Co., Ltd	1,547.01
29	Prime Veneers Co., Ltd	1,494.59
30	Golden Veneer Co., Ltd	1,362.80
31	Myanmar Beans & Timber Trading Co., Ltd	1,317.10
32	Jewellery Lucky Production Co., Ltd	1,123.26
33	Boin Ma Wadi Co., Ltd	1,021.87
34	Zabu Hlwan	972.75
35	Puri Timber Co., Ltd	962.30
36	Myanmar Korea Timber	960.19
37	Bhagwati Veneer PVT Ltd	890.57
38	Nova Lifestyle Holdings Co., Ltd	887.23
39	Hlaing Myinttar Co., Ltd	864.65
40	Golden Myanmar Forwards Forest Products Co., Ltd	
41	Myeik Plywood Co., Ltd	703.79
42	New Brother Ltd	569.36
43	CO2 Solutions Co; Ltd	463.21
44	Innocent Cherry Co., Ltd	416.12
45	Gurjan Veneer Ltd	384.89

N°	Company Name	Volume in CBT
46	Brahma Bhummi Co.,Ltd	353.28
47	Concorde Industries Ltd	346.31
48	U Maung Sein Family Co;ltd	298.28
49	Pacific Timber Enterprise	188.32
50	Moe Htet Myint Moh	161.83
51	Myanmar Teak Wood Industries Co., Ltd	160.67
52	Sinma Furnishing	146.95
53	Htet Myat Hlaing International Co;ltd	142.48
54	Unilite Industrial & General Service Co., Ltd	130.84
55	New Wave Wood Based Manufacturing Co., Ltd	126.06
56	Kanbawza Thitsar Hlaing Co., Ltd	125.07
57	Win Marlar Aung Trading Co., Ltd	103.92
58	Famous Excellence Co.,Ltd	96.35
59	SCK Co.,Ltd	92.45
60	Great Timber World Co.,Ltd	85.62
61	Asia Win Manufacturing	60.42
62	Pro Myanmar	59.80
63	Nan Hteik Khaung Co.,Ltd	57.22
64	Oak Thar Kyaw Co., ltd	56.05
65	Pyi Phyo Tun International	43.17
66	Myanmar Technologies Industry Co., Ltd	40.57
67	Myat Mekin Co;ltd	39.25
68	Win Enterprise Ltd	33.57
69	Shwe Zalat Co., Ltd	31.25
70	Hein Soe Co., Ltd	25.82
71	New Wave Co., Ltd	22.65
72	Beautiful Wood Industry Co:ltd	21.34
73	Shwe Wood Industries Co., Ltd	13.51
74	Green Art	12.90
75	Aspen International Co.,Ltd	9.93
76	National Wood	8.89
77	United Wood Industry Co., Ltd	5.13
78	Shwe Kye Co., Ltd	4.44
	Total	167,450.78

Details of exports of other wood by destination

N°	Country	FY 2016/17								
N	Country	Volume in CBT	Value US\$	Value %						
1	India	158,045.06	115,028,693.02	94.09%						
2	China	2,463.53	1,728,381.89	1.41%						
3	Malaysia	1,107.43	984,790.69	0.81%						
4	Thailand	946.73	791,243.83	0.65%						
5	Singapore	849.26	779,732.13	0.64%						
6	Bangladesh	1,008.72	761,286.05	0.62%						
7	Hong Kong	887.54	538,192.18	0.44%						
8	Korea	802.20	496,329.20	0.41%						
9	Nepal	488.50	387,291.41	0.32%						
10	Japan	421.62	300,610.50	0.25%						
11	New Zealand	247.14	270,736.00	0.22%						
12	Sri Lanka	70.33	81,746.24	0.07%						
13	Pakistan	77.99	60,731.90	0.05%						
14	UAE	19.46	15,153.31	0.01%						
15	Germany	7.36	11,454.00	0.01%						
16	Taiwan	2.77	5,872.50	-%						
17	Belgium	4.61	5,432.17	-%						
18	France	0.52	512.87	-%						
19	Netherland	-	-	-%						
20	Denmark	-	-	-%						
21	USA	-	-	-%						
	Total	167,450.78	122,248,189.90	100%						

Annex 3: Employment Data

		Domestic e	mployee	es	Foreign employees		All				
Companies	Perm	anent	Non-pe	ermanent	Permanent		All				
	Male	Female	Male	Female	Male	Female	Male	%	Female	%	Total
	1	2	3	4	5	6	7= (1+3+5)		8 = (2+4+6)		<i>7</i> +8
Chin Su Myanmar Co., Ltd	105	31	89	163	5	1	199	51%	195	49%	394
Concorde Industries Ltd	134	84	0	0	4	0	138	62%	84	38%	222
FPJVC	155	95	0	0	0	0	155	62%	95	38%	250
Global Star Co.,Ltd	31	6	0	0	0	0	31	84%	6	16%	37
Global Woodcraft Industries Ltd	48	10	62	231	35	0	145	38%	241	62%	386
Golden Flower Co., Ltd	89	37	0	0	0	0	89	71%	37	29%	126
Htoo Trading Co., Ltd	124	62	0	0	0	0	124	67%	62	33%	186
Khaing Su Thu Industrial Co.,Ltd	10	0	0	0	0	0	10	100%	0	0%	10
K K N Enterprise Co., LTD	60	43	0	0	0	0	60	58%	43	42%	103
Lucre Wood Co., Ltd	40	5	80	0	0	0	120	96%	5	4%	125
Ma Naw Phyu Co., Ltd	23	14	0	0	0	0	23	62%	14	38%	37
MGP Trading Co., Ltd	1	1	40	10	0	0	41	79 %	11	21%	52
Myanmar Korea Timber International Ltd	286	242	0	0	4	0	290	55%	242	45%	532
Myanmar Peltier Bois Company Limited	7	3	1	0	1	0	9	75%	3	25%	12
Myanmar Rice Trading Co., Ltd (MRT)	25	2	0	0	0	0	25	93%	2	7 %	27
Myanmar SLP Wood Co., Ltd	0	0	3	0	0	0	3	100%	0	0%	3
Myat Noe Thu Co., Ltd	228	230	0	0	0	0	228	50%	230	50%	458
Myat Zaw & Young Brother Co.,Ltd	30	15	3	4	0	0	33	63%	19	37%	52
Nature Timber Trading Co.,Ltd	116	55	482	688	0	0	598	45%	743	55%	1,341
Northwood Industries Ltd	20	8	6	5	0	0	26	67%	13	33%	39
San May Trading Co.,Ltd	28	9	38	33	0	0	66	61%	42	39%	108
Tin Myint Yee Trading Co.,Ltd	7	3	279	21	0	0	286	92%	24	8%	310
Tin Win Tun International Co., Ltd	79	17	0	0	0	0	79	82%	17	18%	96
Tin Win Tun Production Co., Ltd	89	12	94	178	0	0	183	49%	190	51%	373

149

Companies		Domestic employees				nployees	All				
		Permanent		rmanent	Permanent				All		
		Female	Male	Female	Male	Female	Male	%	Female	%	Total
	1	2	3	4	5	6	7= (1+3+5)		8 = (2+4+6)		<i>7</i> +8
Win Enterprise Ltd	54	15	0	0	0	0	54	78%	15	22%	69
Htoo International Industry Group Co., Ltd	223	50	0	0	0	0	223	82%	50	18%	273
Total companies (I)	2,012	1,049	1,177	1,333	49	1	3,238	58%	2,383	42%	5,621
FD (II) ¹	8,172		915		0	0	9,087	100%	0	0%	9,087
MTE (III)	12,802	3,811	2,424	473	0	0	15,226	78%	4,284	22%	19,510
Total (I+II+III)	22,986	4,860	4,516	1,806	49	1	27,551	81%	6,667	19%	34,218

Source: EITI Data.

¹ FD data were not disaggregated by gender.

Annex 4: Detail of Production (FY 2016/17)

Hoppus Ton

Name of extraction company or Agency	Region / State	Compartment	Hardwood	Teak
Loikaw Agency	Kayah		489	730
Htee Pwint Kan Co.ltd		Thanlwin East(2) UCF 480/483/484	292	
MRT Co. Ltd		Thanlwin East (2)		474
Maythuhtike Co.ltd		Khaemaphyu UCF/Thanlwin East(2) UCF 357/358	197	
		Maesae UCF(19)/Shartaw UCF (30)/Hparsaung UCF(16)		58
Nay Won Myat Co.ltd		Shartaw UCF(30)/Bawlakhae UCF		198
Mawlaik (west) Agency	Sagaing		750	517
Pacific(PTE) Co.ltd		Mawku Reserve Forest (112/115A/115B/110/113)	750	
		Mawku Reserve (110/112/113/115)		517
Dawei Agency	Tanintaryi		704	
Yadanar Moe Pyae Tun Co.ltd		Myittar / wa khone UCF / Htantalone UCF	409	
AD/AE		Htantalone UCF /NharLaBoe Reserve Forest 21/48	295	
Myeik Agency	Tanintaryi		7,175	
Shwesin Nan Htet Co.ltd		Parchan Reserve Forest	341	
Pyae Phyo Tun Co.ltd		Thakyat Reserve Forest	3,772	
Kaung Myat Co.ltd		TheinKhun Feserve Forest 394/397/398	783	
Yadanar Moe Pyae Tun Co.ltd		Laynyar UCF A	1,185	
Myat Noe Thu Co.ltd		Laynyar UCF A	678	
Ever Green Co.ltd		Kanmawkyun	416	
Gangaw Agency	Magway		300	
Pacific Co.ltd		Launghtaung Reserve Forest (6/20)	300	
Pyinoolwin Agency	Mandalay		169	
NTT Co.ltd		Nyaungkine UCF Dawaie Chaung/Khapaung Chaung	169	
Total			9,587	1,247

Source: MTE.

Annex 5: Stock balance of Teak and Hardwood (FY 2016/17)

													H	oppus Ton
			Received from Extraction		Received				used					
Product / Department	Opening Balance	Production	TaHaYa (production)	BaBaYa / Saw Mill (Export)	TaKhaKha (WBI)	from Others	BaBaYa (Export)	BaDaYa / Saw Mill (Local)	Showroom / Others	TaKhaKha (WBI)	Transfer to others	Saw Mill	Sell	Closing Balance
Teak														
Extraction	100,591	1,247				36,437	43,322	6,285		3,059	27,500			58,109
Export Marketing & Milling	32,944		45,454	290	1,421			1,336	133	1,700		7,690	35,782	33,468
Local Marketing & Milling	3,770		21,399	987				114				1,575	22,963	1,504
Wood Based Industry (WBI)	3,990		3,059	1,406								1,884		6,571
Total	141,295	1,247	69,912	2,683	1,421	36,437	43,322	7,735	133	4,759	27,500	11,149	58,745	99,652
Hardwood														
Extraction	696,020	9,587				365,421	218,491	208,782		19,776	387,016			236,817
Export Marketing & Milling	97,248		215,536		21,758			7,588	127			318	246,608	79,901
Local Marketing & Milling	44,830		288,334	7,588				1,092				26,326	278,022	35,312
Wood Based Industry (WBI)	6,750		19,776	346								13,296	2,474	11,102
Total	844,848	9,587	523,646	7,934	21,758	365,421	218,491	217,462	127	19,776	387,016	39,940	527,104	363,132

Annex 6: Breakdown of Timber Sales (FY 2016/17)

Sales in USD (For Export)

	Name of Buying company	Volumes sold	Revenues r	eceived (USD)
N°	Product type	Total Unit		Total receipts
	Teak Log			
1	PACIFIC TIMBER	4,005 H.Ton	1,656	6,630,739
2	FJV	2,827 H.Ton	2,016	5,698,951
3	CHAMPACA / Wa "4"	6,059 H.Ton	798	4,834,697
4	MA NAW PHYU	1,999 H.Ton	1,843	3,682,478
5	SK WOOD	1,724 H.Ton	1,668	2,875,457
6	MRT	2,598 H.Ton	1,095	2,845,956
7	KAYAH HTAR NI	2,787 H.Ton	763	2,126,624
8	CONCORDE	1,481 H.Ton	1,330	1,969,363
9	THARAPHU DÉCOR	1,064 H.Ton	1,144	1,216,525
10	TIN WIN TUN	765 H.Ton	1,840	1,408,341
11	MT WOOD	1,517 H.Ton	917	1,390,974
12	NORTH WOOD	703 H.Ton	1,511	1,061,831
13	NATIONAL WOOD	616 H.Ton	1,459	898,761
14	MYAT NOE THU	513 H.Ton	1,500	769,557
15	GREEN HARDWOOD	888 H.Ton	849	754,243
16	BA OH	360 H.Ton	1,961	706,180
17	GOLDEN POLLEN	585 H.Ton	1,029	602,069
18	Mc COY	430 H.Ton	1,279	549,804
19	WIN MARLAR AUNG	332 H.Ton	1,377	457,378
20	WIN ENTERPRISE	169 H.Ton	2,622	442,279
21	ASIA WOOD	196 H.Ton	2,138	418,529
22	MOGOK PRIDE	328 H.Ton	1,244	408,254
23	AH SHAE THAN LWIN	448 H.Ton	910	407,542
24	KMI	198 H.Ton	1,748	345,460
25	YN WOOD	205 H.Ton	1,543	316,473
26	SAN MAY	239 H.Ton	1,242	297,049
27	MYANMAR BEANS	175 H.Ton	1,655	290,012
28	KAUNG MYINT MO TDG;	89 H.Ton	3,210	285,775
29	TOE TET DANA	383 H.Ton	735	281,673
30	MYAT KYAW KYAW	88 H.Ton	3,109	272,676
31	MGP TDG;	202 H.Ton	1,255	253,549
32	MYANMAR GOLDEN GREEN	128 H.Ton	1,890	242,259
33	MYIT MAKHA	112 H.Ton	1,815	203,543
34	THAN LWIN UNITY	272 H.Ton	735	200,149
35	YADI SHINN THANT	63 H.Ton	2,493	156,180
36	OAK THAR KYAW	63 H.Ton	2,442	154,159
37	CHIT PO	197 H.Ton	769	151,702
38	PHYO TEAK	39 H.Ton	3,477	134,609
39	MTI	43 H.Ton	3,078	131,891
40	MYANMAR MAY KAUNG	73 H.Ton	1,691	123,605
41	KKN	49 H.Ton	2,358	116,278
42	ZAMBU YADANA	52 H.Ton	2,117	110,970
43	HANUMAN INT'L	32 H.Ton	3,399	108,768
44	U SAW KA PAW SAY	60 H.Ton	1,709	103,078
45	UNITED WOOD	71 H.Ton	1,305	93,219
46	JEWELLERY TEAK TIMBER	24 H.Ton	3,737	90,069
47	ZABU HLWAN	50 H.Ton	1,250	63,075

	Name of Buying company	Volume	s sold	Revenues i	eceived (USD)
N°	Product type	Total	Unit		Total receipts
48	WIN & WIN		H.Ton	1,730	58,737
49	PRAISE INT'L	38	H.Ton	1,358	51,145
50	CENTRAL LUCK	18	H.Ton	2,509	44,831
51	GREAT WALL FOOD STUFF IND;	49	H.Ton	891	43,403
	Sub Total I (Teak Log)	35,440			46,880,868
	Hardwood Log	,			, ,
52	CENTURY PLY MYANMAR	19,749	H.Ton	550	10,861,849
53	MRT	13,491	H.Ton	789	10,637,955
54	FINE PLY	18,096	H.Ton	573	10,363,962
55	AUSTIN PLY	12,537	H.Ton	585	7,332,038
56	MAK(MYANMAR)	12,943	H.Ton	555	7,188,891
57	GLOBAL WOODCRAFT	10,580	H.Ton	442	4,676,486
58	BAMAW VENEER		H.Ton	572	4,236,575
59	GREEN PLY		H.Ton	490	3,511,925
60	MYAT NOE THU		H.Ton	562	3,415,902
61	WIN SHWE SIN		H.Ton	567	3,009,383
62	MKTI		H.Ton	322	2,665,137
63	NTC		H.Ton	659	2,500,438
64	WARTAYAR VENEER		H.Ton	581	2,417,489
65	Mc COY		H.Ton	500	2,329,487
66	MT WOOD		H.Ton	343	2,200,228
67	RUBY LION		H.Ton	433	2,084,485
68	LOTUS WOOD		H.Ton	508	2,004,977
69	PRIME PACIFIC		H.Ton	508	1,868,427
70	WOOD LAND	3,911	H.Ton	476	1,862,309
71	PYI PHYO TUN	4,225	H.Ton	408	1,725,088
72	GREEN HARDWOOD	3,090	H.Ton	550	1,700,719
73	ZABU HLWAN	3,690	H.Ton	444	1,636,838
74	PRIME VENEER	3,503	H.Ton	456	1,597,058
75	MYANMAR VENEER & PLYWOOD	2,770	H.Ton	503	1,393,827
76	MOMENTUM	2,630	H.Ton	485	1,276,748
77	CHAN MYA SHWE YEE	5,127	H.Ton	247	1,264,565
78	CONCORDE	2,922	H.Ton	424	1,237,660
79	SAW TDG;	3,644	H.Ton	323	1,177,235
80	GOLDEN NOBEL	2,610	H.Ton	423	1,103,979
81	NORTH WOOD	2,104	H.Ton	511	1,074,559
82	WIN & WIN	1,879	H.Ton	569	1,069,476
83	YATI TUN	521	H.Ton	2,003	1,043,800
84	THAI SAWAT	3,864	H.Ton	263	1,018,144
85	MYANMAR EVERGREEN GURJAN WOOD	1,623	H.Ton	577	936,437
86	BHAGWATI VENEER	1,882	H.Ton	480	903,602
87	KAUNG MYAT	2,248	H.Ton	400	899,336
88	GOLDEN VENEER	1,720	H.Ton	498	855,997
89	G COS	1,511		550	831,878
90	MOE HTET MYINT MOH		H.Ton	575	803,590
91	HTET AYE YAR		H.Ton	1,950	737,989
92	GOLDEN POLLEN		H.Ton	511	731,420
93	HORIZON STAR		H.Ton	462	691,597
94	ROYAL KYI KYI		H.Ton	256	664,597
95	THEIN THAN HTUN		H.Ton	265	605,000
96	SHWE WOOD		H.Ton	590	590,973
97	VENEER INT'L MYANMAR	1,418	H.Ton	415	587,888

	Name of Buying company	Volumes	sold	Revenues r	eceived (USD)
N°	Product type	Total	Unit		Total receipts
98	TPSW	2,613	H.Ton	224	584,396
99	GREAT POLE STAR	1,095	H.Ton	518	567,472
100	CENTRAL LUCK	355	H.Ton	1,196	424,954
101	SWEL HEIN	208	H.Ton	2,004	416,095
102	PACIFIC TIMBER	910	H.Ton	456	414,670
103	GREAT APEX	740	H.Ton	526	389,230
104	HLAING MYITTAR	759	H.Ton	475	360,627
105	WIN MARLAR AUNG	739	H.Ton	482	356,212
106	SHWE PIYUNI	574	H.Ton	613	351,585
107	THEIN THAN CHYI	180	H.Ton	1,950	351,051
108	GREAT TIMBER WORLD	925	H.Ton	377	348,766
109	CHIN SU	893	H.Ton	379	337,984
110	BOIN MA WADI	974	H.Ton	342	332,998
111	PRO MYANMAR	1,046	H.Ton	312	326,676
112	GURJAN VENEER	679	H.Ton	450	305,934
113	MYANMAR BEANS	589	H.Ton	513	302,143
114	GOLDEN MYANMAR FOR WARDS FOREST PRODUCTS;	478	H.Ton	600	286,748
115	ZAMBU YADANA	628	H.Ton	447	280,781
116	MA NAW PHYU	564	H.Ton	496	279,539
117	MYANMAR MAY KAUNG	559	H.Ton	492	275,333
118	MYIT MAKHA	877	H.Ton	301	264,003
119	FUJIMOTO	1,087	H.Ton	230	250,064
120	NTT	366	H.Ton	566	207,430
121	OAK THAR KYAW	469	H.Ton	406	190,317
122	NEW WAVE	82	H.Ton	2,177	178,862
123	CO2 SOLUTION	304	H.Ton	584	177,573
124	LABH PHYO THIT	295	H.Ton	600	176,986
125	TROPICAL WOOD	270	H.Ton	652	176,053
126	PURI TIMBER	607	H.Ton	282	171,267
127	STARK IND;	77	H.Ton	2,088	161,151
128	AUNG KYAW THEIN	625	H.Ton	257	160,726
129	TIN WIN TUN		H.Ton	450	155,705
130	YPN GROUP		H.Ton	401	153,341
131	MYEIK PLYWOOD		H.Ton	335	150,505
132	ASIA ABILITY		H.Ton	600	130,036
133	OUR BLESSING		H.Ton	3,111	120,178
134		310	H.Ton	382	118,113
135	GLAXY STAR	51	H.Ton	2,278	116,002
136	CHAN CHIN	63	H.Ton	1,635	103,685
137	WINT WAR OO			286	97,888
138	YADANA WORLD MINING		H.Ton	1,991	88,823
139	CENTURY DRAGON		H.Ton	600	87,638
140	S C K WOOD			125	80,632
141	HIGH UNITED		H.Ton	371	80,065
142	MYAT KYAW KYAW		H.Ton	295	79,384
143	THIT MIN YADANAR		H.Ton	260	76,371
144			H.Ton	550	76,094
	SHWE THA PYAY		H.Ton	467	66,880
146	HEIN YE SOE	109	H.Ton	578	62,880
147	ASIA WOOD		H.Ton	388	45,460
148	HTET MYAT HLAING	238	H.Ton	185	44,093
149	CUBIC STAR	18	H.Ton	2,200	38,751

N°	Name of Buying company	Volume	s sold	Revenues r	eceived (USD)
N	Product type	Total	Unit	Unit Price	Total receipts
150	TKK INT'L	123	H.Ton	314	38,662
151	UNITED WOOD	194	H.Ton	195	37,841
152	WIRASON	175	H.Ton	180	31,536
153	PRAISE INT'L	103	H.Ton	261	26,873
154	EVER FORWARD MYANMAR	104	H.Ton	228	23,729
155	ASIA WIN	41	H.Ton	511	20,713
156	AYEYAR PHOENIX	80	H.Ton	251	20,101
157	THATTI YE YINT	81	H.Ton	215	17,412
158	YN WOOD	4	H.Ton	480	2,073
	Sub Total II (Hardwood Log)	246,623			124,927,033
	Teak conversion				
159	THEIN THAN HTUN	746	C.Ton	861	642,773
160	BDS TIMBER	300	C.Ton	1,837	551,576
161	KKN	464	C.Ton	1,150	534,096
162	RANGOON INV;	135	C.Ton	3,831	518,811
163	MGP TDG;	265	C.Ton	1,767	467,901
164	CHOON BOK	103	C.Ton	2,625	270,067
165	HANA	322	C.Ton	785	252,327
166	WAJILAM	319	C.Ton	725	230,970
167	CONCORDE	118	C.Ton	1,919	226,468
168	KUDUSON	63	C.Ton	3,305	209,815
169	DEXTER IND;		C.Ton	1,790	199,189
170	SMART EXP-IMP		C.Ton	1,453	152,435
171	YPN GROUP		C.Ton	652	122,240
172	RUBY GREEN		C.Ton	710	119,449
173	HTET MYAT HLAING	54	C.Ton	1,986	106,903
174	SHWE ZALAT	126	C.Ton	828	104,212
175	NATURE WOOD	81	C.Ton	1,244	100,281
176	THARAPHU DÉCOR		C.Ton	2,148	99,513
177	ROYAL RIVER TDG;	151	C.Ton	607	91,820
178	THAI SAWAT	113	C.Ton	632	71,599
179	SUPRABAT TIMBER	39	C.Ton	1,683	64,807
180	OPAL INT'L		C.Ton	1,755	60,516
181	MOGOK PRIDE	36	C.Ton	1,508	54,087
	JEWELLERY TEAK TIMBER		C.Ton	4,109	44,148
183	CHAN MYA SHWE YEE	74	C.Ton	527	38,929
184	SHWE WOOD		C.Ton	3,525	35,443
185	UNITED WOOD	51	C.Ton	591	29,985
186	WORLD BEST		C.Ton	658	25,441
187	OAK THAR KYAW		C.Ton	1,380	25,100
188	GOLDEN POLLEN		C.Ton	1,123	24,243
189	LIN WIN	13	C.Ton	1,321	17,830
190	HORIZON STAR		C.Ton	480	11,237
191	SHWE THA PYAY		C.Ton	1,010	10,217
192			C.Ton	200	6,790
	NYT		C.Ton	960	5,526
			C.Ton	1,535	3,684
	MA HA NA DI MANLTIME SERVICE		C.Ton	1,550	2,628
	AYE ZAR WIN		C.Ton	406	1,218
197	LIN SHING		C.Ton	620	620
198		1	C.Ton	559	559
	Sub Total III (Teak conversion)	4,407			5,535,453
	Sub Total III (Teak conversion)	1,407			5,555,755

N10	Name of Buying company	Volumes sold	Revenues	received (USD)
N°	Product type	Total Unit	Unit Price	Total receipts
	Woodbase			
199	WIRASON	1,141 C.Ton	531	606,031
200	WIN & WIN	2,363 C.Ton	233	551,523
201	BDS TIMBER	91 C.Ton	3,560	324,163
202	MT WOOD	329 C.Ton	898	295,919
203	GREEN LINKS	393 C.Ton	593	233,121
204	PRIME PACIFIC	409 C.Ton	518	211,974
205	KKN	87 C.Ton	1,782	155,601
206	Mc COY	289 C.Ton	501	145,062
207	ALKEMAL S'PORE	206 C.Ton	662	136,554
208	JAMUNA MAHANIRMAR	119 C.Ton	819	97,585
209	PRIME VENEER	176 C.Ton	550	96,922
210	WASON PRIVATE	75 C.Ton	953	71,426
211	NATURE WOOD	18 C.Ton	3,473	62,588
212	HLAING MYITTAR	100 C.Ton	577	57,968
213	WAJILAM	47 C.Ton	1,185	55,482
214	THEIN THAN HTUN	32 C.Ton	1,295	40,868
215	MGP TDG;	22 C.Ton	1,595	34,477
216	OPAL INT'L	9 C.Ton	3,048	27,756
217	SHWE ZALAT	21 C.Ton	1,242	26,022
218	MOGOK PRIDE	53 C.Ton	415	21,785
219	CHOON BOK	8 C.Ton	2,597	20,775
220	PARQUET AND DECK SDN BHD	8 C.Ton	1,906	15,497
221	KUDUSON	3 C.Ton	4,051	13,685
222	YPN GROUP	16 C.Ton	658	10,749
223	NATIONAL WOOD	5 C.Ton	2,235	10,355
224	GURJAN VENEER	6 C.Ton	1,058	6,064
225	LIN SHING	2 C.Ton	1,051	1,936
226	MA HA NA DI MANLTIME SERVICE	1 C.Ton	900	699
	Sub Total IV (Woodbase)	6,030		3,332,586
	Hardwood Conversion	2,000		2,222,222
227	CENTRAL LUCK	546 C.Ton	1,824	995,765
228	GLAXY STAR	136 C.Ton	2,595	352,873
	GLAXT STAR GLORY STAR		1,737	·
230	THEIN THAN HTUN	141 C.Ton 84 C.Ton		244,649
231	YPN GROUP	105 C.Ton	2,620 2,030	221,300 212,613
	CHAN CHIN	87 C.Ton	1,450	125,923
232	TRIANGLE POWER	24 C.Ton	3,591	87,486
234		121 C.Ton	3,371	45,718
235		25 C.Ton	1,414	35,699
237	HONG FA AUNG KYAW THEIN	12 C.Ton 39 C.Ton	1,496 382	17,734 14,966
238	ROYAL KAUNG THA PYAY	10 C.Ton		
239	BDS TIMBER	15 C.Ton	1,417 951	14,160 13,884
240	MYAT KYAW KYAW	11 C.Ton	150	
240			130	1,684
	Sub Total V (Hardwood Conversion)	1,356		2,384,453
	Total (I+II+III+IV+V)			183,060,394

Sales in MMK (For Local)

		Volumes	sold	Revenu	es received
N°	Name of Buying company	Total	Unit	Unit price (MMK)	Total receipts (MMK Million)
	Teak Log				
1	Honda Myammar	2,029	H.Ton	380,886	773
2	Jewellery Teak Timber Co.,Ltd		H.Ton	1,647,999	757
3	SK Wood Industries Co.,Ltd		H.Ton	857,733	565
4	Myat Noe Thu		H.Ton	619,069	559
5	National Myanmar Co.,Ltd		H.Ton	417,015	481
6	Family Win Co.,Ltd		H.Ton	665,542	409
7	Concorde Industries Co.,Ltd		H.Ton	2,375,469	351
8	Moe Htet Myint Mo Co.,Ltd		H.Ton	1,647,999	330
9	Super Smile		H.Ton	1,136,888	291
10	FJVC		H.Ton	1,395,564	234
11	National Wood Co.,Ltd		H.Ton	486,597	174
12	Bostan Co.,Ltd		H.Ton	1,910,153	167
13	High United Co.,Ltd		H.Ton	1,063,745	136
14	Nagarni		H.Ton	658,450	132
15	Shwe Chain Co.,Ltd		H.Ton	1,120,123	123
16	United World Co.,Ltd		H.Ton	1,132,718	116
17	Tin Myint Yee Co.,Ltd		H.Ton	1,723,682	97
18	Golden Pollen Co.,Ltd	71	H.Ton	1,288,009	92
19	Great Wall Co.,Ltd		H.Ton	376,518	80
20	Triangle Power Trading Co.,Ltd		H.Ton	1,045,983	79
21	Royal Kaung Tha Pyay Co.,Ltd	61	H.Ton	1,200,119	73
22	Tendin dogies Industry Co.,Ltd	68	H.Ton	1,024,828	69
23	Oak Thar Kyaw Co.,Ltd		H.Ton	925,921	68
24	Chit Po Co.,Ltd		H.Ton	1,719,600	52
25	Golden One Star Co.,Ltd		H.Ton	666,218	34
26	Myanmar Technologies Industry Co.,Ltd		H.Ton	1,861,527	34
27	Golden World Co.,Ltd		H.Ton	1,406,814	27
28	K K N Enterprise		H.Ton	855,707	26
29	Phyo Si Thu Co.,Ltd	85	H.Ton	256,601	22
30	Green Art Co.,Ltd		H.Ton	1,800,730	19
31	Praise Co.,Ltd		H.Ton	1,239,028	15
32	Moe Ma Kha Naing Co., Ltd		H.Ton	883,548	5
33	Wood Htwe Trading		H.Ton	600,919	3
34	Nan Hteike Khaung Co.,Ltd		H.Ton	420,800	3
35	Agar Star Co., Ltd		H.Ton	214,308	3
36	Mother Trading Co., Ltd		H.Ton	611,940	2
37	Future Win Co., Ltd		H.Ton	1,019,481	2
38	Chan Mya Shwe Yee Co., Ltd		H.Ton	800,000	2
39	Wah Yint Co., Ltd		H.Ton	900,882	1
40	Public Sales	14,476		795,324	11,513
	Sub Total I (Teak Log)	22,963			17,917
	Hardwood Log				
41	Nature Timber Trading Co., Ltd	23,518	H.Ton	307,109	7,223
42	JLPC	·	H.Ton	344,157	3,092
43	Honda Myammar	13,406	H.Ton	154,925	2,077
44	Myat Noe Thu		H.Ton	350,000	2,045
45	Myanmar Rice Trading	5,257	H.Ton	350,000	1,840

		Volumes	sold	Revenu	es received
N°	Name of Buying company	Total	Unit	Unit price (MMK)	Total receipts (MMK Million)
46	Htyn Myat Aung Co., Ltd	5,229	H.Ton	346,000	1,809
47	Kyant Ngar Co., Ltd	4,106	H.Ton	350,000	1,437
48	Wood Htwe Trading	2,215	H.Ton	587,951	1,302
49	Kyaw kyar Kaung Mon Co., Ltd	4,159	H.Ton	248,721	1,035
50	Green Hard Wood Co., Ltd	2,055	H.Ton	487,063	1,001
51	Phyo Si Thu Co., Ltd		H.Ton	126,082	996
52	Wood Wall Co., Ltd		H.Ton	357,000	975
53	Global Wood Craft Co., Ltd		H.Ton	354,512	933
54	Myanmar Teak Wood		H.Ton	149,100	914
55	Saw Trading Co., Ltd		H.Ton	378,977	650
56	Thit Min Yadanar Co.,Ltd	·	H.Ton	340,163	609
57	Sein Pyit Taing Taung	· ·	H.Ton	187,699	571
58	N T C Co.,Ltd		H.Ton	456,016	569
59	High United Co.,Ltd		H.Ton	350,106	543
60	Myat Htay Kywe Linn		H.Ton	348,892	515
61	FJVC		H.Ton	415,866	490
62	Ye Tun Co., Ltd	· ·	H.Ton	284,929	480
63	Chan Mya Shwe Yee Co., Ltd		H.Ton	532,475	429
64	Great Apex Co.,Ltd		H.Ton	545,000	381
65	Shwe Zin Moe		H.Ton	247,800	364
66	Yandar Shwe Yee Win		H.Ton	223,017	338
67	Ever For Word Co.,Ltd	•	H.Ton	305,611	306
68 69	Asia Abinity Co.,Ltd	1,151	H.Ton	578,999	289 285
70	Shew Mya Nandar Pyae Phyo Tun Co.,Ltd	•	H.Ton	247,741 440,752	264
71	Shwe Yoma Yandar		H.Ton	247,799	264
72	Myanmar Myo Swe Co.,Ltd	· ·	H.Ton	201,204	259
73	Hlaing Myittar Co.,Ltd	· ·	H.Ton	364,769	235
74	Prime Pacific Co.,Ltd		H.Ton	710,175	222
75	Nan Hteike Khaung Co.,Ltd		H.Ton	356,242	208
76	Wah Yint Co.,Ltd		H.Ton	400,495	207
77	Future Win Co.,Ltd	541		382,028	207
78	Crown Venner Co.,Ltd	_	H.Ton	340,515	203
79	Myamar Auto Corporation Co.,Ltd		H.Ton	238,809	200
80	Triangle Power Trading Co.,Ltd		H.Ton	3,414,665	161
81	Thein Than Tun	526	H.Ton	294,527	155
82	Lotus Wood Co.,Ltd		H.Ton	519,672	145
83	Maha Nadi Co.,Ltd	353	H.Ton	396,821	140
84	Century Dragon Co.,Ltd	364	H.Ton	346,001	126
85	Praise Co.,Ltd	286	H.Ton	438,225	125
86	Oak Thar Kyaw Co.,Ltd		H.Ton	330,481	113
87	Thit Min Ya Zar Co.,Ltd		H.Ton	216,670	106
88	Super Smile		H.Ton	1,534,422	105
89	Aung Kyaw Thein Co.,Ltd		H.Ton	456,626	103
90	Ruby Lion Co.,Ltd		H.Ton	366,255	101
91	Shwe Pyi Thit Co.,Ltd		H.Ton	832,148	97
92	Shwe Sin Nan Htet Co.,Ltd		H.Ton	245,738	86
93	Kaung Myat Co.,Ltd		H.Ton	346,000	78
94	Tin Win Tun Co.,Ltd		H.Ton	130,245	77
95	Yadanar Moe Pyae Tun Co.,Ltd		H.Ton	266,531	75
96	Myeik Nagar Co., Ltd	200	H.Ton	330,903	66

		Volumes	sold	Revenu	es received
N°	Name of Buying company	Total	Unit	Unit price (MMK)	Total receipts (MMK Million)
97	Ever Green Fine Art Co., Ltd	207	H.Ton	252,198	52
98	Moe Ma Kha Naing Co., Ltd		H.Ton	319,603	51
99	U Tyn Naing Co., Ltd		H.Ton	346,002	49
	Golden One Star Co., Ltd		H.Ton	461,999	46
101	Super Sum Co., Ltd		H.Ton	180,097	46
102	May Thu Htike Co., Ltd		H.Ton	210,547	40
103			H.Ton	250,377	36
104	Asia Win Manufacturing Co., Ltd		H.Ton	585,910	34
105	Tin Myint Yee Co., Ltd	399	H.Ton	82,701	33
	Shwe Chain Co., Ltd		H.Ton	1,326,329	33
107	Mother Trading Co.,Ltd	73		438,006	32
108	Lin Win Co.,Ltd	58	H.Ton	421,010	24
	Family Win Co.,Ltd		H.Ton	600,725	24
110	Nay Win Myat Co., Ltd		H.Ton	242,030	20
	Our Blessing Co.,Ltd		H.Ton	2,800,592	18
	Great Wall Co., Ltd		H.Ton	38,521	17
	Shine Min Oo Co.,Ltd		H.Ton	325,005	13
	Bostan Co.,Ltd		H.Ton	1,800,165	9
	Kachin Sarpay Yinchye Mu Co.,Ltd		H.Ton	395,060	8
	Htee Pwint Kan Co.,Ltd		H.Ton	242,030	8
117	5			220,006	2
119	San May Trading Co.,Ltd Public Sales	148,517	H.Ton	150,402 313,762	46,599
117			11.1011	313,702	
	Sub Total II (Hardwood Log)	278,020			84,825
100	Teak Conversion			0.004.444	
	K K N Enterprise		C.Ton	2,081,441	95
121			C.Ton	4,004,962	71
122	•		C.Ton	1,805,023	65
123	Super Smile		C.Ton	2,361,168	61
	Triangle Power Trading Co.,Ltd		C.Ton	2,233,560	60
125	Bostan Co.,Ltd		C.Ton	1,988,258	40
	Future Win Co.,Ltd		C.Ton	1,506,235	34
	Moe Ma Kha Naing Co.,Ltd		C.Ton	1,939,923 1,675,150	26
	High United Co.,Ltd Oak Thar Kyaw Co.,Ltd		C.Ton		25
130			C.Ton	2,000,964 1,345,617	21
131	Royal Kaung Tha Pyay Co.,Ltd		C.Ton	2,000,103	4
132			C.Ton	1,710,108	3
	Wah Yint Co.,Ltd		C.Ton	1,301,241	1
134			C.Ton	1,275,617	3,975
134			C. 1011	1,273,017	
	Sub Total III (Teak Conversion)	3,359			4,487
425	Hardwood Conversion	0.4	c =	4 (20 444	125
	Triangle Power Trading Co.,Ltd		C.Ton	4,620,411	435
136			C.Ton	3,055,001	341
137	·		C.Ton	5,691,011	252
138			C.Ton	6,788,044	93
	Nan Hteike Khaung Co.,Ltd		C.Ton	1,907,525	85
	Super Smile		C.Ton	1,471,565 4,160,091	63 54
	Future Win Co.,Ltd Shwe Chain Co.,Ltd		C.Ton	2,119,456	35
144	Jime Chain Co., Ltu	10	C. 1011	۲,117, 4 00	33

		Volumes	sold	Revenu	es received
N°	Name of Buying company	Total	Unit	Unit price (MMK)	Total receipts (MMK Million)
143	Wah Yint Co.,Ltd	15	C.Ton	797,933	12
144	Maha Nadi Co.,Ltd	3	C.Ton	3,060,246	8
145	Royal Kaung Tha Pyay Co.,Ltd	3	C.Ton	1,588,458	5
146	Myanmar Vanialt Co.,Ltd	5	C.Ton	1,012,638	5
147	Bostan Co.,Ltd	3	C.Ton	1,800,302	5
148	Moe Ma Kha Naing Co.,Ltd	3	C.Ton	1,246,252	4
149	Praise Co.,Ltd	2	C.Ton	1,001,500	2
150	Public Sales	29,072	C.Ton	497,579	14,466
	Sub-total IV (Hardwood Conversion)	29,486			15,864
	Others				
151	Teak Sawmills - TEAK CONVERSION	180	C.Ton	1,040,930	188
152	Teak Sawmills - Fire Wood	3,678	C.Ton	33,620	124
153	Teak Sawmills - Saw Dust	1,367	C.Ton	19,025	26
154	Teak Sawmills - Shapping Board	121	C.Ton	213,070	26
155	Teak Sawmills - HARDWOOD CONVERSION	13	C.Ton	223,548	3
156	Other (Export M & M) -				15
157	Wood Based Industry - PARQUET	290	C.Ton	1,872,885	544
158	Wood Based Industry - HARDWOOD LOG	2,474	C.Ton	204,367	506
159	Wood Based Industry - HARDWOOD PLY	22,551	Sheet	7,770	175
160	Wood Based Industry - FURNITURE	29	C.Ton	2,400,277	70
161	Wood Based Industry - TEAK CONVERSION	60	C.Ton	166,333	10
162	,,,,,,,,,,,,,,,,,,,,,,,,,,,,,,,,,,,,,,,		Sheet	8,000	0
163	Other (Wood Based) -	34,029	C.Ton	47,832	1,621
	Sub-total V Others				3,306
	TOTAL				126,400

Annex 7: Details of Hardwood species¹

Ν°	Group 1 (6 species)	Ν°	Group 2 (26 species)	N°	Group 3 (23 species)	Ν°	Group 4 (17 species)	N°	Group 5 (11 species)
1	Pyinkado	1	Kanyin	1	Kanyaung	1	Kokhe	1	Kyunbo
2	Padauk	2	Karaway	2	Gangaw	2	Chinyoke	2	Kuthan
3	Thingan (Thingan Net)	3	Kashit (Thikar)	3	Khaunhghmu	3	Gwe	3	Phyaukseik
4	Thiya	4	Kokko	4	Kywelan	4	Setkadone	4	Myaukchaw
5	Ingyin	5	Kyana	5	Sandawar	5	Sawphyar	5	Myauklote
6	Tamalan	6	Sagawar (Sagar)	6	Nyan	6	Didu	6	Lamu
		7	Sit	7	Talinegaung	7	Nabe	7	Leza
		8	Taungtamar	8	Taw Thayet	8	Baing	8	Tayaw
		9	Htinshyu	9	Taung Painne	9	Maulettanshe	9	Thitphyu
		10	Knaw	10	Taung Thayet	10	Myaukngo	10	Ohnton
		11	Pinle Kanaso	11	Htauk Kyan	11	Lekoke	11	Other species
		12	Binga	12	Painne Pho	12	Letpan		
		13	Magyipwe	13	Pyinma	13	Laylun		
		14	Hnanthin	14	Phankar	14	Setshaw	_	
		15	Yinmar	15	Maniauga	15	Thito		
		16	Yamane	16	Yinkhat	16	Odein		
		17	Yinteik	17	Yone	17	Other softwood species		
		18	Thadi	18	Thapyae				
		19	Thinwon	19	Tharaphi				
		20	Thitkadoe	20	Thingadu				
		21	Thitkayar	21	Thitcha				
		22	Thisi	22	Thite				
		23	Thimagyi	23	Aukchinzarni				
		24	Thisho						
			Anan						
		26	Inn						

¹ Source: MTE.

Annex 8: Details of Timber seized during the FY 2016/17 by product

				01	

M	Paris and Challes	Tea	ık	Hardw	ood	Othe	r		Tota		порриз топ
No	Regions/ States	Log	Lumber	Log	Lumber	Log	Lumber	Log	Lumber	All	%
1	Kachin State	408.02	311.73	5.23	51.56	8,854.21	461.95	9,267.46	825.24	10,092.70	20.17%
2	Sagaing Region	2,326.67	673.92	750.99	2,600.01	1,864.32	1,781.73	4,941.98	5,055.65	9,997.63	19.98%
3	Bago Region 1,442.73		1,460.32	479.61	1,292.54	738.91	1,266.74	2,661.26	4,019.60	6,680.86	13.35%
4	Shan State	1,602.34	526.04	1,306.49	1,162.99	214.99	437.20	3,123.82	2,126.24	5,250.06	10.49%
5	Kayah State	2,936.90	56.71	48.08	357.57	9.52	36.62	2,994.50	450.90	3,445.39	6.89%
6	Mandalay Region	406.18	317.71	377.35	823.83	446.29	664.75	1,229.82	1,806.28	3,036.10	6.07%
7	Magway Region	318.96	682.67	33.92	1,313.44	66.75	580.41	419.62	2,576.52	2,996.14	5.99%
8	Yangon Region	38.10	170.25	3.34	1,638.13	193.58	321.26	235.02	2,129.65	2,364.67	4.73%
9	Tanintharyi Region	0.00	7.62	0.00	81.37	747.55	1,034.62	747.55	1,123.61	1,871.16	3.74%
10	Ayeyarwady Region	22.99	7.11	3.85	35.83	214.03	1,245.65	240.86	1,288.59	1,529.45	3.06%
11	Rakhine State	2.54	24.75	5.29	35.73	150.59	840.06	158.42	900.55	1,058.97	2.12%
12	Mon State	5.69	16.35	0.00	298.62	178.96	83.71	184.65	398.69	583.33	1.17%
13	Naypyidaw Union Territory	49.38	50.17	3.99	92.00	124.82	214.55	178.19	356.72	534.91	1.07%
14	Chin State	32.48	25.03	16.46	138.18	36.45	240.57	85.39	403.77	489.16	0.98%
15	Kayin State	0.20	21.10	0.12	21.57	11.46	42.50	11.77	85.17	96.94	0.19%
	Total	9,593.17	4,351.49	3,034.70	9,943.38	13,852.42	9,252.31	26,480.30	23,547.18	50,027.48	100.00%
											TI - FD

Source: The FD.

Breakdown of hardwood by species

Hoppus Ton

No	Decienc/States	Pyink	adoe	Th	iyar	Ing	gyin	Pad	auk	Tar	malan	Ti	ningan		To	otal	
NO	Regions/ States	Log	Lumber	Log	Lumber	Log	Lumber	Log	Lumber	Log	Lumber	Log	Lumber	Log	Lumber	All	%
1	Sagaing Region	515.5	466.9	53.3	320.5	103.3	90.8	34.0	877.0	44.8	844.8	0.0	0.0	751.0	2,600.0	3,351.0	25.82%
2	Shan State	11.3	18.8	6.6	3.1	24.6	88.6	1,239.2	890.9	24.7	160.3	0.0	1.3	1,306.5	1,163.0	2,469.5	19.03%
3	Bago Region	470.5	913.2	4.9	15.8	2.0	1.4	2.3	359.6	0.0	0.4	0.0	2.2	479.6	1,292.5	1,772.2	13.65%
4	Yangon Region	3.3	46.4	0.0	0.0	0.0	0.0	0.0	1,544.0	0.1	47.8	0.0	0.0	3.3	1,638.1	1,641.5	12.65%
5	Magway Region	17.5	314.1	1.9	13.6	7.1	155.8	7.5	811.9	0.0	16.5	0.0	1.6	33.9	1,313.4	1,347.4	10.38%
6	Mandalay Region	140.8	117.2	44.4	27.4	92.6	38.8	92.5	477.8	7.0	162.6	0.0	0.0	377.3	823.8	1,201.2	9.26%
7	Kayah State	12.3	3.4	8.5	63.5	5.9	2.3	21.3	288.3	0.0	0.0	0.0	0.0	48.1	357.6	405.6	3.13%
8	Mon State	0.0	30.8	0.0	0.0	0.0	0.0	0.0	249.7	0.0	18.2	0.0	0.0	0.0	298.6	298.6	2.30%
9	Chin State	6.4	32.4	0.2	6.5	9.9	69.4	0.0	29.3	0.0	0.5	0.0	0.0	16.5	138.2	154.6	1.19%
10	Naypyidaw Union Territory	2.4	37.8	0.2	3.6	1.0	2.0	0.3	48.6	0.0	0.0	0.0	0.0	4.0	92.0	96.0	0.74%
11	Tanintharyi Region	0.0	6.0	0.0	0.0	0.0	0.0	0.0	70.1	0.0	0.0	0.0	5.3	0.0	81.4	81.4	0.63%
12	Kachin State	0.0	0.0	0.0	0.0	0.7	0.0	0.1	3.7	4.4	43.4	0.0	4.5	5.2	51.6	56.8	0.44%
13	Rakhine State	5.3	5.9	0.0	0.0	0.0	0.0	0.0	18.4	0.0	0.0	0.0	11.4	5.3	35.7	41.0	0.32%
14	Ayeyarwady Region	3.5	27.7	0.3	0.0	0.0	0.0	0.0	8.2	0.0	0.0	0.0	0.0	3.8	35.8	39.7	0.31%
15	Kayin State	0.0	0.0	0.0	0.0	0.0	0.0	0.1	21.6	0.0	0.0	0.0	0.0	0.1	21.6	21.7	0.17%
	Total	1,189.0	2,020.6	120.2	454.0	247.1	449.2	1,397.4	5,698.8	81.0	1,294.5	0.0	26.3	3,034.7	9,943.4	12,978.1	100.00%

Source: The FD.

Annex 9: Contract Templates

		မြန်မာ့	သစ်လုပ်ငန်း၊ သ	စ်ထုတ်ဖေ	ရးဌာန		
					ဒေသ		
		2	နှင့်				
8	o.	န်ထရိက်တာင	ကို့မှ ချုပ်ဆိုသည့်	သစ်ခုတ်	ာ်လုပ်ငန်းစာရ	ူပ်	58
W			\	*			
စာချုပ်အမှတ်-	1	AD / 2017-20)18	ရက်စွဲ။	၂၀၁၇ ခုနှစ်၊	·	- ရက်
			ခုနှစ်၊				
			 သစ်ထုတ်				
မန်နေဂျာ ဦး		၊ အမျိုးသ	ားမှတ်ပုံတင်အမှ	တ်		(e	နာင်တွင်
"ဌာန" ဟု ဖေ	်ပြခေါ်	ဆိုရမည်ဖြစ်ပြီ း	၊ ယင်းစကားရပ်င	၇င် ၄င်း ဧ	၍ ဆက်ခံသူမျ <u>ာ</u>	းနှင့် ဥပဒေအ	ျ လွှဲအပ်
ခံရသူများပါဝင်	သည်ပ	၇ မှတ်ယူရမည်) က တစ်ဖက်				
100 100 100			နှ င့်				
	ဦး		သစ်ခုတ်လုပ်ငန်း	း ရှင်၊ အမို	ူးသားမှတ်ပုံဝ	ာင်အမှတ်	
		(နောင်တွ	င် "ကန်ထရိက်တ	၁" ဟု ခေ	ါ်ဆိုရမည်ဖြစ်[ပ္သီး၊ ယင်းစကာ	းရပ်တွင်
			း၊ ဆက်ခံသူများမ				
မှတ်ယူရမည်)	ကေအ	ခြားတစ်ဖက်ဝ	ဂို့သည် အောက်ဒ	ခပိုဒ်(က)	ပါသစ်ခုတ်ခြင်	းလုပ်ငန်းကို	အပိုဒ်(ခ)
ပါသစ်ခုတ်လုပ်	်ငန်းရ	_ င်မုဆောင်ရွက်ခေ	ပးရန် တာဝန်မျာ	းအတိုင်း	လိုက်နာဆော	င်ရွက်ရန် သ	ဘာတူညီ
၍ စာချုပ်ကို ရ	3 × 3 × 3 × 3	- 1. H					
		<u>ာ်ခြင်းလုပ်ငန်း</u>					
	70	သစ်ထုတ်ရေးမ	ဒသ				
(¥		0.00	န်းဆောင်ရွက်ရမဉ	ည့်		14	
80	J	•	ကြိုးဝိုင်း/ကြိုးပြင်/	50,000	=		
	(၃)	သစ်ခုတ်ရမည့်	(4		÷		
	Α,		အပင်အရေအတွ	က်	H		
			ခန့်မှန်းတန်		5)		
	(9)	ထောင်ရွက်ရန်	လုပ်ငန်းကာလ		-		
	11	OL LI	1 1				

- (a) <u>သစ်ခုတ်လုပ်ငန်းကန်ထရိုက်တာမှ ဆောင်ရွက်ရန်တာဝန်များနှင့် လိုက်နာရန် စည်းကမ်း</u> <u>သတ်မှတ်ချက်များ</u>
 - (၁) သက်ဆိုင်ရာ သစ်ထုတ်ရေးဒေသရှိ နယ်တာဝန်ခံ၏ သစ်ခုတ်လှဲခွင့်ပြုမိန့် (ပုံစံ-ကဆ) ရရှိမှသာ ကွင်းဝင်ခုတ်လှဲခြင်းဆောင်ရွက်ရန်၊
 - (၂) သစ်တောဦးစီးဌာနမှ ရိုက်မှတ်ပေးထားသော ကျွန်း/သစ်မာ ပင်ထောင်များကိုသာ ခုတ်လှဲပိုင်းဖြတ်ခြင်း ဆောင်ရွက်ရန်၊
 - (၃) လုပ်ငန်းသုံး သစ်ခုတ်ကိရိယာများတွင် စက်လွှသုံးစွဲခဲ့သည်ဖြစ်ပါက သက်ဆိုင်ရာ သစ်တောဦးစီးဌာနတွင် တရားဝင်မှတ်ပုံတင်ထားပြီးဖြစ်သော စက်လွှကိုသာ သုံးစွဲခွင့်ပြုသည်။
 - (၄) သစ်ခုတ်ကန်ထရိုက်တာနှင့် ၄င်း၏သစ်ခုတ်လုပ်သားများသည် နိုင်ငံသားစိစစ်ရေး ကဒ်ရရှိပြီးဖြစ်သူ (သို့မဟုတ်) နိုင်ငံသားဖြစ်ကြောင်း အထောက်အထားတင်ပြ နိုင်သူများ ဖြစ်ရမည်။
 - (၅) မှတ်ပင်ထောင်များအား ခုတ်လှဲရာတွင် မှတ်ပင်ထောင်အနီးဝန်းကျင်ရှိ ကျွန်းနှင့် တန်ဘိုးရှိ သစ်မာချန်ပင်များ ထိခိုက်ပျက်စီးမှုမရှိစေရေး ဂရုစိုက်ဆောင်ရွက်ရန်၊ မှတ်ပင်ခုတ်လှဲမှုကြောင့် ချန်ပင်များပျက်စီးမှုရှိခဲ့ပါက ကျွန်းတစ်ပင်လျှင် ၁၅၀၀၀/- ကျပ်နှင့် သစ်မာတစ်ပင်လျှင် ၇၅၀၀/-ကျပ် ဒဏ်ကြေးငွေပေးဆောင် ရမည်။
 - (၆) မှတ်ပင်ထောင်များခုတ်လှဲရာတွင် သစ်တောဦးစီးဌာနမှ မှတ်တံဆိပ်ရိုက်မှတ်ထား သော အောက်မှန်ထစ်၏ အထက်မှကပ်၍ခုတ်လှဲရန်နှင့် ငုတ်အမြင့်အား (၂)ပေ ထက် ကျော်လွန်ခုတ်လှဲခြင်းမပြုရန်၊ (အောက်မှန်ထစ်သည် သစ်ငုတ်တွင် ကျန်ရှိ နေစေရမည်။)
 - (၇) ငုတ်အမြင့် (၂)ပေထက်ကျော်လွန်ခုတ်လှဲခြင်း တွေ့ရှိရပါက သတ်မှတ်ဒဏ်ကြေး ငွေပေးသွင်းရမည် ဖြစ်ပါသည်။
 - (၈) ခုတ်လှဲပိုင်းဖြတ်မည့် သစ်လုံးများအား ဖြတ်ပိုင်းပေးအရာရှိက ဖြတ်ချက်ပေးချိန် တွင် လက်ခံမည့်သစ်လုံး၏အပိုင်းတိုင်း၌ လက်ခမောင်းမှန်ထစ်ငယ်နှင့် ပယ်မည့် အပိုင်းတွင် ပယ်တံဆိပ်ရိုက်မှတ်ရန် မှန်ထစ်ငယ်ပြုလုပ်ပေးရမည်။
 - (၉) ခုတ်လှဲပြီး မှတ်ပင်ထောင်များအား ပိုင်းဖြတ်ခြင်းလုပ်ငန်းကို သစ်ထုတ်ရေးဌာန ၏ တာဝန်ပေးခြင်းခံရသော ဝန်ထမ်းမှ ဖြတ်ပိုင်းပေးသတ်မှတ်သည့် ဖြတ်ချက် နေရာအတိုင်း ပိုင်းဖြတ်ရမည်။

- (၁၀) သစ်ခုတ်လုပ်ငန်းများ စတင်ဆောင်ရွက်ချိန်တွင် ထည့်သွင်းမည့် သစ်ခုတ်အင်အား အတိုင်း လုပ်ငန်းပြီးဆုံးချိန်အထိ အင်အားဖြည့်သွင်းဆောင်ရွက်ရမည်။
- (၁၁) မှတ်ပင်ထောင်များ ခုတ်လှဲရာတွင်လည်းကောင်း၊ ပိုင်းဖြတ်ရာတွင်လည်းကောင်း၊ ပေါ့လျော့စွာဆောင်ရွက်မှုကြောင့် သစ်အရည်အသွေး ကျဆင်းခြင်းဖြစ်ပေါ်ခဲ့ပါ က သင့်လျော်သည့်ဒဏ်ကြေးငွေအား ပေးဆောင်ရပါမည်။
- (၁၂) နယ်တာဝန်ခံမှထုတ်ပေးသည့် သစ်ခုတ်လှဲမိန့် (ပုံစံ-ကဆ) တွင် ပါဝင်သည့် မှတ် ပင်ထောင်အားလုံးကို ခုတ်လှဲပိုင်းဖြတ်ခြင်း ဆောင်ရွက်ရပါမည်။
- (၁၃) ဖြတ်ပိုင်းပေးအရာရှိမှ ဖြတ်ပိုင်းပေးလုပ်ငန်းဆောင်ရွက်ရာတွင် ရှင်းလင်းမြင်သာ စွာ ကြည့်ရှုနိုင်ရန် လှဲပြီးပင်ထောင်များ၏ပတ်ဝန်းကျင်ရှိ ခြုံနွယ်နှင့်ကိုင်းများ အား (၃)မျက်နှာ ရှင်းလင်းထားရမည်။ နွယ်နှင့်ညောင်ပတ်များ ဖြတ်တောက် ရှင်းလင်းထားရမည်။
- (၁၄) ခုတ်လှဲပိုင်းဖြတ်ပြီးသစ်လုံးများတွင် မြိတ်ဆာများ ကျန်ရှိမနေစေရ။
- (၁၅) တရားမဝင်သစ်ကိစ္စ၊ မူးယစ်ဆေးဝါးကိစ္စနှင့် လက်နက်ကိစ္စများတွင် ပါဝင် ပတ်သက်ခြင်း မရှိစေရ။
- (၁၆) သက်ဆိုင်ရာသစ်ထုတ်ရေး သစ်ကွက်တာဝန်ခံ၊ နယ်တာဝန်ခံ၊ ဒေသတာဝန်ခံနှင့် ပြည်နယ်/တိုင်းတာဝန်ခံတို့၏ ကြီးကြပ်ညွှန်ကြားမှုများအား လိုက်နာဆောင်ရွက် ရမည်။
- (၁၇) သစ်ခုတ်စရန်ငွေ ထုတ်ယူထားခဲ့ခြင်းရှိလျှင် စရန်ကျေသည်အထိ လုပ်ငန်း ဆောင်ရွက်ရမည့်အပြင် ဤစာချုပ်တွင် တာဝန်ပေးအပ်ထားသည့် လုပ်ငန်းပမာဏ ကို ပြီးပြတ်သည်အထိ ဆောင်ရွက်ပေးရမည်။ ဆောင်ရွက်ခြင်းမရှိလျှင် တရား ဥပဒေအရ အရေးယူခြင်းခံရမည်။
- (၁၈) သစ်ခုတ်လှဲပိုင်းဖြတ်ခြင်းလုပ်ငန်းအား ပေါ့လျော့စွာဆောင်ရွက်ခဲ့မှုကြောင့် သစ်တော ဦးစီးဌာနမှ ချမှတ်သည့်ဒဏ်ကြေးငွေများကို လုပ်အားခမှ ခုနှိမ်ဖြတ်တောက် သွားခြင်းကို လက်ခံရမည်။
- (၁၉) သစ်တောဦးစီးဌာနမှ တားမြစ်ထားသော တောရိုင်းတိရစ္ဆာန်များအား ဖမ်းဆီး သတ်ဖြတ်ခြင်းမပြုရ။ အထက်ဖော်ပြပါ အချက်များကိုဖတ်ရှ၍ သေချာရှင်းလင်းစွာ သဘောပေါက် နားလည်ပြီး လိုက်နာဆောင်ရွက်မည်ဟု တစ်ဖက်ဖော်ပြပါ သက်သေလူကြီးများရှေ့တွင် လက်မှတ်ရေးထိုးကြပါသည်။

မြန်မာ့သစ်လုပ်ငန်း၊ သစ်ထုတ်ရေးဌာန ------ဒေသ နှင့်

ကန်ထရိက်တာတို့မှ ချုပ်ဆိုသည့် ငုတ်ထုတ်လုပ်ငန်းစာချုပ်

စာချုပ်အမှတ် -	/AD / 2017-2018 \	ရက်စွဲ။ ၂	၀၁၇ ခုနှစ်၊	လရက်
	ချုပ်ကိုခုနှစ်၊			
	ဂိုယ်စာ : ၁			
မန်နေဂျာ ဦး	၊ အမျိုးသားမှတ်ပုံဝ	ဂင်အမှတ် 		(နောင်တွင်
"ဌာန" ဟု ဖော်ပြစေ	ြဲဆိုရမည်ဖြစ်ပြီး၊ ယင်းစက	ားရပ်တွင် ၄င်း၏	ဆက်ခံသူများနှင့် ဥပဒ	ဒေအရ လွှဲအပ်
ခံရသူများပါဝင်သည်	ဟု မှတ်ယူရမည်) က တစ်ဖ	ဖက်	19	
		နှင့်		
స్తే:	၊ ငုတ်ထုတ်	်လုပ်ငန်းရှင်၊ အမို	ူးသားမှတ်ပုံတင်အမှင	გ
	(နောင်တွင် "ကန်ထ	ရိုက်တာ" ဟု ခေါ	်ဆိုရမည်ဖြစ်ပြီး၊ ယ ်း	စကားရပ်တွင်
၄င်း၏ တရားဝင်ဂ	ဂိုယ်စားလှယ်များ၊ ဆက်ခံ	သူများနှင့် ဥပဒေ	အရလွှဲအပ်ခံရသူများ	ပါဝင်သည်ဟု
မှတ်ယူရမည်) က ဒ	ခြားတစ်ဖက်တို့သည် အေ	ာက်အပိုဒ် (က)ပါ	ငှတ်ထုတ်ခြင်းလုပ်ငန်	်းကို အပိုဒ်(ခ)
	န်းရှင်မှဆောင်ရွက်ပေးရန်			
တူညီ၍ စာချုပ်ကို ရ	ျုပ်ဆိုပါသည်။			
(က) <u>ငုတ်</u> (<u>ထုတ်ခြင်းလုပ်ငန်း</u>	2	22	
(c)	သစ်ထုတ်ရေးဒေသ		, *	
	ငှတ်ထုတ်လုပ်ငန်းဆောင်	ရွက်ရမည့်	4	
	သစ်တောခရိုင်/ကြိုးဝိုင်း/ဂြ	က ျိုး ပြင်/သစ်ကွက် -		
(5)				
,	အပင်အ	ရေအတွက်	-	
	ခန့်မှန်းဝ	နိင	_	
(9)	ဆောင်ရွက်ရန် လုပ်ငန်းလ	നാസ		

- (a) ငှတ်ထုတ်လုပ်ငန်းကန်ထရိုက်တာမှ ဆောင်ရွက်ရန်တာဝန်များနှင့် လိုက်နာရန် စည်းကမ်း သတ်မှတ်ချက်များ
 - (၁) သစ်ထုတ်ရေးဒေသတာဝန်ခံနှင့် နယ်တာဝန်ခံတို့ထံမှ ခွင့်ပြုချက်ရရှိမှသာလျှင် လုပ်ငန်းဆောင်ရွက်မည့် သစ်ကွက်များအတွင်းသို့ စတင်ဝင်ရောက်ဆောင်ရွက် ရမည်။
 - (၂) လုပ်ငန်းခွင် ဝင်ရောက်ဆောင်ရွက်မည့် ပုဂ္ဂလိကပိုင်ဆင်များသည် သက်ဆိုင်ရာ သစ်တောဦးစီးဌာနတွင် မှတ်ပုံတင်(ဂရန်) ပြုလုပ်ပြီး၊ ဂရန်သက်တမ်းမကုန်ဆုံး သေးသော ဆင်များဖြစ်ရမည်။
 - (၃) ငုတ်ထုတ်ကန်ထရိုက်တာနှင့် ၄င်း၏ငုတ်ထုတ်လုပ်သားများသည် နိုင်ငံသားစိစစ် ရေးကဒ်ရရှိပြီးဖြစ်သူ (သို့မဟုတ်) နိုင်ငံသားဖြစ်ကြောင်း အထောက်အထား တင်ပြနိုင်သူများ ဖြစ်ရမည်။
 - (၄) ငုတ်ထုတ်လုပ်ငန်းဆောင်ရွက်ရမည့် ကျွန်း/သစ်မာ သစ်တန်ပမာဏအရ ဌာန၏ တာဝန်ရှိသူမှထည့်သွင်းရန် ညွှန်ကြားထားသည့် သတ်မှတ်ဆင်ကောင်ရေနှင့် ဆင်ဝန်ထမ်းဦးရေကို ထည့်သွင်းဆောင်ရွက်ရမည်။
 - (၅) တရားမဝင်သစ်ကိစ္စ၊ မူးယစ်ဆေးဝါးကိစ္စနှင့် လက်နက်ကိစ္စများတွင် ပါဝင် ပတ်သက်ခြင်း မရှိစေရ။
 - (၆) ငုတ်ထုတ်လုပ်ငန်းဆောင်ရွက်မည့် သစ်ကွက်အတွင်း စခန်းချနေထိုင်ရာတွင် နီးစပ်ရာ ပုဂ္ဂလိကဆင် (သို့မဟုတ်) ဌာနပိုင်ဆင်များနှင့် ဆင်အချင်းချင်း ရန်မှု တိုက်ခိုက်ခြင်းမဖြစ်ပေါ် စေရေး အထူးဂရုပြုဆောင်ရွက်ရမည်။
 - (၇) ပိုင်းဖြတ်ပြီးသစ်လုံးများအား သက်ဆိုင်ရာသစ်ကွက်တာဝန်ခံ၏ ဆွဲတံဆိပ် ရိုက်မှတ်ပြီးမှသာ ငှတ်ထုတ်လုပ်ငန်းဆောင်ရွက်ရမည်။
 - (၈) ဌာနမှသတ်မှတ်ပေးထားသော တိုင်းဆိပ်များ၌သာ သစ်လုံးများဆွဲယူစုပုံရန်နှင့် သစ်တစ်ပုံလျှင် သစ်လုံးရေ (၅၀)ထက်မနည်း စုပုံဆောင်ရွက်ရမည်။
 - (၉) တိုင်းဆိပ်၌ သစ်လုံးများစုပုံရာတွင် ဆုံးတုံးခံ၍ ထိပ်တစ်ဘက်ညီ စနစ်တကျစုပုံ ရမည်။
 - (၁၀) တိုင်းဆိပ်များကို သစ်လုံးများ စနစ်တကျထားနိုင်ရန် နေရာအကျယ်အဝန်းအလိုက် ခြုံ၊ နွယ်၊ ပိတ်ပေါင်းများ ခုတ်ထွင်ရှင်းလင်း၍ သစ်များကို တစ်လုံးနှင့်တစ်လုံး (၂)ပေကွာခန့်စီ၍ အရှည်လိုက် အတန်းပြုလုပ်ထားရှိရမည်။ ရှေ့တန်းသစ်ထိပ်၊ နောက်တန်းသစ်ထပ်ကြားတွင် (၅)ပေခန့်ခွာ၍ ထားရမည်။

- (၁၁) တိုင်းဆိပ်၌ သစ်လုံးများ စနစ်တကျဆွဲယူစုပုံပြီးပါက အကောက်ရိုက်တိုင်းသိမ်း လုပ်ငန်းဆောင်ရွက်ရန်အတွက် သစ်လုံးများပေါ် တွင် မှန်ထစ်များပြုလုပ်ပေးခြင်း၊ ခါးလည်လုံးပတ်နေရာ၌ အခွံခွာ၍ နှီးပတ်ထိုးထားတို့ ဆောင်ရွက်ပေးရမည်။
- (၁၂) ငုတ်ထုတ်လုပ်ငန်းဆောင်ရွက်စဉ် သစ်လုံးများအား ဆင်များအောင်းချခြင်းကြောင့် သော်လည်းကောင်း၊ ချောက်၊ မြောင်များအတွင်းသို့ လိမ့်ကျခြင်းကြောင့်သော် လည်းကောင်း၊ ပေါ့လျော့စွာဆောင်ရွက်ခြင်းကြောင့်သော်လည်းကောင်း ကျွန်း/ သစ်မာ သစ်လုံးများ ပျက်စီး/ဆုံးရှုံးပါက သစ်တန်ဘိုးအတိုင်း ပေးလျော်ရမည် ဖြစ်ပြီး၊ ငုတ်ထုတ်ခမှ ခုနှိမ်သွားမည်။
- (၁၃) တိုင်းဆိပ်တွင် သစ်လုံးများရောက်ရှိစုပုံပြီးပါက သစ်ပုံပတ်ပတ်လည်တွင် (၁၀)ပေ ခန့်အကွာအထိ ခြုံ၊ နွယ်၊ ပိတ်ပေါင်း အမှိုက်သရိုက်များအား ရှင်းလင်းထား ရမည်။
- (၁၄) လုပ်ငန်းဆောင်ရွက်ရမည့်ကာလအတွင်း ငုတ်ထုတ်လုပ်ငန်းများအား ပြီးပြတ် အောင် ဆောင်ရွက်ရမည်။
- (၁၅) သစ်တောဦးစီးဌာနမှ တားမြစ်ထားသော တောရိုင်းတိရစ္ဆာန်များအား ဖမ်းဆီး သတ်ဖြတ်ခြင်းမပြုရ။
- (၁၆) ငုတ်ထုတ်လုပ်ငန်းဆောင်ရွက်ပြီးဖြစ်၍ တိုင်းဆိပ်တွင်စုပုံထားသော ကျွန်း/သစ်မာ သစ်လုံးများအား ကားတိုက်လုပ်ငန်းဆောင်ရွက်ပြီးစီးချိန်အထိ မီးလောင်ခြင်း၊ ခိုးယူခံရခြင်း၊ ရေမျောခြင်း၊ အခြားအကြောင်းများကြောင့်ဆုံးရှုံးခြင်း မရှိစေရေး တာဝန်ယူ ထိန်းသိမ်းဆောင်ရွက်ရမည်။ ဆုံးရှုံးပျက်စီးမှုဖြစ်ပေါ်ခဲ့ပါက ဌာနမှ သတ်မှတ်သည့် သစ်တန်ဘိုးပေးလျော်ရမည်ဖြစ်ပြီး ငုတ်ထုတ်ခမှခုနှိမ်သွားမည်။
- (၁၇) သစ်ဆွဲလမ်းတစ်လျှောက် အဖိုးတန်အပင်ငယ်များ ထိခိုက်ပျက်စီးမှုနည်းအောင် ဆောင်ရွက်ရမည်။ အဖိုးတန်သစ်များနှင့် ချန်ပင်များ မလိုအပ်ဘဲ ထိခိုက်ပျက်စီးမှု များအတွက် သတ်မှတ်တန်ဘိုးပေးလျော်ရမည်ဖြစ်ပြီး ငုတ်ထုတ်ခမှခုနှိမ်သွား မည်။
- (၁၈) ငုတ်ထုတ်ကန်ထရိုက်တာသည် ဤစာချုပ်အရ ဆောင်ရွက်ရန်ရှိသောအလုပ်များ ကို အချိန်ပြည့် ကိုယ်တိုင်ကြီးကြပ်ဆောင်ရွက်ရမည်။

- (၁၉) ငုတ်ထုတ်ကန်ထရိုက်တာသည် မိမိ၏ ကိုယ်စားလှယ်များ၊ အလုပ်သမားများ၏ ဆောင်ရွက်မှုများကို တာဝန်ယူရမည်။ လုပ်ငန်းဆောင်ရွက်မှုကြောင့် အလုပ်သမား များ၊ တိရစ္ဆာန်များ ထိခိုက်ဒဏ်ရာရခြင်း၊ သေဆုံးခြင်း စသည်များအတွက် ကန်ထရိုက်တာတွင် တာဝန်ရှိစေရမည်။
- (၂၀) သက်ဆိုင်ရာသစ်ထုတ်ရေး သစ်ကွက်တာဝန်ခံ၊ နယ်တာဝန်ခံ၊ ဒေသတာဝန်ခံနှင့် ပြည်နယ်/တိုင်းတာဝန်ခံတို့၏ ကြီးကြပ်ညွှန်ကြားမှုများအား လိုက်နာဆောင်ရွက် ရမည်။
- (၂၁) ငုတ်ထုတ်ကန်ထရိုက်တာသည် ငုတ်ထုတ်ခစရန်ငွေ ထုတ်ယူထားခဲ့ခြင်းရှိလျှင် စရန်ကျေသည်အထိ လုပ်ငန်းဆောင်ရွက်ရမည်ဖြစ်ပြီး၊ စရန်မကျေပါက တရား ဥပဒေအရ အရေးယူခြင်းခံရမည်။ အထက်ဖော်ပြပါ အချက်များကိုဖတ်ရှ၍ သေချာရှင်းလင်းစွာ သဘောပေါက်

နားလည်ပြီး လိုက်နာဆောင်ရွက်မည်ဟု တစ်ဖက်ဖော်ပြပါ သက်သေလူကြီးများရှေ့တွင် လက်မှတ်ရေးထိုးကြပါသည်။

မြန်မာ့သစ်လုပ်ငန်း၊ သစ်ထုတ်ရေးဌာန ဦး-----(လုပ်ငန်းရှင်) တို့မှ ချုပ်ဆိုသည့် သစ်တင်/သစ်ချ လုပ်ငန်းစာချုပ် စာချုပ်အမှတ် -ရက်စွဲ။ ၂၀၁၇ ခုနှစ်၊ ------လ----ရက် / 2017-2018 ဤစာချုပ်ကို------ခုနှစ်၊-----လ၊ -----ရက်နေ့တွင် မြန်မာ့သစ်လုပ်ငန်း၊ သစ်ထုတ်ရေးဌာန ကိုယ်စား-----သစ်ထုတ်ရေးဒေသ၊ လက်ထောက်အထွေထွေမန်နေဂျာ/ မန်နေဂျာ ဦး------ အမျိုးသားမှတ်ပုံတင်အမှတ် ------(နောင်တွင် "ဌာန" ဟု ဖော်ပြခေါ်ဆိုရမည်ဖြစ်ပြီး၊ ယင်းစကားရပ်တွင် ၄င်း၏ဆက်ခံသူများနှင့် ဥပဒေအရ လွှဲအပ် ခံရသူများပါဝင်သည်ဟု မှတ်ယူရမည်) က တစ်ဖက် ဦး------၊ သစ်တင်/ချလုပ်ငန်းရှင်၊ အမျိုးသားမှတ်ပုံတင်အမှတ်------၄င်း၏ တရားဝင်ကိုယ်စားလှယ်များ၊ ဆက်ခံသူများနှင့် ဥပဒေအရလွှဲအပ်ခံရသူများ ပါဝင်သည်ဟု မှတ်ယူရမည်) က အခြားတစ်ဖက်တို့သည် အောက်အပိုဒ်(က)ပါ သစ်တင်/သစ်ချလုပ်ငန်းကို အပိုဒ်(ခ) ပါ သစ်တင်/သစ်ချ လုပ်ငန်းရှင်မှဆောင်ရွက်ပေးရန် တာဝန်များအတိုင်း လိုက်နာဆောင်ရွက်ရန် သဘော တူညီ၍ စာချုပ်ကို ချုပ်ဆိုပါသည်။ (က) သစ်<u>တင်/သစ်ချခြင်းလုပ်ငန်း</u> အောက်ဖော်ပြပါ ဒေသမှ သစ်များကို သတ်မှတ်ကာလအတွင်း ဌာနမှညွှန်ကြားချက် အတိုင်း သစ်တင်/သစ်ချခြင်း လုပ်ငန်းပြီးစီးအောင်ဆောင်ရွက်ရန် "ကန်ထရိုက်တာ" မှ သဘောတူပြီး၊ "ဌာန" မှ လုပ်ငန်းအပ်နှံရန် သဘောတူကြပါသည်-(၁) သစ်ထုတ်ရေးဒေသ (၂) သစ်တင်/ချ ပေးရမည့် နယ်/သစ်ကွက် (၃) သစ်တင်/ချ ပေးရမည့် သစ်ဆိပ် (၄) သစ်တင်/ချရန် သစ်မျိုး (၅) ဆောင်ရွက်ရန် လုပ်ငန်းကာလ

- (a) <u>သစ်တင်/ချလုပ်ငန်းကန်ထရိုက်တာမှ ဆောင်ရွက်ရန်တာဝန်များနှင့် လိုက်နာရန် စည်းကမ်း</u> <u>သတ်မှတ်ချက်များ</u>
 - (၁) ကန်ထရိက်တာသည် မည်သည့်အကြောင်းနှင့်မျှ သစ်တင်စက်အား (၂)ရက်ထက် မပျက်စေရပါ။
 - (၂) သစ်ထုတ်ရေးနယ်တာဝန်ခံ၊ ဒေသတာဝန်ခံတို့၏ အချိန်နှင့်တပြေးညီ စစ်ဆေး ကြီးကြပ်ခြင်းကို ခံယူရပါမည်။
 - (၃) နယ်တာဝန်ခံမှ တိုင်းသိမ်းလက်ခံပြီးသာ သစ်လုံးများကိုသာ တင်ခြင်းလုပ်ငန်း ဆောင်ရွက်ရမည်ဖြစ်ပြီး၊ တရားမဝင်သစ်များ တင်ဆောင်ခြင်း လုံးဝ (လုံးဝ) မပြုလုပ်ရပါ။
 - (၄) သစ်တိုက်ရာသီချိန်အတွင်း သစ်တင်/သစ်ချခြင်းလုပ်ငန်းကို အချိန်နှင့်တပြေးညီ တင်/ချခြင်း လျင်မြန်စွာ ဆောင်ရွက်ပေးရမည်။
 - (၅) ဒေသတာဝန်ခံနှင့် နယ်တာဝန်ခံ၏ ခွင့်ပြုချက်ရမှသာ သစ်ကွက်အတွင်းသို့ ဝင်ရောက်ရမည်။
 - (၆) သစ်တင်စက်မောင်းနှင်သူများသည် ကျွမ်းကျင်လက်မှတ်ရရှိပြီးသော ယန္တရားမောင်း များ ဖြစ်ရမည်။
 - (၇) ကန်ထရိုက်တာအနေဖြင့် သတ်မှတ်ကာလအတွင်း စာချုပ်ပါ သစ်တန်ပမာဏကို တင်ခြင်း/ချခြင်းအား ပြီးစီးအောင် ဆောင်ရွက်ပေးနိုင်ရမည်။ ဆောင်ရွက်ခြင်း မပြုနိုင်ပါက ဌာနမှပေးအပ်သည့်ပြစ်ဒဏ်ကို ကျေလည်စွာခံယူရမည်။
 - (၈) သစ်တင်/ချ ဆောင်ရွက်ရာတွင် သစ်လုံးများပျက်စီးမှုမရှိအောင် ဂရုပြုဆောင်ရွက် ရမည်။ အထက်ဖော်ပြပါ အချက်များကိုဖတ်ရှ၍ သေချာရှင်းလင်းစွာ သဘောပေါက် နားလည်ပြီး လိုက်နာဆောင်ရွက်မည်ဟု တစ်ဖက်ဖော်ပြပါ သက်သေလူကြီးများရှေ့တွင် လက်မှတ်ရေးထိုးကြပါသည်။

မြန်မာ့သစ်လုပ်ငန်း၊ သစ်ထုတ်ရေးဌာန

ရှား ကန်ထရိုက်တာတို့မှ ချုပ်ဆိုသည့် လမ်းဖောက်လုပ်ငန်းစာချုပ်

/AE / 201	7-2018	ရက်စွဲ။ ၂၀၁၅	၇ ခုနှစ်၊	လရက်
ာန ကိုယ်စား ၊ အမျိုးသားမှဝ ပြီး၊ ယင်းစကာ	သစ်ထုတ်စ ာ်ပုံတင်အမှတ် 	ရေးဒေသ၊ လက်ဝေ 	တက်အထွေထွေ (နောင်တွ	မန်နေဂျာ/မန်နေဂျာ င် "ဌာန" ဟု ဖော်ပြ
	\$ (}		
გ:	- ၊ အငှားကားတိုက်(လုပ်ငန်းရှင်၊ အမျိုး	:သားမှတ်ပုံတင်း	အမှတ်-
_	13 THE RESERVE TO SERVE THE PARTY OF THE PAR	5 N 1551 St		
၌ အောက်အပိုင်	i(က)ပါလမ်း <mark>ဖောက်ခြင</mark> ်း	:လုပ်ငန်းကို အပို	္ဌိန် (ခ)ပါလမ်းဖော	ာက်ကန်ထရိုက်တာမှ
ရန် တာဝန်များ	ခတိုင်း လိုက်နာဆောင်	ရွက်ရန် သဘောတု	ဥညီ၍ ဤစာချုပ်	ာ်ကို ချုပ်ဆိုပါသည်။
လမ်းဖွောက်ခြင်	:လုပ် <u>ငန်း</u>			
		ာတ်မှတ်ကာလအဝ	ဂွင်း ကားတိုက် ^ခ	နိုင်ရန်အတွက် လမ်း
			Zil	
(၂) လမ်းဖေ	ာက်လုပ်ငန်း ဆော <mark>င်ရ</mark> ွဂ	ဂ်ရမည့်		
New Control	157		额	
(၃) ဖောက်ပ	ပုပ်ပေးရန် လမ်းများ	-		
	ဤစာချုပ်ကို ာန ကိုယ်စား ၊ အမျိုးသားမှတ် ပြီး၊ ယင်းစကား ဘ တစ်ဖက် ဦ:(နောင် ဘးလှယ်များ၊ဆင် ဆောက်အပိုဒ် ရန် တာဝန်များဒ လမ်းဖောက်ခြင်း အောက်လုပ်ငန်းမှ အပ်နှံရန် သဘေ (၁) သစ်ထုဝ (၂) လမ်းဖေ	ာန ကိုယ်စားသစ်ထုတ်မေ၊ အမျိုးသားမှတ်ပုံတင်အမှတ်	ဤစာချုပ်ကို	ဤစာချုပ်ကို

(၄) လုပ်ငန်းကာလ

ခုနှစ်၊ နိုဝင်ဘာလ(၁)ရက်နေ့မှ

ခုနှစ်၊ မေလ(၃၁)ရက်ထိ

(၅) နှန်းထားများ

-အထွေထွေမန်နေဂျာ(သစ်ထုတ်ရေး)ရုံး၏

ရက်စွဲပါ

စာအမှတ် -

/သထ(ဂ)၂၁ အရ

(က) <u>ဒိုဇာ(၁)ရက်လမ်းဖောက်စရိတ်</u>

ဒိုဇာ(၁)စီး(၁)ရက်ငှားရမ်းစ

တစ်ရက်ဆီဖိုး (၈နာရီ×၅ဂါလံ×ဆီဖိုး

H) =

အော်ပရေတာ(၁)+အကူ(၁)၈ရိတ်

(ခ) ဂရေဒါ(၁)ရက် မြေညီစရိတ်(အမှန်တကယ်ဆောင်ရွက်မှသာပေးချေရန်)

ဂရေဒါ(၁)စီး (၁)ရက်ငှားရမ်းစ

တစ်ရက်ဆီဖိုး(၈နာရီ×၃.၅ဂါလံ×ဆီဖိုး)

= (ပြင်ပဈေးသတ်မှတ်ချက်အတိုင်း)

အော်ပရေတာ(၁)+အကူ(၁)စရိတ်

(ခ) 'ကန်ထရိုက်တာ'မှဆောင်ရွက်ရန်တာဝန်များ

- (၁) သစ်တောဉပဒေ နည်းဥပဒေနှင့် မြန်မာ့သစ်လုပ်ငန်း သစ်ထုတ်ရေးဌာန၏ သစ်ထုတ်ရာ၌ လိုက်နာရမည့် လုပ်ထုံးလုပ်နည်း ညွှန်ကြားချက်များနှင့်အညီ အထက်ပိုဒ်(က)ပါ လမ်း ဖောက်လုပ်ငန်းကို သတ်မှတ်ထားသော အချိန်အတွင်း ပြီးစီးအောင် ဆောင်ရွက်ပေးရ မည်။
- (၂) 'ကန်ထရိုက်တာ' သည်
 - (ကက) မည်သည့်အကြောင်းနှင့်မျှ လမ်းဖောက်စက်(၇)ရက်ထက်ပိုပြီး မပျက်စေရပါ ပျက်ပါက တစ်စီးအစားထိုးပေးရပါမည်၊
 - မိမိတာဝန်ယူဖောက်လုပ်ပေးရမည့် သစ်တိုက်လမ်းမိုင်အကွာအဝေးကို Safety Factor ထည့်သွင်းတွက်ချက်၍ မတ်လ(၃၁)ရက်နေ့တွင်အပြီး မျှော်မှန်းဆောင် ရွက်ရမည်။ လိုအပ်ပါက သစ်တိုက်ကားနှင့် လမ်းဖောက်စက်ယန္တရားများအား ထပ်မံထည့်သွင်းဆောင်ရွက်ရမည်။
 - သစ်ထုတ်ရေးနယ်တာဝန်ခံ / ဒေသတာဝန်ခံတို့က အချိန်နှင့်တပြေးညီ စစ်ဆေး ကြီးကြပ်ခြင်းကို ခံယူရပါမည်။
 - (ဃဃ) သစ်များအချိန်မီ တိုင်းသိမ်းပြီးသော်လည်း လမ်းဖောက်လုပ်ငန်းနိုင်နင်းခြင်း မရှိ၍ ICE ကျန်ရှိခဲ့ပါက ကန်ထရိုက်တာ၏ တာဝန်သာဖြစ်သည်။ဆုံးရှုံးမှု တန်ဘိုးကို ကန်ထရိုက်တာမှပေးလျော်ရမည်။

- (၃) သစ်ထုတ်ရေးဒေသတာဝန်ခံ၏ ခွင့်ပြုချက်ရရှိမှသာ သစ်ကွက်အတွင်းသို့ စတင်ဝင်ရမည်။
- (၄) သစ်တောဦးစီးဌာနမှ သတ်မှတ်ထားသော အဖိုးတန်ရှားပါးအပင်များနှင့် တားမြစ်ရာပါ သစ်ပင်များကို လမ်းဖောက်ရာတွင် ထိခိုက်ခြင်းမရှိစေရပါ။
- (၅) သဘာဝပတ်ဝန်းကျင်ကို ထိခိုက်မှု အသက်သာဆုံးနည်းဖြင့်သာ လမ်းဖောက်လုပ်ငန်းကို ဆောင်ရွက်ရမည်။ RIL စည်းကမ်းချက်များနှင့်အညီ ဆောင်ရွက်ပေးရမည်။
- (၆) လိုအပ်သောနေရာများတွင်တံတားများကို ဆောက်လုပ်ပေးရမည်။တံတားဆောက်လုပ်ရာ တွင်လည်း RIL စည်းကမ်းချက်များနှင့်အညီ ရေးစီးရေလာကို မထိခိုက်အောင် တည် ဆောက်ပေးရမည်။
- (ရ) လယ်ကွင်းများတောင်ယာများ၊ ကျေးရွာများကို မလွှဲမရှောင်သာဘဲ ကားလမ်းဖောက်လုပ် ရပါ က ဒေသခံများနှင့်အဆင်ပြေအောင် စီစဉ်ဆောင်ရွက်ပေးရမည်။
- (၈) နှစ်ကုန်ပြီးသစ်အားလုံး ထွက်ပြီးနောက်တွင် လမ်းပိတ်သိမ်းခြင်းလုပ်ငန်းများအား ဆောင်ရွက်ပေးရမည်။
- (၉) ဌာနမှ သတ်မှတ်ထားပြီး သစ်လုံးရေအနည်းဆုံး(၅၀)လုံးစုပုံထားသော တိုင်းဆိပ်နေရာ များကို လမ်းဖောက်လုပ်ငန်းဆောင်ရွက်ရမည်။သစ်တိုက်နိုင်သည့် အနေအထားအထိ လမ်းများကို ဖောက်လုပ်ပေးရန် တာဝန်ရှိပါသည်။
- (၁၀) သစ်တိုက်နေဆဲ ပျက်စီးသွားသော တံတားနှင့်လမ်းများကို ပြန်လည်ပြင်ဆင်ပေးရန် တာဝန်ရှိပါသည်။

အထက်ဖော်ပြပါ အချက်များကို ဖတ်ရှု၍ သေချာရှင်းလင်းစွာ သဘောပေါက်နားလည်ပြီး၊ လိုက်နာဆောင်ရွက်မည်ဟု တစ်ဖက်ဖော်ပြပါ သက်သေလူကြီးများရှေ့တွင် လက်မှတ်ရေးထိုးကြ ပါသည်။

မြန်မာ့သစ်လုပ်ငန်း၊ သစ်ထုတ်ရေးဌာန							
							
နှင့်							
ဦး(လုပ်ငန်းရှင်) တို့မှ ချုပ်ဆိုသည့် ကားတိုက်လုပ်ငန်းစာချုပ်							
စာချုပ်အမှတ်- /AE / 2017-2018 ၊ ရက်စွဲ။ ၂၀၁၇ ခုနှစ်၊လရက်							
ဤစာချုပ်ကိုခုနှစ်၊လ၊ရက်နေ့တွင် မြန်မာ့သစ်လုပ်ငန်း၊							
သစ်ထုတ်ရေးဌာန ကိုယ်စားသစ်ထုတ်ရေးဒေသ၊ လက်ထောက်အထွေထွေမန်နေဂျာ/							
မန်နေဂျာ ဦး(နောင်တွင်							
"ဌာန" ဟု ဖော်ပြခေါ်ဆိုရမည်ဖြစ်ပြီး၊ ယင်းစကားရပ်တွင် ၄င်း၏ဆက်ခံသူများနှင့် ဥပဒေအရ လွှဲအပ်							
ခံရသူများပါဝင်သည်ဟု မှတ်ယူရမည်) က တစ်ဖက်							
နှင့်							
ဦး၊ အငှားကားတိုက်လုပ်ငန်းရှင်၊ အမျိုးသားမှတ်ပုံတင်အမှတ်							
(နောင်တွင် "ကန်ထရိက်တာ" ဟု ခေါ်ဆိုရမည်ဖြစ်ပြီး၊ ယင်းစကားရပ်							
တွင် ၄င်း၏တရားဝင်ကိုယ်စားလှယ်များ၊ ဆက်ခံသူများနှင့် ဥပဒေအရလွှဲအပ်ခံရသူများ ပါဝင်သည်ဟု							
မှတ်ယူရမည်) က အခြားတစ်ဖက်တို့သည် အောက်အပိုဒ်(က)ပါ အငှားကားတိုက်လုပ်ငန်းကို အပိုဒ်(ခ)							
ပါကန်ထရိုက်တာမှ ဆောင်ရွက်ပေးရန် တာဝန်များအတိုင်း လိုက်နာဆောင်ရွက်ရန် သဘောတူညီ၍							
ဤစာချုပ်ကို ချုပ်ဆိုပါသည်။							
(က) <u>ကားတိုက်ခြင်းလုပ်ငန်း</u>							
အောက်ဖော်ပြပါ ဒေသမှ သစ်များကို သတ်မှတ်ကာလအတွင်း ဌာနမှ ညွှန်ကြားချက်							
အတိုင်း ကားတိုက်ပြီးစီးအောင် ဆောင်ရွက်ရန် "ကန်ထရိက်တာ" မှ သဘောတူပြီး၊							
"ဌာန" မှ လုပ်ငန်းအပ်နှံရန် သဘောတူကြပါသည်-							
(၁) သစ်ထုတ်ရေးဒေသ -							
(၂) ကားတိုက်ပေးရမည့် နယ်/သစ်ကွက် -							
(၃) ရောက်ရှိရမည့် သစ်ဆိပ် -							
(၄) ကားတိုက်ရန် သစ်မျိုး -							
(၅) ဆောင်ရွက်ရန် လုပ်ငန်းကာလ -							

"ကန်ထရိုက်တာ"မှ ဆောင်ရွက်ရန်တာဝန်များ

- ကန်ထရိုက်တာသည်-
 - (ကက) မည်သည့်အကြောင်းကြောင်းနှင့်မျှ သစ်ကွက်များတွင် ကားတိုက်ရမည့် သစ်များ မကျန်စေရပါ။
 - (၁၁) သစ်များမကျန်စေရန် မိမိသစ်တိုက်ထားသော သစ်တန်၊ မိမိ၄ားရမ်းထား သော သစ်တိုက်ကားအရေအတွက်၊ ဝေးကွာသော သစ်တိုက်ခရီးမိုင်တို့ကို Safely Factor ထည့်သွင်းတွက်ချက်၍ လိုအပ်ပါက သစ်တိုက်ကား အင်အားထပ်မံထည့်သွင်း ဆောင်ရွက်ရမည်။
 - (ဂဂ) သစ်များကျန်ရှိပါက ကန်ထရိုက်တာ၏ တာဝန်ဖြစ်သည်။
- သစ်ထုတ်ရေးဒေသတာဝန်ခံမှ ခွင့်ပြုချက်ရရှိလျှင် ရရှိချင်း သစ်တိုက်လုပ်ငန်း (j)စတင်ဝင်ရောက်ဆောင်ရွက်ရမည်။
- သစ်ထုတ်ရေးဒေသတာဝန်ခံမှ သတ်မှတ်သည့် အနည်းဆုံးထား၍ အသုံးပြုရ မည့် သစ်တိုက်ကားအင်အားထက် မလျော့နည်းစေဘဲ သတ်မှတ်ကာလအတွင်း ထည့်သွင်းဆောင်ရွက်ရမည်။
- ကားတိုက်ရန်စာချုပ်ထားသည့် သစ်လုံးများအားလုံးကို လုံးဝ(လုံးဝ)မကျန်စေဘဲ ဤစာချုပ်သက်တမ်းမကုန်ဆုံးမီ သစ်ထုတ်ရေးဒေသတာဝန်ခံမှ သတ်မှတ်ပေးသည့် သစ်အပ်ဆိပ်အရောက် ကားတိုက်ပေးအပ်ရမည်။ လုံးဝမကျန်စေရပါ။ အကယ်၍ ကျန်ရှိခဲ့လျှင် အဆိုပါသစ်များကို မည်သည့်အကြောင်းနှင့်မျှ ဆုံးရှုံးမှုမဖြစ်ရအောင် တာဝန်ယူထိန်းသိမ်းပေးရမည်။ ဆုံးရှုံးမှုဖြစ်လျှင် ဌာနမှ သတ်မှတ်သည့် ဆုံးရှုံးမှု တန်ဖိုးအတိုင်း ပေးလျော်ရမည်။
- ထုတ်ပေးရမည့်သစ်အားလုံးကို (သစ်ဆိပ်) သို့ အပ်နှံပေးခြင်းမပြုရသေးမီကာလ (g) အတွင်း မီးလောင်ခြင်း၊ ခိုးယူခံရခြင်း၊ ရေမျောခြင်း၊ ဆွေးမြေ့ခြင်း၊ အခြား အကြောင်းများကြောင့် ဆုံးရှုံးပျက်စီးခြင်း မရှိစေရေးအတွက် တာဝန်ယူထိန်းသိမ်း ဆောင်ရွက်ရမည်။
- ကားတိုက်ခကို ပြည်နယ်/တိုင်း ဒုတိယအထွေထွေမန်နေဂျာမှ စိစစ်တင်ပြချက် အပေါ် မြန်မာ့သစ်လုပ်ငန်း၊ သစ်ထုတ်ရေးဌာန၊ စီမံခန့်ခွဲရေးအဖွဲ့၏ ဆုံးဖြတ်ချက် နှုန်းအတိုင်း သတ်မှတ်ပေးချေခြင်းကို လက်ခံသဘောတူရမည်။

- (၇) ကန်ထရိုက်တာသည် ဤစာချုပ်အရ ဆောင်ရွက်ရန်ရှိသောအလုပ်ကို အချိန်ပြည့် ကိုယ်တိုင်ကြီးကြပ်ဆောင်ရွက်ရမည်။ (သို့မဟုတ်) ဤကိစ္စအတွက် သစ်ထုတ်ရေး ဒေသတာဝန်ခံက သဘောတူသူတစ်ယောက်ကို မိမိကိုယ်စား ခန့်ထားနိုင်သည်။ ဤသို့ ကိုယ်စားခန့်ထားခြင်းဖြင့် ဤစာချုပ်အရ "ကန်ထရိုက်တာ"သည် မိမိက "ဌာန "အပေါ် တွင်ရှိသောတာဝန်ကို လျော့ပါးထိခိုက်ခြင်း မရှိစေရပါ။
- (၈) "ကန်ထရိက်တာ"သည် မိမိ၏ကိုယ်စားလှယ်များ၊ အလုပ်သမားများ၏ ဆောင်ရွက် မှုများကို တာဝန်ယူရမည်။ ပစ္စည်းများ ပျက်စီးခြင်း၊ မိမိ၏လုပ်ငန်းဆောင်ရွက်မှု ကြောင့် အလုပ်သမားများ၊ လူများ၊ တိရစ္ဆာန်များ ထိခိုက်ဒဏ်ရာရခြင်း၊ သေဆုံး ခြင်း၊ လမ်းတံတားပျက်ခြင်း စသည်များအတွက် ကန်ထရိက်တာ၌ တာဝန်ရှိရမည်။
- (၉) သက်ဆိုင်ရာ သစ်ထုတ်ရေးနယ်တာဝန်ခံ၊ ဒေသတာဝန်ခံနှင့် ပြည်နယ်/တိုင်း တာဝန်ခံတို့၏ ကြီးကြပ်ညွှန်ကြားမှုများအတိုင်း လိုက်နာဆောင်ရွက်ရမည်။
- (၁၀) ဒေသအာဏာပိုင်အဖွဲ့ အစည်းများ၊ သစ်တောဦးစီးဌာနနှင့် "ဌာန"ဝန်ထမ်းများမှ စစ်ဆေးမှုများကို ခံယူရမည်။
- (၁၁) မိမိသစ်တိုက်သည့်ဧရိယာအတွင်း တရားမဝင်သစ်ခိုးထုတ်မှုများ မရှိစေရေး အတွက် ပူးပေါင်းကာကွယ်ခြင်း၊ သက်ဆိုင်ရာသို့ အမြန်ဆုံး သတင်းပေးပို့ခြင်း ဆောင်ရွက်ရမည်၊ မိမိကိုယ်တိုင် ပါဝင်ပတ်သက်မှု လုံးဝမရှိစေရပါ။
- (၁၂) ဥပဒေ၊ စည်းကမ်းနှင့် လုပ်ထုံးလုပ်နည်း ဖောက်ဖျက်ကျူးလွန်မှုများနှင့် ဤစာချုပ် ပါ တာဝန်ပျက်ကွက်မှုများအတွက် ဌာနမှ သတ်မှတ်သည့်ပြစ်ဒဏ်ကို လိုက်နာ ရန် သဘောတူရမည်။
- (၁၃) သစ်တိုက်လုပ်ငန်းဆောင်ရွက်ရာတွင် ဌာနပိုင် ကျွန်း/သစ်မာ သစ်လုံးများမှအပ အခြားမည်သည့်တရားမဝင် သစ်တောထွက်ပစ္စည်းများကို လုံးဝ(လုံးဝ) တင်ဆောင် ခြင်းမပြုရ။
- (၁၄) သစ်တိုက်လုပ်ငန်းဆောင်ရွက်မည့် သစ်တိုက်ယာဉ်အားလုံးသည် ကုန်းလမ်း ပို့ဆောင်ရေးညွှန်ကြားမှုဦးစီးဌာနတွင် တရားဝင်မှတ်ပုံတင်ထားရှိပြီး သက်တမ်းတိုး ဆောင်ရွက်ထားရှိသော ယာဉ်များဖြစ်ရမည့်အပြင် ယာဉ်မောင်းများသည်လည်း သတ်မှတ်ယာဉ်မောင်းလိုင်စင် ရှိရမည်။
- (၁၅) သစ်တိုက်လုပ်ငန်းဆောင်ရွက်မည့် သစ်တိုက်ယာဉ်အားလုံးတွင် မြန်မာ့သစ်လုပ်ငန်း နှင့် သစ်တောဦးစီးဌာနမှ ပူးပေါင်းထုတ်ပေးထားသော တောဝင်ခွင့်ကဒ်များ ပါရှိ မှသာ တောဝင်၍ သစ်တိုက်လုပ်ငန်းဆောင်ရွက်ခွင့်ရှိသည်။

- (၁၆) သစ်တိုက်လုပ်ငန်းဆောင်ရွက်ရန် ချုပ်ဆိုထားသော ဒေသ/နယ်၏ လုပ်ငန်း ဆောင်ရွက်နေစဉ်ကာလအတွင်း အခြားဒေသ/နယ်သို့ ပြောင်းရွှေ့၍ လုပ်ငန်း ဆောင်ရွက်ခြင်းမပြုလုပ်ရ။
- (၁၇) ဤလုပ်ငန်းစာချုပ်သည် --------ခုနှစ်၊ ဇွန်လ(၁)ရက်နေ့မှ ---------ခုနှစ်၊ မေလ (၃၁)ရက်နေ့အထိ သစ်ထုတ်ရာသီ (၁)နှစ် အတွက်သာဖြစ်သည်။ အထက်ဖော်ပြပါ အချက်များကိုဖတ်ရှ၍ သေချာရှင်းလင်းစွာ သဘောပေါက် နားလည်ပြီး လိုက်နာဆောင်ရွက်မည်ဟု တစ်ဖက်ဖော်ပြပါ သက်သေလူကြီးများရှေ့တွင် လက်မှတ်ရေးထိုးကြပါသည်။

Annex 10: SEE's Profit and Loss Statement¹

Calculation Procedures

- 1 Proceeds of sales of goods or of services
- 2 Production Cost or Cost of Services
- 3 Gross Profit (+) or Loss (-) (1-2)
- 4 Administrative Expenditure
- 5 Sales and Distribution Expenditure
- 6 Invention and Research Expenditure
- 7 Export Expenditure
- 8 Commercial Tax
- 9 Total Expense (4+5+6+7+8)
- 10 Profit or Loss **{3-9}**
- 11 Other Income
- 12 Financial Cost and Write off
- 13 Net Profit (+) / Loss (-) {10+(11-12)}
- 14 Income Tax {13x25%}
- 15 State Contribution {13x20%}
- 16 Total Revenue (1+11)
- 17 Total Expenditure (2+9+12)

Operating Ratio (Excluding Interest) (17/16)%

BDO LLP

¹ Source: MTE.

Annex 11: MTE's Financial Statements

Income Statement

			MA	MK billion		US	\$\$ million
FY		14/15	15/16	16/17	14/15	15/16	16/17
Export Sales		263.26	298.31	161.09	264.52	243.81	127.79
Local Sales (in USD)		0.00	0.00	66.27	0.00	0.00	52.57
Local Sales		106.80	127.47	124.43	107.31	104.18	98.70
Nawali Cutting Charges		1.90	3.58	3.00	1.90	2.93	2.38
Total income		371.96	429.36	354.79	373.73	350.91	281.45
Less: Cost of Good Sold		136.78	118.06	114.71	137.43	96.49	90.99
Gross Profit		235.18	311.30	240.09	236.30	254.42	190.46
(-)							
Marketing & Distribution Expenses		2.38	2.59	3.10	2.39	2.12	2.46
Share Of MTE O/H		3.34	6.06	2.19	3.35	4.95	1.74
General Administrative Expenses		8.17	7.03	8.14	8.21	5.75	6.46
Operating Profit		221.30	295.62	226.66	222.35	241.60	179.80
(+)							
Other Income		23.21	35.49	9.82	23.32	29.01	7.79
Other Income (Grant)		0.00	0.00	0.22	0.00	0.00	0.18
Recoveries of Logs, Timber & Others		0.05	0.23	0.00	0.05	0.19	0.00
Service Charges For Local Sale		0.46	0.01	0.07	0.46	0.01	0.05
ECBT Income		0.00	0.00	0.00	0.00	0.00	0.00
(-)							
Other Expenses		0.02	0.03	0.03	0.02	0.03	0.02
Losses of Logs, Timber & Others		0.00	0.00	0.00	0.00	0.00	0.00
Interest Expenses		0.04	0.03	0.01	0.05	0.02	0.00
Elephant Expenses (Grant)		0.00	0.00	0.06	0.00	0.00	0.05
Pension and Gratuity		8.69	13.77	14.41	8.73	11.26	11.43
Forest Plantation Expenses		0.00	0.00	0.00	0.00	0.00	0.00
ECBT Expenses		0.00	0.00	0.00	0.00	0.00	0.00
Profit Before Tax	а	236.26	317.52	222.26	237.38	259.50	176.32
Commercial Tax	b	73.73	87.31	18.16	74.08	71.36	14.41
Specific Goods Tax	С	0.00	0.00	59.39	0.00	0.00	47.12
Income Tax	d	40.63	57.55	36.18	40.82	47.03	28.70
Profit After Tax		121.89	172.65	108.53	122.47	141.10	86.09
State Contribution	e	32.51	46.04	28.94	32.66	37.63	22.96
Net Profit		89.39	126.61	79.59	89.81	103.48	63.14
Income tax rate	d/(a-b-c)	25%	25%	25%	25%	25%	25%
State contribution	e/(a-b-c)	20%	20%	20%	20%	20%	20%
Jane Contribution	c, (a b c)	20/0	2070	20/0	2070	20/0	20/0

Source: MTE

Balance sheet

Assets

FY	MMK million	USD million
ASSETS		
NON - CURRENT ASSETS		
PROPERTY & EQUIPMENT (NET OF ACCUMULATED DEPRECIATION)		
Land and Log Pond	45.16	0.04
Office and Residential Building	17,908.83	14.21
Construction Equipment	0.00	0.00
Road Construction Equipment	8.57	0.01
Logging Equipment	50.90	0.04
Hauling Trucks	5.01	0.00
Motor Launches and Boats	7.59	0.01
Saw Mill Machineries & Equipment	457.13	0.36
Furniture Machineries & Equipment	3.17	0.00
Motor Vehicles	298.79	0.24
Workshop Equipment	27.43	0.02
Sawshop Equipment	7.50	0.01
Marketing Equipment	13.30	0.01
Veneer Machineries & Equipment	611.17	0.48
Plywood Machineries & Equipment	4.38	0.00
Miscellaneous Tools & Equipment	0.00	0.00
Drykiln Plant & Equipment	136.64	0.11
Timber& Squares Preparation Plant	0.74	0.00
Log Gantry & Rail Siding	0.34	0.00
Steaming Vats	0.00	0.00
Boiler Plant	239.23	0.19
Saw Doctor Plant & Equipment	0.10	0.00
Block Board Plant	0.00	0.00
Office Equipment	356.97	0.28
Furniture & Fitting	22.40	0.02
Forest Road (Access)	10.18	0.01
Road and Fences	512.64	0.41
Grant	330.23	0.26
Sawmill Road	23.25	0.02
Sundry Assets	1.22	0.00
Empty Drum	8.44	0.01
River Shore Retaining	0.00	0.00
People's Square	0.49	0.00
People's Work (Bokepyin)	53.37	0.04
Construction in Progress	7.80	0.01
Construction in Progress (Civil Work)	0.06	0.00
Construction in Progress (Agency Building)	0.02	0.00
WORKING ANIMALS (Net of Accumulated Mortality Reserves)	0.00	0.00
Elephant	24,658.18	19.56
Buffaloes, Hores & Donkeys	0.01	0.00
Accu:Mortality Reserve Elephant	-17,726.13	-14.06
TOTAL PROPERTY & EQUIPMENT	28,085.06	22.28

FY	MMK million	USD million
OTHER ASSETS		
Union Consolidated Fund	61.65	0.05
Misappropriation - Cash	0.04	0.00
Transfer and Adjustment	6,428.40	5.10
Range Transfer	137.65	0.11
Suspense A/C	5.22	0.00
Other Debit Balances	160.49	0.13
Agency Debit Balances	470.03	0.37
Deferred Expenses Land Use Premium	197.08	0.16
Accu:Dep; Land Used	0.00	0.00
TOTAL OTHER ASSETS	7,460.57	5.92
INVESTMENT ACCOUNT		
Forestry Project I (I.D.A) Investment	52.69	0.04
Forestry Project I (A.D.B) Investment	77.75	0.06
Forestry Project II (I.D.A) Investment	129.02	0.10
Wood Industries I (I.D.A) Investment	416.36	0.33
Forestry Project II (A.D.B) Investment	12.65	0.01
Wood Industries II (I.D.A) Investment	8.19	0.01
Plywood Factory IV Investment	71.84	0.06
Timber Distribution Project Investment	0.90	0.00
Furniture Factory IV (Lamparquet) Investment	0.53	0.00
Furniture Factory V (Fingerjoint) Investment	0.54	0.00
Furniture Factory VI (Pleasure Boat) Investment	0.96	0.00
Joint-Venture Investment	553.53	0.44
TOTAL INVESTMENT	1,324.94	1.05
CURRENT ACCOUNT		
Kachin State Current A/C	0.00	0.00
Kayah State Current A/C	0.00	0.00
Kayin State Current A/C	-0.03	0.00
Chin State Current A/C	-55.83	-0.04
Mon State Current A/C	0.00	0.00
Rakhine State Current A/C	-120.83	-0.10
Shan State (North) Current A/C	369.72	0.29
Shan State (South) Current A/C	0.00	0.00
Sagaing Division Current Account	-8,645.73	-6.86
Bago Division (West) Current Account	46.40	0.04
Bago Division (East) Current Account	-8,418.52	-6.68
Mandalay Division Current Account	-13,209.44	-10.48
Magwe Division Current A/C	1,264.26	1.00
Tannitharyi Division Current A/C	-0.40	0.00
Yangon Division Current A/c	-169.21	-0.13
Ayeyarwaddy Division Current A/C	0.12	0.00
Naypyitaw Council Current Account	10,950.83	8.69
Wood Industry Project (1) Current A/C	376.92	0.30
Wood Industry Project (2) Current A/C	1,016.56	0.81
No (1) Sawmill Current A/C	63.84	0.05
No (2) Sawmill Current A/C	-48.66	-0.04
no (2) summit current at c	70.00	0.04

FY	MMK million	USD million
No (3) Sawmill Current A/C	0.00	0.00
No (4) Sawmill Current A/C	326.24	0.26
No (4-B) Sawmill Current A/C	-11.26	-0.01
No (6) Sawmill Current A/C	4.69	0.00
No (6-B) Saw Mill Current A/C	-0.32	0.00
No (8) Saw Mill Current A/C	-0.08	0.00
No (9) Saw Mill Current A/C	116.83	0.09
No (10) Sawmill Current A/C	-99.69	-0.08
No (14) Saw Mill Current A/C	0.32	0.00
No (103) Sawmill Current A/C	338.51	0.27
No (104) Sawmill Current A/C	-967.72	-0.77
Veneer Factory - Monywa Current A/C	38.24	0.03
Veneer Factory (2) Taungote Current A/C	-34.91	-0.03
Veneer Factory - 2 (Wataya) Current Account	0.00	0.00
Veneer Factory (3) Current A/C	0.00	0.00
No(1)Plywood Factory Current A/C	14.99	0.01
No(2)Plywood Factory Current A/C	-38.14	-0.03
No(3)Plywood Factory Current A/C	-10.24	-0.01
No(4)Plywood Factory Current A/C	1.15	0.00
No(5)Plywood Factory Current A/C	-409.92	-0.33
No(1) Furniture Factory Current A/C	-3.19	0.00
No(2) Furniture Factory Current A/C	-5.16	0.00
No(3) Furniture Factory Current A/C	-15.92	-0.01
No(4) Furniture Factory Current A/C	273.82	0.22
No(4) Furniture Factory (Garden)Current A/C	-271.04	-0.22
No(5) Furniture Factory Current A/C	-2.02	0.00
No(6) Furniture Factory Current A/C	-1.36	0.00
No(7) Furniture Factory Current A/C	0.00	0.00
No(8) Furniture Factory Current A/C	73.00	0.06
No(8) Furniture Factory (MDY) Current A/C	0.00	0.00
No(9) Furniture Factory Current A/C	26.42	0.02
Furniture Factory (10) Current Account	0.00	0.00
Moulding Factory (1) Current Account	1.31	0.00
Moulding Factory (2-A) Current A/C	5.33	0.00
Moulding Factory (2-B) Current A/C	-1,844.84	-1.46
Static Workshop (Oakkyin) Current A/C	0.00	0.00
Swa Workshop Current Account	1,398.02	1.11
Static Workshop (Pyay) Current Account	0.00	0.00
Static Workshop (MDY) Current Account	0.00	0.00
Base Workshop (NPT) Current Account	5,109.49	4.05
Upper Myanmar Dockyard Current Account	0.00	0.00
Central Workshop KMD Current A/C	-16.67	-0.01
Marine & Transport Current A/C	1.34	0.00
Base Workshop - Pyinmana Current A/C	33.57	0.03
Round Log Depot Current A/c	0.00	0.00
Round Log Sale (1) Current A/c	0.00	0.00
Round Log Sale (2) Current A/c	0.00	0.00
Round Log Sale (3) Current A/c	0.00	0.00
Round Log Sale (Teak) Current Account	68.62	0.05

FY	MMK million	USD million
Round Log Sale (HW) Current Account	-42.06	-0.03
T D P Current A/C	-112.92	-0.09
Glue Plant Current Account	-19.43	-0.02
Glue Factory (Wartayar) Current A/C	-17.26	-0.01
Plastic Bag Factory Current A/c	1.38	0.00
MTE Main Current A/C	-575.44	-0.46
HQ Branch Current A/C	41.92	0.03
Training School No (4) Current Account	1.29	0.00
Old Current A/C	-1.31	0.00
TOTAL CURRENT ACCOUNT	-13,204.43	-10.47
TOTAL NON -CURRENT ASSETS	23,666.13	18.77
CURRENT ASSETS		
Cash in Hand	0.80	0.00
Cash in Bank	9.42	0.01
Cash in Bank (Operating Account)	1,712,779.41	1,358.70
Demonetized Currency Note	2.05	0.00
Government A/C (1) Initial Investment	-9,986.70	-7.92
Government A/C (1) Initial Investment (Zero Setting)	0.00	0.00
Government A/C (2) Operating Investment	-578,266.40	-458.72
Union Fund Account	-873,909.39	-693.25
Union Fund Account (Old)	-59,003.29	-46.81
Union Fund Account (Capital)	1,581.01	1.25
Cash in Bank (Operating Account)(Bank Adjustment)	158.71	0.13
Joint Venture Cash [Foreign Exchange] In Bank	0.14	0.00
Accounts Receivable	3,883.87	3.08
Other Receivable	19.48	0.02
State Contribution Receivable(31.3.89)	217.12	0.17
Commodity & Services Tax Receivable (31.3.89)	281.96	0.22
Inventory of Logs, Timber & Other Products	79,208.77	62.83
Work in Progress - Product Inventory	0.00	0.00
Foreign Store Procurement	36.43	0.03
Plywood Inventory	85.10	0.07
Stores Inventory	12,319.27	9.77
Veneer Inventory	8.72	0.01
Advances	2,786.33	2.21
Deposit	-926.92	-0.74
Prepaid Expenses	32.84	0.03
Dagon Myothit Land Reclanation	0.00	0.00
Privatization Committee A/C	2.07	0.00
TOTAL CURRENT ASSETS	291,320.81	231.10
TOTAL ASSETS	314,986.94	249.87

Equity & Liabilities

MTE Capital 532.51 0.42 Capital (Fixed Axests Disposal-MEC) 2-26.81 0.02 Capital Reserve 1,954.32 1.55 Capital Contribution 38.57 0.03 MOECAF Welfare Contribution 0.00 0.00 Capital (ECC) 0.00 0.00 Columbo Plan Capital (Pyinmana B.W.S) 2.43 0.00 B.E.D.C. / A.F. (No.10 Sawmill) 0.2 0.00 B.E.D.C. / A.F. (Cyrchid) 0.02 0.00 B.E.D.C. / A.F. (Cyrchid) 0.02 0.00 A.R.D.C. / Turpentine Distillery Plant 0.08 0.00 Nationalized Sawmill Capital 1.00 0.00 Hardwood Sawmill Capital 1.00 0.00 J.I.C.A Grant 0.00 0.00 FINIDA Grant 0.00 0.00 Trade Council Granted Log Contribution 0.00 0.00 Trade Council Granted Log Contribution 0.00 0.00 Company Contribution - CiFG 0.00 0.00 Company Contribution - CiFG 0.00 0.00	FY	MMK million	USD million
Government of Myanmar Capital 160.86 0.13 MTE Capital 532.51 0.42 Capital (Fixed Assets Disposal-MEC) 26.81 -0.02 Capital Reserve 1,954.32 1.55 Capital Contribution 38.87 -0.03 MOECAF Welfare Contribution 0.00 0.00 Capital (ECC) 0.00 0.00 Columbo Plan Capital (Pyinmana B.W.S) 2.43 0.00 B.E.D.C / B.T.P(No.10 Sawmill) 0.75 0.00 B.E.D.C / A.B.D.C/Orchid) 0.02 0.00 B.E.D.C / A.B.D.C/Orchid) 0.02 0.00 A.R.D.C. / Turpentine Distillery Plant 0.08 0.00 Nationalized Sawmill Capital 1.30 0.00 Hardwood Sawmill Capital 1.00 0.00 J.L.C.A Grant 0.00 0.00 FINIDA Grant 0.00 0.00 FINIDA Grant 0.00 0.00 FINIDA Grant 0.00 0.00 Taylor Contribution 0.00 0.00 Taylor Council Granted Log Contribution	EQUITY & LIABILITIES		
MTE Capital 532.51 0.42 Capital (Fixed Axests Disposal-MEC) 2-26.81 0.02 Capital Reserve 1,954.32 1.55 Capital Contribution 38.57 0.03 MOECAF Welfare Contribution 0.00 0.00 Capital (ECC) 0.00 0.00 Columbo Plan Capital (Pyinmana B.W.S) 2.43 0.00 B.E.D.C. / A.F. (No.10 Sawmill) 0.2 0.00 B.E.D.C. / A.F. (Cyrchid) 0.02 0.00 B.E.D.C. / A.F. (Cyrchid) 0.02 0.00 A.R.D.C. / Turpentine Distillery Plant 0.08 0.00 Nationalized Sawmill Capital 1.00 0.00 Hardwood Sawmill Capital 1.00 0.00 J.I.C.A Grant 0.00 0.00 FINIDA Grant 0.00 0.00 Trade Council Granted Log Contribution 0.00 0.00 Trade Council Granted Log Contribution 0.00 0.00 Company Contribution - CiFG 0.00 0.00 Company Contribution - CiFG 0.00 0.00	CAPITAL & RESERVE		
Capital (Fixed Assets Disposal-MEC) 26.81 0.02 Capital Contribution 1.954.32 1.55 Capital Contribution 0.00 0.00 MOECAF Welfare Contribution 0.00 0.00 Columbo Plan Capital (Pyinmana B.W.S) 2.43 0.00 BE.D.C / B.T.P(No.10 Sawmill) 0.75 0.00 B.E.D.C / A.R.D.C(Orchid) 0.02 0.00 B.E.D.C / A.R.D.C(Orchid) 0.02 0.00 A.R.D.C. Turpentine Distillery Plant 0.08 0.00 Nationalized Sawmill Capital 10.00 0.00 Hardwood Sawmill Capital 10.00 0.00 FINIDA Grant 0.00 0.00 Tade Council Granted Log Contribution 0.00 0.00 Dam Clearing Contribution 0.00 0.00 Company Contribution - Asia World 0.00 0.00 Company Contribu	Government of Myanmar Capital	160.86	0.13
Capital Reserve 1,954.32 1.55 Capital Contribution -38.57 -0.03 MOECAF Welfare Contribution 0.00 0.00 Capital (ECC) 0.00 0.00 Columbo Plan Capital (Pyinmana B.W.S) 2.43 0.00 B.E.D.C. / B.T.P.(No.10 Sawmill) 0.75 0.00 B.E.D.C. / B.T. (Firewood) 3.27 0.00 B.E.D.C. / A.R.D.C(Orchid) 0.02 0.00 A.R.D.C. / Turpentine Distillery Plant 0.08 0.00 Mationalized Sawmill Capital 1.30 0.00 Hardwood Sawmill Capital 1.06 0.01 Hardwood Sawmill Capital 10.60 0.01 Hardwood Sawmill Capital 0.00 0.00 FINIDA Grant 0.00 0.00 Trade Council Granted Log Contribution 0.00 0.00 Trade Council Granted Log Contribution 0.00 0.00 Dam Clearing Countribution - Asia World 0.00 0.00 Company Contribution - Asia World 0.00 0.00 Company Contribution - CIFG 0.00	MTE Capital	532.51	0.42
Capital Contribution -38.57 -0.03 MOECAF Welfare Contribution 0.00 0.00 Capital (ECC) 0.00 0.00 Columbo Plan Capital (Pyinmana B.W.S) 2.43 0.00 B.E.D.C. / B.T.P (No.10 Sawmill) 0.75 0.00 B.E.D.C. / A.R.D.C (Grbrid) 0.02 0.00 A.R.D.C. / Turpentine Distillery Plant 0.08 0.00 Nationalized Sawmill Capital 1.30 0.00 Hardwood Sawmill Capital 10.60 0.01 J.I.C.A Grant 0.00 0.00 FINIDA Grant 0.00 0.00 FINIDA Grant 0.00 0.00 Trade Council Granted Log Contribution 0.00 0.00 PJ.V.C Contribution 0.00 0.00 PJ.V.C Contribution 0.00 0.00 Company Contribution - Asia World 0.00 0.00 Company Contribution - CIFG 0.00 0.00 Johit Venture Capitalization 62.77 0.05 Unino Consolidated Fund 10.69 0.00 Retained	Capital(Fixed Assets Disposal-MEC)	-26.81	-0.02
MOECAF Welfare Contribution 0.00 0.00 Capital (ECC) 0.00 0.00 Columbo Plan Capital (Pyinmana B.W.S) 2.43 0.00 B.E.D.C / B.T.P(No.10 Sawmill) 0.75 0.00 B.E.D.C / J.T.C (Firewood) 3.27 0.00 B.E.D.C / J.T.C (Firewood) 0.02 0.00 A.R.D.C / Turpentine Distillery Plant 0.08 0.00 Nationalized Sawmill Capital 1.30 0.00 Hardwood Sawmill Capital 1.06 0.01 J.I.C.A Grant 0.00 0.00 BINDA Grant 0.00 0.00 Trade Council Granted Log Contribution 0.00 0.00 Trade Council Granted Log Contribution 0.00 0.00 Dam Clearing Contribution 0.00 0.00 Dam Clearing Contribution 0.00 0.00 Company Contribution - Asia World 0.00 0.00 Company Contribution - CIFG 0.00 0.00 Joint Venture Capitalization 62.77 0.05 Union Consolidated Fund 10.07 0.00	Capital Reserve	1,954.32	1.55
Capitat (ECC) 0.00 0.00 Columbo Plan Capital (Pyinmana B.W.S) 2.43 0.00 B.E.D. C / B.T.P. (Plo.10 Sawmill) 0.75 0.00 B.E.D. C / G.T.C (Firewood) 3.27 0.00 B.E.D. C / A.R.D.C (Orchid) 0.02 0.00 A.R.D. C / Turpentine Distillery Plant 0.08 0.00 Nationalized Sawmill Capital 10.00 0.00 Hardwood Sawmill Capital 10.00 0.00 Hardwood Sawmill Capital 0.00 0.00 J.L.C.A Grant 0.00 0.00 FINIDA Grant 0.00 0.00 Trade Councit Granted Log Contribution 0.00 0.00 Trade Councit Granted Log Contribution 0.00 0.00 Company Contribution - Asia World 0.00 0.00 Company Contribution - Asia World 0.00 0.00 Company Contribution - Asia World 0.00 0.00 Company Contribution - CIFG 0.00 0.00 Jobitated Fund 10.6 0.00 Retained Earning [Old] 0.00 0.00 <td>Capital Contribution</td> <td>-38.57</td> <td>-0.03</td>	Capital Contribution	-38.57	-0.03
Columbo Plan Capital (Pyinmana B.W.S) 2.43 0.00 B.E.D.C / B.T.P(No.10 Sawmill) 0.75 0.00 B.E.D.C / A.R.D.C(Orchid) 0.02 0.00 B.E.D.C / A.R.D.C(Orchid) 0.02 0.00 A.R.D.C / Turpentine Distillery Plant 0.08 0.00 Nationalized Sawmill Capital 1.06 0.01 Hardwood Sawmill Capital 10.60 0.01 J.I.C.A Grant 0.00 0.00 FINIDA Grant 0.00 0.00 Gouncil Granted Log Contribution 0.00 0.00 Trade Council Granted Log Contribution 0.00 0.00 Company Contribution - Asia World 0.00 0.00 Company Contribution - CIFG 0.00 0.00 Joint Venture Capitalization 62.77 0.05 Union Consolidated Fund 10.67 0.05 Retained Earning [Oi	MOECAF Welfare Contribution	0.00	0.00
B.E.D.C / B.T.P(No.10 Sawmill) 0.75 0.00 B.E.D.C / G.T.C (Firewood) 3.27 0.00 B.E.D.C / A.R.D.C(Orchid) 0.02 0.00 A.R.D.C / Turpentine Distillery Plant 0.08 0.00 Nationalized Sawmill Capital 1.30 0.00 Hardwood Sawmill Capital 10.00 0.00 J.I.C.A Grant 0.00 0.00 FINIDA Grant 0.00 0.00 Trade Council Granted Log Contribution 0.00 0.00 Trade Council Granted Log Contribution 0.00 0.00 Dam Clearing Contribution - Asia World 0.00 0.00 Company Contribution - Asia World 0.00 0.00 Company Contribution - Asia World 0.00 0.00 Company Contribution - CIFG 0.00 0.00 Joint Venture Capitalization 62.77 0.05 Retained Earning [Old] -0.00 0.00 Retained Earning [Surplus/ Deficit] 190,027.57 150.74 TOTAL CAPITAL & RESERVE 192,797.47 152.94 NON - CURRENT LIABILITIES 0.00 0.00 LID Loan (Oakkyin Saw Mill)	Capital (ECC)	0.00	0.00
B.E. D. C / G.T.C (Firewood) 3.27 0.00 B.E. D. C / A.R.D. C(Orchid) 0.02 0.00 A.R.D.C. / Turpentine Distillery Plant 0.08 0.00 A.R.D.C. (Turpentine Distillery Plant 1.30 0.00 Nationalized Sawmill Capital 10.60 0.01 Hardwood Sawmill Capital 10.60 0.01 J.I.C.A Grant 0.00 0.00 FINIDA Grant 0.00 0.00 Trade Council Granted Log Contribution 0.00 0.00 Trade Council Granted Log Contribution 0.00 0.00 Company Contribution - Asia World 0.00 0.00 Company Contribution - CIFG 0.00 0.00 Joint Venture Capitalization 62.77 0.05 Union Consolidated Fund 106.97 0.08 Retained Earning [Old] 0.00 0.00 Retained Earning [Surptus/ Peficit] 190,027.57 150.74 TOTAL CAPITAL & RESERVE 192,797.47 152.94 NON - CURRENT LIABILITIES 10.00 0.00 LOG TERM LIABILITIES 219.51 0.07 LOG TOLA LONG TERM LIABILITIES <td< td=""><td>Columbo Plan Capital (Pyinmana B.W.S)</td><td>2.43</td><td>0.00</td></td<>	Columbo Plan Capital (Pyinmana B.W.S)	2.43	0.00
B.E.D.C / A.R.D.C (Orchid) 0.02 0.00 A.R.D.C / Turpentine Distillery Plant 0.08 0.00 Nationalized Sawmill Capital 1.30 0.00 Hardwood Sawmill Capital 10.60 0.01 J.I.C.A Grant 0.00 0.00 FINIDA Grant 0.00 0.00 FPJVC Contribution 0.00 0.00 Dam Clearing Contribution 0.00 0.00 Company Contribution - Asia World 0.00 0.00 Company Contribution - CIFG 0.00 0.00 Joint Venture Capitalization 62.77 0.05 Union Consolidated Fund 106.7 0.08 Retained Earning [Old] 0.60 0.00 Retained Earning [Surplus / Deficit] 190,027.57 150.74 TOTAL CAPITAL & RESERVE 192,797.47 152.94 NON - CURRENT LIABILITIES 10.00 0.00 Non ELB (I.F.D) Loan 0.00 0.00 M.E.B (I.F.D) Loan 2.9 0.01 TOTAL LONG TERM LIABILITIES 236.67 0.19 TOTAL LONG TERM LIABILITIES 193,034.14 153.13	B.E.D.C / B.T.P(No.10 Sawmill)	0.75	0.00
A.R.D.C / Turpentine Distillery Plant 0.08 Nationalized Sawmill Capital 1.30 0.00 Nationalized Sawmill Capital 1.30 0.00 Hardwood Sawmill Capital 1.0.00 0.00 If Act Grant 0.00 0.00 FINIDA Grant 0.00 0.00 Trade Council Granted Log Contribution 0.00 0.00 Dam Clearing Contribution 0.00 0.00 Dam Clearing Contribution 0.00 0.00 Company Contribution 0.00 0.00 Company Contribution 0.00 0.00 Company Contribution 0.00 0.00 Company Contribution 0.00 0.00 Retained Earning [Old] 0.00 0.00 Retained Earning [Old] 0.00 0.00 Retained Earning [Surplus/ Deficit] 190,027.57 150.74 TOTAL CAPITAL & RESERVE 192,797.47 152.94 NON - CURRENT LIABILITIES LONG TERM LIABIL	B.E.D.C / G.T.C (Firewood)	3.27	0.00
Nationalized Sammill Capital 1.30 0.00 Hardwood Sammill Capital 10.60 0.01 J.I.C.A Grant 0.00 0.00 ISINIDA Grant 0.00 0.00 Trade Council Granted Log Contribution 0.00 0.00 PPJVC Contribution 0.00 0.00 Dam Clearing Contribution - Asia World 0.00 0.00 Company Contribution - CIFG 0.00 0.00 Joint Venture Capitalization 62.77 0.05 Union Consolidated Fund 106.97 0.08 Retained Earning [Old] -0.60 0.00 Retained Earning [Surplus/ Deficit] 190,027.57 150.74 TOTAL CAPITAL & RESERVE 192,797.47 152.94 NON - CURRENT LIABILITIES 192,797.47 152.94 NON - CURRENT LIABILITIES 20.00 0.00 M.E.B. (I.F. D) Loan 219.51 0.07 U. C. F Loan 2.24 0.01 Subsidiary Loan 8.29 0.01 TOTAL LONG TERM LIABILITIES 236.67 0.19	B.E.D.C / A.R.D.C(Orchid)	0.02	0.00
Nationalized Sammill Capital 1.30 0.00 Hardwood Sammill Capital 10.60 0.01 J.I.C.A Grant 0.00 0.00 ISINIDA Grant 0.00 0.00 Trade Council Granted Log Contribution 0.00 0.00 PPJVC Contribution 0.00 0.00 Dam Clearing Contribution - Asia World 0.00 0.00 Company Contribution - CIFG 0.00 0.00 Joint Venture Capitalization 62.77 0.05 Union Consolidated Fund 106.97 0.08 Retained Earning [Old] -0.60 0.00 Retained Earning [Surplus/ Deficit] 190,027.57 150.74 TOTAL CAPITAL & RESERVE 192,797.47 152.94 NON - CURRENT LIABILITIES 192,797.47 152.94 NON - CURRENT LIABILITIES 20.00 0.00 M.E.B. (I.F. D) Loan 219.51 0.07 U. C. F Loan 2.24 0.01 Subsidiary Loan 8.29 0.01 TOTAL LONG TERM LIABILITIES 236.67 0.19		0.08	0.00
J.I.C.A Grant 0.00 0.00 FINIDA Grant 0.00 0.00 Trade Council Granted Log Contribution 0.00 0.00 FPJVC Contribution 0.00 0.00 Dam Clearing Contribution 0.00 0.00 Company Contribution - Asia World 0.00 0.00 Company Contribution - CIFG 0.00 0.00 Joint Venture Capitalization 62.77 0.05 Union Consolidated Fund 106.97 0.08 Retained Earning [Old] 0.00 0.00 Retained Earning [Surplus/ Deficit] 190,027.57 150.74 TOTAL CAPITAL & RESERVE 192,797.47 152.94 NON - CURRENT LIABILITIES 190,027.57 150.74 LONG TERM LIABILITIES 0.00 0.00 A.I.D Loan (Oakkyin Saw Mill) 1.63 0.00 M.E.B (I.F.D) Loan 219.51 0.17 U C F Loan 7.24 0.01 Subsidiary Loan 8.29 0.01 TOTAL LONG TERM LIABILITIES 193,034.14 153.13 CURRENT LIABILITIES 193,034.14 153.13 CURRENT		1.30	0.00
J.I.C.A Grant 0.00 0.00 FINIDA Grant 0.00 0.00 Trade Council Granted Log Contribution 0.00 0.00 FPJVC Contribution 0.00 0.00 Dam Clearing Contribution 0.00 0.00 Company Contribution - Asia World 0.00 0.00 Company Contribution - CIFG 0.00 0.00 Joint Venture Capitalization 62.77 0.05 Union Consolidated Fund 106.97 0.08 Retained Earning [Old] 0.00 0.00 Retained Earning [Surplus/ Deficit] 190,027.57 150.74 TOTAL CAPITAL & RESERVE 192,797.47 152.94 NON - CURRENT LIABILITIES 190,027.57 150.74 LONG TERM LIABILITIES 0.00 0.00 A.I.D Loan (Oakkyin Saw Mill) 1.63 0.00 M.E.B (I.F.D) Loan 219.51 0.17 U C F Loan 7.24 0.01 Subsidiary Loan 8.29 0.01 TOTAL LONG TERM LIABILITIES 193,034.14 153.13 CURRENT LIABILITIES 193,034.14 153.13 CURRENT		10.60	0.01
Trade Council Granted Log Contribution 0.00 0.00 FPJVC Contribution 0.00 0.00 Dam Clearing Contribution 0.00 0.00 Company Contribution - Asia World 0.00 0.00 Company Contribution - CIFG 0.00 0.00 Joint Venture Capitalization 62.77 0.05 Union Consolidated Fund 106.97 0.88 Retained Earning [Old] -0.60 0.00 Retained Earning [Surplus/ Deficit] 190,027.57 150.74 TOTAL CAPITAL & RESERVE 192,797.47 152.94 NON - CURRENT LIABILITIES 190,027.57 150.74 LOG TERM LIABILITIES 1 1 1 1 1 1 1 1 1 1 1 1 1 2 9 1	•	0.00	0.00
FPJVC Contribution 0.00 0.00 Dam Clearing Contribution 0.00 0.00 Company Contribution - Asia World 0.00 0.00 Company Contribution - CIFG 0.00 0.00 Joint Venture Capitalization 62.77 0.05 Union Consolidated Fund 106.97 0.08 Retained Earning [Old] -0.60 0.00 Retained Earning [Surplus/ Deficit] 190,027.57 150.74 TOTAL CAPITAL & RESERVE 192,797.47 152.94 NON - CURRENT LIABILITIES VAIL DEVILOR OF TERM LIABILITIES 0.00 0.00 A.I.D Loan (Oakkyin Saw Mill) 1.63 0.00 0.00 M.E.B (I.F.D) Loan 219.51 0.17 0.17 U C F Loan 7.24 0.01 0.01 Subsidiary Loan 8.29 0.01 0.01 TOTAL LONG TERM LIABILITIES 236.67 0.19 TOTAL NON-CURRENT LIABILITIES 193,034.14 153.13 CURRENT LIABILITIES 193,034.14 153.13 CURRENT LIABILITIES 1,092.87	FINIDA Grant	0.00	0.00
FPJVC Contribution 0.00 0.00 Dam Clearing Contribution 0.00 0.00 Company Contribution - Asia World 0.00 0.00 Company Contribution - CIFG 0.00 0.00 Joint Venture Capitalization 62.77 0.05 Union Consolidated Fund 106.97 0.08 Retained Earning [Old] -0.60 0.00 Retained Earning [Surplus/ Deficit] 190,027.57 150.74 TOTAL CAPITAL & RESERVE 192,797.47 152.94 NON - CURRENT LIABILITIES VAIL Desired LIABILITIES 0.00 0.00 A.I.D Loan (Oakkyin Saw Mill) 1.63 0.00 0.00 M.E.B (I.F.D) Loan 219.51 0.17 0.17 U C F Loan 7.24 0.01 0.01 Subsidiary Loan 8.29 0.01 0.01 TOTAL LONG TERM LIABILITIES 236.67 0.19 0.19 TOTAL NON-CURRENT LIABILITIES 193,034.14 153.13 CURRENT LIABILITIES 3.28 0.00 Ded: Withheld From Officers & Staff <td< td=""><td>Trade Council Granted Log Contribution</td><td>0.00</td><td>0.00</td></td<>	Trade Council Granted Log Contribution	0.00	0.00
Company Contribution - Asia World 0.00 0.00 Company Contribution - CIFG 0.00 0.00 Joint Venture Capitalization 62.77 0.05 Union Consolidated Fund 106.97 0.08 Retained Earning [Old] -0.60 0.00 Retained Earning [Surplus/ Deficit] 190,027.57 150.74 TOTAL CAPITAL & RESERVE 192,797.47 152.94 NON -CURRENT LIABILITIES V V LONG TERM LIABILITIES 0.00 0.00 A.I.D Loan (Oakkyin Saw Mill) 1.63 0.00 M.E.B (I.F.D) Loan 219.51 0.17 U C F Loan 7.24 0.01 Subsidiary Loan 8.29 0.01 TOTAL LONG TERM LIABILITIES 236.67 0.19 TOTAL NON-CURRENT LIABILITIES 193,034.14 153.13 CURRENT LIABILITIES 1,092.87 0.87 Ded: Withheld From Officers & Staff 3.28 0.00 Accounts Payable 1,092.87 0.87 Ded: Withheld From Officers & Staff 3.26 0.02		0.00	0.00
Company Contribution - Asia World 0.00 0.00 Company Contribution - CIFG 0.00 0.00 Joint Venture Capitalization 62.77 0.05 Union Consolidated Fund 106.97 0.08 Retained Earning [Old] -0.00 0.00 Retained Earning [Surplus/ Deficit] 190,027.57 150.74 TOTAL CAPITAL & RESERVE 192,797.47 152.94 NON -CURRENT LIABILITIES V V LONG TERM LIABILITIES 0.00 0.00 A.I.D Loan (Oakkyin Saw Mill) 1.63 0.00 M.E.B (I.F.D) Loan 219.51 0.17 U C F Loan 7.24 0.01 Subsidiary Loan 8.29 0.01 TOTAL LONG TERM LIABILITIES 236.67 0.19 TOTAL LONG TERM LIABILITIES 193,034.14 153.13 CURRENT LIABILITIES 1,092.87 0.87 Ded: Withheld From Officers & Staff 3.28 0.00 Accounts Payable 1,092.87 0.87 Ded: Withheld From Officers & Staff 3.26 0.02	Dam Clearing Contribution	0.00	0.00
Company Contribution - CIFG 0.00 0.00 Joint Venture Capitalization 62.77 0.05 Union Consolidated Fund 106.97 0.08 Retained Earning [Old] -0.60 0.00 Retained Earning [Surplus/ Deficit] 190,027.57 150.74 TOTAL CAPITAL & RESERVE 192,797.47 152.94 NON - CURRENT LIABILITIES VAIL DEVENTMENT LIABILITIES VAIL DEVENTMENT LIABILITIES Thai Loan 0.00 0.00 A.I.D Loan (Oakkyin Saw Mill) 1.63 0.00 M.E.B (I.F.D) Loan 219.51 0.17 U C F Loan 7.24 0.01 Subsidiary Loan 8.29 0.01 TOTAL LONG TERM LIABILITIES 236.67 0.19 TOTAL NON-CURRENT LIABILITIES 193,034.14 153.13 CURRENT LIABILITIES 193,034.14 153.13 CURRENT LIABILITIES 3.28 0.00 Accounts Payable 1,092.87 0.87 Ded: Withheld From Officers & Staff 3.28 0.00 Accrued Expenses 4,115.68 3.2		0.00	0.00
Joint Venture Capitalization 62.77 0.05 Union Consolidated Fund 106.97 0.08 Retained Earning [Old] -0.60 0.00 Retained Earning [Surplus/ Deficit] 190,027.57 150.74 TOTAL CAPITAL & RESERVE 192,797.47 152.94 NON - CURRENT LIABILITIES LONG TERM LIABILITIES LONG TERM LIABILITIES U C F Loan 0.00 0.00 M.E.B (I.F.D) Loan 219.51 0.17 U C F Loan 7.24 0.01 Subsidiary Loan 8.29 0.01 TOTAL LONG TERM LIABILITIES 236.67 0.19 TOTAL NON-CURRENT LIABILITIES 193,034.14 153.13 CURRENT LIABILITIES Accounts Payable 1,092.87 0.87 Ded: Withheld From Officers & Staff 3.28 0.00 Accrued Expenses 4,115.68 3.26 Royalty Payable 21.06 0.02 Freight Payable 180.34 0.14 Customer Deposit 424.27 0.34		0.00	0.00
Retained Earning [Old] -0.60 0.00 Retained Earning [Surplus/ Deficit] 190,027.57 150.74 TOTAL CAPITAL & RESERVE 192,797.47 152.94 NON -CURRENT LIABILITIES LONG TERM LIABILITIES Thai Loan 0.00 0.00 A.I.D Loan (Oakkyin Saw Mill) 1.63 0.00 M.E.B (I.F.D) Loan 219.51 0.17 U C F Loan 7.24 0.01 Subsidiary Loan 8.29 0.01 TOTAL LONG TERM LIABILITIES 236.67 0.19 TOTAL NON-CURRENT LIABILITIES 193,034.14 153.13 CURRENT LIABILITIES 1,092.87 0.87 Ded: Withheld From Officers & Staff 3.28 0.00 Accounts Payable 1,092.87 0.87 Ded: Withheld From Officers & Staff 3.28 0.00 Accrued Expenses 4,115.68 3.26 Royalty Payable 21.06 0.02 Freight Payable 180.34 0.14 Customer Deposit 424.27 0.34	Joint Venture Capitalization	62.77	0.05
Retained Earning [Surplus/ Deficit] 190,027.57 150.74 TOTAL CAPITAL & RESERVE 192,797.47 152.94 NON -CURRENT LIABILITIES LONG TERM LIABILITIES Thai Loan 0.00 0.00 A.I.D Loan (Oakkyin Saw Mill) 1.63 0.00 M.E.B (I.F.D) Loan 219.51 0.17 U C F Loan 7.24 0.01 Subsidiary Loan 7.24 0.01 TOTAL LONG TERM LIABILITIES 236.67 0.19 TOTAL NON-CURRENT LIABILITIES 193,034.14 153.13 CURRENT LIABILITIES Accounts Payable 1,092.87 0.87 Ded: Withheld From Officers & Staff 3.28 0.00 Accrued Expenses 4,115.68 3.26 Royalty Payable 21.06 0.02 Freight Payable 180.34 0.14 Customer Deposit 424.27 0.34	Union Consolidated Fund	106.97	0.08
TOTAL CAPITAL & RESERVE 192,797.47 152.94 NON -CURRENT LIABILITIES LONG TERM LIABILITIES Thai Loan 0.00 0.00 A.I.D Loan (Oakkyin Saw Mill) 1.63 0.00 M.E.B (I.F.D) Loan 219.51 0.17 U C F Loan 7.24 0.01 Subsidiary Loan 8.29 0.01 TOTAL LONG TERM LIABILITIES 236.67 0.19 TOTAL NON-CURRENT LIABILITIES 193,034.14 153.13 CURRENT LIABILITIES Accounts Payable 1,092.87 0.87 Ded: Withheld From Officers & Staff 3.28 0.00 Accrued Expenses 4,115.68 3.26 Royalty Payable 21.06 0.02 Freight Payable 180.34 0.14 Customer Deposit 424.27 0.34	Retained Earning [Old]	-0.60	0.00
TOTAL CAPITAL & RESERVE 192,797.47 152.94 NON -CURRENT LIABILITIES LONG TERM LIABILITIES Thai Loan 0.00 0.00 A.I.D Loan (Oakkyin Saw Mill) 1.63 0.00 M.E.B (I.F.D) Loan 219.51 0.17 U C F Loan 7.24 0.01 Subsidiary Loan 8.29 0.01 TOTAL LONG TERM LIABILITIES 236.67 0.19 TOTAL NON-CURRENT LIABILITIES 193,034.14 153.13 CURRENT LIABILITIES Accounts Payable 1,092.87 0.87 Ded: Withheld From Officers & Staff 3.28 0.00 Accrued Expenses 4,115.68 3.26 Royalty Payable 21.06 0.02 Freight Payable 180.34 0.14 Customer Deposit 424.27 0.34		190,027.57	150.74
LONG TERM LIABILITIES Thai Loan 0.00 0.00 A.I.D Loan (Oakkyin Saw Mill) 1.63 0.00 M.E.B (I.F.D) Loan 219.51 0.17 U C F Loan 7.24 0.01 Subsidiary Loan 8.29 0.01 TOTAL LONG TERM LIABILITIES 236.67 0.19 TOTAL NON-CURRENT LIABILITIES 193,034.14 153.13 CURRENT LIABILITIES Accounts Payable 1,092.87 0.87 Ded: Withheld From Officers & Staff 3.28 0.00 Accrued Expenses 4,115.68 3.26 Royalty Payable 21.06 0.02 Freight Payable 180.34 0.14 Customer Deposit 424.27 0.34	TOTAL CAPITAL & RESERVE	192,797.47	152.94
Thai Loan 0.00 0.00 A.I.D Loan (Oakkyin Saw Mill) 1.63 0.00 M.E.B (I.F.D) Loan 219.51 0.17 U C F Loan 7.24 0.01 Subsidiary Loan 8.29 0.01 TOTAL LONG TERM LIABILITIES 236.67 0.19 TOTAL NON-CURRENT LIABILITIES 193,034.14 153.13 CURRENT LIABILITIES Accounts Payable 1,092.87 0.87 Ded: Withheld From Officers & Staff 3.28 0.00 Accrued Expenses 4,115.68 3.26 Royalty Payable 21.06 0.02 Freight Payable 180.34 0.14 Customer Deposit 424.27 0.34	NON -CURRENT LIABILITIES		
A.I.D Loan (Oakkyin Saw Mill) 1.63 0.00 M.E.B (I.F.D) Loan 219.51 0.17 U C F Loan 7.24 0.01 Subsidiary Loan 8.29 0.01 TOTAL LONG TERM LIABILITIES 236.67 0.19 TOTAL NON-CURRENT LIABILITIES 193,034.14 153.13 CURRENT LIABILITIES Accounts Payable 1,092.87 0.87 Ded: Withheld From Officers & Staff 3.28 0.00 Accrued Expenses 4,115.68 3.26 Royalty Payable 21.06 0.02 Freight Payable 180.34 0.14 Customer Deposit 424.27 0.34	LONG TERM LIABILITIES		
M.E.B (I.F.D) Loan 219.51 0.17 U C F Loan 7.24 0.01 Subsidiary Loan 8.29 0.01 TOTAL LONG TERM LIABILITIES 236.67 0.19 TOTAL NON-CURRENT LIABILITIES 193,034.14 153.13 CURRENT LIABILITIES Accounts Payable 1,092.87 0.87 Ded: Withheld From Officers & Staff 3.28 0.00 Accrued Expenses 4,115.68 3.26 Royalty Payable 21.06 0.02 Freight Payable 21.06 0.02 Freight Payable 180.34 0.14 Customer Deposit 424.27 0.34	Thai Loan	0.00	0.00
U C F Loan 7.24 0.01 Subsidiary Loan 8.29 0.01 TOTAL LONG TERM LIABILITIES 236.67 0.19 TOTAL NON-CURRENT LIABILITIES 193,034.14 153.13 CURRENT LIABILITIES Accounts Payable 1,092.87 0.87 Ded: Withheld From Officers & Staff 3.28 0.00 Accrued Expenses 4,115.68 3.26 Royalty Payable 21.06 0.02 Freight Payable 180.34 0.14 Customer Deposit 424.27 0.34	A.I.D Loan (Oakkyin Saw Mill)	1.63	0.00
Subsidiary Loan 8.29 0.01 TOTAL LONG TERM LIABILITIES 236.67 0.19 TOTAL NON-CURRENT LIABILITIES 193,034.14 153.13 CURRENT LIABILITIES Accounts Payable 1,092.87 0.87 Ded: Withheld From Officers & Staff 3.28 0.00 Accrued Expenses 4,115.68 3.26 Royalty Payable 21.06 0.02 Freight Payable 180.34 0.14 Customer Deposit 424.27 0.34	M.E.B (I.F.D) Loan	219.51	0.17
TOTAL LONG TERM LIABILITIES 236.67 0.19 TOTAL NON-CURRENT LIABILITIES 193,034.14 153.13 CURRENT LIABILITIES Accounts Payable 1,092.87 0.87 Ded: Withheld From Officers & Staff 3.28 0.00 Accrued Expenses 4,115.68 3.26 Royalty Payable 21.06 0.02 Freight Payable 180.34 0.14 Customer Deposit 424.27 0.34	U C F Loan	7.24	0.01
CURRENT LIABILITIES 193,034.14 153.13 Accounts Payable 1,092.87 0.87 Ded: Withheld From Officers & Staff 3.28 0.00 Accrued Expenses 4,115.68 3.26 Royalty Payable 21.06 0.02 Freight Payable 180.34 0.14 Customer Deposit 424.27 0.34	Subsidiary Loan	8.29	0.01
CURRENT LIABILITIES Accounts Payable 1,092.87 0.87 Ded: Withheld From Officers & Staff 3.28 0.00 Accrued Expenses 4,115.68 3.26 Royalty Payable 21.06 0.02 Freight Payable 180.34 0.14 Customer Deposit 424.27 0.34	TOTAL LONG TERM LIABILITIES	236.67	0.19
Accounts Payable 1,092.87 Ded: Withheld From Officers & Staff 3.28 0.00 Accrued Expenses 4,115.68 3.26 Royalty Payable 21.06 0.02 Freight Payable 180.34 0.14 Customer Deposit 424.27 0.34	TOTAL NON-CURRENT LIABILITIES	193,034.14	153.13
Ded: Withheld From Officers & Staff 3.28 0.00 Accrued Expenses 4,115.68 3.26 Royalty Payable 21.06 0.02 Freight Payable 180.34 0.14 Customer Deposit 424.27 0.34	CURRENT LIABILITIES		
Accrued Expenses 4,115.68 3.26 Royalty Payable 21.06 0.02 Freight Payable 180.34 0.14 Customer Deposit 424.27 0.34	Accounts Payable	1,092.87	0.87
Royalty Payable 21.06 0.02 Freight Payable 180.34 0.14 Customer Deposit 424.27 0.34	Ded: Withheld From Officers & Staff	3.28	0.00
Royalty Payable 21.06 0.02 Freight Payable 180.34 0.14 Customer Deposit 424.27 0.34	Accrued Expenses	4,115.68	3.26
Freight Payable 180.34 0.14 Customer Deposit 424.27 0.34			0.02
	Freight Payable	180.34	0.14
Timber Sales Deposit 1,028.27	Customer Deposit	424.27	0.34
	Timber Sales Deposit	1,028.27	0.82

FY	MMK million	USD million
Other Deposit	428.71	0.34
Commodity & Service Tax Payable	1.50	0.00
State Contribution Payable (old)	251.40	0.20
State Contribution Payable (2014-2015)	0.00	0.00
State Contribution Payable (2015-2016)	30,490.25	24.19
State Contribution Payable (2016-2017)	13,135.75	10.42
Sales Tax Payable	366.63	0.29
Income Tax Payable (Old)	139.40	0.11
Income Tax Payable (2014-2015)	0.00	0.00
Income Tax Payable (2015-2016)	38,112.06	30.23
Income Tax Payable (2016-2017)	16,419.71	13.03
Commercial Tax Payable	6,945.55	5.51
Transfer & Adjustment	4,809.20	3.82
Stores Valuation	341.57	0.27
Other Liabilities	23.29	0.02
Land Used Premium	171.65	0.14
Deferred Income(Grant)	3,414.72	2.71
Other Credit Balance	35.64	0.03
Other Current (Old)	0.00	0.00
Nationalized Teak & Hardwood Log Suspenses	0.00	0.00
TOTAL CURRENT LIABILITIES	121,952.80	96.74
TOTAL EQUITY & LIABILITIES	314,986.94	249.87

General Administrative Expenses (2016/17)

No	State and Region	MMK	USD	%
1	Headquarters	3,594,913,490	2,851,752	44.17%
2	Bago Region (East)	512,759,633	406,759	6.30%
3	Mandalay Region	424,022,082	336,366	5.21%
4	Union Area Naypyitaw	338,275,509	268,345	4.16%
5	Ayeyarwaddy Region	331,333,426	262,838	4.07%
6	Sagaing Region	295,213,928	234,186	3.63%
7	Shan State (North)	242,051,458	192,013	2.97%
8	Magway Region	190,669,565	151,253	2.34%
9	Yangon Region	186,254,698	147,751	2.29%
10	No(10) Sawmill	163,838,907	129,969	2.01%
11	Bago Region (West)	154,326,970	122,424	1.90%
12	No(1) Sawmill	148,400,815	117,723	1.82%
13	Shan State (South)	123,740,268	98,160	1.52%
14	No(4) Sawmill	122,924,411	97,513	1.51%
15	No(4) Furniture factory	110,294,800	87,494	1.36%
16	No (6-B) Sawmill	104,535,674	82,925	1.28%
17	No(8) Sawmill	94,010,416	74,576	1.16%
18	Kachin State	89,070,444	70,657	1.09%
19	No(2) Sawmill	86,116,061	68,314	1.06%
20	No(2) Plywood	62,488,463	49,570	0.77%
21	No(2) Furniture factory	62,387,560	49,490	0.77%
22	No(9) Sawmill	55,128,099	43,732	0.68%
23	Rakhine State	54,719,743	43,408	0.67%
24	No(1) Veneer	51,487,681	40,844	0.63%
25	No(5) Furniture factory	49,773,010	39,484	0.61%
26	Tanintharyi Region	45,883,570	36,398	0.56%
27	No(3) Sawmill	44,031,168	34,929	0.54%
28	Glue Factory	43,689,430	34,658	0.54%
29	No(5) Plywood	42,803,013	33,955	0.53%
30	No(1) Plywood	38,324,904	30,402	0.47%
31	No(1) Furniture factory	37,357,894	29,635	0.46%
32	No(1) Moulding	36,399,961	28,875	0.45%
33	Round Log Sale(Hardwood)	36,147,400	28,675	0.44%
34	Kayah State	32,250,892	25,584	0.40%
35	No(7) Furniture factory	27,863,130	22,103	0.34%
36	No(4) Plywood	25,291,970	20,063	0.31%
37	No(6) Furniture factory	22,319,094	17,705	0.27%
38	No(3) Furniture factory	21,245,416	16,853	0.26%
39	Kayin State	16,403,655	13,013	0.20%
40	Mon State	10,019,547	7,948	0.12%
41	No(2-A) Moulding	6,219,118	4,933	0.08%
42	No(10) Furniture factory	1,499,550	1,190	0.02%
43	No(9) Furniture factory	1,456,100	1,155	0.02%
	Total	8,137,942,924	6,455,619	100%

Source: MTE.

Annex 11: Payment Flows Description

N°	Payment flows	Definition
1	Capital gains tax	
2	Commercial Tax (CT)	Commercial tax is levied on the gross sales of timber as defined in the Commercial Tax Law (Schedule 5). For imported goods, commercial tax is calculated via the "cost, insurance and freight" (CIF) value of goods. Commercial tax is levied at 5%.
3	Dividends	Dividends received for participation in FPJVC's capital.
4	Entrance fees for Parks, Departmental Instructions	
5	Fees	Sawmill license fees, elephant registration fees and premium fees for land, Departmental Instructions
6	Fines	Fines from forest offences, compansation fees for clrearing of trees by development projects, Departmental Instructions
7	Imports Duties	Goods imported in Myanmar are subject to Customs Duties on importation and are required to be declared to the MCD accordingly.
8	Income for selling of seized forest products	
9	Income from selling tender forms	
10	Income from timber sale to the Government Agencies	Income for selling of timber with flow price for governmental organizations, regional development projects (religious purposes and infrastrusture). Income from tender sale, standing orders by MONREC
11	Income Tax	An enterprise registered under the Myanmar Companies Act, an entity registered under the Myanmar Foreign Investment Law (MFIL) and a registered Myanmar branch of a foreign entity which enjoys incentives under MFIL are subject to income tax at 25%.
12	Land rental fees	Land retal fees, Departmental Instructions
13	Other accounts	Other accounts: 55% of MTE's profit to be transferred to Budget Department (BD)
14	Revenure for tender sale Firewood Charcoal Bamboo Non-timber forest product	
15	Royalty	It is levied on timber extraction and paid by MTE to the FD.
16	Specific Goods Tax	Specific Goods Tax is levied on uncut log and sawn timber :5% (import and local sales) & 10% (export sales) in accord with the Union Taxation Law 2017.
17	Stamp duties	
18	State Contribution	MTE pay 20% of its profit to MoFP as a state contribution.

Annex 13: Information about other companies¹

Breakdown of payments by companies

		1	nitial figures	-	^	diustmont	te		Figures in Final figures	MMK million
No.	Company	Company	Govt	Difference	Company	djustment. Govt	Difference	Company	Govt	Difference
1	FPJVC	1,861.90	1,877.63	-15.73	15.73		15.73	1,877.63	1,877.63	
2	Htoo Trading Co., Ltd	,	891.10	-891.10	851.72		851.72	851.72	891.10	-39.38
3	Golden Flower Co., Ltd	851.76	853.15	-1.38	1.23	-0.15	1.38	852.99	852.99	
4	Nature Timber Trading Co., Ltd	367.87	187.59	180.28	65.62	245.90	-180.28	433.50	433.50	
5	Myat Noe Thu Co., Ltd.	29.16	184.01	-154.85				29.16	184.01	-154.85
6	Chin Su Myanmar Co., Ltd	157.17	157.17					157.17	157.17	
7	Myanmar Korea Timber International Ltd	504.47	138.79	365.69				504.47	138.79	365.69
8	Myanmar Rice Trading Co., Ltd (MRT)	173.17	78.66	94.52				173.17	78.66	94.52
9	Tin Myint Yee Trading Co., Ltd	64.30	66.09	-1.78		-1.78	1.78	64.30	64.30	
10	K K N Enterprise Co., LTD	58.95	57.94	1.01	0.20	1.21	-1.01	59.15	59.15	
11	TIN WIN TUN PRODUCTION COMPANY LIMITED	57.42	70.26	-12.83		-12.83	12.83	57.42	57.42	
12	MAK (Myanmar) Plywood Industries Private Limited		57.10	-57.10					57.10	-57.10
13	Win Enterprise Ltd	46.65	41.56	5.09		5.09	-5.09	46.65	46.65	
14	TIN WIN TUN INTERNATIONAL TRADING COMPANY LIMITED	45.20	40.20	5.00		5.00	-5.00	45.20	45.20	
15	San May Trading Co., Ltd	283.88	41.35	242.53	-239.46	3.07	-242.53	44.43	44.43	
16	MGP Trading Co., Ltd	36.57	36.57					36.57	36.57	
17	Manaw Phyu Company Limited	27.18	69.50	-42.32		-43.67	43.67	27.18	25.83	1.35
18	Lucre Wood Co., Ltd	33.63	15.94	17.69	-16.83		-16.83	16.80	15.94	0.86
19	Khaing Su Thu Industrial Co., Ltd	10.28	9.39	0.89		0.89	-0.89	10.28	10.28	
20	GLOBAL STAR COMPANY LIMITED	5.37	7.49	-2.11	2.11		2.11	7.49	7.49	
21	GLOBAL WOODCRAFT INDUSTRIES LTD	307.73	3.99	303.74	-303.68	0.55	-304.23	4.05	4.54	-0.49
22	Myanmar SLP Wood Company Limited				0.65	0.65		0.65	0.65	
23	Myanmar Peltier Bois Company Limited		0.63	-0.63					0.63	-0.63
24	Concorde Industries Ltd	0.07	0.15	-0.08	0.08		0.08	0.15	0.15	
25	Momentun Trading Enterprise Ltd		26.01	-26.01		-26.01	26.01			
26	Myat Zaw & Young Brother Co., Ltd	26.45		26.45				26.45		26.45
	Total payments	4,949.19	4,912.23	36.96	377.39	177.93	199.46	5,326.58	5,090.16	236.42

¹ Source: EITI Data.

Breakdown of payments by tax

Figures i	in	MMK	mil	lion
-----------	----	-----	-----	------

NI °	Covernment agency / Bayment flow		Initial figures Adjustments Final fig			Adjustments			Final figures	
IN	Government agency / Payment flow	Company	Govt	Difference	Company	Govt	Difference	Company	Govt	Difference
	Internal Revenue Department (IRD)	4,919.93	4,874.76	45.17	376.70	180.81	195.89	5,296.63	5,055.57	241.06
1	Income tax	2,455.42	2,707.59	-252.17	246.49	31.12	215.37	2,701.92	2,738.71	-36.80
2	Commercial tax (CT)	1,344.73	1,852.65	-507.92	561.78	143.78	417.99	1,906.50	1,996.43	-89.93
3	Capital gains tax	188.85	235.87	-47.02	51.71	4.69	47.02	240.56	240.56	
4	Special Good Tax (SGT)	681.14	78.66	602.48	-243.43		-243.43	437.71	78.66	359.05
5	Import duties	1.21		1.21		1.21	-1.21	1.21	1.21	
6	Stamp duties	8.73		8.73				8.73		8.73
	Myanmar Customs department (MCD)	29.27	37.47	-8.20	0.69	-2.88	3.57	29.95	34.59	-4.63
7	Import Duties	29.27	37.47	-8.20	0.69	-2.88	3.57	29.95	34.59	-4.63
	Total payments	4,949.19	4,912.23	36.96	377.39	177.93	199.46	5,326.58	5,090.16	236.42

Breakdown of payments by companies and tax1

Figures in MMK million

No.	Company	Income tax	СТ	SGT	Stamp duties	Capital gains tax	Import duties	Total
1	FPJVC	1,365.41	501.00		•	11.22		1,877.63
2	Golden Flower Co.,Ltd	180.56	494.92			177.51		852.99
3	Htoo Trading Co., Ltd	262.07	542.52			47.14		851.72
4	Myanmar Korea Timber International Ltd	87.20	51.38	337.90	7.38		20.61	504.47
5	Nature Timber Trading Co.,Ltd	200.85	226.33				6.32	433.50
6	Myanmar Rice Trading Co., Ltd (MRT)	94.52		78.66				173.17
7	Chin Su Myanmar Co., Ltd	118.87	37.67				0.64	157.17
8	Tin Myint Yee Trading Co.,Ltd	64.30						64.30
9	K K N Enterprise Co., LTD	56.66	1.27				1.21	59.15
10	TIN WIN TUN PRODUCTION COMPANY Ltd	47.41	8.92				1.09	57.42
11	Win Enterprise Ltd	41.95				4.69		46.65
12	TIN WIN TUN INTERNATIONAL TRADING COMPANY Ltd	45.20						45.20
13	San May Trading Co., Ltd	40.74	3.07				0.61	44.43
14	MGP Trading Co., Ltd	36.57						36.57
15	Myat Noe Thu Co., Ltd.	22.02	7.14					29.16
16	Manaw Phyu Company Ltd	3.80	22.03		1.35			27.18
17	Myat Zaw & Young Brother Co., Ltd	1.07	4.23	21.15				26.45
18	Lucre Wood Co., Ltd	16.80						16.80
19	Khaing Su Thu Industrial Co., Ltd	10.28						10.28
20	GLOBAL STAR COMPANY Ltd	3.94	3.55					7.49
21	GLOBAL WOODCRAFT INDUSTRIES Ltd	0.97	2.47				0.61	4.05
22	Myanmar SLP Wood Company Ltd	0.65						0.65
23	Concorde Industries Ltd	0.07					0.08	0.15
	Total payments	2,701.92	1,906.50	437.71	8.73	240.56	31.16	5,326.58

¹ According to the IRD, the Special Goods Tax (SGT) paid by Myanmar Korea Timber International Ltd corresponded to the amount deducted by MTE on purchases of timber during the FYs 2016/17 and 2017/18. The company was registered in Myanmar as a producer of slabs and paid taxes to IRD accordingly (i.e. with the exemption of SGT). SGT could not be offset with other taxes. There was a difference due to the reported commercial tax on import by company in FY 2017/018.

Annex 14: Calendar for Open Tender Sales for the FY 2016/17 (Teak/Hardwood, Logs/Conversions)¹

N°	Date
1	Friday 22 April 2016
2	Monday 25 April 2016
3	Friday 27 May 2016
4	Monday 30 May 2016
5	Friday 24 June 2016
6	Monday 27 June 2016
7	Friday 22 July 2016
8	Monday 25 July 2016

Ν°	Date
9	Friday 26 August 2016
10	Monday 29 August 2016
11	Friday 23 September 2016
12	Monday 26 September 2016
13	Friday 28 October 2016
14	Monday 31 October 2016
15	Friday 25 November 2016
16	Monday 28 November 2016

Ν°	Date
17	Friday 16 December 2016
18	Monday 19 December 2016
19	Friday 27 January 2017
20	Monday 30 January 2017
21	Friday 24 February 2017
22	Monday 27 February 2017
23	Friday 24 March 2017
24	Monday 28 March 2017

¹ Source: MTE.

Annex 15: Persons Contacted or Involved

Persons involved

Independent Administrator (IA) BDO LLP		
Tim Woodward	Partner	
Ben Toorabally	Mission Director	
Hédi Zaghouani	Team Leader	
Helmi Ben Rhouma	Audit Senior	
Olfa Marzougui	Audit Senior	
Joe Yew	Local Mission Director	
Nang Hnin Thet Htwe	Local Senior Executive	
Su Mon Aung Crystal	Local Senior Executive	

Persons contacted

National Coordination Secretariat (NCS)			
U Soe Win	National Coordinator		
U Aung Khine	Deputy National Coordinator		
U Htun Paw Oo	Technical Specialist		
Daw Zin Mar Myaing	Programme and Technical Advisor		
Daw Hnin Htet Htet Aung	Program Manager		
U Hein Htet Soe	Technical Officer		
U Nay Min Maung	Technical Coordinator		
Budget Department (BD)	Budget Department (BD)		

Budget Department (BD)	
Daw Khin Khin Lwin	Director
Daw Khin Pa Pa Khaing	Assistant Director
Daw Phyu Phyu Thant	Assistant Director
Daw Thwe Thwe Tun	Deputy Director

Budget Department (SEE)	
Daw War War Tun	Director
Daw Swe Zin Oo	Assistant Director
Daw Cho Cho Win	Assistant Director
Daw Moe Thuzar Win	Assistant Director
Daw Chaw Su Khine	Deputy Director

Forest Department (FD)		
Dr. Nyi Nyi Kyaw	Director General	
U Kyaw Kyaw Lwin	Deputy Director General	
U Tin Tun	Director	
U Aung Win Htun	Director	
U Khin Maung Win	Director	
U Kyaw Myo Htwe	Deputy Director	
U Phyo Zin Mon Naing	Assistant Director	
U Hla Htay Aung	Assistant Director	

Myanma Timber Enterprise (MTE)		
U Saw John Shwe Ba	Managing Director	
U Nyi Nyi Tun	General Manager (Planning)	
U Hla Moe Aung	General Manager (Extraction)	
Daw Theingi Win	General Manager (Finance)	
U Gyaw Thet Aung	Deputy General Manager (Marketing)	
Daw Tin Tin Oo	Assistant General Manager	

Treasury Department (1D)	
Daw Hay Mar Hnin	Staff Officer

Internal Revenue Department (IRD)		
Daw Mu Mu Saw	Director (Statistics Directorate)	
Daw Myat Theingi	Staff Officer	
U Aung Lwin	Assistant Director	
U Ne Lin Aye	Deputy Director	
Daw Ei Ei Khaing	Deputy Staff officer	

Myanmar Customs Department (MCD)	
U Than Swe Tint	Assistant Director
U Zaw Zaw	Assistant Director
Daw Shwe Sin Win	Custom Inspector
Daw May Yadanar Tun	Custom Inspector
Daw Win Win Than	Deputy Custom Inspector

Office of the Auditor General (OAG)	
Daw Khaing Khaing Ag	Director General
Daw San San Win	Deputy Director General
Daw Hla Hla Kyein	Director
Daw San San Myint	Director
Daw Hla Than	Deputy Director (Natural Resources)
Daw Mary	Assistant Director
Daw Kywat Kywat Htun	Asssitant Director

The Nature Conservacy

Dr. Tint Lwin Thaung Country Director

Central Statistical Organization (CSO)	
U Than Zaw	Deputy Director General
Daw Khin Moe Moe	Director
Daw Cing Lun Hwai	Director
Daw Hla Myo Khaing	Staff Officer
Daw Thein Htet Htet Wai	Deputy Staff Officer
Daw Phu Pwint Phyu	Deputy Staff Officer
Daw Ei Thandar Soe	Deputy Staff Officer
U Yan Myo Aung	Deputy Staff Officer

Natural Resource Governance Institute (NRGI)		
Maw Htun Aung	Myanmar Country Manager	
Hosana Chay	Myanmar Officer	
Daw Aye Kyithar Swe	Myanmar Senior Officer	

Myanmar Alliance for Transparency and Accountability (MATA)	
U Myo Min Thant	Program Coordinator (EITI)
U Htoo Aung	Program Coordinator (EITI / Communication)
U Ye Thein Oo	Member of MATA
U Naing Lin Htut	Member of MATA

World Bank Group (WBG)	
Shona Kirkwood	EITI Implementation Support Coordinator
Tinzar Htun	EITI Implémentation Support Consultant

Forest Products Joint-Venture Corp	poration Ltd. (FPJVC)
---	----------------------	---

U Khin Maung Oo Vice Chaiman

U Kyaw Win General Manager

Daw Mya Myitzu Maung Deputy General Manager

Sone Sie

Dr. Yazar Minn Strategic Advisor - Forestry

Spectrum

David Allan

Myanmar Forest Products Merchant Federation (MFPMF)

Dr Sein Win Chairman

Ministry of Commerce - Department of Trade

U Minn Minn Director General

Daw Cho Thet Mu Deputy Director

Forest Trends

Daw Khin Saw Htay Policy Analyst

Annex 16: Glossary of terms

Abbreviation	Meaning
AAC	Annual Allowable Cut
AML	Anti-Money Laundering
APG	Asia/Pacific Group
BD	Budget Department
CA	Competent Authorities
CAGR	Compound Annual Growth Rate
СВМ	Central Bank of Myanmar
СВТ	Cubic ton
CF	Community Forestry
CFI	Community Forestry Instructions
CFT	Countering the Financing of Terrorism
CFUG	Community Forest User Group
CGT	Capital Gains Tax
CMRS	Community Monitoring and Reporting System
CoC	Chain-of-Custody
СОР	Conference of the Parties
CRMS	Custom Reform and Modernisation Strategy
CSO	Civil Society Organisation and Central Statistical Organization
CSR	Corporate Social Responsibility
СТ	Commercial Tax
DfID	Department for International Development
DG	Director General
DICA	Directorate of Investment and Company Administration
ECAF	Existing Controls and Audit Framework
ECBT	Elephant Conservation Based Tourism
e-GIDC	e-Government Integrated Data Center
EIA	Environmental Investigation Agency
EITI	Extractive Industries Transparency Initiative
EU	European Union
EU FLEGT	European Union's Forest Law Enforcement Governance Trade
EUTR	EU Timber Regulation
FAO	Food and Agriculture Organization
FATF	Financial Action Task Force
FD	Forest Department
FPJVC	Forest Products Joint-Venture Corporation Ltd.
FSC	Forest Stewardship Council
FSD	Fire Services Department

Abbreviation	Meaning
FY	Fiscal Year
GAD	General Administration Department
GDP	Gross Domestic Product
GHG	Greenhouse Gas
GOUM	Government of the Union of Myanmar
IA	Independent Administrator
IAA	Initial Assessment of Assurance
IAS	International Accounting Standard
IDA	International Development Association
IEE	Initial Environemntal Examination
IFAC	International Federation of Accountants
IFRS	International Financial Reporting Standards
IMF	International Monetary Fund
INDC	Intended Nationally Determined Contribution
IPSAS	International Public Sector Accounting Standards
IRD	Internal Revenue Department
ISRS	International Standards for Related Services
IT	Information Technology or Income Tax
ITF	Interim Task Force
ITTO	International Tropical Timber Organization
LTO	Large Taxpayer Office
MAC	Myanmar Accountancy Council
MAS	Myanmar Accounting Standard
MCA	Myanmar Companies Act
MCD	Myanmar Customs Department
MCRB	Myanmar Centre for Responsible Business
MDAP	Myanmar Development Assistant Policy
MEB	Myanmar Economic Bank
MEC	Myanmar Economic Corporation
MEITI	Myanmar EITI
MER	Mutual Evaluation Report
MFCC	Myanmar Forest Certification Committee
MFIL	Myanmar Foreign Investment Law
MFP	Multi Function Panel
MFRS	Myanmar Financial Reporting Standard
MFTB	Myanmar Foreign Trade Bank
MIC	Myanmar Investment Commission
MICPA	Myanmar Institute of Certified Accountants
MIL	Myanmar Investment Law

MIR Myanmar Investment Rules MMK Myanmar Kyat MMK billion One billion (1,000,000,000) Myanmar Kyat MMK million One million (1,000,000) Myanmar Kyat MMFPMP Myanmar Modernization of Public Finance Management Project MMSIS Myanmar Statistical Information Service MNPED Ministry of National Planning and Economic Development MoALI Ministry of Agriculture, Livestock and Irrigation MoHA Ministry of Information MONREC Ministry of Information MONREC Ministry of Planning, and Finance MoPF Ministry of Planning, Finance and Industry MOU Memorandum of Understanding MRRP Myanmar Reforestation and Rehabilitation Plan MRV Measurement, Reporting and Verification MSDP Myanmar Sustainable Development Plan MSG Multi-Stakeholder Group MSS Myanmar Selection System MTE Myanma Timber Enterprise MTE EXT Myanma Timber Enterprise Extraction Department MTFF Medium Term Fiscal Framework MTLAS Myanmar Timber Legality Assurance System MTO Medium Taxpayer Office MyCO Myanmar Companies Online NA Not Applicable NBSAP National Biodiversity Strategy and Action Plan NC Not communicated NCDP National Comprehensive Development Plan NCA Not applicable NBSAP National Comprehensive Development Plan NCA National Comprehensive Deve	Abbreviation	Meaning
MMK billion One billion (1,000,000,000) Myanmar Kyat MMK million One million (1,000,000) Myanmar Kyat MMPFMP Myanmar Modernization of Public Finance Management Project MMSIS Myanmar Statistical Information Service MNPED Ministry of National Planning and Economic Development MoALI Ministry of Home Affairs MOI Ministry of Information MONREC Ministry of Planning and Environmental Conservation MOPF Ministry of Planning and Finance MOPFI Ministry of Planning, Finance and Industry MOU Memorandum of Understanding MRRP Myanmar Reforestation and Rehabilitation Plan MRV Measurement, Reporting and Verification MSDP Myanmar Sustainable Development Plan MSG Multi-Stakeholder Group MSS Myanmar Selection System MTE Myanmar Timber Enterprise MTE EXT Myanmar Timber Enterprise Extraction Department MTFF Medium Term Fiscal Framework MTLAS Myanmar Timber Legality Assurance System MTO Medium Taxpayer Office MyCO Myanmar Companies Online NA Not Applicable NBSAP National Biodiversity Strategy and Action Plan NC Not communicated NCDP National Comprehensive Development Plan NCEA National Compress Master Plan NGO Non-governmental organisation NLC Not-communication NLC Not-c	MIR	Myanmar Investment Rules
MMK million One million (1,000,000) Myanmar Kyat MMPFMP Myanmar Modernization of Public Finance Management Project MMSIS Myanmar Statistical Information Service MNPED Ministry of National Planning and Economic Development MoALI Ministry of Agriculture, Livestock and Irrigation MoHA Ministry of Home Affairs MOI Ministry of Information MONREC Ministry of Planning and Finance MoPF Ministry of Planning and Finance MoPFI Ministry of Planning, Finance and Industry MOU Memorandum of Understanding MRRP Myanmar Reforestation and Rehabilitation Plan MRV Measurement, Reporting and Verification MSDP Myanmar Sustainable Development Plan MSG Multi-Stakeholder Group MSS Myanmar Selection System MTE Myanma Timber Enterprise MTE EXT Myanma Timber Enterprise Extraction Department MTFF Medium Term Fiscal Framework MTLAS Myanmar Timber Legality Assurance System MTO Medium Taxpayer Office NAYOO Myanmar Companies Online NA Not Applicable NBSAP National Biodiversity Strategy and Action Plan NC Not communicated NCDP National Comprehensive Development Plan NCEA National Commission for Environmental Affairs NCS National Coordination Secretariat NFMP National Forest Master Plan NGO Non-governmental organisation NLC National Land Commission NRGI Natural Resource Governance Institute NTFP Non-Timber Forest Products OA Other Accounts	MMK	Myanmar Kyat
MMPFMP Myanmar Modernization of Public Finance Management Project MMSIS Myanmar Statistical Information Service MNPED Ministry of National Planning and Economic Development MoALI Ministry of Agriculture, Livestock and Irrigation MoHA Ministry of Home Affairs MOI Ministry of Information MONREC Ministry of Natural Resources and Environmental Conservation MOPF Ministry of Planning and Finance MoPFI Ministry of Planning, Finance and Industry MOU Memorandum of Understanding MRRP Myanmar Reforestation and Rehabilitation Plan MRV Measurement, Reporting and Verification MSDP Myanmar Sustainable Development Plan MSG Multi-Stakeholder Group MSS Myanmar Selection System MTE Myanma Timber Enterprise MTE EXT Myanma Timber Enterprise Extraction Department MTFF Medium Term Fiscal Framework MTLAS Myanmar Timber Legality Assurance System MTO Medium Taxpayer Office MyCO Myanmar Companies Online NA Not Applicable NBSAP National Biodiversity Strategy and Action Plan NC Not communicated NCDP National Comprehensive Development Plan NCEA National Cordination Secretariat NFMP National Forest Master Plan NGO Non-governmental organisation NLC National Land Commission NRGI Natural Resource Governance Institute NTFP Non-Timber Forest Products OA Other Accounts	MMK billion	One billion (1,000,000,000) Myanmar Kyat
MMSIS Myanmar Statistical Information Service MNPED Ministry of National Planning and Economic Development MoALI Ministry of Agriculture, Livestock and Irrigation MoHA Ministry of Information MONREC Ministry of Planning and Finance MoPFI Ministry of Planning and Finance MoPFI Ministry of Planning, Finance and Industry MOU Memorandum of Understanding MRRP Myanmar Reforestation and Rehabilitation Plan MRV Measurement, Reporting and Verification MSDP Myanmar Sustainable Development Plan MSG Multi-Stakeholder Group MSS Myanmar Selection System MTE Myanma Timber Enterprise MTE EXT Myanma Timber Enterprise Extraction Department MTFF Medium Term Fiscal Framework MTLAS Myanmar Timber Legality Assurance System MTO Medium Taxpayer Office MyCO Myanmar Companies Online NA Not Applicable NBSAP National Biodiversity Strategy and Action Plan NC Not communicated NCDP National Comprehensive Development Plan NCEA National Comprehensive Development Plan NCEA National Comprehensive Development Plan NCEA National Compression for Environmental Affairs NCS National Cordination Secretariat NFMP National Forest Master Plan NGO Non-governmental organisation NLC National Land Commission NRGI Natural Resource Governance Institute NTFP Non-Timber Forest Products OA Other Accounts	MMK million	One million (1,000,000) Myanmar Kyat
MNPED Ministry of National Planning and Economic Development MoALI Ministry of Agriculture, Livestock and Irrigation MoHA Ministry of Home Affairs MOI Ministry of Information MORREC Ministry of Planning and Finance MoPF Ministry of Planning and Finance MoPFI Ministry of Planning, Finance and Industry MOU Memorandum of Understanding MRRP Myanmar Reforestation and Rehabilitation Plan MRV Measurement, Reporting and Verification MSDP Myanmar Sustainable Development Plan MSG Multi-Stakeholder Group MSS Myanmar Selection System MTE Myanma Timber Enterprise MTE EXT Myanma Timber Enterprise Extraction Department MTFF Medium Term Fiscal Framework MTLAS Myanmar Timber Legality Assurance System MTO Medium Taxpayer Office MyCO Myanmar Companies Online NA Not Applicable NBSAP National Biodiversity Strategy and Action Plan NC Not communicated NCDP National Comprehensive Development Plan NCEA National Comprehensive Development Plan NCEA National Compressive Development Plan NCEA National Commission for Environmental Affairs NCS National Cordination Secretariat NFMP National Forest Master Plan NGO Non-governmental organisation NLC National Land Commission NRGI Natural Resource Governance Institute NTFP Non-Timber Forest Products OA Other Accounts	MMPFMP	Myanmar Modernization of Public Finance Management Project
MoALI Ministry of Agriculture, Livestock and Irrigation MoHA Ministry of Home Affairs MOI Ministry of Information MONREC Ministry of Natural Resources and Environmental Conservation MoPF Ministry of Planning and Finance MoPFI Ministry of Planning, Finance and Industry MOU Memorandum of Understanding MRRP Myanmar Reforestation and Rehabilitation Plan MRV Measurement, Reporting and Verification MSDP Myanmar Sustainable Development Plan MSG Multi-Stakeholder Group MSS Myanmar Selection System MTE Myanma Timber Enterprise MTE EXT Myanma Timber Enterprise Extraction Department MTFF Medium Term Fiscal Framework MTLAS Myanmar Timber Legality Assurance System MTO Medium Taxpayer Office MyCO Myanmar Companies Online NA Not Applicable NBSAP National Biodiversity Strategy and Action Plan NC Not communicated NCDP National Comprehensive Development Plan NCEA National Comprehensive Development Plan NCS National Pland NCS	MMSIS	Myanmar Statistical Information Service
MoHA Ministry of Home Affairs MOI Ministry of Information MONREC Ministry of Natural Resources and Environmental Conservation MOPF Ministry of Planning and Finance MoPFI Ministry of Planning, Finance and Industry MOU Memorandum of Understanding MRRP Myanmar Reforestation and Rehabilitation Plan MRV Measurement, Reporting and Verification MSDP Myanmar Sustainable Development Plan MSG Multi-Stakeholder Group MSS Myanmar Selection System MTE Myanma Timber Enterprise MTE EXT Myanma Timber Enterprise Extraction Department MTFF Medium Term Fiscal Framework MTLAS Myanmar Timber Legality Assurance System MTO Medium Taxpayer Office MyCO Myanmar Companies Online NA Not Applicable NBSAP National Biodiversity Strategy and Action Plan NC Not communicated NCDP National Gomprehensive Development Plan NCEA National Commission for Environmental Affairs NCS National Coordination Secretariat NFMP National Forest Master Plan NGO Non-governmental organisation NLC Natural Resource Governance Institute NTFP Non-Timber Forest Products OA Other Accounts	MNPED	Ministry of National Planning and Economic Development
MOI Ministry of Information MONREC Ministry of Natural Resources and Environmental Conservation MoPF Ministry of Planning and Finance MoPFI Ministry of Planning, Finance and Industry MOU Memorandum of Understanding MRRP Myanmar Reforestation and Rehabilitation Plan MRV Measurement, Reporting and Verification MSDP Myanmar Sustainable Development Plan MSG Multi-Stakeholder Group MSS Myanmar Selection System MTE Myanma Timber Enterprise MTE EXT Myanma Timber Enterprise Extraction Department MTFF Medium Term Fiscal Framework MTLAS Myanmar Timber Legality Assurance System MTO Medium Taxpayer Office MyCO Myanmar Companies Online NA Not Applicable NBSAP National Biodiversity Strategy and Action Plan NC Not communicated NCDP National Comprehensive Development Plan NCEA National Comprehensive Development Plan NCS National Compressive Development Plan NCS National Coordination Secretariat NFMP National Forest Master Plan NGO Non-governmental organisation NLC National Land Commission NRGI Natural Resource Governance Institute NTFP Non-Timber Forest Products OA Other Accounts	MoALI	Ministry of Agriculture, Livestock and Irrigation
MONREC Ministry of Natural Resources and Environmental Conservation MoPF Ministry of Planning and Finance MoPFI Ministry of Planning, Finance and Industry MOU Memorandum of Understanding MRRP Myanmar Reforestation and Rehabilitation Plan MRV Measurement, Reporting and Verification MSDP Myanmar Sustainable Development Plan MSG Multi-Stakeholder Group MSS Myanmar Selection System MTE Myanma Timber Enterprise MTE EXT Myanma Timber Enterprise Extraction Department MTFF Medium Term Fiscal Framework MTLAS Myanmar Timber Legality Assurance System MTO Medium Taxpayer Office MyCO Myanmar Companies Online NA Not Applicable NBSAP National Biodiversity Strategy and Action Plan NC Not communicated NCDP National Comprehensive Development Plan NCEA National Comprehensive Development Plan NCS National Coordination Secretariat NFMP National Forest Master Plan NGO Non-governmental organisation NLC National Land Commission NRGI Natural Resource Governance Institute NTFP Non-Timber Forest Products OA Other Accounts	МоНА	Ministry of Home Affairs
MoPF Ministry of Planning and Finance MoPFI Ministry of Planning, Finance and Industry MOU Memorandum of Understanding MRRP Myanmar Reforestation and Rehabilitation Plan MRV Measurement, Reporting and Verification MSDP Myanmar Sustainable Development Plan MSG Multi-Stakeholder Group MSS Myanmar Selection System MTE Myanma Timber Enterprise MTE EXT Myanma Timber Enterprise Extraction Department MTFF Medium Term Fiscal Framework MTLAS Myanmar Timber Legality Assurance System MTO Medium Taxpayer Office MyCO Myanmar Companies Online NA Not Applicable NBSAP National Biodiversity Strategy and Action Plan NC Not communicated NCDP National Comprehensive Development Plan NCEA National Comprehensive Development Plan NCS National Coordination Secretariat NFMP National Forest Master Plan NGO Non-governmental organisation NLC National Land Commission NRGI Natural Resource Governance Institute NTFP Non-Timber Forest Products OA Other Accounts	MOI	Ministry of Information
MoPFI Ministry of Planning, Finance and Industry MOU Memorandum of Understanding MRRP Myanmar Reforestation and Rehabilitation Plan MRV Measurement, Reporting and Verification MSDP Myanmar Sustainable Development Plan MSG Multi-Stakeholder Group MSS Myanmar Selection System MTE Myanma Timber Enterprise MTE EXT Myanma Timber Enterprise Extraction Department MTFF Medium Term Fiscal Framework MTLAS Myanmar Timber Legality Assurance System MTO Medium Taxpayer Office MyCO Myanmar Companies Online NA Not Applicable NBSAP National Biodiversity Strategy and Action Plan NC Not communicated NCDP National Comprehensive Development Plan NCEA National Commission for Environmental Affairs NCS National Coordination Secretariat NFMP National Forest Master Plan NGO Non-governmental organisation NLC National Land Commission NRGI Natural Resource Governance Institute NTFP Non-Timber Forest Products OA Other Accounts	MONREC	Ministry of Natural Resources and Environmental Conservation
MOU Memorandum of Understanding MRRP Myanmar Reforestation and Rehabilitation Plan MRV Measurement, Reporting and Verification MSDP Myanmar Sustainable Development Plan MSG Multi-Stakeholder Group MSS Myanmar Selection System MTE Myanma Timber Enterprise MTE EXT Myanma Timber Enterprise Extraction Department MTFF Medium Term Fiscal Framework MTLAS Myanmar Timber Legality Assurance System MTO Medium Taxpayer Office MyCO Myanmar Companies Online NA Not Applicable NBSAP National Biodiversity Strategy and Action Plan NC Not communicated NCDP National Comprehensive Development Plan NCEA National Comprehensive Development Plan NCS National Coordination Secretariat NFMP National Forest Master Plan NGO Non-governmental organisation NLC National Land Commission NRGI Natural Resource Governance Institute NTFP Non-Timber Forest Products OA Other Accounts	MoPF	Ministry of Planning and Finance
MRRP Myanmar Reforestation and Rehabilitation Plan MRV Measurement, Reporting and Verification MSDP Myanmar Sustainable Development Plan MSG Multi-Stakeholder Group MSS Myanmar Selection System MTE Myanma Timber Enterprise MTE EXT Myanma Timber Enterprise Extraction Department MTFF Medium Term Fiscal Framework MTLAS Myanmar Timber Legality Assurance System MTO Medium Taxpayer Office MyCO Myanmar Companies Online NA Not Applicable NBSAP National Biodiversity Strategy and Action Plan NC Not communicated NCDP National Comprehensive Development Plan NCEA National Commission for Environmental Affairs NCS National Coordination Secretariat NFMP National Forest Master Plan NGO Non-governmental organisation NLC National Land Commission NRGI Natural Resource Governance Institute NTFP Non-Timber Forest Products OA Other Accounts	MoPFI	Ministry of Planning, Finance and Industry
MRV Measurement, Reporting and Verification MSDP Myanmar Sustainable Development Plan MSG Multi-Stakeholder Group MSS Myanmar Selection System MTE Myanma Timber Enterprise MTE Myanma Timber Enterprise Extraction Department MTFF Medium Term Fiscal Framework MTLAS Myanmar Timber Legality Assurance System MTO Medium Taxpayer Office MyCO Myanmar Companies Online NA Not Applicable NBSAP National Biodiversity Strategy and Action Plan NC Not communicated NCDP National Comprehensive Development Plan NCEA National Comprehensive Development Affairs NCS National Coordination Secretariat NFMP National Forest Master Plan NGO Non-governmental organisation NLC Natural Resource Governance Institute NTFP Non-Timber Forest Products OA Other Accounts	MOU	Memorandum of Understanding
MSDP Myanmar Sustainable Development Plan MSG Multi-Stakeholder Group MSS Myanmar Selection System MTE Myanma Timber Enterprise MTE EXT Myanma Timber Enterprise Extraction Department MTFF Medium Term Fiscal Framework MTLAS Myanmar Timber Legality Assurance System MTO Medium Taxpayer Office MyCO Myanmar Companies Online NA Not Applicable NBSAP National Biodiversity Strategy and Action Plan NC Not communicated NCDP National Comprehensive Development Plan NCEA National Commission for Environmental Affairs NCS National Coordination Secretariat NFMP National Forest Master Plan NGO Non-governmental organisation NLC National Land Commission NLC National Land Commission NRGI Natural Resource Governance Institute NTFP Non-Timber Forest Products OA Other Accounts	MRRP	Myanmar Reforestation and Rehabilitation Plan
MSG Multi-Stakeholder Group MSS Myanmar Selection System MTE Myanma Timber Enterprise MTE EXT Myanma Timber Enterprise Extraction Department MTFF Medium Term Fiscal Framework MTLAS Myanmar Timber Legality Assurance System MTO Medium Taxpayer Office MyCO Myanmar Companies Online NA Not Applicable NBSAP National Biodiversity Strategy and Action Plan NC Not communicated NCDP National Comprehensive Development Plan NCEA National Commission for Environmental Affairs NCS National Coordination Secretariat NFMP National Forest Master Plan NGO Non-governmental organisation NLC National Land Commission NRGI Natural Resource Governance Institute NTFP Non-Timber Forest Products OA Other Accounts	MRV	Measurement, Reporting and Verification
MSS Myanmar Selection System MTE Myanma Timber Enterprise MTE EXT Myanma Timber Enterprise Extraction Department MTFF Medium Term Fiscal Framework MTLAS Myanmar Timber Legality Assurance System MTO Medium Taxpayer Office MyCO Myanmar Companies Online NA Not Applicable NBSAP National Biodiversity Strategy and Action Plan NC Not communicated NCDP National Comprehensive Development Plan NCEA National Commission for Environmental Affairs NCS National Coordination Secretariat NFMP National Forest Master Plan NGO Non-governmental organisation NLC National Land Commission NRGI Natural Resource Governance Institute NTFP Non-Timber Forest Products OA Other Accounts	MSDP	Myanmar Sustainable Development Plan
MTE Myanma Timber Enterprise MTE EXT Myanma Timber Enterprise Extraction Department MTFF Medium Term Fiscal Framework MTLAS Myanmar Timber Legality Assurance System MTO Medium Taxpayer Office MyCO Myanmar Companies Online NA Not Applicable NBSAP National Biodiversity Strategy and Action Plan NC Not communicated NCDP National Comprehensive Development Plan NCEA National Commission for Environmental Affairs NCS National Coordination Secretariat NFMP National Forest Master Plan NGO Non-governmental organisation NLC National Land Commission NLC National Land Commission NRGI Natural Resource Governance Institute NTFP Non-Timber Forest Products OA Other Accounts	MSG	Multi-Stakeholder Group
MTE EXT Myanma Timber Enterprise Extraction Department MTFF Medium Term Fiscal Framework MTLAS Myanmar Timber Legality Assurance System MTO Medium Taxpayer Office MyCO Myanmar Companies Online NA Not Applicable NBSAP National Biodiversity Strategy and Action Plan NC Not communicated NCDP National Comprehensive Development Plan NCEA National Commission for Environmental Affairs NCS National Coordination Secretariat NFMP National Forest Master Plan NGO Non-governmental organisation NLC National Land Commission NLC National Land Commission NRGI Natural Resource Governance Institute NTFP Non-Timber Forest Products OA Other Accounts	MSS	Myanmar Selection System
MTFF Medium Term Fiscal Framework MTLAS Myanmar Timber Legality Assurance System MTO Medium Taxpayer Office MyCO Myanmar Companies Online NA Not Applicable NBSAP National Biodiversity Strategy and Action Plan NC Not communicated NCDP National Comprehensive Development Plan NCEA National Commission for Environmental Affairs NCS National Coordination Secretariat NFMP National Forest Master Plan NGO Non-governmental organisation NLC National Land Commission NLC National Land Commission NRGI Natural Resource Governance Institute NTFP Non-Timber Forest Products OA Other Accounts	MTE	Myanma Timber Enterprise
MTLAS Myanmar Timber Legality Assurance System MTO Medium Taxpayer Office MyCO Myanmar Companies Online NA Not Applicable NBSAP National Biodiversity Strategy and Action Plan NC Not communicated NCDP National Comprehensive Development Plan NCEA National Commission for Environmental Affairs NCS National Coordination Secretariat NFMP National Forest Master Plan NGO Non-governmental organisation NLC National Land Commission NLC National Land Commission NRGI Natural Resource Governance Institute NTFP Non-Timber Forest Products OA Other Accounts	MTE EXT	Myanma Timber Enterprise Extraction Department
MTO Medium Taxpayer Office MyCO Myanmar Companies Online NA Not Applicable NBSAP National Biodiversity Strategy and Action Plan NC Not communicated NCDP National Comprehensive Development Plan NCEA National Commission for Environmental Affairs NCS National Coordination Secretariat NFMP National Forest Master Plan NGO Non-governmental organisation NLC National Land Commission NRGI Natural Resource Governance Institute NTFP Non-Timber Forest Products OA Other Accounts	MTFF	Medium Term Fiscal Framework
MyCO Myanmar Companies Online NA Not Applicable NBSAP National Biodiversity Strategy and Action Plan NC Not communicated NCDP National Comprehensive Development Plan NCEA National Commission for Environmental Affairs NCS National Coordination Secretariat NFMP National Forest Master Plan NGO Non-governmental organisation NLC National Land Commission NRGI Natural Resource Governance Institute NTFP Non-Timber Forest Products OA Other Accounts	MTLAS	Myanmar Timber Legality Assurance System
NA Not Applicable NBSAP National Biodiversity Strategy and Action Plan NC Not communicated NCDP National Comprehensive Development Plan NCEA National Commission for Environmental Affairs NCS National Coordination Secretariat NFMP National Forest Master Plan NGO Non-governmental organisation NLC National Land Commission NRGI Natural Resource Governance Institute NTFP Non-Timber Forest Products OA Other Accounts	МТО	Medium Taxpayer Office
NBSAP National Biodiversity Strategy and Action Plan NC Not communicated NCDP National Comprehensive Development Plan NCEA National Commission for Environmental Affairs NCS National Coordination Secretariat NFMP National Forest Master Plan NGO Non-governmental organisation NLC National Land Commission NRGI Natural Resource Governance Institute NTFP Non-Timber Forest Products OA Other Accounts	MyCO	Myanmar Companies Online
NCDP National Comprehensive Development Plan NCEA National Commission for Environmental Affairs NCS National Coordination Secretariat NFMP National Forest Master Plan NGO Non-governmental organisation NLC National Land Commission NRGI Natural Resource Governance Institute NTFP Non-Timber Forest Products OA Other Accounts	NA	Not Applicable
NCDP National Comprehensive Development Plan NCEA National Commission for Environmental Affairs NCS National Coordination Secretariat NFMP National Forest Master Plan NGO Non-governmental organisation NLC National Land Commission NRGI Natural Resource Governance Institute NTFP Non-Timber Forest Products OA Other Accounts	NBSAP	National Biodiversity Strategy and Action Plan
NCEA National Commission for Environmental Affairs NCS National Coordination Secretariat NFMP National Forest Master Plan NGO Non-governmental organisation NLC National Land Commission NRGI NRGI Natural Resource Governance Institute NTFP Non-Timber Forest Products OA Other Accounts	NC	Not communicated
NCS National Coordination Secretariat NFMP National Forest Master Plan NGO Non-governmental organisation NLC National Land Commission NRGI Natural Resource Governance Institute NTFP Non-Timber Forest Products OA Other Accounts	NCDP	National Comprehensive Development Plan
NFMP National Forest Master Plan NGO Non-governmental organisation NLC National Land Commission NRGI Natural Resource Governance Institute NTFP Non-Timber Forest Products OA Other Accounts	NCEA	National Commission for Environmental Affairs
NGO Non-governmental organisation NLC National Land Commission NRGI Natural Resource Governance Institute NTFP Non-Timber Forest Products OA Other Accounts	NCS	National Coordination Secretariat
NLC National Land Commission NRGI Natural Resource Governance Institute NTFP Non-Timber Forest Products OA Other Accounts	NFMP	National Forest Master Plan
NRGI Natural Resource Governance Institute NTFP Non-Timber Forest Products OA Other Accounts	NGO	Non-governmental organisation
NTFP Non-Timber Forest Products OA Other Accounts	NLC	National Land Commission
OA Other Accounts	NRGI	Natural Resource Governance Institute
	NTFP	Non-Timber Forest Products
OAGM Office of the Auditor General of the Union	OA	Other Accounts
	OAGM	Office of the Auditor General of the Union
OAS Official Assessment System	OAS	Official Assessment System

Abbreviation	Meaning
PAC	Public Accounts Committee
PD	Planning Department
PEFA	Public Expenditure and Financial Accountability
PEFC	Programme for the Endorsement of Forest Certification
PEP	Politically Exposed Person
PFM	Public Finance Management
PIE	Public Interest Entity
PIP	Public Investment Program
PPF	Protected Public Forests
QR	Quick Response
RF	Reserved Forests
RIL	Reduced impact logging
RT	Reporting template
SAS	Self Assessment System
SC	State Contribution
SECM	Securities and Exchange Commission of Myanmar
SEE	State Economic Enterprise
SEZ	Special Economic Zone
SFA	State Forestry Administration
SGT	Specific Goods Tax
SME	Small and Medium Enterprise
SOE	State-Owned Enterprise
SOS	Standing Orders for Extraction Staff
STO	Small Taxpayer Office
SWG	Sub-Sector Working Group
TAL	Tax Administration Law
TD	Treasury Department
TIN	Taxpayer Identification Number
TLAS	Timber Legality Assurance System
ToR	Terms of Reference
TT	Telex Transfer
UBL	Union Budget Law
UCF	Un-classified Forests
UFA	Union Fund Account
UGDA	Union Government Deposit Account
UK	United Kingdom
UNCCD	United Nations Convention to Combat Desertification

Abbreviation	Meaning
UN-REDD	United Nations collaborative initiative on Reducing Emissions from Deforestation and Forest Degradation in developing countries
US \$	United States Dollars
US\$ million	One million (1,000,000) US\$
VAT	Value-Added Tax
VFV	Vacant, Fallow and Virgin
VPA	Voluntary Partnership Agreement
WBG	World Bank Group
WBI	Wood Based Industry
WGI	Worldwide Governance Indicators
WHT	Withholding Tax
WTO	World Trade Organization
YSX	Yangon Stock Exchange

The report contained in this document are made by BDO LLP and are in all respects subject to the negotiation, agreement and signing of a specific contract. This document contains information that is commercially sensitive to BDO LLP, which is being disclosed to you in confidence to facilitate your consideration of whether or not to engage BDO LLP. It is not to be disclosed to any third party without the written consent of BDO LLP, or without consulting BDO LLP if public freedom of information legislation applies and might compel disclosure. Any client names and statistics quoted in this document include clients of BDO LLP and may include clients of the international BDO network of independent member firms.

BDO LLP, a UK limited liability partnership registered in England and Wales under number OC305127, is a member of BDO International Limited, a UK company limited by guarantee, and forms part of the international BDO network of independent member firms. A list of members' names is open to inspection at our registered office, 55 Baker Street, London W1U 7EU. BDO LLP is authorised and regulated by the Financial Conduct Authority to conduct investment business.

BDO is the brand name of the BDO network and for each of the BDO member firms.

BDO Northern Ireland, a partnership formed in and under the laws of Northern Ireland, is licenced to operate within the international BDO network of independent member firms.

Copyright $\ \odot$ January 2019 BDO LLP. All rights reserved. Published in the UK

www.bdo.co.uk