Camp Profile & Cluster Analysis

27 October 2021 Yangon IM Unit





- Under Camp Coordination Camp Management (CCCM) Cluster, the Camp Profile is a regular data collection exercise aimed at informing a better planned and coordinated humanitarian assistance.
- Collects data for the humanitarian community about the overall situation of displaced people living in IDP Camps.
- Provides an overview at the Sector/Cluster level on the situation in IDP camps, along with disaggregated population estimates.
- Data is collected by CCCM focal points within Camp Management Agencies (CMAs), and respondents include camp managers, camp committee members/leaders, and IDP camp residents

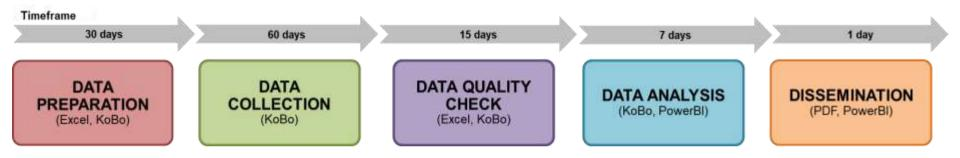




- Methodology: Key Informant
- Unit of measurement: Camp Level
- Coverage: Kachin/Shan(North) State and central Rakhine State
- Frequency: 6 months [Kachin/Shan(North)], quarterly (cRS),
- **Type:** UNHCR Kobo data collection form, excel and Power BI dashboards
- Dissemination: Kachin/Shan(North) State (Round 11, 2021) (Thematic Dashboard + Overview), central Rakhine State (Q2 2021), <u>Shelter Cluster</u>, <u>CCCM Cluster</u>, <u>MIMU websites</u>



Data Flow of CCCM Camp Profiles





Camp Profile Products

Power BI Dashboards: <u>Thematic</u> & <u>Overview</u>

 Individual static camps dashboard generated with Excel



4 pager dashboards generated with Power BI



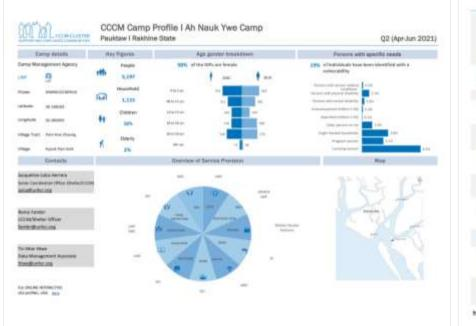
								-01		DALTO	N/		11		C.	
-	-		-	-	-	-					間		1100	<u>i</u> dd	No.	The second secon
Rendbarry 1	And in one	14	141	-		-										
fairfunne -	844		100			-		-								1.000
Sector 1	Teane ::	10	548.	-			12	74.4								
in the second	AT Sad The	1.64	144	1.00	1.18	10	1.14	20.0				1 Tr 4			105.4	1.00
	Autor In Ameri		1.04	-		10.						10.0				
	train Daving (*		1.44	-		10		79.8								
	mari Desce J	1.44	1.818	-	- 4	100	1.10	70.0		1 a a						10.0
	10 To 814	1.46	1.008	-	1.14	10	- 14	20.0								
-	have	10	1,01	-		10.							10.0			
	Back-Barr	1.84	1.004	-		10		20.0				-				
	Anna Tao Pan A	14.0	10.00	- 14		100									Ref #	- mil a
	0.040	1.00	1.00	-		10	1.0					- P1 #				0.000.0
	theory Direction 1	14	3,69	- 10	. 4	14	1.14	77.8							-10.0	Det a
	This way being introd (-		-		10	14	71.0					. 199		-101 8	.10
	court h trait	11	1.144	-		10	- 18									1.004
	Min Tan Cher	11	4.23	- 181	1.1	10	18	91.0		19.9			1.1		- 17 - 1	100
	OR Pay Gar Belle	-144		- 181	- 4	16	1.0	75.8		10.0			10.4		100 8	841, 4
	Other Tarte Court Becald	1.11	16,81	-		-			- N .							
	Top the ballion		100	-	1.0	100							-			

							Carep Con	P.			No. free here	
-	2714	i.u.	-	(interest	1999	-	2000 C	Construction of the local division of the lo	Antonia di M Managari di M Managari di Mana La Sala di Mana La Sala di Mana	11.000	Contraction of the contraction o	tot personale.
in the second	Road Million		1.000	- 64	- 94	i						
ejniekoù.	Tide	. 10	1.14			-						
April 1	Taxing Perc	1.0	1.49						1.		100.4	
Partiel	division from	1.14	3,44		- P	100	24 .			10.1	401 -	1.4
	Barrow Parts	1.40	1,104		- 44	141				40 4	14 a	
	Pages (Therman 1	100	1,004			-		01 D.**				
	Next the real	- 44	1,107			14					1 mil 4	
	DO Tel Alen		1.146				F. 4		- A =		100.0	
iner.	Rouger.	- 100	144			-				340.0	10 a	
	Rep Lite Prof 1	1,44	1.1444		. 4	10						
	Steen Line Prod 1	1,94	4.91	100	1.00	100		0.10		47. *		
	Bitr Pap	101	11,485	10	- 45	141				:+* •		1.0
	Management (194)	14				-						
	Minighter May 1	-	1.04			100					100.4	- *
	Triver 11 Mg/ar	- 64	1.744	-	- 01	141						194
	Din Ner Day	- 19	-1.76		- 44	160		1.0	+ -	145.4		- A
	De la de no	1100	14,74		-44	100	21.4				- 00 -	
	the last of last	114	14.00			10		÷.,	• • •			-+
	they The Res' But	111	11(9)		- 17	-				17.	10.0	1.4
	Tran Library	1.64	(isti	1.148		100	1.4					
	That Alexings	144	1.00			100		1 1 1 1				

					0.	*		Name and		1				man summer a regime			
-		1.000	-		-			1	A Colored States Barbarine States	Il.bett	ittate	11:	Sec. 1	The second	****	100	······································
-	And Income	1.4	1.000	-	-									- Roman		1.1.4.4.1	
-	-		-	-							1111			-101101-0004		- t-mint	
	Theorem 1	1.00	1.001						1.0		1.00			The designed	4	1.000	
and a	al must here.	11.0	1.161	-				7000 .	1.4	1.4				1212-1410-0		1.000	
	Reptoried Process	1.00	1.844	-	1.0			100						-11110		11000	
	Nam Chartol 1	1.00	-i.Me	10				1000 - 40			1.4				a	11.000	
	man Denig i		1.04	100	10.4				1.4		141			11111100		11.000	
	(and Table America	- 100	1.00	140	105. 8	- Tr #		- 100	1.0	1.1.1	- 611		1.4				
-	iner-		1.444	14	100.4			1001	1.8	1.1.4	1.044					· marks	
	Aug. 10, 415-1	1.800	1.44	-				. 100 .	1.4	1.1.4	1.144		1. 18.16				
	Bactor Bach	1.140	10.00	-				1000		1.7.4	100			- Drawi-			
	the fig.		1.000								198			10000	a	11.000	
	Invasion lotty hitse 1		2.00					- 100L a						industry -		1.000	
	Read (John Mar 1	1.00	214	-										100.000		Contractive of	
			1.00						1.0								
	the fire line		+06		10.8			111.4	3.4	1.4			C 17.4	140.000			
	the last inclusion		-175					100.0			1.00						
	the factors	119	11/10					100.4			1.44						
	Any Tild Rev Dyr		11.06					100 0	1.9		1.44						
	The said that		1.000		:	C 21					100		:	in sec.			



Individual camps dashboards generated with Excel



	Closes/Cartor	metadore	Target	Actored	Service Providents)
a	0004	Alone type carries in the pro-per-law & of constraints the discussion of the term of the term of the term is straining which was the term of the term of the term is straining which was the term of the term of the term is strained was strained by the term of the term of the term is strained by the term of the term of the term is strained by the term of the term of the term is strained by the term of the term of the term is strained by the term of the term of the term is strained by the term of the term of the term of the term is strained by the term of the term of the term of the term of the term is strained by the term of term		1 211	Law
*	Station	S of shelps only with 2 percent of the S of services physics concerns and a segment when the last 2 percent		0 im 0 am	Bolio (Lato Advers
NPI	New Faul Item	And reactive series land their concentrations	muth		LANSING LAND
00	Education	4-4 similar a Quine stand was the TRL during two per same	-	8 10m	140
W	Protection	Property of a competence of readilated tree barryon. # 47178 who extremely this (Arrists) Constrainting Property of case competitive context and \$1078 or (27)	1.1		LAW, DWC
W/	Odd Pretaillan	d of violation in react to color the color of the second schedules in 1742 & addressed programming theoretics of an orientable protection second processes	-	0 m	
12	***	Province of all on on-line (MV retries projection for drives such and by softwards unitary) Properties of conversion gament gament	1.1.1	1 No.	
*	faal	Franks contragation of Public Frank Management Carothelium National Angel (State 1997) second in Table and Int Public provides (T seconds)	-	0 m 0 m	
	Reletion	Carenage of Service Autor Mathematics (SMB Coverage of Mathematics Autor Mathematics (SMB)		1000	
7	94488.	F of elegand water water of spaces (from 6 of from a photology of space) and 6 of photology and the state of the state of the state from a provide state of the state of the state from a provide state of the state of the state in the state of the state of the state of the state in the state of the state of the state of the state in the state of the state of the state of the state of the state in the state of t	-	tere a	3 90 0
*	water	A of annula part functioning before taken per process per Ale patients that data specing WARE conservables for the tradity that patients of solid spectra fragment	AD Ingi Mayon 20091 Annellin	el clús culture statu terrete	*
distant of	trens .	Captionales Change and an	· mereneitet		



Cluster Analysis Report

- The Cluster Analysis Report (CAR) is a Shelter-NFI-CCCM Cluster information product aimed at providing the humanitarian community with better evidence for a well-coordinated and efficient response.
- It provides information on IDP locations including key demographic data at township level, and tracks shelter and NFI coverage helping to identify gaps in service delivery

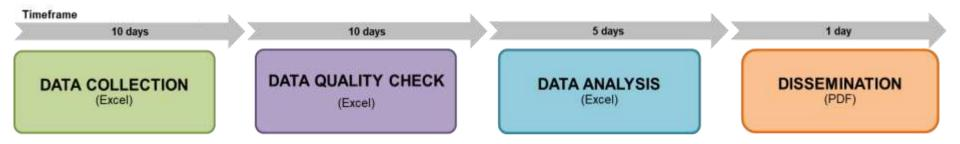


Cluster Analysis Report

- Methodology: Key Informant
- Unit of measurement: Camp Level
- **Coverage:** Kachin/Shan(North) States and central Rakhine State
- Frequency: Quarterly (cRS), monthly [Kachin/Shan(North)]
- **Type:** Excel database and static one-page dashboard
- Dissemination: Excel database shared with Shelter/NFI/CCCM Cluster at sub-national level. Dashboards available online <u>Kachin and Shan(North) States</u>, <u>central Rakhine State,MIMU</u> <u>Website</u>



Data Flow of Cluster Analysis Report





CAR Products

• Static one-page dashboard

• Excel database (available on request)



Tools used for Cluster Analysis Report

Excel database to generate static one-page dashboard



11 August 100 P of 0	165 In terms of large of the large of an entered a grant bit is been							A des lines out that have a been		
	al IDPI	1.1	06,10	,	merikety	at. in Parents	max intents	pie that income	Controls, 1 Canal Management ages	the orderidar application ware for the
	r Insuerteids		10.492		Annual In	al bound of al	constant; a	We. The oblight of	et of the Tankan Off 2128 Classer yes	tion is small with a the property laws
And in case of the second	the second s			TRANSPORT OF					the of the second second second second	
2 have made (1991	and SPs by care here of				Statist everyme				# HPN-dostributed 3820/21	# NPL distributions
-		0.044		100	owned a	# Stutters	gen .	Toront -	Anight die anight	per month
Nation 1	Maple .						111	486	Sectors and a lab	-
	Charej Hoskant	100	4.131		100	- 171	100	400	Party has been all and	A 2010 A 2010
	Transform	111			1.10	10			Square the second site	
	(April)	1001	10,200	- 11	1.00	104	1944	199	manufact and inter-	
	Magazing	310	1.148		- 81	-61	1.19	995	Page 1000 1000 2.00	11220242
	and the second s				1		1.18	284		18 1 1
	Monta-A	4,185	25,838	1	1,31	548	1.746	249	formation water 1.151	
	RetArren Parts	2,507	14,500	- 1		-10	- 19	316	Page-110 Mar 1140	
	(Brindge)	100	- 1.m	- 1	- n				Minerally and 1,702	Skettyr reveal wet
	Summarian .	117	1.18		1.121				Water sinders and 5.414	+ limitar read, arrest.
	Tarea	211	1,211	- X	44	1.0	1.00		Associate and 1.50	
	Wytanies	4.005	DARTE.		1.811	100	1.01	110	Manue ant Ma Terr	and the set
Naction Taland		16.470	81,211	100	8.000	1.11	1,011	100		
	- transmi	1.20	100	- î				month	31000 B 198	10 M
	Reference of the second	140	4.677	5 ik	34	- 10	114	115	history & all	
	LAUNCAU WORKING THE	300	1,000	1.1	(i - (E)		1.11	1	Sector High R. 100	100
	Arise	14	500	- 4	C (M				Manage and Manager and	
	(Re) at	711		: d	10			te contaction	WHEN STREET, 7 130	
	Partitur:	347	110	- 1	28	20	187	115	Standard May 1 198	
(D.Yahi)		1411	1.00	-1			- 10			In the second
lass.		100.042	1206,582	1000	1000	2,458		0.000	3.001	www.hutds.per.Teuhalop //app.101
	BCA .		NDCA		- 41	4 147	and rite	tions by insul-	energing	1000 101
Tapy of	A cargo		di seringe					provinaer.		141
Navilla, hTevil	1	10				14			Statistics and	Lar
Catego Ca		18124	-	36	E	I HARD			Ward and	1.00
Carton Reput	10	-			E	111		34444	a a a a second and a second as	101
Service Thinks	544			10104	6 . .				A A A A A A A A A A A A A A A A A A A	



For further information contact:

- Kachin/Shan (North): Cluster Coordination Officer (CCCM/Shelter)
- Central Rakhine: CCCM Cluster Coordination Officer



Thank you!

ကျေးဇူးတင်ပါသည်။

