

MYANMAR EMERGENCY OVERVIEW MAP

Number of people displaced in South East since Feb 2021 and remain displaced

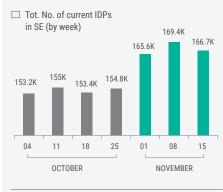
WEEKLY HIGHLIGHTS

Last week, clashes and fighting continued across South-East Myanmar causing new displacement, particularly in Kayah State, Shan State (South) and Tanintharyi Region, as reported by media sources.(*)

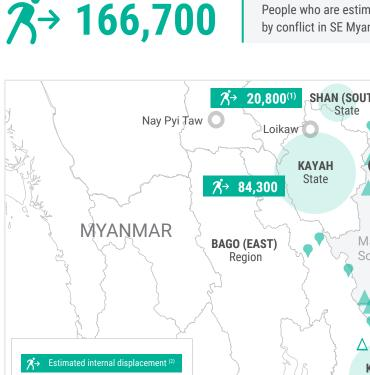
Increased returns were reported to Loikaw and Demoso townships in Kayah State, and Pekon Township in Shan State (South).

This brings the current estimated number of people to have been displaced since post-1 February across South-East Myanmar to 166,700.

WEEKLY DISPLACEMENT FIGURES⁽²⁾ SOUTH-EAST (04 OCT - 15 NOV)



(*) While a decrease in the overall displacement of about 2,700 persons was observed in the South-East, this is largely due to UNHCR's reporting methodology which does not incorporate unverified figures. Displacement figures reported by media sources are currently under verification and will be incorporated in due course



UNHCR Country Office

Temporary shelter for displaced

The boundaries and names shown as well

as the designations used on this map do

not imply official endorsement or

acceptance by the United Nations.

UNHCR Field Office

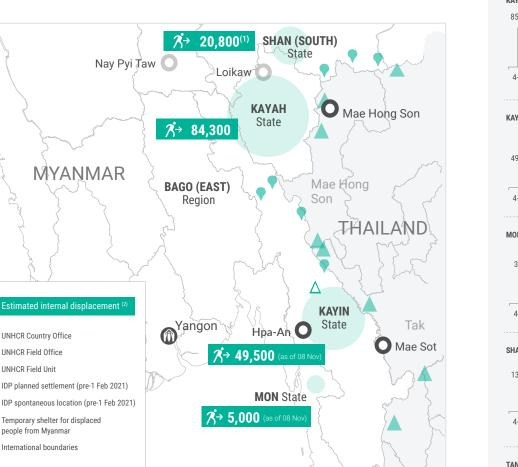
UNHCR Field Unit

people from Myanmar International boundaries

0

Δ

People who are estimated to be displaced by conflict in SE Myanmar (as of 15 Nov).



TANINTHARYI

Region

3→ 7,100 (as of 08 Nov

⁽¹⁾ Displaced by armed conflict in neighboring Kayah State. ⁽²⁾ Numbers are rounded to the nearest hundred.

BY STATE/REGION (04 OCT - 15 NOV) **KAYAH STATE** 85,800 85,800 85,900 85,900 85,900 86,100 84,300 4-Oct 11-Oct 18-Oct 25-Oct 1-Nov 8-Nov 15-Nov **KAYIN STATE** 51.500 51.500 50.200 49,500 49,500 49,300 49,300 4-Oct 11-Oct 18-Oct 25-Oct 1-Nov 8-Nov 15-Nov MON STATE 5,000 5,000 3 0 0 0 3 000 3 0 0 0 3.000 3 000 4-Oct 11-Oct 18-Oct 25-Oct 1-Nov 8-Nov 15-Nov SHAN STATE (SOUTH) 21,700 20,800 18,400 13,700 13,700 11,300 11,300 4-Oct 11-Oct 18-Oct 25-Oct 1-Nov 8-Nov 15-Nov TANINTHARY REGION 6.800 7,100 7,100

WEEKLY DISPLACEMENT FIGURES⁽²⁾



Source: Various partners, UNHCR Myanmar; MIMU (as of 15 Nov 2021)