Highlight of the 2nd Qtr 2017

WASH Cluster

NGCA to prepare for AWD preparedness and response in 4 locations of NGCA where Liaza, Shait Yung, Hkau Shau and Mai Ja Yung.

villages

Tanai. newly arrival of IDPs, and WASH focal agency per camp *Government counterparts and LNGO attended WASH in Emergency

Township	WASH focal agencies
Bhamo	Metta, SI
Chipwi	KBC, KMSS, Shalom
Hpakant	KBC, KMSS, Shalom
Mansi	KBC, KMSS, Metta, SCI, WPN
Mogaung	KBC, KMSS
Mohnyin	KBC, KMSS
Momauk	KMSS, Metta, SI, KBC, WPN
Myitkyina	KBC, KMSS, Shalom
Puta-O	КВС
Shwegu	Metta
Sumprabum	КВС
Waingmaw	KBC, KMSS, Metta, Shalom

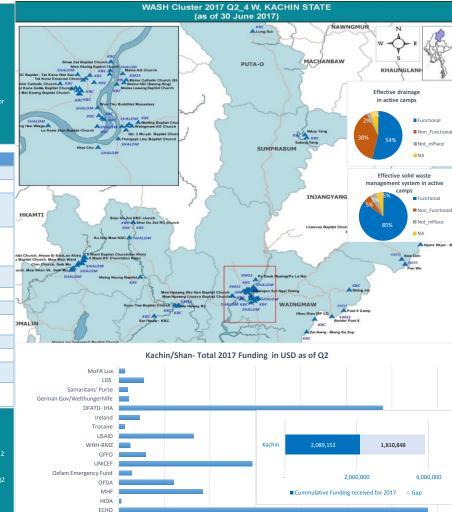
Disclaimer

160

>>One new camp " Sha-It Yang" (HH:402 , Pop: 1,813)in Waingmaw >> SI WASH emergency intervention in Sa Daung and Maing Khaung KBC 2 Myitkyina), Shalom and KMSS (Bhamo, Myitkyina) reported for the 4W Q2

Water Point Coverage

in active camps



0

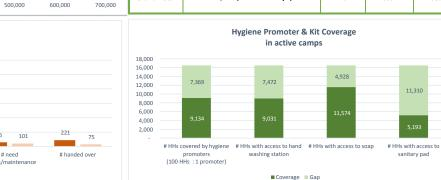
E.Coli presence/absence

100.000

200.000

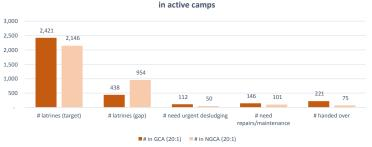
* Hygiene coverage considers access to soap, sanitary pad and ratio of hygiene promoters to population Number of WASH Coverage & Gap Sites More info on in Kachin, 1st Qtr 2017 gaps (click here) Gap Camp 118 Covered 20 40 120 140 0 100 60 80 Nb. of IDPs Sites % % People % Sanitation Partners targetted Water Gap Hygiene Gap Gap 7,252 Metta, SI 2% 82% 20% 2.683 KBC, KMSS, Shalom 60% 30% 44% KBC, KMSS, Shalom 3.428 3% 21% 79% KBC, KMSS, Metta, SCI, 12,899 29% 44% 44% WPN KBC, KMSS 0% 8% 0% 332 89 KBC, KMSS 0% 0% 0% KMSS, Metta, SI, KBC, 26.522 20% 35% 58% WPN 7.352 KBC, KMSS, Shalom 0% 23% 8% 1,072 KBC 0% 7% 0%

sanitary pad



140 31% 53 120 ■ Fail ■ No ■ Pass 100 80 Coverage 29 60 Gap 40 20 0 # water points in GCA (500:1) # water pointsin NGCA (500:1)

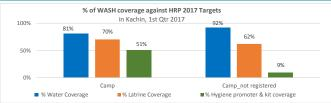
"This gap tracking assumes 500 people per water point, however the WASH cluster is currently adapting the indicator considering an average flowrate for contextual precision"



300.000

Latrine Coverage

400.000



* Water coverage considers improved sources only. Water quality result data is not yet considered. * Sanitation coverage considers number of latrines only.



KACHIN STATE (2017-Qtr 2- 4W Analysis, as of 30 June 2017)