



USAID/BURMA SHAETHOT FINAL PERFORMANCE EVALUATION EVALUATION REPORT

February 2018

This publication was prepared independently by Social Impact, Inc. at the request of the United States Agency for International Development.

USAID/BURMA SHAE THOT FINAL PERFORMANCE EVALUATION

EVALUATION REPORT

February 2018

AID-486-I-14-00001 / AID-482-TO-17-00002

Cover Photo Credit: Pact, Inc.

DISCLAIMER

The authors' views expressed in this publication do not necessarily reflect the views of the United States Agency for International Development or the United States Government.

ABSTRACT

USAID/Burma contracted Social Impact, Inc. to conduct a final rigorous performance evaluation of the Shae Thot program, an integrated model for community development in Burma. This evaluation examined the project's performance and effectiveness, focusing on program impact, the integrated approach, program sustainability, and advancement of equality and inclusion. This mixed-methods evaluation collected data through 4,680 household surveys, 233 village surveys, 23 focus group discussions, and 54 key informant interviews. Although direct attribution to Shae Thot interventions is not possible, substantial improvement was apparent in virtually all Shae Thot outcomes since program inception: access to healthcare and health outcomes, maternal and child health, water access and sanitation; and use of inputs and crop yields. Although rates of improvement were comparable in the comparison group, some indicators improved faster in Shae Thot areas. Gains in perception of economic growth were palpable, and widely credited to Shae Thot. Households' perception of food security and economic wellbeing improved drastically while food scarcity sharply decreased, compared to smaller gains in comparison areas. Sources of income diversified (i.e., double the number of households reported livestock/poultry breeding). Borrowing practices changed over time, exemplified by a four-fold drop in borrowing from money lenders, and increased demand for loans for agricultural goods and animals purchase and business investment. Shae Thot's integrated approach was reported to be a key driver of change in program outcomes, particularly village development committees and funds, community governance structures that acted as central coordinating bodies of community-driven development and financial sustainability.

ACKNOWLEDGMENTS

Social Impact extends its gratitude to many individuals and organizations for their support of this evaluation and report. This evaluation would not have been possible without the contributions of the Third Eye Co, Ltd. team, including Htun Htun Oo, Susan Ogawa, Lin Kyaw Tun, Aung Kyaw Moe, Kyaw Min Htike, Lae Lae Kyu, Nyein Chan Win, and Ko Lin, as well as their skilled teams of enumerators and supervisors. We thank Angie Aung for her interpretive and logistical assistance during in-country data collection. We are especially grateful for the continued guidance and support provided by USAID/Burma staff, in particular Pyae Pyae Aung, Myint Myint Kyu, Leslie Maccracken, Nora Malikin, and Nora Pinzon. We are also appreciative of Sabine Joukes, Michael Florian, and Eiei Han at Pact, who provided logistical and technical assistance to the team, helped facilitate access to data and background documents, and demonstrated a strong dedication to learning. Finally, we thank Tommie Thompson, Amanda Stek, Leslie Hodel, and Michael Wang for their invaluable contributions to the data cleaning and analysis process.

CONTENTS

EXECUTIVE SUMMARY	I
INTRODUCTION	I
BACKGROUND AND CONTEXT	I
PROJECT ACTIVITIES	2
EVALUATION PURPOSE AND EVALUATION QUESTIONS	4
EVALUATION METHODS AND LIMITATIONS	5
QUANTITATIVE METHODS	5
QUALITATIVE METHODS	7
data analysis	8
LIMITATIONS	9
FINDINGS	11
VILLAGE SAMPLE CHARACTERISTICS	11
SHAE THOT TREATMENT	12
EVALUATION QUESTION I	14
PROJECT AWARENESS	15
COMMUNITY STRENGTHENING: VDCS AND SUBCOMMITTEES	16
EFFICACY OF COMMUNITY GROUPS	18
VILLAGE DEVELOPMENT FUNDS	21
MATERNAL AND CHILD HEALTH	24
WOMEN'S KNOWLEDGE AND MATERNAL HEALTH	25
CHILDBIRTH AND POST-NATAL CARE	27
CHILD NUTRITION AND CHILD HEALTH	28
WATER, SANITATION, AND HYGIENE	31
ACCESS TO WATER	32
SANITATION AND HYGIENE	33
LIVELIHOODS AND FOOD SECURITY	35
AGRICULTURE	37
FOOD SECURITY	39
ACCESS TO CREDIT	40
INCOME DISTRIBUTION AND INCOME SOURCES	42

ECONOMIC OPPORTUNITIES AND OUTCOMES	44
KAYAH	45
EVALUATION QUESTION 2	48
BENEFITS OF AN INTEGRATED APPROACH	48
COORDINATION CHALLENGES	49
VDCS AND VDFS AS CORNERSTONE OF INTEGRATED APPROACH	51
UNINTENDED EFFECTS	53
evaluation question 3	56
PROSPECTS FOR AND BARRIERS TO SUSTAINABILITY	
role of vdcs and vdfs for sustainability	58
ONGOING EFFORTS TO SUPPORT SUSTAINABILITY	60
EVALUATION QUESTION 4	62
GENDER EQUALITY	62
INCLUSION OF MARGINALIZED AND VULNERABLE GROUPS	64
CONCLUSIONS	68
RECOMMENDATIONS	72
BIBLIOGRAPHY	74

TABLES

Table 1: Participation of households surveyed at endline in previous data collection waves	9
Table 2: Distribution of implementing partners in treatment villages	
Table 3: Sectoral distribution and year of phase-out, treatment villages	13
Table 4: Perceived differences in village conditions by sector compared to six years ago: respondents	s in
Shae Thot and comparison villages at endline	14
Table 5: Perceived differences in community practices compared to six years ago: respondents in Sha	ae
Thot and comparison villages at endline	15
Table 6: Respondents' awareness of Shae Thot activities at midline and endline (among those aware	of
Shae Thot)	
Table 7: Participation in VDCs and community groups among household survey respondents in Shae	
Thot villages, midline/endline	19
Table 8: Most valuable contributions of community-based groups to the community, by wave and	
treatment	
Table 9: Distribution of VDF grants by use over time	
Table 10: Sources of funds for VDFs since Shae Thot inception	
Table 11: Women's knowledge and maternal health indicators, by wave and treatment	27
Table 12: Child nutrition and child health indicators, by wave and treatment	29
Table 13: Water and sanitation outcome indicators, by wave and treatment	
Table 14: Median time per day to collect water (minutes), by wave and treatment	33
Table 15: Handwashing practices reported by HHs, by wave and treatment	35
Table 16: Use of pesticides and fertilizers reported by HHs, by wave and treatment	37
Table 17: Crop yields for commonly grown crops, by wave and treatment	38
Table 18: Food security and scarcity by month, reported by surveyed HHs, by wave and treatment	40
Table 19: Proportion of surveyed HHs taking at least one loan from each loan type, by wave and	
treatment	41
Table 20: Percent of respondents taking loans for various purposes, by wave and treatment	
Table 21: Income sources of surveyed HHs, by wave and treatment	
Table 22: Income distribution of surveyed HHs, by wave and treatment	44
Table 23: Perceptions of household livelihoods compared to last year	45

ACRONYMS

ANC Antenatal Care

ARI Acute Respiratory Infection

BL Baseline

CAP Community Action Planning

Computer Assisted Personal Interview CAPI

CESVI Cooperazione E Sviluppo

COPI Community Organization Performance Index

CSO Civil Society Organization DID Difference-in-Differences

Evaluation Team ET **Evaluation Ouestion** EQ

FCR Findings, Conclusions, Recommendations

FGD Focus Group Discussion

Groupe de Recherche et d'Echanges Technologiques GRET

HIV/AIDS Human Immunodeficiency Virus/Acquired Immune Deficiency Syndrome

IΡ Implementing Partner

IYCF Infant and Young Child Feeding **IMP** Joint Monitoring Programme ΚII Key Informant Interview KnMHC Karenni Mobile Health Clinic

KNPLF Karenni National People Liberation Front

Maternal and Child Health MCH

Maternal and Child Health Defenders **MCHD**

ML Midline

WASH

MSI Marie Stopes International

NGO Non-Governmental Organization

ORS Oral Rehydration Solution **PGMF** Pact Global Microfinance Fund

SI Social Impact, Inc.

UNDP United Nations Development Programme

UNICEF United Nations International Children's Emergency Fund

UNOPS United Nations Office for Project Services

USAID United States Agency for International Development

USD United States Dollar

USG United States Government **VDC** Village Development Committee VDF Village Development Fund

Water, Sanitation, and Hygiene WHO World Health Organization

EXECUTIVE SUMMARY

BACKGROUND

Shae Thot is a seven-year, \$70 million integrated model for community development in Burma, which recognizes inextricable links between health, livelihoods, food security, and water. Shae Thot provided a comprehensive set of services, building off existing community structures and empowering community members to build leadership capacity, self-sufficiency, and resilience. Shae Thot activities have been implemented by a consortium of implementing partners (IPs) comprised of Pact, Inc., Marie Stopes International (MSI), Cooperazione E Sviluppo (CESVI), UN-Habitat, and Pact Global Microfinance Fund (PGMF). These organizations coordinated to deliver overlapping and complementary support to communities in 2,844 villages across 23 townships in the Dry Zone, Yangon, and Kayah State. Shae Thot's integrated approach across sectors aimed to strengthen community-level governance through Village Development Committees (VDCs) and promote financial sustainability through Village Development Funds (VDFs). Sector-specific interventions varied according to needs and priorities within each community and were intended to: decrease maternal, newborn and child mortality; improve household-level food security; increase access to sufficient quantities of safe, potable water and improved hygiene; and strengthen social and community institutions for development.

EVALUATION PURPOSE AND QUESTIONS

The United States Agency for International Development (USAID)/Burma contracted Social Impact, Inc. (SI) to conduct a rigorous final performance evaluation of the Shae Thot program to examine the project's overall performance and effectiveness and to identify best practices and lessons learned. This evaluation focused on four main questions:

- Evaluation Question 1: To what extent have Shae Thot activities contributed to achieving the
 project's expected outcomes, intermediate results, objectives, and goals in targeted communities?
 This evaluation question focuses on maternal, newborn, and child health; household-level food
 security and income generation; access to sufficient quantities of water, potable water and
 improved hygiene; and strengthened social and community institutions for development.
- **Evaluation Question 2:** To what extent has a multi-sectoral and integrated community development approach contributed to achieving Shae Thot's expected outcomes, results and objectives? Are there unintended positive or negative effects of this approach?
- **Evaluation Question 3:** How has the Shae Thot model contributed to the sustainability of project investments, results and/or outcomes? What elements of this model that promote sustainability could be applied to similar community development interventions? Are there certain characteristics of various operating environments that make interventions more or less sustainable?
- **Evaluation Question 4:** To what extent have Shae Thot activities, and the project as a whole, advanced equality and inclusiveness in project communities in terms of gender equality, inclusion of other marginalized groups, social protection and/or service delivery? What are some key good practices and/or lessons learned that could be replicated in other community development initiatives?

EVALUATION METHODS

This evaluation utilized a mixed-methods design, drawing on both qualitative and quantitative data collection and analysis. The evaluation team (ET) conducted household and village (community-level) surveys in partnership with Third Eye, a local data collection firm with expertise in both qualitative and quantitative data collection. This survey data provided representative population-level data on key program outcomes that were compared to baseline and midline results. The ET also collected qualitative data through key informant interviews (KIIs) and focus group discussions (FGDs).

Quantitative Methods and Sampling: The quantitative component of this evaluation replicated the sampling strategy used at baseline and midline, conducting household and village profile surveys in the treatment and comparison villages sampled at baseline and midline, as well as the villages in Yenangyaung and Sinbaungwe townships added at midline. At endline, Third Eye, SI's data collection partner, conducted 4,680 household surveys and 233 village profile surveys, including 173 treatment villages (where Shae Thot was implemented) and 60 comparison villages, in each of which 20 households were randomly sampled for surveys. Household survey respondents in both treatment and comparison areas were asked all outcome-level questions for all sectors, but questions about specific Shae Thot activities or interventions were only asked of respondents who received those interventions. Village surveys were conducted in each village where household data collection was conducted and were administered to village heads or other knowledgeable village elders. Quantitative data provided information on key outcomes near the end of Shae Thot's implementation, which were compared to the baseline and midline values of these indicators below.

SI calculated the endline values, and re-calculated the baseline and midline values, of the main quantitative indicators for Shae Thot, disaggregating the results by treatment and comparison groups. It was not possible to replicate the values presented in the baseline and mid-term report exactly, and for comparability, the SI team used the same definitions of the indicators and identical calculation approaches to estimate the indicator values for each wave and by treatment group using raw data from baseline and midline, and endline. The ET calculated the simple difference-in-differences (DID) estimates between the baseline and endline values. Our primary analysis focused on changes from baseline to endline; to the extent possible, we compared the results to Shae Thot targets and project data.

Qualitative Methods and Sampling: Qualitative methods used for this evaluation included a comprehensive desk review of existing program documents and data, 54 KIIs, and 23 FGDs. FGDs were composed of six to eight beneficiaries from various stakeholder groups and explored the changes beneficiaries experienced within their communities during Shae Thot implementation, as well as similarities and differences in outcomes across intervention areas. FGDs provided stakeholder perspectives related to the successes and shortcomings of the interventions and their perceptions around the sustainability of activities and knowledge gained by participants to inform recommendations on continuation of activity successes over time. KIIs provided in-depth information on the interventions from varied stakeholder perspectives (e.g., IP staff, government officials, USAID staff) to understand the strengths, weaknesses, challenges, and sustainability of the interventions.

Ш

.

¹ The ET conducted 24 total FGDs but one was conducted in a comparison village and has been excluded from analysis.

LIMITATIONS

The ET's ability to conduct true DID analysis was constrained by the comparability of the treatment and comparison groups, and the validity of the parallel trends assumption. While our calculations of the differences between baseline, midline, and endline values illustrate the trends over time in the comparison and treatment areas, this DID value does not represent the causal impact of the Shae Thot program, as Shae Thot interventions were not randomly assigned, and there are many observable and unobservable differences between the treatment and comparison groups. In addition, in this case we do not have evidence that the parallel trend assumption, which stipulates that the outcomes in the control and treatment groups would have followed the same trajectory in the absence of the intervention, holds, and it likely does not, given the differences between the groups. In this case, it is not possible to separate the changes in outcomes that were driven by program activities from the broader trends in outcomes of interest resulting from Burma's opening and reform during the project implementation period.

Other challenges encountered during the data collection period stemmed from the timing and the lengthy approval processes required to access select villages or respondents. The ET encountered difficulties securing the proper permissions to access certain villages, some of which limited the movements the expatriate ET members. The data collection period also overlapped with several religious holidays and harvest season for some crops, which caused some delays and scheduling challenges.

EQI FINDINGS AND CONCLUSIONS

While this final evaluation is unable to attribute changes in outcomes and results specifically to Shae Thot interventions, due to the absence of a true counterfactual, by endline we observed substantial improvement since program inception in virtually all Shae Thot outcomes. The improvements were clearly observed in the majority of the quantitative indicators, as well.

Overall, access to healthcare and health outcomes in Burma are gradually improving, due at least partially to new infrastructure and increased availability of healthcare services. There were impressive gains in all areas of maternal and child health (MCH) from baseline to endline, in particular in areas targeted by the program. Improvements were observed in each of the MCH related indicators in Shae Thot areas. More women and children were receiving appropriate care during pregnancy, delivery, and the postnatal period in project and comparison villages at endline compared to baseline. Children's nutrition had improved, and modest gains were observed in the appropriate treatment of diarrhea and acute respiratory infections (ARI) in children. Even though comparison villages were closer to urban areas and had better access to facilities, intervention areas showed a greater improvement in facility-related indicators like four antenatal care (ANC) visits for pregnant women and the percent of deliveries using clean delivery kits at endline than comparison sites. The proportion of knowledgeable women in each category of MCH knowledge at least doubled from baseline to endline in Shae Thot villages, and similar rates of change were observed in the comparison villages.

Water, sanitation, and hygiene (WASH) indicators also showed impressive strides in the areas of water access and sanitation. Access to clean drinking and domestic use water and to sanitary latrines within Shae Thot villages increased substantially from baseline to endline, although increases were comparable in the comparison group. The median time households spent collecting water, in both the rainy and the dry season, dropped to zero from 30-45 minutes at baseline—this change represented a larger gain in Shae Thot areas than in comparison areas. Hygiene behaviors improved dramatically in Shae Thot villages, with

an increase in availability of handwashing stations with soap rising from 73% at baseline to 94% at endline. This corresponded with an impressive improvement in key handwashing behavior in Shae Thot villages: e.g., 88% of households now wash hands after defecation, compared to 66% at baseline. Although the incidence of most hand-washing practices increased at similar rates in comparison areas, the rate of handwashing after work in Shae Thot areas improved much more than in comparison areas, with 52% of households reporting washing hands after work at endline in Shae Thot areas, compared to 37% at baseline, for a DID estimate of 9%.

Outcomes related to agriculture improved substantially in Shae Thot areas. Uptake of pesticides, chemical fertilizer and organic or natural fertilizer grew substantially in project areas, the latter at a higher rate than in comparison areas. High crop yield increases were observed for all commonly grown crops, with largest gains in chickpea yields, and particularly high gains in rice paddy yields compared to the comparison group.

Gains in perception of economic growth were palpable and community members credited these positive changes to Shae Thot. Households' perception of food security and economic wellbeing compared to the previous year improved drastically from baseline to endline, and food scarcity sharply decreased: with only 2-6% of treatment households reporting food insecurity in the hungriest months of April/May and July/August at endline compared to 17-19% at baseline, with smaller gains observed in comparison areas. While agriculture remains the main economic activity, sources of income began to diversify, with double the number of households reporting livestock and poultry breeding as a main income source. While incomes rose, gains were tempered by inflation. Borrowing practices changed drastically, as far fewer households borrowed from money lenders at endline: 8% versus 40% at baseline, and more borrowed from government, micro-credit providers and farmer's associations/cooperatives. Demand for loans increased most substantially for purchase of agricultural goods, business investment, social affairs, and purchase of animals and medicine for animals.

VDCs and their associated sub-committees were the cornerstone of civil society in many communities and laid the foundation for community-driven development. VDCs were able to significantly improve the well-being of the members of their communities, supporting activities directly and indirectly related to Shae Thot. VDCs received financial resources from VDFs: community-owned and managed financial institutions. VDF funds were used for social welfare initiatives, water supply projects, education, electrification, and others. These governance structures were widely valued by community members and respondents emphasized that they were crucial facilitators of community unity, collaboration, and development.

EQ2 FINDINGS AND CONCLUSIONS

Project beneficiaries generally characterized Shae Thot's multi-sectoral integrated community development approach positively, explaining that the complementary nature of interventions in multiple sectors hastened development progress. Beneficiaries reported that their new knowledge and awareness, coupled with access to services and products in various sectors, corresponded well to the needs and demands of their communities and advanced their community's development. The integrated approach was especially relevant in project areas, such as Kayah, where external actors have had little traction, but local civil society organizations (CSOs) have taken steps toward self-directed community growth. Implementing partners also credited the integrated approach as a key driver of the achievement of Shae Thot outcomes, although the impacts of some multi-sectoral activities were greater than others, depending on how readily each activity lent itself to integration. VDCs served as the central coordinating

mechanism for multi-sectoral activities and were integral to the success of the integrated approach, even though their full impact was not realized equally in all areas.

Despite an overall favorable outlook, there were several coordination challenges and impediments that hampered the success of the integrated approach. A key challenge of coordination stemmed from what implementers characterized as a lack of an overall, unifying objective or strategy to which they could map their activities. Other barriers to integration were persistent traditional beliefs and practices and low community engagement/participation in some areas. Another important challenge was the shorter duration of integration (relative to the overall implementation period), especially in Kayah. Strengthening governance structures at the village level, understanding and addressing the specific needs of the communities, and empowering people to contribute and participate in the development process are long-term processes that require deep stakeholder buy-in and time to build trust. The shorter period over which integration was implemented, relative to the project duration, proved insufficient for successful integration in some cases, and could have been strengthened had integration been more uniformly implemented from the outset of the project.

EQ3 FINDINGS AND CONCLUSIONS

Findings from the FGDs and the KIIs highlighted communities' strong desire and willingness to sustain project activities. Activities that were quick to produce positive impacts were reportedly more likely to endure those whose effectiveness took longer to manifest. The communities' enthusiasm for continued growth notwithstanding, the prospects for sustainability varied across communities. Differences in community contexts affect the extent to which project outcomes will be sustained. KII and FGD respondents identified the following factors as having an impact on the level and likelihood of sustainability: community unity and sense of ownership, leadership and efficient management of community organizations and funds, networking and relationship building with the local government (or the de facto governing body in areas controlled by ethnic armed groups in Kayah) and other CSOs, migration and turnover of trained volunteers and service providers (including VDC members), mechanisms for skills and knowledge transfer from one generation of volunteers to the next, monitoring of activities, and project duration.

Qualitative respondents also reported that sustainability is threatened by political instability, climate change, and the capacity of communities to respond to environmental disasters. Overall, it is also largely predicated on communities' ability to build on the results they achieved and continue to use the skills and capacities acquired through interventions. In addition, sustainability could reportedly be jeopardized without ongoing training and technical support and knowledge transfer from one generation to the next. The availability of continued technical and financial support to address the ongoing needs of the communities was important for sustaining achievements. Inaccessibility to certain services and products (e.g., mobile health clinics, family planning products, agricultural tools and equipment, funding support, etc.) previously offered by the project could detrimentally affect the sustainability of results, unless there is proper support and engagement of the government, other non-governmental organizations (NGOs), and/or the private sector.

EQ4 FINDINGS AND CONCLUSIONS

Shae Thot made notable strides to advance gender equality and inclusion of marginalized groups, most effectively through VDCs and VDFs, microfinance structures like WORTH and PGMF, and capacity building and empowerment efforts. Qualitative data provided ample evidence that Shae Thot activities

created opportunities for women to learn, participate, and contribute in spaces that were not previously accessible to them. Quantitative indicators related to women's empowerment and participation (although more limited) were also supportive of this conclusion. However, the project made only marginal progress against restrictive gender norms, including those related to gender equality and leadership roles for women. Shae Thot did not fully assess the interrelated cultural, social, and political elements necessary to transform attitudes about gender roles and equality.

Inclusivity and representativeness were key factors in ensuring community members had sufficient buy-in to Shae Thot, which, in turn, supported sustainability. However, qualitative data reflected that the inclusion of marginalized groups, like the elderly, and people with disabilities, was inconsistent. Some vulnerable populations were excluded inadvertently because activities or mechanisms did not accommodate their unique circumstances or limitations. Some community institutions, like VDCs, were not inclusive of all members of a community, due in part to requirements for participation (like literacy or time commitments). Project phase-out also had detrimental effects on some marginalized populations, especially those who lived in very remote areas and have difficulty accessing other services. Furthermore, qualitative data indicated that Shae Thot did not fully integrate youth (including especially vulnerable youth) into project activities, which could inhibit project sustainability and long-term development. Shae Thot's activities also had to be sensitive to the unique vulnerabilities resulting from the conflict in Kayah, which required additional planning, adaptation, and coordination.

RECOMMENDATIONS

The ET presents the following recommendations to USAID/Burma and Shae Thot IPs, which are informed by the findings and conclusions gathered from the final evaluation, to guide future multi-sectoral integrated project design and implementation. The ET crafted these recommendations in line with the best practices this evaluation has identified, many of which were utilized by the Shae Thot consortium partners throughout program implementation.

Recommendations for Future Multi-Sectoral Integrated Project Design

- I. Conduct a needs assessment and situational analysis in each state/region of planned implementation to thoroughly understand the contextual differences among project communities and design activities according to the most pressing community development needs. This can mitigate falling into a "one size fits all" approach to governance and microfinance structures.
- 2. Conduct a thorough gender analysis or assessment prior to program implementation to identify the opportunities and entry points to ensure activities in all sectors holistically advance gender equality and target restrictive gender norms.
- 3. Engage marginalized/vulnerable individuals and groups (including youth, people with disabilities, the illiterate, the very poor), during the program design stage to build early engagement and ensure planned interventions are maximally inclusive.
- 4. Clearly articulate the activities within each sector and delineate how consortium partners will share and coordinate responsibilities, if multiple partners are working in the same sector and/or geographic area. Coordination should include identification of target areas and communities at the outset of the project, to streamline integration efforts and maximize impact of implementation.
- 5. Consider deepening engagement with the government (or relevant non-state actors, like armed groups) at both the national and local levels, as well as with the private sector, to share knowledge

- and lessons learned, expand the impact of a multi-sectoral integrated approach as early as possible, and identify additional technical and financial resources to support community development activities.
- 6. Utilize a conflict-sensitive approach for implementation in Kayah or other conflict-affected areas. Consider conducting a conflict assessment during conflict design, utilizing USAID's Conflict Assessment Framework or another similar framework, to assess the conflict environment and how it has changed since previous implementation (in the case of a follow-on activity). Train all IP staff, including non-programmatic staff, like operations staff, to ensure all staff are sensitive to the idiosyncrasies of conflict-affected areas.

Recommendations for Multi-Sectoral Project Monitoring and Coordination

- 7. Establish mechanisms/joint monitoring systems to facilitate and monitor IP coordination (both IPs working in the same sector as well as those working in different sectors) to identify gaps, constraints, and coordination challenges that may ultimately affect stakeholder buy-in, participation of the beneficiaries, and the effectiveness of intervention implementation. A joint monitoring system may improve IP communication and collaboration and reduce or eliminate duplication of effort in interventions that are implemented by multiple partners.
- 8. Rigorously train village-level partners (including local implementer staff, volunteers, and members of community organizations) in the collection of monitoring data and use of monitoring systems to strengthen community capacity to document and learn from changes over time and support sustainability of results. Training and the implementation of monitoring systems may need to be adapted in conflict-affected communities, where community members may be reluctant to establish documentation that could be seized by armed groups.

INTRODUCTION

BACKGROUND AND CONTEXT

In 2008, Cyclone Nargis struck Burma, which resulted in the worst natural disaster in the country's history. In response, the United States Government (USG) provided humanitarian assistance to support immediate relief and rehabilitation efforts, as well as sustained humanitarian recovery in Nargis-affected communities of the Ayeyawaddy Delta. However, profound humanitarian needs and entrenched poverty persisted around the country, including in the central Dry Zone area. The United States Agency for International Development (USAID) Burma Mission began to explore integrated development programming, recognizing the need for a multi-sectoral approach linking health outcomes with economic development and community/civil society strengthening. They also realized the need for improved access to water in the Central Burma Dry Zone—regular flooding and drought events exacerbated ongoing food insecurity and unsustainable agriculture approaches. Scarcity of potable water also adversely affected hygiene and maternal and child health (MCH) outcomes.

In 2011, USAID/Burma began funding Shae Thot, a seven-year,² \$70 million project designed to provide humanitarian assistance to communities of Central Burma in three key areas: maternal and child health, livelihoods and food security, and water, sanitation, and hygiene (WASH). However, it became clear early on that the sustainability of Shae Thot's work in these areas was not only reliant on technical approaches, but also on communities' leadership capacity and institutional support systems. For this reason, Pact proposed adding a component focused on strengthening social and community institutions, which ultimately became an integral aspect of the program. Through this emphasis on governance, Shae Thot identified opportunities to reinforce the work of grassroots organizations that were addressing local needs while simultaneously stimulating a demand for more accountability and democracy in leadership.³ The establishment of community leadership and participation as a program objective was key to Shae Thot's adoption of an integrated approach, as governance institutions became the central bodies around which many of the other program activities revolved. This integrated model for community development recognized inextricable links between health, livelihoods, food security, and water, and asserted that crosscutting outcomes, such as those related to empowerment, ownership, and sustainability, would improve more substantially when interventions worked across multiple sectors.⁴

Over time, Shae Thot's geographical focus was refined to target Yangon and the Dry Zone (Magway and Mandalay divisions, southern Sagaing division, and northern Bago division). In May 2013, after a ceasefire agreement was reached between the government and the Karenni National Progressive Party, Pact

i

² The project was originally a five-year, \$55 million investment. In May 2016, USAID extended Shae Thot by 18 months to deepen interventions for a more sustained impact in the current project villages, increase integration of sector services at the village level, and strengthen Village Development Committees as the primary institution at the community level, engage with local government actors as the Government of Burma decentralizes, and partner with local civil society organizations. During the extension period, Shae Thot has worked in 1,039 villages in 13 townships in the Dry Zone and Kayah State. Shae Thot is currently in the final months of implementation.

³ Pact, Inc. "Shae Thot Quarterly Report: April 1, 2012 – June 30, 2012." July 31, 2012

⁴ TNS. "Midterm Program Evaluation of Shae Thot - The Way Forward." May 29, 2015.

proposed expanding the program to Kayah State and USAID ultimately revised the program description to reflect this new scope and geography.

Shae Thot provides a comprehensive set of services, building off existing community structures and empowering communities to build leadership capacity, self-sufficiency, and resilience. Shae Thot's development hypothesis is that by addressing health, income, and water needs (identified as the most needed interventions in the target populations),⁵ the lives of the poorest and most vulnerable households will improve, and death and suffering will be reduced. A 2015 United Nations Development Programme (UNDP) report mapping local governance also found that water and joblessness were the most pressing issues in Burma, along with roads.⁶ Shae Thot aimed to address these needs through a variety of interventions, including service provision, capacity building, awareness raising, and resource mobilization. These interventions were designed to strengthen communities' ability to address shorter-term humanitarian and longer-term development needs, which are critical to achieving sustainable outcomes. Activities in each of the four sectors were guided by sector-specific theories of change:

- Maternal and Child Health: If communities have increased understanding of MCH issues, accessibility to health services and access to resources for health care, then maternal, newborn and child mortality will be decreased in target areas.
- Livelihoods and Food Security: If communities have increased access to sustainable financial
 services, opportunities for increased income diversity, and small microenterprise ownership, and
 improved agricultural techniques, then food security at the household level will be increased in
 target areas.
- Water, Sanitation, and Hygiene: If communities have improved infrastructure for WASH and knowledge on effective management of WASH infrastructure and improved hygiene behaviors, then increased access to sufficient quantities of safe water, potable water and improved hygiene will be attained in target areas.
- **Strengthened Community Institutions:** If community members and community groups are involved in the planning, prioritization, coordination, and management of development interventions in an accountable and transparent way, then social and community institutions will be strengthened to contribute and maintain sustainable development in target areas.

PROJECT ACTIVITIES

Shae Thot activities were implemented by a consortium of partners, including Pact, Inc., Marie Stopes International (MSI), Cooperazione E Sviluppo (CESVI), UN-Habitat, and Pact Global Microfinance Fund (PGMF), in 2,844 villages across 23 townships in the Dry Zone, Yangon, and Kayah State. To increase the impact and sustainability of its results, Shae Thot employed an integrated approach across sectors designed to strengthen community-level governance through Village Development Committees (VDCs) and promote financial sustainability through Village Development Funds (VDFs). Sector-specific interventions varied according to needs and priorities within each community and were intended to decrease maternal, newborn and child mortality; improve household-level food security; increase access to sufficient

⁵ Pact, Inc. "Shae Thot Year 5, Annual Report: October 1, 2015 - September 30, 2016." October 31, 2016.

⁶ United Nations Development Programme. The State of Local Governance: Trends in Myanmar - A Synthesis of People's Perspectives across all States and Regions. Yangon, Myanmar, 2015.

quantities of safe water, potable water and improve hygiene; and strengthen social and community institutions for development.

- Maternal and Child Health: Shae Thot's approach to improving MCH included community-based action and mobile clinical services, such as antenatal care (ANC), postnatal care, newborn care, family planning, and management of childhood illness like malnutrition, diarrhea and respiratory tract infections. Volunteer health workers called "Change Agents" were trained in safe pregnancy practices, diagnosing and treating common illnesses, and facilitating emergency care. These Change Agents were linked to Mothers Groups, networks of mothers who met weekly to learn about and discuss MCH-related illnesses, hygiene, and nutrition. In addition, Shae Thot established Village Health and Development Funds, later known as Village Development Funds (VDFs), through which communities raised funds from household-level contributions. VDFs could provide immediate access to financial resources for health emergencies, addressing a common barrier to vital MCH care and services. Shae Thot also addressed this barrier through strengthening the role of auxiliary midwives and deploying mobile clinics to targeted villages at least once every six weeks to offer a range of health care services.
- Livelihoods and Food Security: Widespread household-level food insecurity in central and southeastern Burma has resulted from repeated natural disasters and decades of armed conflict. Shae Thot used a dual approach to improve livelihoods and food security that included expanding access to financial services and improving agricultural techniques. The project combined credit provision services, both institutional and savings-group models, with microenterprise training to promote income generation. In addition, Shae Thot provided technical assistance and resources in support of agricultural diversification and intensification, including new techniques, improved irrigation, and livestock management.
- Water, Sanitation, and Hygiene: Shae Thot's WASH activities were conducted through building community members' hands-on skills to develop and maintain local expertise. The project trained local carpenters, masons, and artisans to create low-cost, low-technology solutions for constructing bio-sand water filters, deep-tube or hand-dug wells, mini-dams, access roads, sanitation for community schools, or other types of water and sanitation infrastructure. Community grants were a central element of the WASH strategy, enabling communities and groups to develop joint plans for infrastructure projects. In addition, training community volunteers on hygiene promotion was intended to promote sustainable behavior change throughout the community.
- Strengthened Community Institutions: In some project villages, Shae Thot formed or supported an existing VDC, made up of democratically-elected village members independent of village governing authorities. Through these committees, Shae Thot supported inclusive and participatory village decision making and transparent and accountable community planning, implementation, and monitoring. Shae Thot also implemented the Local Partner Initiative (later called the Civil Society Partner Initiative), working with a small number of local organizations operating in MCH, livelihoods and WASH sectors, to strengthen their organizational capacity and implement complementary interventions in the Dry Zone and Kayah State.

EVALUATION PURPOSE AND EVALUATION QUESTIONS

USAID/Burma contracted Social Impact, Inc. (SI) to conduct a rigorous final performance evaluation of the Shae Thot program, designed to examine the project's overall performance and effectiveness and identify best practices and lessons learned for future multi-sectoral, integrated community development initiatives in Burma. The evaluation is intended to provide guidance and learning to USAID/Burma, donor agencies, implementing partners (IPs), and the Government of Burma that can inform the design of future development programs. This evaluation assesses program effectiveness by comparing endline results to qualitative and quantitative data collected at the program's baseline and midline. The specific questions this evaluation seeks to answer are as follows:

- **Evaluation Question 1:** To what extent have Shae Thot activities contributed to achieving the project's expected outcomes, intermediate results, objectives, and goals in targeted communities? This evaluation question focuses on the following focus areas:
 - o Improved maternal, newborn, and child health;
 - o Improved household-level food security and income generation;
 - Increased access to sufficient quantities of water, potable water and improved hygiene;
 and
 - O Strengthened social and community institutions for development.
- **Evaluation Question 2:** To what extent has a multi-sectoral and integrated community development approach contributed to achieving Shae Thot's expected outcomes, results and objectives? Are there unintended positive or negative effects of this approach?
- **Evaluation Question 3:** How has the Shae Thot model contributed to the sustainability of project investments, results and/or outcomes? What elements of this model that promotes sustainability could be applied to similar community development interventions? Are there certain characteristics of various operating environments that make interventions more or less sustainable?
- Evaluation Question 4: To what extent have Shae Thot activities, and the project as a whole, advanced equality and inclusiveness in project communities in terms of gender equality, inclusion of other marginalized groups, social protection and/or service delivery? What are some key good practices and/or lessons learned that could be replicated in other community development initiatives?

EVALUATION METHODS AND LIMITATIONS

This evaluation utilized a mixed-methods design, drawing on both qualitative and quantitative data, which SI collected in partnership with its subcontractor, Third Eye Co. Ltd., a data collection firm based in Yangon with significant experience conducting qualitative and quantitative social science research. Third Eye has conducted over 20 data collection activities of similar scale in Burma and its team of enumerators are trained in electronic data collection methods, specifically Computer Assisted Personal Interview (CAPI) systems. Third Eye utilized its internal expertise and existing data quality systems to deliver high-quality data within the evaluation timeframe and led a one-week enumerator training and pilot testing process. The quantitative instrument was pilot tested in 71 households.

Data collection for this evaluation occurred over a six-week period. The evaluation team (ET) collected qualitative data in Burma from October 17–November 30, 2017. After a one-week training and a delay, quantitative data collection took place from November 6–29, 2017. Upon arrival in Burma, the ET held an internal team planning meeting in Yangon, an in-brief at USAID/Burma, and consultations with Pact staff to review expectations and plans for the evaluation process. The USAID/Burma in-brief included the Agreement Officer's Representative and USAID personnel from the Program Development Office and Democracy, Governance, and Humanitarian Assistance Office to establish a common understanding of the evaluation, clarify any adjustments to the design report and workplan, review site visit locations and data collection methods, discuss initial assumptions, and promote stakeholder buy-in and utilization of evaluation findings. During this time, the Team Leader, Research Specialist, and Research Analyst worked together to establish a common understanding of the instruments, streamline approaches to qualitative data collection, and finalize the qualitative data collection instruments, protocols and sampling. At the end of data collection, the ET convened in Yangon to conduct initial data analysis and present preliminary findings during an out-brief presentation at USAID/Burma.

QUANTITATIVE METHODS

At endline, Third Eye conducted 4,680 household surveys and 233 village profile surveys. Of these, 173 of were treatment villages (where Shae Thot was implemented) and 60 of which were comparison villages; with 3,460 household surveys conducted in treatment villages and 1,220 surveys conducted in comparison villages. This quantitative data provided information on key outcomes after Shae Thot's completion, which were compared to the baseline and midline values of these indicators below. To maximize comparability with baseline and midline, the ET adapted the endline household survey instrument from the survey instrument used at midline, which was itself adapted from the baseline. In collaboration with Pact and USAID/Burma, SI made minor revisions to the instrument to shorten the survey, which decreased the time burden for respondents by focusing on the most relevant outcomes and demographics for endline. The final household survey instrument is presented in Annex VII. The endline village survey was refined from the baseline village survey and is presented in Annex VIII.

DATA COLLECTION AND SAMPLING

Third Eye employed 39 enumerators, 13 supervisors, and 13 household listers to collect quantitative data. All enumerators were trained in a five-day enumerator training, which included an overview of the project,

review of research methods and ethics standards, field etiquette, operations/logistics, CAPI best practices, and mock interviews. Each survey team consisted of three enumerators accompanied by one household lister and one supervisor. The household lister arrived in the village prior to the arrival of the rest of the team to obtain permission from the township or village authority and generate a list of all households in the village. When the rest of the team arrived, the supervisor secured permissions from the township or village authority to collect data, a process supported by Pact in some cases. Each team collected endline household and community data through surveys using the World Bank CAPI Survey Solutions 5.15 system, which ensured rapid and high-quality data collection and offered real-time data quality checks. Each supervisor and enumerator had an Android tablet device with a battery bank and portable power generator.

The sampling strategy for household survey respondents replicated the sampling strategy used at baseline and midline. Household survey respondents were drawn from the same villages sampled at baseline and midline, with the addition of the villages in Yenangyaung and Sinbaungwe townships. These villages were added to the study at midline to account for activities that started after baseline data collection. Within each village, enumerators randomly selected 20 households using an interval system. The supervisor generated the sample using a household list, dividing the total number of households in the village by the sample size for that village to determine the sampling interval. A random four-digit number was selected from a random-number list. The supervisor then used the last two digits of the random number to count down the household list to determine the first house to be surveyed. The teams then counted off by the appropriate interval number to identify sampled households in the village.

Enumerators made three attempts to conduct the household survey at each sampled household. If unsuccessful after three attempts, enumerators replaced that household with the household directly to its right. If it was not possible to survey that household either, it was replaced with the household to the left of the original house. Third Eye documented all instances of household replacements and reasons why original sampled households were not surveyed (e.g., refusal, no one home, etc.).

Enumerators conducted household surveys with the head of household and the head of household's spouse or mother of children in the household. Regardless of the designated main respondent, the person identified as the caregiver responded to questions in the MCH section of the questionnaire in households with children under five years of age. We selected these criteria to account for differential perceptions between genders and statuses within the family, while ensuring that respondents were knowledgeable about surveyed content. Household survey respondents in both treatment and comparison areas were asked all outcome-level questions for all sectors, but questions about specific Shae Thot activities or interventions were only asked of respondents who received those interventions. Village surveys were conducted in each village where household data collection was conducted and were administered to village heads or other knowledgeable village elders.

DATA QUALITY ASSURANCE

Supervisors accompanied enumerators for 15% of all household surveys (n=693), in both treatment and comparison areas, which allowed potential issues to be identified early on and immediately remedied.

⁷ At endline, the primary respondent was the head of household, while the spouse or the mother of the household's children was asked questions about maternal and child health. This approach differed from the baseline/midline designation of the main respondent, which split the main respondents among the household head and the spouse.

Supervisors held nightly debriefs with their field teams to discuss any issues that occurred during the day. Before uploading each survey to the server, enumerators used an automatic check to see if any questions were missing; surveys could not be uploaded with missing questions. The Survey Solutions software contains several quality control checks and the survey was programmed with various logic constraints, like ranges and skip patterns, to minimize data entry error. Third Eye headquarters staff verified each survey for completeness and conducted spot-checks on key questions.

Third Eye headquarters staff conducted call backs on surveys that were flagged for any issues and 20% of all household surveys (n=943), from both treatment and comparison areas, were randomly selected for a five-minute backcheck phone call. Backchecks confirmed the length of interview and the respondent's answers to a few key questions to ensure that the interview was valid and accurate. Third Eye submitted regular reports to SI on data collection progress and data quality control activities including a final tally of interview observations and re-visit backchecks at the completion of data collection.

QUALITATIVE METHODS

To provide depth and richness to the quantitative data, the ET also collected qualitative data through key informant interviews (KIIs) and focus group discussions (FGDs). The qualitative data describe project context and explore findings that are not captured by quantitative data and are the primary data source for Evaluation Questions 2, 3, and 4. KIIs and FGDs focused on the changes experienced by communities and individual beneficiaries, their opinions about the project, intended and unintended outcomes, and project sustainability. Qualitative methods examined change from the viewpoint of participants and to obtain in-depth understanding of mechanisms and processes that contributed to the intended and unintended project outcomes.

FGDs explored the changes beneficiaries experienced within their communities during Shae Thot implementation, as well as similarities and differences in outcomes across intervention areas. FGDs provided stakeholder perspectives related to the successes and shortcomings of the interventions, while highlighting perceptions around the sustainability of activities and knowledge gained by participants to inform recommendations on continuation of activity successes over time. KIIs provided in-depth information on the interventions from varied stakeholder perspectives (e.g., IP staff, government officials, USAID staff) to understand the strengths, weaknesses, challenges, and sustainability of the interventions.

DATA COLLECTION AND SAMPLING

During the design stage, the ET developed a list of approximately 55 potential key informants in collaboration with USAID/Burma and Pact. The ET was unable to interview some planned key informants due to scheduling constraints and difficulties securing necessary permissions. In these cases, however, key informants were replaced with alternative respondents and the ET ultimately conducted 54 KIIs.

FGD villages were selected in consultation with USAID/Burma and Pact and were conducted in villages where household and village surveys were also administered. The ET conducted 23 FGDs, 8 each comprised of six to eight village members who were involved in Shae Thot activities. The Third Eye staff secured a list of 15-20 eligible respondents from the village authority and recruited participants from this list. Participants included recipients of credit and savings services (WORTH and PGMF), change agent

⁸ The ET conducted 24 total FGDs but one was conducted in a comparison village and has been excluded from analysis.

committee members (health workers/educators and fund managers), members of mothers' groups, maternal and child health defenders (MCHDs), health educators, midwives and township health staff, members of VDCs, VDFs, farmers' and income generation groups, WASH members, and village water committee members.

KIIs and FGDs used semi-structured questionnaires (the KII and FGD instruments are in Annexes V and VI). All instruments were pilot tested and finalized in consultation with USAID/Burma and Pact. FGDs and KIIs were conducted in all five project regions: Kayah, Magway, Mandalay, Sagaing, and Yangon. The ET used a purposive sampling strategy to select townships and villages in each region. The final FGD village sample was determined based on implementation status (if the village was still receiving interventions or if they had been phased out) and the types of interventions present.

DATA ANALYSIS

OUANTITATIVE ANALYSIS

SI conducted quantitative cleaning and analysis using Stata software and saved all datasets and do files to ensure replicability of the data cleaning and analysis processes. Quantitative analysis included two main sources of data: household-level survey data and data from the village profile surveys, that were conducted in each village where household data were collected. The village surveys focused on community characteristics and overall perception of Shae Thot. Household surveys were also conducted at baseline and midline, while the village survey was also conducted at baseline. The ET cleaned and analyzed the endline survey data and calculated the endline values of the main quantitative indicators for Shae Thot, disaggregating the results by treatment and comparison groups. The baseline and midline raw data were obtained from the previous evaluations, and SI re-calculated all the values of the main indicators for baseline and midline, disaggregated by treatment and comparison groups. It was not possible to replicate the values presented in the baseline and mid-term report exactly, and most values differed between the baseline and mid-term report as well. For comparability, the SI team used the same definitions of the indicators and identical calculation approaches to estimate the indicator values for each wave and by treatment group using the raw data from baseline and midline, and the endline. These results are presented side by side in the findings below. The ET calculated the simple difference-in-differences (DID) estimates between the baseline and endline values. Our primary analysis focused on changes from baseline to endline, but we also examined midline-endline trends to better understand the relative rate of change during both periods. To the extent possible, we compared the results to Shae Thot targets and project data.

QUALITATIVE ANALYSIS

Throughout fieldwork, the Team Leader facilitated internal working sessions with team members to identify emerging findings and themes, develop a qualitative coding structure according to these themes, and establish preliminary findings. Following fieldwork, the ET used nVIVO software to code and analyze all KIIs and FGDs, using content and comparative analysis to identify response categories and patterns, emergent themes, and contextual factors. To the extent possible, the ET disaggregated qualitative data by sex, and activity sector (e.g., WASH) during analysis to capture differing perspectives or experiences among the groups.

TRIANGULATION

The ET triangulated quantitative and qualitative data to strengthen the reliability of findings. We developed a Findings, Conclusions, and Recommendations (FCR) matrix, systematically mapping quantitative and

qualitative data to each evaluation question, identifying conclusions based on these findings, and crafting useful recommendations. This FCR matrix (a) ensured that the ET systematically and thoroughly responded to each evaluation question, using all data sources, (b) verified initial analysis appropriately considered gender and social dimensions, (c) identified any gaps where additional clarification or analysis was necessary, (d) guaranteed that all conclusions and recommendations are supported by evidence, and (e) served as the framework for the outbrief presentation and the evaluation report.

LIMITATIONS

This section notes several challenges and limitations encountered throughout this evaluation. As referenced in the Quantitative Data Analysis section, ET's ability to conduct true DID analysis was constrained by the comparability of the treatment and comparison groups, and the validity of the parallel trends assumption. While our calculations of the differences between baseline, midline, and endline values illustrate the trends over time in the comparison and treatment areas, this DID value does not represent the causal impact of the Shae Thot program, as Shae Thot interventions were not randomly assigned, and there are many observable and unobservable differences between the treatment and comparison groups. In addition, in this case we do not have evidence that the parallel trend assumption, that stipulates that the outcomes in the control and treatment groups would have followed the same trajectory in the absence of the intervention, holds, and it likely does not, given the differences between the groups. In this case, the difference in difference estimates cannot be interpreted as program effects since it is not possible to separate the changes in outcomes that were driven by program activities from the broader trends in outcomes of interest resulting from Burma's opening and reform during the project implementation period.

Further, while this was not a panel survey, some of the households in the household survey had participated in either baseline or midline data collection. This was a random occurrence, due in part to the small size of many of the villages. Ideally, endline data should only be collected from either all or none of the households from previous data collection waves, but we did not have access to the specific household information from previous survey waves to prevent this, and all households were selected using a strictly random sampling method. Overall, nearly 90% of households had not previously been surveyed. Table I outlines the number of households that participated in previous rounds of data collection.

Table I: Participation of households surveyed at endline in previous data collection waves

	Number of households	Percent of total sample (n=4,680)
Surveyed at baseline	156	3%
Surveyed at midline	107	2%
Surveyed at both baseline and midline	62	1%
Don't remember/don't know	211	5%
Not surveyed at baseline or midline	4,144	88%

Other challenges encountered during the data collection period stemmed from the timing of data collection and the lengthy approval processes required to access select villages or respondents. One survey team was refused access to a village because local elections were ongoing, which resulted in the total number of villages being reduced by one, from the planned 234 villages, to 233 villages surveyed. The

sampled households from this village were replaced with 20 additional surveys in a larger, similar village nearby. The full village list, including changes to the sampled villages, is available in Annex III.

The data collection period overlapped with several religious holidays and harvest season for some crops, which caused some delays and scheduling challenges. For example, many household survey respondents were only available in the evenings. This challenge was overcome by adjusting hours worked by enumerators, and only resulted in a few households being replaced due to unavailability. The ET also encountered difficulties securing the proper permissions to access certain villages, some of which limited the movements of the expatriate members of the ET. Pact provided support to facilitate permissions and access where possible, but some access issues were insurmountable without a letter of authorization certified by a departmental Minister. For example, respondents in the General Administration and Public Health Departments, as well as a Township Medical Officer in Magway, declined to be interviewed by the expatriate Team Leader without an approval letter from the appropriate ministry, which the ET was unable to secure in time. Other respondents were not particularly knowledgeable about Shae Thot. However, to ensure these perspectives were still captured, the ET tailored the KII protocol to explore more general topical issues in Burma, rather than Shae Thot interventions or outcomes.

FINDINGS

VILLAGE SAMPLE CHARACTERISTICS

At endline, quantitative household survey data and village profile data were collected from 233 villages, 173 of which were treatment villages (where Shae Thot was implemented) and 60 of which were comparison villages. The village sample was designed to replicate the sample at midline, and the final village list is presented in the Annex III. Within each village, the ET interviewed village heads (or other knowledgeable village elders), 97% of whom were male (n=227), to collect information about the village's characteristics and programming via the village profile survey. A summary of village level characteristics, disaggregated by treatment and comparison areas, is presented in Annex II.

Survey village population ranged from 70 to 7,000 (mean population: 1,019), while the number of households per village ranged from 21 to 1,345 (mean number of households: 231). The distribution of land type across both treatment and comparison villages was quite similar. The most common type of land in both was Ya (dry), followed by Le (wet). A small proportion of village land was used for Kaing (cultivable waste land). Phones were the most common village asset (median: 390 per village), followed by tube wells (motor pumps), powered water pumps, and tube wells (hand/treadle pumps). Although treatment and comparison groups both shared high numbers of these assets relative to the rest, the average numbers of phones and tube wells (motor pumps) in comparison villages were significantly higher than their counterparts in treated villages. Most villages in both treatment and comparison groups had, on average, fewer than two units of threshers, rice mills, ponds, shallow wells, generators, trawlarjees (rudimentary motorized vehicles), and repair shops.

Village survey respondents were also asked to estimate the distance between their village and places/services such as nearby towns, schools, health clinics, and markets, to gauge their accessibility to the average community member in a given village. Most villages were in close proximity (a mile away or less) to primary schools, middle schools, community buildings, and rural or sub-rural health centers. Markets were further, with the median distance to market for both treatment and comparison groups being six miles. The farthest places were the nearest towns, banks, and private clinics, each between seven and ten miles away from the majority of surveyed villages. The average treatment village was substantially further away from grain bank/seed banks and financial banks compared to the average comparison village.

Even if a village is near other places or services, accessing those services is contingent on one's ability to travel there. The majority of villages in both treatment and comparison groups (66% and 57%, respectively) reported having roads that were accessible by car or truck in all weather. In the comparison group, 30% of villages had roads that were accessible by car/truck in dry weather only, compared to 20% in the treatment group. Fewer than 5% of villages in both groups reported having only a rough track reaching all the way to the villages, or no road at all.

Electricity access was similar across treatment and comparison group. Over 60% of the villages used electricity supplied by solar home systems, 42% of sampled villages relied on electricity supplied by the government, while less than 10% of villages reported using electricity organized by villages or generated by private/commercial generator.

SHAE THOT TREATMENT

Village survey respondents in the endline sample reported that Pact was active in 88% of surveyed treatment villages, followed distantly by UN-Habitat in 24%, while MSI, CESVI, and WORTH were active in around 17%, 14%, and 7% of surveyed treatment villages, respectively. The ET compared this survey data to administrative data provided by Pact containing information on each treatment village in the country.

Table 2 and Table 3 present administrative data summaries of Shae Thot interventions across all treatment villages. The data suggest that Pact was active in 50% of Shae Thot villages. Other core consortium partners were active in fewer villages: MSI was present in 32% of all Shae Thot villages, PGMF in 29%, and UN-Habitat in 28%. The rest of the organizations followed distantly—present in under 20% of treatment villages. As Table 3 details, health interventions were present in the highest proportion of treatment villages (67%), followed by livelihood interventions (in 59% of villages) and WASH interventions (29%). Governance-related interventions, in particular VDC strengthening training by Pact, CESVI and CSPI were implemented in 18% of villages. The multi-sectoral approach meant it was possible for villages to have interventions from more than one sector at one time. While most Shae Thot program villages received interventions in only one sector (54%), 29% of treatment villages received interventions in two sectors, and 14% of treatment villages received interventions in three sectors. Very few villages received interventions in all four sectors—only 3% of treatment villages.

Shae Thot was designed for a three-year cycle of implementation in each village, after which the village would "graduate" from the program. As of October 2017, Shae Thot was present in 70% of villages, but the rate of graduations/phase-outs increased over the implementation period, with the highest proportion of phase-outs occurring in 2016. In addition to Shae Thot consortium IPs, village survey respondents in our treatment village sample reported many other organizations and programs (including government initiatives) that had worked within their villages in the previous five years; many of these organizations were also reported as operating in the comparison villages. The organizations reported as having been present in the survey villages in the last five years included the following:

- Action Aid/UNOPS/Lift Fund Project
- Amara
- Department of Rural Development
- Democratic Voice of Burma
- Fullerton
- Gardian
- House of Parliament Fund for Transport
- Kyi Lin Myitta
- Ma Mya May
- Myanmar Awba
- Proximity
- Sa Ta Pa Na
- Shwe Nalone Than
- Soil Conservation Group
- Swan In Foundation
- United Nations Development Programme

- Alliance
- Bangsamoro Development Agency
- DTH
- UN Food and Agriculture Organization
- GRET
- Hi Ta Kar Yi
- Kaung Htet Thar
- Marga Youth Association
- Mya Sein Yaung
- Ni Kat Hmu
- SARA
- Save the Children
- Shwe Saytana
- Swan Yee
- Than Pa
- World Vision

Table 2: Distribution of implementing partners in treatment villages

Implementing Partner	Sector	Number of treatment villages (n=2,844)	Proportion of all treatment villages
Pact	MCH, WASH, Livelihoods, Governance	1414	50%
MSI	MCH	905	32%
CESVI	Livelihoods, Governance	425	15%
PGMF	Livelihoods	813	29%
UNHabitat	WASH	800	28%
CDA	MCH	70	2%
SVS	WASH	330	12%
Thirst Aid	WASH	18	1%
KMSS	WASH	15	1%
RDA	Livelihoods	25	1%
KSDA	Livelihoods	15	1%
Swanyee	Livelihoods	20	1%

Table 3: Sectoral distribution and year of phase-out, treatment villages

	Number of villages	Proportion of all treatment villages
Number of treatment villages	2844	100%
By intervention sector		
Health	1903	67%
Livelihood	1688	59%
WASH	833	29%
Active versus phased-out inter	ventions	
Shae Thot active as of October 20	17	
	1993	70%
Shae Thot intervention no longer a	ctive, by phase out year:	
Phased out in 2016	387	14%
Phased out in 2015	183	6%
Phased out in 2014	185	7%
Phased out in 2013	91	3%
Phased out in 2012	5	0%

EVALUATION QUESTION I

To what extent have Shae Thot activities contributed to achieving the project's expected outcomes, intermediate results, objectives, and goals in targeted communities?

Some respondents judged Shae Thot's effectiveness against the immediate improvements and benefits they experienced (such as access to clean water, improved seeds and crop yields, higher incomes, mobile clinics, credit/loans at low interest rates, etc.), while others measured the value of activities that took more time before benefits could materialize, like building social networks and capacity to identify community needs and address them in the long-term, (such as unity, empowerment, commitment, participation, resilience, knowledge and skills, and self-growth). There was great diversity of responses of key informants, focus group participants and the survey respondents, in terms of how Shae Thot activities affected their lives. Various qualitative respondents together highlighted activities from each Shae Thot sector—health, WASH, livelihoods, and community strengthening as having the most impact. The endline household survey asked respondents in Shae Thot villages to assess how they perceived the difference in village conditions compared to six years ago with respect to several sectors (Table 4), and various community practices (Table 5). At endline, the majority of respondents in the treatment group perceived that village conditions related to health, WASH, food security, financial access, livelihoods, road infrastructure, education, and electricity access had improved compared to six years ago. Very few respondents reported that conditions had worsened over this period. Respondents in the comparison group reported virtually identical perceptions of changes in this time period.

Table 4: Perceived differences in village conditions by sector compared to six years ago: respondents in Shae Thot and comparison villages at endline⁹

		% of respondents perceiving a change for better/worse								
		Comparis	on (n=1,220)			Treatme	nt (n=3,459)			
Sector	Worse	About the same	Somewhat better	Much better	Worse	About the same	Somewhat better	Much better		
Health	2%	15%	54%	29%	1%	15%	54%	29%		
WASH	0%	12%	59%	29%	0%	12%	58%	30%		
Food security	3%	20%	55%	22%	3%	24%	54%	19%		
Access to finance	2%	18%	58%	22%	3%	20%	58%	19%		
Livelihoods	2%	21%	56%	21%	2%	23%	55%	19%		
Education	0%	6%	50%	43%	1%	7%	48%	44%		
Road infrastructure	1%	10%	44%	45%	2%	9%	45%	44%		
Access to electricity	1%	31%	40%	27%	4%	35%	37%	25%		

_

⁹ Respondents were asked to rate changes in village conditions in each sector on a 5-point scale: "much worse", "somewhat worse", "about the same", "somewhat better" and "much better." Because so few respondents selected "much worse" or "somewhat worse" these responses were aggregated in this table.

Table 5: Perceived differences in community practices compared to six years ago: respondents in Shae Thot and comparison villages at endline

	% of respondents perceiving a change for better/worse								
		Comparison (n=1,220)				Treatment (n=3,459)			
Community practice	Worse	About the same	Somewhat better	Much better	Worse	About the same	Somewhat better	Much bette	
Interaction among community members	1%	26%	52%	20%	2%	26%	54%	18%	
Collaboration among community members	1%	28%	52%	19%	2%	24%	54%	19%	
Community unity	2%	25%	48%	25%	3%	22%	51%	24%	
Representation of personal needs in community decision-making	0%	40%	46%	14%	1%	44%	43%	12%	
Awareness of needs of others	0%	40%	46%	14%	1%	43%	44%	12%	
Representation all groups' needs in community decision-making	0%	42%	44%	14%	1%	43%	44%	12%	
Women taking leadership roles	1%	32%	47%	20%	1%	26%	53%	20%	
Women's economic contribution to household income	0%	28%	49%	23%	0%	25%	51%	24%	
Cross-village collaboration	1%	43%	40%	16%	1%	41%	43%	15%	

PROJECT AWARENESS

In villages where Shae Thot was implemented, 53% of household survey respondents at endline had heard of Shae Thot, lower than the 73% of midline respondents in treatment villages who had heard of the program. This is likely because the Shae Thot activities had already started to be phased out at the time of endline data collection, and that in many communities some time had passed since direct community engagement. In addition, because the household survey respondents were randomly selected, not all respondents would have participated in all project activities. Conversely, 19% of respondents in non-intervention villages have ever heard of Shae Thot at endline, down from 35% at midline.

The respondents who affirmed awareness of Shae Thot were also asked which of the project activities of which they were aware. Table 6 details what proportion of respondents aware of each project activity at midline and at endline, for both the treatment and the comparison groups. In Shae Thot areas, awareness of credit provision through savings groups remained high, with one-fifth of respondents in Shae Thot villages being aware of this activity both at baseline and midline. The greatest increases from baseline to midline in awareness of activities were observed in medical advice/volunteer health worker support and credit provision from VDFs. Although a much smaller fraction of respondents in comparison areas had

heard of Shae Thot, those who did were most aware of credit provision through savings groups, as well as of mobile clinics and medical advice from volunteer health workers.

Table 6: Respondents' awareness of Shae Thot activities at midline and endline (among those aware of Shae Thot)

	Com	parison	Trea	DID		
Activity	Midline	Endline	Midline	Endline	Change	Midline- Endline
Mobile clinics	0%	15%	10%	9%	-1%	-16%***
Medical advice/support from volunteer health workers	5%	16%	19%	25%	7%	-5%
Credit provision from the Village Health Development Fund Loans	2%	13%	8%	16%	8%	-4%
Service / advice from mobile clinics	4%	15%	10%	9%	-1%	-12% ***
Credit provision through microfinance	12%	9%	12%	15%	3%	6% *
Credit provision through savings group	14%	21%	21%	20%	-1%	-8% *
Micro-enterprise training	0%	2%	1%	2%	1%	0%
Training on farming techniques	0%	5%	6%	8%	3%	-2%
Training on irrigation	0%	2%	1%	3%	2%	-1%
Training on livestock management	0%	4%	4%	6%	2%	-2%
Training on sanitation and hygiene	4%	11%	13%	11%	-2%	-9% **
Training on building water and sanitation/ infrastructure	1%	4%	6%	8%	2%	-2%
Infrastructure grants for the community	2%	8%	5%	7%	2%	-3%
Establishing of VDCs	2%	2%	4%	4%	0%	0%
Other	65%	46%	39%	35%	-4%	16% ***
n	426	226	2,515	1,850		
	_					

Significance key: * p<0.001, ** p<0.01, * p<0.05

COMMUNITY STRENGTHENING: VDCS AND SUBCOMMITTEES

A key tenet of Shae Thot's theory of change is that building the capacity of communities to determine their own development path will bolster the sustainability of their long-term development. At the center of Shae Thot's focus on community governance and institutional strengthening were the VDCs. Shae Thot established or supported existing VDCs to be inclusive, both in terms of membership and leadership, engage in participatory decision-making, and promote transparency and accountability in all aspects of community management and development. Depending on the sectoral activities in each community, Shae Thot established sub-committees (like WASH committees or Mothers Groups), that were responsible for implementing sector-specific activities. The VDC acted as a central coordinating body of these sub-

committees and was the cornerstone of the community's civil society. As of October 2017, Shae Thot had jointly formed or revived VDCs through democratic elections in 1,360 villages. 10

Data from village surveys further validate the central role VDCs played in supporting community development activities directly and indirectly related to Shae Thot. According to the village survey, 62% of treatment villages had a VDC in their community at the time of data collection, with mean membership of twelve members. The frequency of VDC meetings varied considerably: in the last year, 37% of villages with VDCs reported that their VDCs met less often than every two months, followed by 30% of villages reporting bimonthly meetings, and 26% reporting monthly meetings of the VDC. Six percent of respondents reported VDC meetings every two weeks or once per week.

When asked about the role and function of the VDC in their village, most village survey respondents described a collaborative body whose operations were driven by and responsive to the needs of their community. The VDCs promoted community development in a multitude of ways, including education support, electricity maintenance, microfinance, water system maintenance and water access, nutrition services, facilitating access to health clinics, and various social welfare initiatives. Although VDCs did not exclusively implement Shae Thot programming, respondents characterized VDC efforts as closely linked to Shae Thot activities and that the collaborative approach engaged stakeholders outside the village, including village tract administrators, township officials, and non-governmental organization (NGO)/donor actors. In some cases, the committee collectively assigned individual VDC members responsibilities/tasks, and these representatives then worked with the village administrator to resolve issues.

Respondents who reported that their VDC activities were related to Shae Thot interventions (36% of villages with VDCs) were asked to characterize the extent to which their VDC's activities have been influenced by Shae Thot (see Figure I). Health programs were most significantly influenced by Shae Thot, with four fifths of treatment villages with VDCs reporting Shae Thot influencing their VDC's activities. Approximately half of village survey respondents said Shae Thot had influenced their VDC's food security activities or water activities, and 47% reported that Shae Thot had influenced their governance activities, while 43% reported Shae Thot's influence on livelihoods activities of the VDCs.

-

¹⁰ Pact, Inc. "Shae Thot Year 6, Q4 Report, October 1, 2016 – September 30, 2017." October 31, 2017

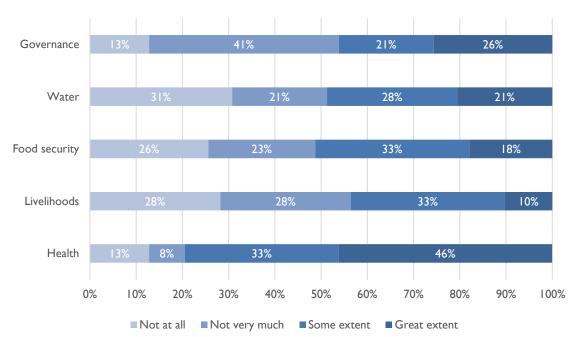


Figure 1: Shae Thot influence on VDC programs, reported by village survey respondents (n=39)

The village survey also asked respondents if their VDC had led other initiatives that are unrelated to Shae Thot—41% of respondents reported that their VDC had done so. Other initiatives included building schools and libraries, electrification projects, village cleaning, road construction and maintenance, funeral assistance, and social welfare groups.

EFFICACY OF COMMUNITY GROUPS

Data from the household survey shows that participation in community-based groups remained relatively unchanged between midline and endline among household survey respondents in treatment villages (Table 7). At endline, 15% of respondents participated in a community group and 4% served on a VDC. From midline to endline, participation in various groups remained virtually the same, with the exception of a small drop in participation in women's savings groups. However, women's savings groups remained the most popular community-based group: with 7% of respondents participating at endline, slight down from 9% at midline.

Table 7: Participation in VDCs and community groups among household survey respondents in Shae Thot villages, midline/endline

Type of community-based group	Midline	Endline	% change
Women's savings group	9%	7%	-3%
Income generation group	5%	5%	0%
Village development committee	5%	4%	-1%
Village health development fund	4%	4%	0%
Agricultural extension network	1%	1%	0%
Mother's learning group	1%	1%	1%
Village farmers group	1%	0%	0%
Livestock extension network	1%	1%	0%
n	3,460	3,459	

At endline, 75% of household survey respondents living in treatment villages believed community-based groups delivered valuable services, a decline from 88% at midline. The full distribution of responses to this question at midline and at endline are presented in Table 8 for both treatment and comparison sites (note that this question was not asked at baseline).

Table 8: Most valuable contributions of community-based groups to the community, by wave and treatment

	Comparison		•	Treatmen	t	DID
Contribution	Midline	Endline	Midline	Endline	Change	Midline- Endline
Income or livelihoods have improved	46%	41%	58%	48%	-10%	-4%
Health and hygiene has improved	28%	24%	37%	38%	0%	4%
Provide the opportunity to build skills and knowledge	18%	15%	21%	23%	2%	5% **
Delivering services that are not provided by the government	22%	10%	23%	12%	-11%	1%
Helping to implement specific projects to meet community needs	12%	8%	15%	16%	0%	4% *
Helping community members work together	13%	18%	14%	22%	8%	4%
Community water infrastructure improved	10%	8%	17%	17%	0%	2%
We communicate/share more with other communities	2%	5%	4%	7%	2%	0%
Representing the voice of people in the community	2%	4%	2%	6%	3%	1%
Other	0%	29%	0%	23%	23%	-6% ***
None of the above	5%	0%	3%	0%	-3%	2% ***
n	1,027	1,220	3,181	3,459		

Significance key: * p < 0.001, ** p < 0.01, * p < 0.05

19

¹¹ Baseline data were unavailable.

When asked to name the most valuable contributions that these groups made to their community, the most common answer was "improvement in income or livelihoods", with 48% of endline respondents and 53% of midline respondents in treatment villages citing this contribution. This was also the most common answer in comparison areas (39% at midline and 41% at endline). Respondents also believed these groups' most valuable contributions were related to health, agriculture, WASH, and skill-building. Households in both treatment and comparison villages valued that community-based groups "help community members work together" (22% and 18% respectively, at endline).

Qualitative interviews and FGDs echoed these outcomes and underscored the long-term relational and institutional outcomes, including the following:

- Strengthened unity and trust among community members and Shae Thot IPs
- Increased capacity in identifying community needs and solution-seeking behavior
- Improved leadership and management of funds (large VDFs in some areas)
- Increased confidence in voicing opinions, concerns and needs in the community and to local government officials
- Increased motivation and participation of community members in events including awareness raising and trainings provided by the IPs
- Faster development in villages with pilot VDCs in terms of reporting, record keeping, transparency, advocacy, and networking

Many qualitative respondents, in particular in Kayah, also highlighted capacity building and awareness raising as crucial Shae Thot initiatives. These components were characterized as essential to the integrated approach and sustainability (discussed in greater detail under Evaluation Questions 2 and 3), given the low education and skill levels of this population, limited exposure to civil society organizations (CSOs), and traditional beliefs and practices. Knowledge generation activities were present across all sectors, from health education efforts to training in agricultural techniques. They also perceived the VDCs and VDFs as successful ingredients of an integrated approach, and as important mechanisms for knowledge sharing and mobilizing and organizing communities for village development efforts. Some key informants believed that governance structures such as the VDCs should have been the starting point of an integrated approach since they allowed for synergies in outcomes through more coherent and consistent interactions and information sharing among different sub-committees under one umbrella governance structure.

To measure how community organizational capacity changed over time, Shae Thot conducted assessments of 133 VDCs in 12 townships, which were part of a pilot for VDC strengthening. These VDCs conducted a participatory self-assessment of their performance in eight domains on the Community Organization Performance Index (COPI), which was adapted from Pact's validated Organization Performance Index tool.¹² The COPI measured VDC performance in service delivery, efficiency, relevance, and resource mobilization. Endline COPI data suggest that pilot VDCs' performance in all eight subdomains improved, with the most significant growth observed in management of provisions, equitable distribution, representation, and sustainable community-based resources (see Figure 2), demonstrating that the work

 $^{^{\}rm 12}$ Pact, Inc. "Shae Thot Baseline Report." April 2, 2013.

Shae Thot had been doing with VDCs has improved their capacity to manage community development. This means that the average pilot VDC I) engaged the community in decision-making about the equitable allocation of resources throughout the community, 2) consistently considered the needs of various social groups within the community, 3) involved all groups in participatory planning and decision-making, and 4) identified the community's human and natural resources and was occasionally able to leverage them. ¹³

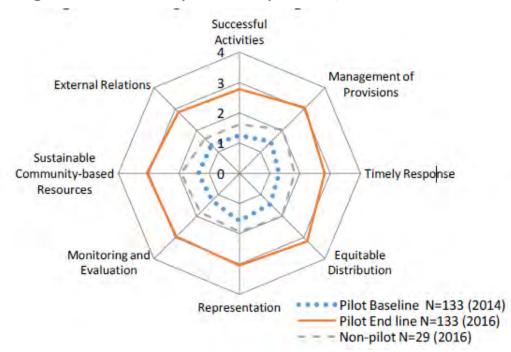


Figure 2: Performance of pilot and non-pilot VDCs, baseline to endline 14

Source: Pact, Inc. "Shae Thot Year 5, Annual Report: October 1, 2015 - September 30, 2016." October 31, 2016.

VILLAGE DEVELOPMENT FUNDS

Village development funds, or VDFs, are community-owned and managed financial institutions which provided financial resources for VDC and sub-committee activities. VDFs were originally designed to financially support health programming and were previously called Village Health and Development Funds. However, as the project and community needs evolved, the focus of the VDFs broadened and communities began using the shared funds to improve the lives of the villagers in myriad other ways. In addition to supporting community health needs, the VDF funds have also been used to support education, small scale aquaculture, private housing, community infrastructure, social welfare initiatives, and electricity. Table 9 shows how VDF funds have historically been spent over time. The shift from a primary focus on health to a holistic focus on community development exemplifies how Shae Thot activities adapted to community needs, and how communities were empowered to make decisions for themselves, manage their own funds, and sustainably support their own development needs.

¹³ Pact, Inc. "Shae Thot Year 5, Annual Report: October 1, 2015 – September 30, 2016." October 31, 2016.

¹⁴ The non-pilot VDC scores are only available from 2016 and thus do not show trends over time.

¹⁵ Pact, Inc. "Shae Thot Year 6, Q4 Report, October 1, 2016 – September 30, 2017." October 31, 2017

Table 9: Distribution of VDF grants by use over time

Use of VDF Grants	2012	2015	2016
Social welfare	23%	8%	10%
Water supply	16%	5%	5%
Religious affairs	12%	11%	9%
School renovation	10%	8%	7%
Other	10%	14%	13%
Education	9%	8%	8%
Electricity	8%	19%	16%
HIV	5%	0%	N/A
Road construction	4%	6%	6%
ТВ	3%	2%	1%
Health Emergency	0%	4%	4%
MCH	0%	5%	7%
Nutrition	0%	10%	13%

By September 2017, Shae Thot had supported the creation of VDFs in 866 communities across eight townships. ¹⁶ Village survey data shows that 51% of the sampled treatment villages had a VDF in their community. When asked how important VDFs were to providing resources for community-based activities, 89% of respondents in treatment villages with VDFs (n=87) characterized VDFs as being very important. Village survey respondents explained that VDFs were important because they support the poor, buy goods that benefit the entire village using community funds, and provide emergency support to individuals or community institutions, including emergency health services, such as ambulance transport. VDFs also acted as a lending institution and support health, education, and infrastructure initiatives, such as those detailed in Table 9.

Since they were first established in October 2012, the total value of all Shae Thot VDFs has grown from \$229,765 (raised through community contributions and matching Shae Thot grants of up to \$200 per fund), to over \$1 million as of September 2017, an increase of nearly 350%. These increases in value are a result of ongoing community contributions to their VDFs and to the interest community members pay on loans they take from the VDF (see Table 10). Qualitative data suggest that VDF buy-in varied across communities, and that higher rates of participation were predicated on awareness raising of VDF processes and benefits. One FGD respondent explained his opinion of why people did not participate: "It is because of lack of knowledge. They didn't attend the meetings. So, when we went for collecting money, they didn't participate as they don't know the process of this activity." (Sagaing, Yin Mar Bin, Zee Taw/Zee Taw (South) – Female). However, a key informant at the township level explained that witnessing the benefits of VDF loans incentivized others to participate, saying: "it was very difficult for me to organize and for people

¹⁶ Ibid.

to even attend the meeting since they we didn't provide anything for them. But after seeing development in the community they have become motivated and attended the meetings." (Sagaing, Yinmabin – Male)

Participation in VDFs also relied on trust in the transparent management of the funds. An FGD participant active in VDC and VDF management explained:

"If we look into why things were slow in the past, it was that the leaders collected the funds and used them for themselves. And the people lost trust in them. Now in the modern days, we do not handle the cash and we have accountants and so groups formed. If we were to do that ourselves, people would not be involved and will not trust us." (Magway, Seik Phyu, A Shay Kan Twin/Sin Lan Chaung – Male)

2012 **VDF** funding sources 2015 2016 2017 Membership Contributions \$51,873 \$250,284 \$328,038 \$270,676 Retained Interest on Loans \$185,000 \$527,108 \$687,351 \$698,653 Interest on Savings **Donations** \$25,000 \$162,174 \$187,179 \$205,402 **Grants Disbursed** \$25,000 \$108,858 \$142,075 \$142,319 **Operating Expenses**

Table 10: Sources of funds for VDFs since Shae Thot inception¹⁷

Qualitative data emphasized that the community unity and collaboration required to successfully run VDCs and VDFs were crucial to advance community development. Furthermore, increased transparency and accountability through capacity building and the democratic processes for selecting VDC and VDF leaders and members were key to building trust and relationships and promoting improved outcomes. Some respondents explained:

\$229,765

Total

"For instance, we have now several funds, in addition to the Shae Thot fund, which we have to manage well. Without training it is difficult for us to manage and we don't have trust of the other village members to keep it growing." (Magway, Seikphyu, Ah Shey Kan Twin/Sin Lan Chaung – Male)

\$808,381

\$1,036,527

\$1,032,413

"Many people in our village have now good trust in and good cooperation with our groups including the VDCs. [This is] because our funds keeping growing. Without their trust or something, how can we grow our funds? There are a lot of funds, not necessarily all related to Shae Thot but related to Shae Thot's ideas and technology transfer." (Magway, Seikphyu, Ah Shey Kan Twin/Sin Lan Chaung – Female).

The emphasis on local ownership and community-driven development laid the foundation for the sector-specific activities (MCH, WASH, and livelihoods), the results of which are discussed in the following sections. The sections that follow discuss the results of the key indicators from quantitative survey data, analyzed alongside qualitative data, organized by sector.

23

¹⁷ Quarter 4 values are presented for each year. Values for 2012 are approximate, since estimated from a graph.

MATERNAL AND CHILD HEALTH

Shae Thot's efforts to improve MCH outcomes were designed to establish a community-managed safety net for women and children. Mobile health clinics, implemented by MSI, were one intervention designed to bridge the gap between health needs and the available health services, particularly in remote areas. As of September 2017, 130,250 people had received services from Shae Thot's mobile clinics. ¹⁸ FGD data collected prior to endline showed that while villagers were accessing MCH services before the program, the arrival of the mobile clinics made access to care much easier, saving beneficiaries time and financial resources. Participants also shared that they would prefer to have the mobile clinics come to their villages more frequently. ¹⁹

Shae Thot also trained individuals in each community to serve as "change agents," who were tasked with advocating health-seeking behaviors, supporting home diagnosis and treatment of common childhood illnesses, and facilitating access to quality health care. ²⁰ In addition, community volunteersserved on VDC health sub-committees and their efforts were complemented by village Auxiliary Midwives and Mothers Groups. These volunteers played a central role in filling the gaps of health services, particularly early in the project. MCH volunteers fostered demand for healthcare in remote areas and facilitated relationships between midwives and communities. They also coordinated nutrition and baby weighing days within their communities, which allowed midwives to track growth records. MCH volunteers checked that mothers were receiving ANC care and helped get them access services if necessary, concentrating especially on high risk mothers. ²¹ Shae Thot's MCH approach centralized education, awareness raising, and community outreach, which empowered mothers and caregivers to actively advocate for and safeguard their and their children's health.

Key MCH-related quantitative findings, observed in Shae Thot treatment villages and measured by household surveys, include:

Women's knowledge:

o Five indicators were used to measure knowledge of warning signs during pregnancy, delivery, the postnatal period, and the neonatal period, rose drastically from baseline to endline, with the proportion of knowledgeable women at least doubling for every indicator. Knowledge levels remained lower in the comparison group, although similar gains were observed over the same time period, and DID estimates were close to zero and not significant.

• Pregnancy and delivery:

- The proportion of pregnancies receiving proper prenatal care, defined as at least four ANC visits, doubled from baseline to endline: from 24% to 48%. Comparison group gains were slightly lower, with a DID estimate of 4% (not statistically significant).
- Deliveries attended by skilled birth attendants rose by almost 50%: from 57% at baseline to 85% at endline. Gains were larger than in comparison group, given lower baseline values in treatment group: the DID estimator was 6%, although not statistically significant.

¹⁸ Pact, Inc. "Shae Thot Year 6, Q4 Report, October 1, 2016 - September 30, 2017." October 31, 2017

¹⁹ TNS. "Midterm Program Evaluation of Shae Thot - The Way Forward." May 29, 2015.

²⁰ Pact, Inc. "Shae Thot Year 6, Q4 Report, October I, 2016 - September 30, 2017." October 31, 2017

²¹ These insights were shared by an implementing partner reviewer of this report but not explored in greater detail by the evaluation.

 Use of clean delivery kits rose by 60%, with the proportion of deliveries using the kits increasing from 48% at baseline to 76% at endline, higher than the 65% in the comparison group. Gains in comparison group were lower: the DID estimator was 6%, although not statistically significant.

Child nutrition:

- The quality of children's nutrition increased steadily over time, with the average number of food groups consumed by children under five increasing 27%: from a mean of 2.4 food groups at baseline to 3.0 at endline. Although the endline value was the same for comparison areas, the baseline value was higher in those areas as well, so the change in treatment areas was higher: the DID estimate is 8%, but not statistically significant.
- Self-reported exclusive breastfeeding for children under six months increased by almost one-third, from 53% at baseline to 81% at endline. Gains in comparison group were even greater, with the DID estimate of -5%, although not statistically significant.

• Child health:

- O Proportion of newborns receiving neonatal checks within one week of birth rose by nearly 20 percentage points: from 63% at baseline to 81% at endline. Although this proportion was even higher for the comparison group at endline (88%), but overall gains were lower since baseline value was much higher: the DID estimator is 6%, although not statistically significant.
- o Treatment for diarrhea increased slightly but remained extremely low: children with diarrhea treated with both oral rehydration solution (ORS) and Zinc rose from 2% at baseline to 3% at endline, ²² but the DID estimates were not statistically significant.
- Treatment for acute respiratory infections (ARI) modestly increased, with proportion of cases that received care from a skilled health provider rising from 44% at baseline to 49%; at the same time, treatment frequency decreased in the comparison group, from 57% to 52% baseline to endline: the DID estimate was 10%, but not statistically significant.

Qualitative interviews and focus groups confirmed the following outcomes:

- Improved knowledge of MCH and nutrition
- Access to and utilization of mobile clinic services in hard-to-reach areas
- Reduced maternal and child mortality
- Improved acceptance of contraceptives among both women and men
- Increased participation in immunization events due to greater awareness

WOMEN'S KNOWLEDGE AND MATERNAL HEALTH

Women's and children's health depends on women's health-related knowledge, in areas like pregnancy, delivery, post-natal newborn care, and methods of contraception that can enable effective family planning. The household survey tested women's knowledge in these areas, and used that data to calculate five separate indicators, to estimate the proportion of women able to name:

- 1) At least 3 methods of modern contraception
- 2) At least 3 pregnancy danger signs

²² This estimate should be interpreted with caution due to the very small number of observations in the data.

- 3) At least 3 delivery danger signs
- 4) At least 3 postnatal danger signs
- 5) At least 3 neonatal danger signs.

Table II shows these results by wave and village status. Overall, there were impressive gains in all areas of knowledge, with the proportion of knowledgeable women in each category at least doubling from baseline to endline in Shae Thot villages. The largest percentage point gain was for women able to name three methods of modern contraception, with over half of the women at endline in the knowledgeable group, compared to approximately a quarter at baseline. However, some FGD respondents expressed a lack of access to family planning services and products, due to depleted supplies or product expiration, which created a barrier to implementing newly gained knowledge.

The largest percentage gain in knowledge indicators was observed in the proportion of women who were able to name at last three postnatal danger signs: 15% of women at endline could do so, compared to only 3% at midline, a five-fold increase. For each of the five women's knowledge indicators the fraction of knowledgeable women was higher in Shae Thot treatment villages at endline than in comparison villages, although it is important to note that the baseline levels in treatment villages were also higher, so the DID estimate was close to zero in each case.

A healthy pregnancy is the foundation for a child's postnatal health and later in life. While one important factor in ensuring healthier pregnancies is women's knowledge of signs of both a healthy pregnancy and child, it is also vital for maternal and fetal health that women receive effective healthcare during their pregnancy. Our household survey measured women's health care utilization during pregnancy and one important indicator was which proportion of pregnant women received at least four ANC visits during the course of their pregnancy. As part of the Shae Thot intervention, community volunteers tracked pregnant women and encouraged them to access recommended minimum care, contributing to an impressive increase in this indicator (see Table 11). From baseline to endline, the proportion of women reporting four ANC visits during their last pregnancy in Shae Thot intervention villages doubled, from 24% to 48%. A slightly smaller increase in this proportion was observed in comparison areas, and the DID estimate is 4% and statistically significant. Despite the impressive gains, the endline values remained lower than the 2015-2016 national value, when 59% of Burmese women were found to receive four ANC visits.²⁴

-

²³ According to a reviewer of this report, some gaps in the supply of drug commodities resulted from international procurement delays.

²⁴ Ministry of Health and Sports (MoHS) and ICF. 2017. *Myanmar Demographic and Health Survey 2015-16*. Nay Pyi Taw, Myanmar, and Rockville, Maryland USA: Ministry of Health and Sports and ICF.

Table II: Women's knowledge and maternal health indicators, by wave and treatment

		Compariso	n		Treat	ment		DID
	Baseline	Midline	Endline	Baseline	Midline	Endline	Change: EL-BL	Baseline Endline
Women's knowledge								
% of women able to name 3 methods of modern contraception	21%	37%	48%	26%	43%	52%	26%	-1%
% of women able to name 3 pregnancy danger signs	6%	21%	25%	9%	28%	28%	18%	-1%
% of women able to name 3 delivery danger signs	4%	14%	19%	7%	20%	21%	13%	-1%*
% of women able to name 3 postnatal danger signs	2%	9%	12%	3%	16%	15%	12%	2% *
% of women able to name 3 neonatal danger signs	6%	26%	28%	13%	32%	34%	21%	-1%
n	1,220	994	934	2,548	2,934	2,658		
Pregnancy and delivery								
% of pregnancies with 4 ANC visits	26%	46%	46%	24%	34%	48%	24%	4% *
% of deliveries with skilled birth attendants	65%	74%	87%	57%	73%	85%	28%	6%
% of deliveries using clean delivery kits	43%	71%	65%	48%	81%	76%	28%	6%
n	125	91	65	318	293	230		

Significance key: * p<0.001, ** p<0.01, * p<0.05

CHILDBIRTH AND POST-NATAL CARE

The participation of a skilled birth attendant at delivery and clean delivery kits increase the chance that both mother and child will survive labor and delivery. In 2014, the leading cause of maternal death was postpartum hemorrhage, which, is less likely to be fatal when in the presence of a skilled professional. ²⁵ Furthermore, a quarter of the neonatal deaths in Burma in 2015 were caused by birth complications which also are more likely to be prevented or addressed when giving birth with a skilled attendant. ²⁶ The household survey asked mothers about their birth experiences, and this data was used to calculate which proportion of deliveries were attended by skilled providers (defined, following the methods used at baseline, to include doctor, nurse, midwife, and Lady Health Visitors). This indicator is presented in Table 11. While fewer deliveries in treatment villages were attended by skilled providers than in comparison

²⁵ Say L, Chou D, Gemmill A, Tuncalpo O, Moller A -B., and others. 2014. "Global Causes of Maternal Death: A WHO Systematic Analysis." The Lancet Global Health 2 (6): e323–33.

²⁶ World Health Organization, 2016. WHO-MCEE estimates for child causes of death 2000-2015.

villages at baseline (57% versus 65%), by endline, 85% of deliveries in Shae Thot villages were attended by skilled providers, with a DID estimate of 6% (not statistically significant). Despite these notable gains, some qualitative respondents reported insufficient numbers of midwives or other skilled birth attendants, which was considered an important barrier to improving sustainable MCH outcomes. According to the Deputy Director of Maternal and Child Health, midwives were responsible for as many as 10 villages. Qualitative data also revealed that traditional beliefs created barriers to using midwives/skilled birth attendants, and the expense of traveling to a hospital had prohibited them from going there in the past. A township officer explained:

"They used some traditional way of giving birth such as with the assistance of non-educated village midwives; we are pushing hard not to do that; but they don't listen. ... Many don't seek professional medical advice, which puts them at risk. Sometimes we are very frustrated with this situation, because women patients come here when time is running out for them. ... Many women patients are not just complying with our professional guidance but also, they're very poor. If we refer them to Magway hospital, they cry, and ask us not to refer them there to Magway because they couldn't afford to go there." (Magway, Magway – Female)

Shae Thot community volunteers distributed clean delivery kits and advocated for their use, and the household survey measured the proportion of home deliveries using these kits. At endline, 76% of home deliveries used clean delivery kits in Shae Thot areas, up from 48% at baseline (Table 11). While this represents a slight decrease from midline (at which time 81% of home deliveries utilized clean delivery kits), this is in line with the phase out of project activities in intervention areas. The gains in comparison sites were lower, with 65% of home deliveries using a clean delivery kit, for a DID estimate of 6% (not statistically significant).

CHILD NUTRITION AND CHILD HEALTH

Neonatal care improved in project areas, with 81% of newborns in Shae Thot villages surveyed receiving neonatal checks from a skilled health provider within one week of birth, up from 63% baseline (Table 12). This represented a substantial gain but did not quite catch up with the comparison group: 88% of newborns in comparison areas received neonatal care at endline, up from a higher baseline value of 75%. The DID estimate was 6%, but not statistically significant, suggesting that trends in both areas were similar. Overall, more women and children were receiving appropriate care during pregnancy, delivery, and the postnatal period in project and comparison sites at endline.

To safeguard newborns' health, the World Health Organization (WHO) recommends exclusive breastfeeding (no food or liquids other than breast milk) for the first six months of life as the optimal way of feeding infants. ²⁷ Household survey respondents were asked about breastfeeding practices for children under 6 months of age. As at baseline, exclusive breastfeeding through six months of age was calculated according to standard procedures (e.g., Demographic and Health Surveys) using a 24-hour food diary. Exclusive breastfeeding is defined for children in the age range of 0-5.9 months who did not have any solids or any liquids other than breast milk in the 24 hours prior to the survey. This recent behavior is used to proxy consistent behavior. Unfortunately, a survey coding error rendered these food diary data missing at midline. To create a comparable indicator across all waves, the ET used additional variables available

²⁷ "Exclusive Breastfeeding." WHO, World Health Organization.

across all three data collection phases to provide an alternative measure of the indicator that identifies exclusively breastfed children 0-6 months as those who are a) presently breastfed, b) received nothing but breastmilk in the first three days of life, and c) for whom mothers reported never giving food or liquid other than breastmilk. It should be noted that what is reported for these variables often does not match the 24-hour food diary results and should be considered with skepticism.

At baseline, 53% of mothers in Shae Thot areas reported exclusively breastfeeding their infants, which was already higher than the national average of 51%, 28 with 46% of mothers in comparison areas reported exclusive breastfeeding at baseline (Table 12). This proportion increased drastically in both areas by endline, with 81% of mothers reporting exclusive breastfeeding in intervention villages and 79% in comparison villages, although the gains in the comparison villages were more impressive, for a DID estimate of -5% (not statistically significant).

Table 12: Child nutrition and child health indicators, by wave and treatment

		C	Compariso	n		Trea	tment		DID
		Baseline	Midline	Endline	Baseline	Midline	Endline	% change: EL-BL	Baseline- Endline
Child health									
% of newborns receiving neonatal checks from skilled health provider within I weel after birth	k	75%	82%	88%	63%	76%	81%	19%	6%
	n	142	139	173	365	456	544		
% of children with diarrhea treated with ORS and Zinc		0%	6%	0%	2%	9%	3%	1%	1%
	n	31	18	12	61	74	34		
% of ARI cases that received care from a skilled health provider		57%	48%	52%	44%	41%	49%	5%	10%
	n	7	33	61	43	127	136		
Child nutrition				·					
Average number of food groups consumed by children under 5	l	2.43	2.89	2.99	2.35	2.93	2.99	27%	8%
	n	368	293	394	835	966	1201		
% of children under six months exclusively breastfed	hs	46%	70%	79%	53%	69%	81%	28%	-5%
	n	39	44	39	107	116	149		

To better understand child nutrition including slightly older children, up to the age of five, respondents were asked about the food given to their youngest child (under age five) in the previous 24 hours. This data was used to calculate an indicator of dietary diversity: the average number of food groups consumed,

29

²⁸ Ministry of Health and Sports (MoHS) and ICF. 2017. *Myanmar Demographic and Health Survey 2015-16.* Nay Pyi Taw, Myanmar, and Rockville, Maryland USA: Ministry of Health and Sports and ICF.

calculated by transforming the type of food into seven food groups. Food group consumption was calculated according to WHO/UNICEF infant and young child feeding (IYCF) standards and included up to seven healthy food group categories: a) grains, roots and tubers; b) legumes and nuts; c) dairy products (milk, yogurt, cheese); d) flesh foods (meat, fish, poultry and liver/organ meats); e) eggs; f) vitamin-A rich fruits and vegetables; and g) other fruits and vegetables. Consumption of fatty, salty, or sugary snacks, soups, or beverages did not count toward food groups consumed.²⁹ The minimum acceptable nutritional score is four food groups. Table 12 shows the indicator values by wave and treatment group. At baseline, children under five residing in Shae Thot villages were consuming 2.4 food groups on average, which increased to three food groups by endline. A slightly lower increase was observed in comparison villages, since dietary diversity estimates in those areas were higher at baseline, for a DID estimate of 8% (not statistically significant).

An FGD respondent from a Shae Thot village illustrated how a shift in attitudes brought on by Shae Thot programming had contributed to the positive changes, as mothers have become more knowledgeable about child nutrition and health: "'The mothers now compete each month on how much their child has gained weight. They have come to know the consequences of children's health issues more than before.' (Magway, Yenangyaung, Kan Gyi/Hpan Khar San – Female).

Shae Thot also addressed other aspects of child health, including improving treatment of diarrhea and ARIs (see Table 12). Diarrhea is the second leading cause of death of children under five in Burma, surpassed only by pneumonia (see discussion of ARI below).³⁰ Diarrhea contributes to poor nutrition and is especially risky for young children who can become easily dehydrated and fail to absorb nutrients during diarrhea episodes. A large part of Shae Thot's diarrhea intervention focused on case tracking and treatment, so an increase in awareness and reporting of diarrhea cases is expected, but high diarrhea incidence remains a problem in program villages.³¹ Best practice treatment of diarrhea was defined as treatment with both ORS and zinc, and improved only slightly during the program, peaking at midline, when this intervention was present in the largest number of Shae Thot villages. The proportion of children in Shae Thot villages surveyed who were reported to have had diarrhea in the previous two weeks and were treated with both ORS and zinc rose from 2% at baseline to 9% at midline, but then dropped to almost baseline level again by endline: to only 3%. A similar pattern was observed for comparison villages, with a peak at 6% at midline, but with no households reporting ORS and Zinc treatment at baseline and endline. There was no statistically significant difference observed between the treatment and comparison groups.

Another health problem faced by children in these areas is ARI, which are the leading cause of death in Burmese children one month to five years of age. Approximately 28% of child deaths in 2015 were caused by one type of ARI: pneumonia.³² Prognosis for sick children improves if they receive qualified care, so

²⁹ World Health Organization (2010) *Indicators for assessing infant and young child feeding practices part 3: country profiles.* Geneva, Switzerland.

³⁰ It is estimated that 14.3% of deaths of children aged 1 month to 5 years is caused by diarrhea. (World Health Organization, 2016. WHO-MCEE estimates for child causes of death 2000-2015.)

³¹ TNS. "Midterm Program Evaluation of Shae Thot - The Way Forward." May 29, 2015.

³² World Health Organization, 2016. WHO-MCEE estimates for child causes of death 2000-2015.

the evaluation calculated an indicator for proportion of children with ARI symptoms receiving skilled care (defined as having seen a doctor, nurse, midwife, or Lady Health Visitor).³³ The proportion of ARI cases in treatment villages that were treated by a skilled health provider increased from 44% at baseline to 49% at endline; in contrast, this proportion dropped from 57% at baseline to 52% at endline in comparison areas, for a DID of estimate of 10%, although this difference was not significant.

WATER, SANITATION, AND HYGIENE

Access to personal water, sanitation, and hygiene (WASH) is a critical component to improving public health in less developed areas. Shae Thot improved access to clean water and latrines and promoted community-led hygiene through UN-Habitat's "people's process" and Pact's WASH Promoters. All UN-Habitat WASH activities originated from a Community Action Planning (CAP) process and then were implemented through Water Committees. At the same time, Pact's WASH promoters focused on hygiene education and latrine construction. The program had reached 635,776 people through clean water interventions and 271,519 through latrine construction as of September 2017.³⁴

Key quantitative WASH outcomes include:

- Access to safe water improved
 - Access to clean water for domestic uses increased by over 10 percentage points from baseline to endline: from 75% to 86%.
 - O Access to clean drinking water up from 80% at baseline to 85% at endline.
 - O Changes in safe water access almost identical in comparison areas.
 - Median time spent collecting water decreased from 30 minutes to 0 minutes in rainy season, 45 minutes to 0 minutes in dry season; a larger gain than in comparison areas, for a DID estimate of -15%.
- Sanitation and hygiene behaviors improved dramatically
 - o % of households with sanitary latrines up from 66% at baseline to 72% at endline.
 - % of households without toilets/practicing open defecation down from 14% at baseline to 9% at endline, with an even more impressive drop in comparison areas, for a statistically significant DID estimate of 3%.
 - % of households with handwashing stations with soap up from 73% at baseline to 94% at endline, similar gains as in the comparison areas, with a DID estimate of 2% (not statistically significant).
 - % of households regularly washing hands improved drastically, with greatest gains in handwashing after defecation, up from 66% at baseline to 88% at endline.

Qualitative interviews and focus groups confirmed the following project outcomes:

- Improved access to potable water and capacity building in accessing drinking water from wells
- Improved awareness of hygiene and related health benefits
- Improved access to covered and fly-proof toilets

³³ Differenceremove es from data reported in the baseline and midline reports are due to baseline and midline coding that was not aligned with the stated baseline definition of skilled care.

³⁴ Pact, Inc. "Shae Thot Year 6, Q4 Report, October I, 2016 - September 30, 2017." October 31, 2017

ACCESS TO WATER

The household survey also assessed households' access to improved water sources. A drinking water source was classified as improved according to the WHO/UNICEF Joint Monitoring Programme (JMP) guidelines to include piped drinking water supply on premises; public tap/standpost; tube well/borehole; protected dug well; protected spring; rainwater; and bottled water.³⁵ Table 13 shows the results for indicators related to water, as well as sanitation (discussed below).

Access to clean water for domestic uses increased by over 10 percentage points in the Shae Thot villages from baseline to endline: from 75% to 86%. There was also an improvement in access to clean drinking water, although it was more tempered: from 80% at baseline to 85% at endline. Comparable increases in access to water were observed in comparison areas, with the DID estimate equal to zero for both indicators. These results are slightly better than national data, as approximately 80% of Burmese households reported using an improved source of drinking water in 2016.³⁶

Table 13: Water and sanitation outcome indicators, by wave and treatment

	C	Compariso	n		Treat	ment		DID
	Baseline	Midline	Endline	Baseline	Midline	Endline	Change EL-BL	Baseline- Endline
Water				1				ı
% of households with access to safe water sources (drinking water)	80%	88%	86%	80%	84%	85%	6%	0%
% of households with access to safe water sources (domestic water)	79%	88%	90%	75%	81%	86%	11%	0%
Sanitation								
% of households with handwashing stations with soap	75%	88%	93%	73%	88%	94%	20%	2%
% of households with sanitary latrines	63%	75%	71%	66%	72%	72%	6%	-2%
% of households reporting not having a toilet/open defecation	17%	8%	9%	14%	10%	9%	-5%	3% *
n	1,400	1,220	1,220	3,000	3,460	3,459		

Significance key: * p<0.001, ** p<0.01, * p<0.05

Improved access to water also reduces the time burden of collecting water, and increases time available for other activities, including income-generating pursuits and education, and thus positively contributes to

³⁵ One reason for discrepancies between our results and those presented in Shae Thot baseline and midline reports is that the previous reports did not include rainwater as a protected source. This change was made to endline analysis in accordance with JMP guidelines and resulted in updated data across all data rounds. https://washdata.org/monitoring/drinking-water

³⁶ Progress on Drinking Water, Sanitation, and Hygiene: 2017 Update and SDG Baselines. Geneva: World Health Organization (WHO) and the United Nations Children's Fund (UNICEF), 2017. Licence: CC BY-NC-SA 3.0 IGO.

improving livelihoods. The household survey assessed the average (median) time households spent collecting water in both dry and wet season. These results are presented in Table 14, and show impressive improvement over time. At baseline, the median duration of time spent collecting water in the rainy season was 30 minutes, and in the dry season 45 minutes. This dropped to zero minutes in both seasons at endline as a result of increased access to water sources in the village. A similar trend was observed in comparison sites from baseline to endline, although the average time to collect water was much lower at baseline in comparison areas – 30 minutes at the median. The DID estimate corroborates this, equaling -15 for the dry season, showing that the decrease in the median time to collect water was more pronounced in treatment areas. Qualitative data also support this finding, with several FGD respondents from Shae Thot villages reporting that the opportunity costs of fetching and carrying water to homes and farms have been greatly reduced in the past years, and that people have more time to dedicate to livelihood activities as a result.

Table 14: Median time per day to collect water (minutes), by wave and treatment

		Control			Treat	ment		DID
Season	Baseline	Midline	Endline	Baseline	Midline	Endline	% change EL-BL	Baseline- Endline
Rainy	29	10	0	30	10.3	0	-100%	-1.4 **
Dry	30	10	0	45	15	0	-100%	-15
n	964	1,220	1,182	2,391	3,460	3,354		

Significance key: * p<0.001, ** p<0.01, * p<0.05

SANITATION AND HYGIENE

Improved access to safe water, combined with hygienic sanitation and appropriate water management can have a profound effect on public health, including decreasing the risks of water-borne infectious diseases. Appropriate disposal of human waste is an imperative component of preventing the transmission of disease. Shae Thot sanitation activities focused on the construction of fly-proof latrines. In the UN-Habitat model, trained carpenters initially constructed the superstructures, and the household completed the remainder. In the Pact model, latrines were constructed by community members with support from community volunteers, often with financial support from the VDF. One midline FGD participant discussed that Shae Thot supports building of latrines with materials but requires a contribution of labor by the villagers, stating that the project "just gives the necessary things to build it and then we have to build it ourselves." This was an intentional part of the project design, based on the assumption that requiring community members to participate in latrine construction increases the chances that the community will feel greater ownership and will be more likely to use and maintain the latrines in the longer-term.

Of the households surveyed in Shae Thot villages at endline, 72% of households had access to improved latrines, versus 66% that had improved latrines at baseline (Table 13). There was a similar increase in comparison areas, from 63% to 71%. The increase in latrine availability was accompanied by a decrease in the proportion of surveyed households not having latrines and practicing open defecation, which dropped from 14% at baseline to 9% at endline in Shae Thot villages. Slightly larger gains were observed in comparison villages: from 17% at baseline to 9% at endline, resulting in a positive and statistically significant DID estimate of 3%. One FGD participant at midline estimated that outdoor defecation had decreased by

around 25% in their village and suggested that diarrhea among children decreased as a result stating: "Yes, its rate is decreasing. Fewer children are suffering from diarrhea" (midline FGD respondent in Myingyan).³⁷

Another endline FGD respondent from a Shae Thot village explained one unintended social benefit of the latrines:

'[Now that we have built latrines], we feel like our social status has gone up a little, as we used to go to the fields and woods to go toilet. Now we have proper latrines and have become modernized.'

(Magway, Seikphyu, Koe Taunt/Koe Taunt – Male)

The VDCs has also played an important role in improving sanitation in villages. One example from the midline evaluation is a village that had independently decided to hold three communal cleaning sessions, on its own initiative with the VDC activity, without any guidance or direction from Shae Thot.³⁸

Hygiene education is the final WASH component of the project and included the importance of handwashing as a necessary practice to maintain hygiene. A necessary condition to washing hands is the presence of soap at a handwashing station. The household survey enumerators checked for the presence of soap at the time of each survey, and results for this indicator are shown in Table 15. The proportion of households in Shae Thot villages that had a handwashing station with soap increased dramatically, from 73% at baseline to 94% at endline. Similar gains were observed in comparison villages, and the DID estimate was 2% (not statistically significant).

Table 15 shows the incidence of handwashing, disaggregated by activity after which hands should be washed. All of these are key behaviors for preventing water-borne and fecal-oral transmitted diseases. Large positive gains were observed in the proportion of households reporting usually washing their hands after each activity. The greatest gain was in the proportion of households reporting washing their hands after defecation: 88% of respondents in Shae Thot villages at endline, up from only 66% at baseline. Three times as many respondents reported washing their hands before preparing meals as at baseline – 30% at endline versus 15% at baseline. Other large gains were observed in handwashing after work, which rose 15 percentage points, and after cleaning baby's bottom, an increase of 9 percentage points. Although the incidence of most hand-washing practices increased at similar rates in comparison areas, the rate of handwashing after work in Shae Thot areas improved much more than in comparison areas, with 52% of households reporting washing hands after work at endline in Shae Thot areas, compared to 37% at baseline, for a highly statistically significant DID estimate of 9%.

-

³⁷ TNS. "Midterm Program Evaluation of Shae Thot - The Way Forward." May 29, 2015.

³⁸ Ibid.

Table 15: Handwashing practices reported by HHs, by wave and treatment

		C	ompariso	n		Treat	ment		DID
Activity		Baseline	Midline	Endline	Baseline	Midline	Endline	Change EL-BL	Baseline- Endline
After defecation		67%	89%	90%	66%	85%	88%	22%	-1%
Before preparing meals		14%	20%	30%	15%	20%	30%	14%	-2%
Before feeding a child		10%	13%	16%	10%	14%	16%	6%	0%
Before eating		88%	91%	93%	92%	92%	92%	1%	-4% ***
After eating		86%	88%	90%	88%	89%	91%	3%	0%
After cleaning baby's bottom		7%	13%	17%	8%	15%	17%	9%	-1%
After work		43%	43%	49%	37%	48%	52%	15%	9% ***
After handling animals		10%	20%	16%	9%	21%	18%	10%	3% *
	n	1,400	1,220	1,220	3,000	3,460	3,459		

Significance key: * p<0.001, ** p<0.01, * p<0.05

LIVELIHOODS AND FOOD SECURITY

Shae Thot aimed to address livelihoods, as well as food security in two ways. The first was through agricultural outreach, aiming to increase crop yield for farmers through sustainable and locally appropriate improved inputs, and through home gardening and livestock programs for landless households. The second was by improving access to credit, through WORTH savings groups or PGMF's microfinance service.³⁹ Access to credit is essential for improving households' access to agricultural inputs and labor and enabling households to begin or expand businesses to generate additional income sources. Together, improved agricultural practices and access to credit can help households to improve income and productivity, becoming more resilient.

Key quantitative results in livelihoods indicators in Shae Thot areas include:

- Substantially larger proportion of farmers are using pesticides and most types of fertilizer
 - Pesticide use was up from 74% at baseline to 88% at endline; in comparison group up from 65% to 83%.
 - Organic and natural fertilizer use on crops increased from 25% to 50%; improvement in comparison group more modest, for DID estimated at 5% (not statistically significant).
 - O Chemical fertilizer use on crops up from 15% at baseline to 66% at endline; comparison group almost identical for DID close to zero.
 - Mixed organic and chemical fertilizer use on crops down from 69% at baseline to 46% at endline, but the decrease in use was even more pronounced in comparison areas, for a DID estimate of 3% (not statistically significant).
- Crop yields were up for all commonly grown crops
 - Yields for dry season grew more substantially than those in wet season.

³⁹ TNS. "Midterm Program Evaluation of Shae Thot - The Way Forward." May 29, 2015.

- Yield gains were especially pronounced for chickpeas (106% increase in dry season and 51% in wet season compared to baseline); however even larger gains in chickpea yield were observed for comparison group, although the differences in rates of growth were not statistically significant.
- Food security improved dramatically
 - Food scarcity was substantially lower in each of the calendar months, and the gains in food security were significantly greater in each of the first six months of the year compared to the comparison group.
 - % of households reporting food was scarce in April/May and July/August dropped from 17%-19% at baseline to 2-6% at endline. Food security also improved in comparison villages, but these areas had much lower rates of monthly food insecurity in March-April at baseline.
 - % of households utilizing loans for food purchases remained stable at 61%, but rose from 49% to 57% in comparison areas, for a statistically significant DID estimate of -8%.
- Borrowing practices changed drastically, as households borrowed less from money lenders and borrowed for different purposes
 - Decreased reliance on commercial money lenders from 40% at baseline to 8% at endline, although the change was even greater in the comparison villages, with a statistically significant DID estimate of 5%.
 - More loans were taken from government, micro-credit providers and farmer's associations/cooperatives. The changes in the comparison group were even more pronounced, with a significantly larger growth in credit from microcredit providers and government.
 - O Demand for loans increased most substantially for purchase of agricultural goods, business investment, social affairs, and purchase of animals and medicine for animals. There were significant differences in the growth of loans taken out within the comparison group related to food purchase, health emergencies, and repayment of other loans.
- Income sources changed, and overall incomes rose
 - Agriculture as main source of income dropped from 56% at baseline to 46% by endline.
 - Livestock and poultry breeding increased, with 15% of households reporting it as main source of income compared to 7% at baseline.
 - Fewer households had secondary income sources at endline: 41% from 47% at baseline, a statistically significant difference from the comparison group with a DID estimate of 6%.
 - While incomes rose, gains were tempered by inflation, and similar changes were observed in comparison group.
- Respondents' self-assessed economic well-being rose drastically
 - o 26% reported improved food security at endline, up from 10% at baseline.
 - o 27% reported improved economic wellbeing at endline, up from 16% at baseline.
 - o 39% reported improved employment opportunities at baseline, up from 14% baseline.
 - o Gains were similar in comparison areas and DID estimates were very small or negative, and none were statistically significant.

Qualitative interviews and focus groups confirmed the following outcomes:

• Contribution of microfinance activities, in particular, WORTH, to income generation and women's empowerment

- Improved food security and livelihoods due to seed banks, and technical training in agriculture including demonstration plots
- Improved food security and access to nutritious food through gardening activities (especially for the landless)
- Improved livelihood through livestock activities (especially for the landless and the very poor)

AGRICULTURE

CESVI was the Shae Thot consortium partner responsible for supporting agricultural and livestock efforts. Similar to the health and WASH models within Shae Thot, the agriculture intervention identified community volunteers: key farmers and livestock extension workers, to receive technical training and mentoring. These community volunteers then became advocates within their communities to cascade training and encourage use of locally appropriate, sustainable agriculture practices, including use of fertilizers and organic pesticides.⁴⁰ These volunteers also made decisions about the most appropriate types of inputs based on demonstration plots, in which farmers directly compare the cost and crop yields of different methods. As of June 2017, Shae Thot had trained 63,053 farmers.⁴¹

Table 16: Use of pesticides and fertilizers reported by HHs, by wave and treatment

	С	ompariso	n		Treat	ment		DID
Indicator	Baseline	Midline	Endline	Baseline	Midline	Endline	Change EL-BL	Baseline- Endline
% of farmers using pesticides	65%	75%	83%	74%	87%	88%	15%	-3%
% of farmers using organic and natural fertilizer on crops	31%	74%	51%	25%	68%	50%	25%	5%
% of farmers using chemical fertilizer on crops	14%	60%	65%	15%	61%	66%	51%	-1%
% of farmers using mixed organic and chemical fertilizers on crops	67%	32%	41%	69%	38%	46%	-23%	3%
n	799	639	varies	1,707	1,920	varies		

Significance key: * p<0.001, ** p<0.01, * p<0.05

Household survey data shows impressive improvements in indicators related to most agriculture inputs (Table 16). The use of pesticides and fertilizers, both organic and chemical, has increased since baseline. In Shae Thot villages, half of surveyed farmers now use organic and natural fertilizers (up from a quarter at baseline), a practice that can improve long-term agricultural and environmental sustainability. Sixty-six percent of farmers in Shae Thot villages reported using chemical fertilizer (up from 15% at baseline) – mirroring the proportions in comparison villages almost exactly. Though use of both chemical and organic fertilizers has risen, the practice of mixing the two has dropped: from 69% to 46% in Shae Thot villages. The proportion of farmers who report using pesticides increased to 88% percent in Shae Thot villages by endline, up from 74% at baseline. The difference in difference suggest that the changes in treatment villages

⁴⁰ TNS. "Midterm Program Evaluation of Shae Thot - The Way Forward." May 29, 2015.

⁴¹ Pact, Inc. "Shae Thot Year 6, Q4 Report, October 1, 2016 – September 30, 2017." October 31, 2017

were positive for proportion of farmers using mixed fertilizer and organic/natural fertilizer, when compared to comparison villages, with DID estimates of 3 and 5%, respectively, but not statistically significant.

The increased application of improved inputs has served to help drastically increase crop yields. Table 17 shows the yields for the most commonly grown crops targeted, the greatest by Shae Thot's agriculture interventions, all of which have increased in yield since baseline in Shae Thot villages. The largest gains were observed in chickpea and green gram yields: in the dry season up by 106% and 64% respectively, while rice paddy and groundnuts yield increased by 30% and 36% respectively. In the wet season yield, gains were observed for chickpeas and rice paddies, up by 51% and 37%, respectively. The gains in yield for rice paddies in the dry season were different in treatment areas compared to the non-program villages, with a DID estimate of 14.5, although this difference was not statistically significant. On average, it appeared that the intervention villages experienced more pronounced changes in crop yield when compared to comparison villages in the dry season than in the wet season.

Table 17: Crop yields for commonly grown crops, by wave and treatment

	С	ompariso	1	Tı	reatment		DID
	Baseline	Endline	Dif.	Baseline	Endline	Dif.	EL-BL
Dry Season							
Rice paddy	51.8	52.8	2%	51.8	67.3	30%	14.5
Green gram	8.5	12.3	45%	6.1	10	64%	0.1
Chickpeas	11.5	75.4	556%	8.7	17.9	106%	-54.7
Groundnuts	26.5	37	40%	30.6	41.7	36%	0.6
Sesame	6.2	7.6	23%	5.1	6.3	24%	-0.2
Wet Season							
Rice paddy	35.8	45.9	28%	43.1	59.2	37%	6.0
Green gram	7.9	5.8	-27%	8.4	8.9	6%	2.6
Chickpeas	5.7	18.1	218%	9.1	13.7	51%	-7.8
Groundnuts	19.6	37.6	92%	27.5	30.1	9%	-15.4 ***
Sesame	4.9	5.3	8%	6	6.6	10%	0.2

Significance key: * p<0.001, ** p<0.01, * p<0.05

Qualitative data provided further insights into the challenges faced by farmers in program regions. Some respondents described negative impacts on livelihood income including a lack of access to markets to sell crops (due to absence of transportation and/or inaccessible roads) and price instability. Even if agricultural production grows, if farmers cannot sell their crops at market value prices, they will not be able to realize commensurate gains in income of increased production. One endline respondent explained that since most of the farmers in Shae Thot villages have small landholdings, to sell their products in market they would need to combine the production of the village to overcome the barriers of selling in the market.

Despite these challenges, qualitative respondents reported several noteworthy benefits of Shat Thot programming:

- Improved access to potable water and water for gardening and agriculture;
- improved food security and access to nutritious food (i.e., vegetables) from gardening;
- Improved livelihood through improved crop yields through use of better agricultural techniques and access to new and quality seed.

FOOD SECURITY

The rising crop yields also contribute to reducing food scarcity. Food security continued to improve over time, rising steadily from baseline, to midline, and through to endline. Table 18 presents the food security indicators by wave and treatment. The proportion of respondents reporting that their household food security is "good" or "somewhat good" compared to the previous year increased steadily in both treatment and comparison areas: a quarter of the households at endline, compared to about a tenth at baseline. Respondents were also asked about whether food was scarce in each of the calendar months. Food scarcity was very substantially lower in each of the months in both the treatment and comparison areas, although the rate at which food security was increasing was significantly higher in treatment areas in each of the first six calendar months compared to the comparison areas. The months with the highest rates of food scarcity at baseline were April - May and July - August, with 17 to 19% of households in the intervention areas reporting food scarcity in these months. By endline, food scarcity in April - May dropped to 3% and 2%, respectively, and to 5 to 6% in July and August. Food security also improved in comparison villages, but these areas had much lower rates of monthly food insecurity in March-April. It is important to note that major gains in food security as reported on a monthly basis were observed from midline to endline, as food security had even slightly worsened in July and August at midline in treatment villages, when compared to baseline. This may have been due to short-term weather variations, changes in environmental conditions affecting local agriculture, and/or related to the floods post-2015 and subsequent losses of grains in the Dry Zone. The project interventions around the time of the midline may have been essential in preventing further dips in food security but were insufficient to completely compensate for food shortages due to extreme environmental conditions.⁴²

39

⁴² TNS. "Midterm Program Evaluation of Shae Thot - The Way Forward." May 29, 2015.

Table 18: Food security and scarcity by month, reported by surveyed HHs, by wave and treatment

	Comparison				Treatment					
Indicator	Baseline	Midline	Endline	Baseline	Midline	Endline	Change EL-BL	Baseline- Endline		
% of respondents saying their household food security was good/somewhat good compared to the previous year	8%	24%	25%	10%	24%	26%	16%	-2%		

% of respondents saying food was scarce in each month

January	2	2%	1%	0%	5%	1%	1%	-4%	-2% ***
February	2	2%	1%	1%	7%	2%	1%	-6%	-5% ***
March	5	5%	3%	2%	14%	10%	3%	-11%	-8% ***
April	7	7%	4%	2%	18%	11%	3%	-16%	-11% ***
May	1	0%	5%	2%	19%	6%	2%	-18%	-10% **
June	3	3%	6%	2%	4%	6%	1%	-4%	-3% ***
July	1	8%	16%	7%	18%	21%	5%	-12%	-1%
August	1	8%	15%	6%	17%	18%	6%	-11%	0%
September	8	3%	3%	2%	6%	4%	2%	-5%	1%
October	8	3%	3%	2%	8%	3%	2%	-6%	0%
November	5	5%	1%	1%	6%	2%	1%	-4%	-1%
December	2	2%	1%	0%	4%	1%	1%	-3%	-1%*
	n	1,400	1,220	1,220	3,000	3,460	3,459		

Significance key: * p<0.001, ** p<0.01, * p<0.05

While few households claimed to suffer from hunger, many have continued to use loans as a coping mechanism to buy food at similar rates at the endline as reported in baseline. The role of Shae Thot's access to credit interventions is discussed below.

ACCESS TO CREDIT

Shae Thot provided access to sustainable financial services through three mechanisms: institutional microfinance (PGMF), women's savings groups (WORTH), and VDFs. This section focuses on the joint impacts of PGMF and WORTH, which together covered the majority of project areas. [VDFs are discussed in the community strengthening section above.]

The number of PGMF microfinance clients had grown to over 140,000 spanning eight townships by September 2017.⁴³ The large majority (98%) of microfinance beneficiaries are women, often borrowing for the first time. As of September 2017, 26,919 women had participated in the WORTH savings group program through 1,102 savings groups. They have established funds totaling \$3,813,487.⁴⁴ At endline, 15%

40

⁴³ Pact, Inc. "Shae Thot Year 6, Q4 Report, October 1, 2016 – September 30, 2017." October 31, 2017

⁴⁴ Ibid.

of respondents in the treatment areas said they were aware of the WORTH program, up from 12% at midline; 7% of endline respondents said they were members of a women's savings group, slightly down from 9% at midline.

Household survey respondents were asked about whether they have taken out loans in the last 12 months, and if so, from what sources and for what purposes (Table 19, Table 20). Since baseline, the composition of the borrowing portfolio with respect to loan sources changed drastically (Table 19). While just 3% of households reported taking out a loan through a farmers' association or cooperative at baseline, this number increased to a fifth of households by endline. Roughly a quarter of households in intervention areas reported accessing credit through government or a micro-credit provider at endline (compared to 17% and 11% a baseline, respectively). Similar increases in these proportions were observed in comparison sites. In both program and comparison villages, the percentage of households reporting accessing credit through family and friends or moneylenders decreased substantially. In particular, only 8% of households in Shae Thot villages reported taking a loan from a moneylender at endline, compared to 40% at baseline, a more than five-fold drop. A similar decrease in loans from moneylenders was observed in comparison villages, and the DID estimate suggests the relative change in these communities was slightly larger than in treatment communities, for statistically significant DID of 5%.

Table 19: Proportion of surveyed HHs taking at least one loan from each loan type, by wave and treatment

	C	ompariso	n		Treat	ment		DID
Loan source	Baseline	Midline	Endline	Baseline	Midline	Endline	Change EL-BL	Baseline Endline
Family/friend	40%	24%	15%	42%	30%	19%	-24%	2%
Money lender	43%	7%	7%	40%	5%	8%	-32%	5% *
Government	17%	34%	32%	17%	28%	26%	10%	-6% *
Micro-credit provider	1%	3%	22%	11%	4%	24%	13%	-7% ***
Shop-keeper	7%	1%	0%	7%	1%	1%	-6%	1%
Pre-sale of product to trader	4%	0%	2%	5%	1%	1%	-4%	-1%
Village Savings and Loans Association	2%	8%	8%	3%	10%	11%	7%	1%
Farmers Association/Cooperative	4%	33%	21%	3%	28%	20%	18%	1%
Private company	0%	3%	10%	2%	3%	7%	5%	-4% ***
Private bank	0%	1%	2%	0%	1%	4%	4%	2%
Pact loans	0%	1%	0%	0%	6%	0%	0%	N/A
Women Saving Groups	0%	1%	6%	0%	3%	4%	4%	-2% *
Village Development Fund/ Health Development Fund	0%	1%	2%	0%	2%	3%	3%	1%
All other	1%	2%	0%	0%	1%	0%	0%	0% **
n	802	739	766	1,972	2,259	2,271		

Significance key: * p<0.001, ** p<0.01, * p<0.05

The reasons reported by respondents for taking out the loans changed drastically from baseline to endline. Table 20 shows the proportion of respondents taking out loans and for what purpose. The demand for

loans increased most substantially in both program and comparison households for purchase of agricultural goods, business investment, social affairs, and the purchase of animals and medicine for animals from baseline to endline. Despite Shae Thot's focus on loans for business investment and health emergencies, the highest demand for loans in program areas remained for the purchase of agricultural inputs and food purchases at endline (67% and 61%, respectively). It is important to note that the priorities of the implementers working in the loan space differed, which meant that the borrowing outcomes – as all other outcomes – in treatment villages were differentially affected by the types of implementers present in the particular village. For example, in areas where PGMF was working, there were health and education loans available, in addition to agriculture loans. In WORTH areas, women were encouraged to take loans for business purposes only (including agriculture) but the shorter-term loans with higher selling rates were highlighted as more profitable for the borrower and the group. In most these villages the VDF was also present, which was highlighted as an option for social loans.

As noted in the discussion of food security above, program communities were more food secure at endline. This is reinforced by the fact that at baseline and endline, the same percentage of households reported utilizing loans for food purchases. In comparison sites, however, the percentage of households accessing loans for food purchases increased by 8 percentage points from baseline to endline.

Table 20: Percent of respondents taking loans for various purposes, by wave and treatment

	С	ompariso	n		Treat	tment		DID
Loan Purpose	Baseline	Midline	Endline	Baseline	Midline	Endline	Change EL-BL	Baseline- Endline
Food purchase	49%	46%	57%	61%	51%	61%	0%	-8% *
Purchase of agricultural inputs	30%	46%	69%	33%	47%	67%	34%	-5%
Business investment	15%	22%	58%	11%	20%	53%	42%	-2%
Health emergency	10%	9%	25%	7%	11%	31%	24%	9% ***
School/education fees/costs	6%	9%	23%	4%	8%	23%	18%	2%
Social affairs	4%	9%	25%	3%	9%	32%	29%	7% **
House purchase or construction	2%	1%	8%	2%	2%	8%	6%	-1%
Repayment of loans	1%	3%	11%	2%	2%	22%	21%	10% ***
Purchase of animals/medicine for animals	1%	3%	31%	2%	6%	35%	33%	4%
Purchase of other assets	0%	4%	12%	1%	4%	15%	15%	3%
Purchase of working tools or equipment	1%	4%	7%	0%	3%	10%	9%	3% *
All other	1%	1%	4%	1%	2%	6%	5%	2%
n	802	739	766	1,972	2,259	1,028		

Significance key: * p<0.001, ** p<0.01, * p<0.05

INCOME DISTRIBUTION AND INCOME SOURCES

The household survey gathered detailed information of respondents' income sources, with the results presented in Table 21. While agriculture has remained the main economic activity, the proportion of households naming it as the main source of income declined over time. At baseline, 56% of surveyed

households in Shae Thot villages reported that agriculture was a main source of income; by endline, this proportion had decreased to 46% (Table 21). In the meantime, livestock and poultry breeding had become increasingly more important to livelihoods, with the proportion of households reporting this as one of the main sources of income rising from 7% at baseline to 15% at endline in treatment villages, likely due at least in part to the small livestock management initiatives introduced by Shae Thot. The second most-common source of income was casual labor (agriculture, fishing, forestry, etc.): reported by 45% of households surveyed in treatment villages at baseline and 42% at endline. Similarly, the fraction of treatment households reporting full time employment as a main source of income increased modestly, from 10% at baseline to 11% at endline.

Table 21: Income sources of surveyed HHs, by wave and treatment

	Comparison				DID			
Income source	Baseline	Midline	Endline	Baseline	Midline	Endline	Change EL-BL	Baseline- Endline
Grow agricultural crops	56%	52%	49%	56%	55%	46%	-10%	-3%
Casual labor: agriculture, fishery, forestry	43%	23%	42%	45%	25%	42%	-2%	-2%
Service provider	12%	13%	9%	10%	10%	8%	-2%	1%
Small shop/grocery store	8%	14%	8%	8%	11%	7%	-1%	-1%
Full-time employment	8%	21%	12%	10%	19%	11%	1%	-4% **
Hawker	7%	6%	6%	6%	5%	4%	-2%	-1%
Remittances/Gifts/Migrant labour	7%	1%	10%	8%	3%	9%	1%	-1%
Livestock and poultry breeding	5%	18%	13%	7%	23%	15%	8%	1%
Small scale trading of non- agricultural products	2%	0%	1%	1%	0%	1%	0%	1%*
Small scale trading of agricultural products	2%	0%	1%	1%	0%	1%	0%	1%
Government (pension)/NGO assistance	2%	2%	3%	1%	1%	2%	1%	-1%
Other	2%	2%	3%	2%	2%	3%	1%	0% *
п	1,400	1,220	1,220	3,000	3,460	3,459		

Significance key: * p<0.001, ** p<0.01, * p<0.05

The household survey also asked respondents to identify the approximate range of their monthly household income, with the distribution of responses by wave and treatment presented in Table 22. As the results show, in addition to improved financial wellbeing and livelihoods, surveyed households experienced increased monthly incomes. At baseline, approximately 71% of households in Shae Thot areas earned Ks 100,000 or less. At endline, just a quarter of households earned Ks 100,000 or less. In other words, there are now fewer households in the lowest earning brackets. Since endline, households in both treatment and comparison areas moved into higher earning brackets, with 74% of households earning above Ks 100,001. However, it is important to note that while nominal incomes have increased, these gains were tempered by the decrease in the value of the Burmese Kyat over time, as the Myanmar

Consumer Price Index increased from 160 in 2012, to 224 index points in 2017, suggesting that inflation eroded some of the gains in income. Over the same time period, the exchange rate with the United States dollar (USD) rose from Ks 874 per USD in July 2012 when baseline data was being collected, to Ks 1,365 per USD in November 2017 when endline data was being collected.

Table 22: Income distribution of surveyed HHs, by wave and treatment

			DID					
Indicator	Baseline	Midline	Endline	Baseline	Midline	Endline	Change EL-BL	Baseline -Endline
Monthly household income (% of H	IHs in each ca	ategory)						
Less than Ks 25,000	4%	0%	1%	5%	0%	1%	-4%	-1%
Ks 25,001-50,000	20%	8%	4%	23%	7%	3%	-19%	-3% *
Ks 50,001-75,000	24%	12%	6%	23%	13%	5%	-18%	1%
Ks 75,001-100,000	23%	21%	14%	20%	22%	16%	-5%	4% *
Ks 100,001-150,000	18%	23%	22%	17%	23%	22%	5%	0%
Ks 150,001-200,000	5%	17%	19%	6%	16%	20%	14%	0%
Ks 200,001-250,000	2%	7%	11%	2%	7%	10%	8%	-1%
Ks 250,001-300,000	1%	6%	9%	1%	7%	9%	8%	0%
Over Ks 300,000	1%	5%	13%	2%	5%	13%	11%	-1%
Don't know/no response	3%	0%	1%	2%	0%	1%	-1%	1%
Other sources of income								
% of HHs with secondary income source	47%	45%	46%	47%	51%	41%	-7%	-6% **
% of HHs with tertiary income source	8%	9%	11%	9%	10%	9%	0%	-3% *
	n 1,398	1,220	1,218	2,999	3,460	3,451		

Significance key: * p<0.001, ** p<0.01, * p<0.05

The proportion of households in treatment villages reporting secondary income sources decreased: at endline, 41% of households surveyed in Shae Thot villages reported having a secondary income, compared to 47% at baseline (Table 22); the proportion of households with tertiary income sources remained unchanged at 9%. In comparison villages, while the percentage for households with secondary income remained virtually unchanged (47-46%), the percentage of households with a tertiary income increased slightly, from 8% to 11%. The DID estimates were negative and significant.

ECONOMIC OPPORTUNITIES AND OUTCOMES

An important aspect of any development intervention is how people perceive their own lives changing and their self-assessment of their economic security. The household survey included questions for the respondent to assess whether their general household economic-wellbeing, food security, and job opportunities have increased, decreased or stayed the same compared to the previous year. The results are shown in Table 23. There are palpable improvements in food security, with only 10% of respondents

in treatment villages saying food security had gotten worse compared to last year, down from 16% at baseline; and 26% stating their food security had gotten better, versus 10% believing so at baseline.

Table 23: Perceptions of household livelihoods compared to last year

	C	ompariso	n		DID			
Indicator	Baseline	Midline	Endline	Baseline	Midline	Endline	Change EL-BL	Baseline- Endline
How is your food security compar	ed to last y	ear?						
Better	8%	24%	25%	10%	24%	26%	16%	-2%
Same	78%	61%	68%	74%	60%	64%	-10%	0%
Worse	15%	15%	7%	16%	16%	10%	-6%	2%
How is your household economic	well-being	compared	to last ye	ar?				
Better	15%	31%	27%	16%	30%	27%	12%	0%
Same	57%	54%	53%	55%	54%	49%	-6%	-3%
Worse	28%	15%	20%	29%	16%	23%	-6%	3%
How are your employment oppor	tunities cor	npared to	last year?					
Better	10%	26%	41%	14%	29%	39%	25%	-6% **
Same	67%	56%	45%	63%	56%	44%	-19%	3%
Worse	23%	18%	14%	24%	15%	17%	-6%	3%
n	1,400	284	1,220	3,000	862	3,459		

Significance key: * p<0.001, ** p<0.01, * p<0.05

Similar gains were observed in self-assessed household economic well-being: in treatment areas, 27% of endline respondents reported better well-being than last year, compared to only 16% at baseline; the proportion of households reporting worse well-being dropped from 29% to 23%. The largest gains were observed in perception of employment opportunities: at baseline, only 14% of respondents reported that they felt their employment opportunities were 'good or somewhat good' compared to the previous year; at endline, this percentage increased to 39%, while the proportion of respondents believing their opportunities have gotten worse dropped from 24% to 17%. All of these changes were closely mirrored by the comparison areas, with virtually identical proportions of respondents in each category observed at baseline and endline in both groups, and with none of the DID estimates being significant.

KAYAH

As discussed in the project background section, although Shae Thot implementation began in Yangon and the Dry Zone in 2011, implementation did not begin in Kayah State until 2013. Kayah State had been persistently underdeveloped and relatively cut off from public services and humanitarian aid due to

protracted armed conflict, displacement, economic insecurity, and corruption.⁴⁵ As conflict began to wane in 2011, an opportunity arose for external actors to enter the region and provide services.⁴⁶

The operating environment posed many challenges to implementation to which the program had to adapt. The key challenges were: I) security concerns stemming from low-level conflict/presence of armed groups, as well as landmines, 2) access to remote villages was complicated by poor roads and natural disasters or other catastrophic weather events, 3) language barriers and poor phone and Internet connectivity, and 4) restricted movement in the townships due to required permissions. The expansion of project activities in 2013 sought to geographically include communities impacted by conflict and underdevelopment that were outside of the ethnic-majority Bamar areas.

Despite the difficult operating environment, Pact proposed expanding Shae Thot implementation into Kayah State. This involved understanding the history and evolution of the conflict and related political issues in Kayah and creating village and community profiles to inform adaptation. Adaptation to Kayah meant that the program design reflected the different ethnicities and dialects and local staff expertise in language, conflict, and customs were appropriate. It was important for Shae Thot to adapt to the "topography of violence" and diverse needs of people in Kayah. ⁴⁷ Adjusting programmatic activities to suit community profiles included supplementing village funds based on poverty levels, using local languages in program media, and altering materials based on education and literacy level. ⁴⁸ Pact was the only consortium implementer (aside from local partners) to work in the conflict-affected state and developed a conflict mitigation/peacebuilding element for Kayah. Some Shae Thot staff attended a USAID-organized Do No Harm training, a Mine Safety and Security training, a Gender Awareness training, and a security planning workshop. ⁴⁹

Pact also conducted a conflict mitigation assessment after work in Kayah State began. Based on the results of this assessment, Pact slowed the pace of implementation to make programmatic adjustments, including rearranging staffing assignments, lengthening the program cycle, focusing more on cultural and language challenges and enhancing security protocols. ⁵⁰ The conflict mitigation assessment also suggested placing greater emphasis on local staff and ensuring "full coverage" of townships, to ensure no communities perceived that the program was favoring a given region over another. Shae Thot also launched the Local Partner Initiative to promote civil society in rural areas, targeting small CSOs on the eastern border of Kayah State. Finally, Pact partnered with the Karenni Mobile Health Committee (KnMHC) and the Karenni National People Liberation Front (KNPLF) and other non-government service providers in armed-group controlled areas, which helped facilitate access to hard-to-reach areas.

As a result of the operational challenges, baseline survey data were not collected in Kayah because project implementation had not yet begun. Although implementation was ongoing at midline, survey data were not collected due to conflict sensitivities and language barriers and Kayah was ultimately excluded from endline data collection for the same reasons and the lack of availability of baseline and midline data for

⁴⁹ Pact, Inc. "Shae Thot Fourth Annual Report: October 1, 2014 – September 30, 2015." October 31, 2015.

⁴⁵ United Nations Development Programme. The State of Local Governance: Trends in Myanmar. UNDP Myanmar, 2015.

⁴⁶ Kempel, Susanne. Shae Thot Programme: Local Political Economy Analysis [presentation]. March 17, 2013.

⁴⁷ Richards, Simon. "Aid in contested areas – program approach and adaptation." DevPolicy Blog.

⁴⁸ Ibid

⁵⁰ Pact, Inc. "Shae Thot Quarterly Report: October 1, 2013 - December 31, 2013." January 31, 2014.

comparison. The existing program quantitative data in Kayah were limited, but one source was COPI data, conducted at the "baseline" of Kayah implementation (2013-2014) and "endline" in 2016. In the villages that were measured at both baseline and midline (n=9), there were widespread and substantial increases across the board. The most significant improvements were in monitoring and evaluation, followed by sustainable improvements, representation, provision of services, and timely response (see Figure 3. These improvements indicate that although implementation started later than in other areas, improvements were still realized.

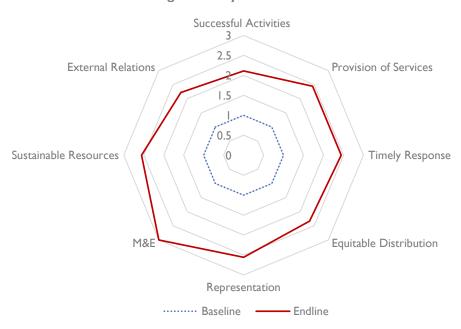


Figure 3: Kayah State COPI Data

EVALUATION QUESTION 2

To what extent has a multi-sectoral and integrated community development approach contributed to achieving Shae Thot's expected outcomes, results and objectives? Are there unintended positive or negative effects of this approach?

BENEFITS OF AN INTEGRATED APPROACH

Shae Thot's multi-sectoral integrated approach was designed to strengthen the impact of its interventions by aligning activities from two or more sectors (e.g., WASH and governance) to the specific development needs and demands of each community. Given the extensive unmet needs in the target communities, Shae Thot's multi-sectoral approach was tailored to be maximally relevant to the most pressing development needs of each community. While project beneficiaries were not conversant on the strategic level of the integrated approach, they shared their perspectives in FGDs about the effects of integration on service delivery and outcomes. Several FGD respondents characterized this strategy favorably, highlighting how interventions in multiple sectors quickened the pace of development and growth. Respondent comments included:

"[The multi-sectoral approach] is like work; if you do more, you will develop more. In business it is also like that, if you invest a lot you will be rich." (Sagaing, Yinmabin, Zee Taw/Zee Taw South – Male)

"So, they implemented in many ways for the village development and provided many services for improving social, health, and business [livelihoods/microfinance]. If we are only to have some of the services, the development will be slower of course." (Magway, Yenangyaung, Kan Gyee/Hpan Khar San – Male)

Key informants generally described Shae Thot's integrated approach as an effective strategy that was responsive to the needs of target communities, with most crediting the complementary nature of interventions in the integrated approach as a key driver of the achievement of Shae Thot outcomes. An implementer explained her perspective of the integrated approach:

"We believe that in practice it is good to have integrated approach. We understand that health cannot be improved without economic conditions being improved. The same is true for other areas. All are interlinked. That means, we have to have uniform understanding of the linkages and build unity among those sectors." (IP Staff, Meikhtila, Mandalay, Female)

Another IP illustrated how activities in different sectors worked together:

"There would have been a difference had MSI been in the communities just by itself since they would only receive the services that would only pertain to MCH. If there was only MSI there would have been limited awareness and access to health care, but for example with CESVI, the landless people were able to receive the garden service and generated income so if MSI was not there, the people could have utilized medical services with the extra income. The same goes for UN-Habitat was not there, then in terms of hygiene it would have not worked as well." (Magway, Magway – Female)

One informant described how CESVI-provided seeds for home gardening were coupled with the construction of a water system from UN-Habitat, which allowed villagers to grow nutritious food and generate income through their sale. Respondents also reported Shae Thot food security activities as crucial to improving crops, but some believed these activities could have been more effective if they were implemented by the same partner who implemented sanitation and hygiene activities. Other respondents observed that certain activities were more difficult to integrate with others (such as livestock) because of the nature of interventions. As an implementer explained, "There is different type of work in all these organizations, so we cannot cooperate all in all the areas. We can cooperate in areas when we have common objectives. For example, Pact provides training in MCH, and MSI provides health knowledge and treatment, and CESVI can provide the services of how to grow nutritious food, and UN Habitat can work on getting pure water. So, these activities can be integrated. But other activities cannot be necessarily integrated, for example, in livestock we cannot work with others in terms of activities." (IP staff, Magway, Magway – Female).

COORDINATION CHALLENGES

Shae Thot's integrated approach required the consortium partners to coordinate their activities closely and work together. However, many key informants reported experiencing challenges doing so, as one respondent explained:

"There should be better coordination among the IPs prior to implementing the project in the communities. This means in terms of the design and planning of the project. Then to form the VDCs first at the village level. The program of beneficiary accountability was formed end of the second year and it should have been implemented from the beginning." (IP Coordinator, Magway, Magway – Male)

Coordination challenges were also spurred by what some described as a lack of an overall, unifying objective:

"We all provide different services and we try to integrate our work. The coordination is difficult and to work together, since there is not a direct relevance for this project to the other, even though they contribute indirectly. It has been a challenge to link and work with other organizations as an integrated approach since we all have different objectives." (IP Staff, Magway, Magway – Male)

Many local partners and volunteers reported difficulty understanding how their individual or organizational objectives were intended to coordinate with others under Shae Thot's overall strategy. In an effort to reduce confusion and coordinate their work, some partners reported holding regular meetings with other project implementers to align their workplans and discuss any issues related to project implementation. One IP explained the benefits of this coordination:

"There is a transparency in working together. It is also more beneficial to the villagers. If there is lack of transparency between IPs, then there can be misunderstandings. So far, there has not been any issues, they have meetings twice a month with the other two IPs and exchange information." – (IP Staff, Magway. Magway – Male)

Coordination challenges were not limited to the consortium partners or other implementing actors—community members also felt the strain in some ways. A key informant explained how miscommunications and delays, such as those within one IP's broader organizational structure (i.e., coordination with their headquarters office), trickled down to the village level and created frustration with the implementers:

"There has been some misunderstanding among the UN-Habitat and the community with respect the implementation of water system for example. There could be delays in receiving money from UN-Habitat head office which impacts project implementation. For example, for the 40 villages there are nine patches for fund proposal and he submitted to the UN-Habitat head office in December, but the approval came in April, and the funds would not come in the sequence requested. The village community then thinks that the people from the UN-Habitat are holding on the money and not giving it to the villagers. So, he tries to get the money a bit earlier from the bank without charging them." (IP Staff, Yangon, Yangon — Male)

The presence of multiple Shae Thot partners in a village could become burdensome when community members were expected to participate/volunteer with multiple organizations. When partners and their activities were poorly coordinated, the time burden for community members could be great. As one key informant explained, there were "too many organizations and too many projects in each community. For example, for the mother's group leader she will be volunteering for Pact and doing the job for Pact, but if MSI asked the same person to support them with their volunteer work, then it would be a burden." (IP coordinator, Yenangyaung, Magway – Male)

The time burden and scheduling of some activities and trainings also resulted in lower participation rates when other commitments were not considered. For example, some respondents noted that Shae Thot partners did not inform the community with sufficient notice for trainings or events so that they could attend. Others also mentioned that trainings were sometimes scheduled during the harvest period, which hindered their participation, despite their interest. As one person stated: "It would be great if we are organized. We will develop faster. Not everyone is participating in Shae Thot because they have their own work to do also" (Sagaing, Yinmabin, Myo Gyi/Myo Gyi – Male). A key informant suggested "all in one" trainings to minimize this but acknowledged that it "weakens the quality of the training... and if you integrate more, that would require [participants] to absorb more. That's hard for them. They are mostly non-educated, so it takes time. That's why time constraints matter here." (Township officer, Meikhtila, Mandalay – Female)

Some respondents believed that an absence of unity among community members was the root cause for non-participation in Shae Thot activities, and as such, a barrier to impact. Moreover, non-participation in some cases was also viewed as a consequence of a lack of trust of trainers or other individuals responsible for knowledge generation. In some instances, community members refused training from key farmers because they did not consider the training farmers to have more expertise than themselves.

Weak leadership in the VDCs was also viewed as a cause of disunity (in the Dry Zone) and non-participation as it diminished trust and deterred motivation In one instance, disunity stemmed from divisions within VDCs following political elections, which affected the VDCs' ability to perform its function. One respondent explained: "The problem in VDCs is that after the national election the committee got divided into two political groups (some red and some green) and so they don't come together. The whole village got divided as well. It took one and half month to bring the committee back together." (Sagaing, Yinmabin – Male)

VDCS AND VDFS AS CORNERSTONE OF INTEGRATED APPROACH

"The VDCs came first, and then integration came."

(IP Coordinator, Magway, Magway - Male)

While participation in community development could be burdensome if poorly coordinated, many respondents, both key informants and FGD participants, emphasized the role of the VDCs as an integral mechanism to coordinate participation in program activities across sectors. Both project beneficiaries and implementers highlighted the important role the VDCs played:

"For every component, we worked through some level of the village committee: WASH would work through the farmer committee, agriculture would work with the farmer committee, and also through the VDCs as one potential entry path. Even for maternal and child health there was a health committee and a mother's group. The pregnant women formed a group, and so on. ... In those villages with integration, the VDC is the coordinator of the committees. It is not that the others are reporting to the VDC, but they are the center point." (IP Staff, Yangon, Yangon – Female)

"We understand how important those groups [the VDCs and their sub-committees] are. Without them, it is really hard for us to survive, because we don't know who will lead to address our needs. Those groups are like a tailor-made mechanism because they collect our voices and concerns and then find out our solutions together to address our cases." (FGD respondent, Mandalay, Meikhtila, Shan Ma Nge/Chaung Gwa – Male)

Respondents reported that VDCs and VDFs created links between the sectoral intervention, acting as the cornerstone for community development by facilitating collaborative initiatives and motivating participation in an inclusive manner. One FGD respondent said:

"[With the presence of VDCs] we are more organized amongst ourselves. Before we don't even notice each other. Now with VDC we have meetings and discussions." (Magway, SeikPhyu, Ah Shey Kan Twin/Sin Lan Chaung – Male)

Some FGD respondents underscored the coordination challenges among consortium partners and credited the VDCs (some of which existed before the program began) with facilitating the coordination of the consortium partners, as illustrated by the following quote:

"[if the VDC does not exist] it will be difficult to meet as Pact or CESVI or Mari Stopes are doing their work separately. Although they met at village meetings... their programs are separate. VDC is the main string that is keeping all the things together." (Magway, Sinbaungwe, Thone Se Chauk/Kyee Myin – Female)

Community members indicated that knowledge generation and awareness-raising were essential to encourage community members to voice their concerns about their development needs. Leadership and management skills trainings in governance structures like the VDCs were also important mechanisms for empowerment and building local ownership of Shae Thot interventions. One key informant noted that Shae Thot-supported VDCs more successfully mobilized and engaged community members in village development initiatives than those established by other projects (like a World Bank Community Driven Development project) because of these leadership and management trainings. The number of the sub-

committees within VDCs (and by extension, the breadth of activities the VDC was able to coordinate) relied on the extent to which VDC members were able to collaborate and adhere to the integrated approach. However, one key informant warned that having activities in multiple sectors does not automatically mean they were more successful: "The success of a VDC depends on the number of sectors that the VDC is involved with. It may be easier to run a VDC that has only health people, but this does not mean that it is more successful." (Yangon, Yangon – Male).

Most Kayah respondents viewed the relatively short duration of implementation in their area as a hindrance to the overall effectiveness of the integrated approach and the VDCs. One respondent said, "We're still learning how this integrated approach works; this is still work in progress. ... We didn't do anything like committee setting before. So, we're now relying on Pact's support." (Kayah, Phay Khone town – Male). Another respondent described VDCs as "a good start for the community to decide for its interests and well-being, so that the community could stand on its own" (Kayah, Loikaw – Male), but that their full impact had not yet been realized. Respondents in Kayah attributed this to an absence of unity and relatively weak participation and engagement levels, stemming from decades of conflict.

An IP noted that the VDC model requires social cohesion and homogeneity to work most effectively and sustainably because they were not designed as conflict resolution mechanisms. This posed greater challenges in an ethnically diverse region such as Kayah:

"[VDCs] must be more or less homogeneous in terms of ethnicity. If there is no will or no co-existent mechanism for conflict resolution, then it would be difficult to use the VDC. It can solve small issues, but it is not there to solve bigger issues with authorities. Social cohesion and homogeneity of communities are important factors for this model of VDC. I am not saying that all the communities are 100% from the same ethnic group, but there is an understanding." (IP staff, Yangon – Male)

The conflict sensitivities in Kayah State also posed a unique set of challenges in organizing and engaging community members in the VDCs, as an implementer explained:

"[The VDC model] works in the Dry Zone, but to use in the conflict zone, it would have to change. In conflict areas, no one wants to be the leader, because they would get pressure from the ethnic groups or the government. When I talked to the armed rebel groups, they did not want anyone to become a qualified leader because they wanted to suppress everyone in the community. Also, the women's empowerment would be difficult in these areas because traditionally in those areas is male dominated in the Shan tradition, the men would stay home and be on drugs and women would go out and work, i.e. agricultural work." (IP staff, Sagaing, Yinmabin – Male)

While views of the VDCs and VDFs were generally positive, some respondents critiqued the efficacy of these governance structures. One person explained that he did not believe that the VDCs and VDFs and the subcommittees (like farmers groups, mothers group, etc.) were doing enough to be effective because their knowledge was still limited. Some individuals reported that their fellow community members did not share a "spirit of volunteerism" and were unwilling to contribute to community development initiatives without compensation. However, the general consensus was that Shae Thot's integrated approach could not have been successful without the presence of some form of governance and funding and accountability structure. In some villages that had a VDC but no formal VDF (such as villages where CESVI was working alone or where VDFs ceased operating in Pact-led villages), VDC members established their own

fundraising and record keeping systems. Effective leadership and management of funds, either VDFs or other types, was crucial to building community trust in the institutions and encouraging participation.

Although VDCs and VDFs were generally considered complementary, mutually reinforcing mechanisms, not all villages had both. As mentioned above, some communities had existing governance and funding structures (similar to VDCs/VDFs) before Shae Thot implementation began. Although the village elders responding to the village survey reported having a Shae Thot VDC in seven of eleven villages in which FGDs were conducted at endline, the FGD respondents in two of these villages said that they did not have a proper VDC, but instead "the chairman is leading and they [volunteers] are coming when they are called" (Magway, Seikphyu, Koe Taunt/Koe Taunt – Female). Similarly, in two of eleven villages where FGDs were conducted, elders responding to the village surveys reported that their village did not have VDFs (at least they did not characterize them as such). However, FGD respondents in the same villages indicated that they had some funding mechanisms that supported community activities and initiatives, although these were not formally recognized as VDFs. One respondent in a village without a formal VDF explained:

"We would like to say about maternal and child health and latrines. We have a fund from collecting 500 kyats from every house. We started with I lakhs and 60,000 kyats. So, we could support 4 lakhs for electricity last year and 4 lakhs for school. If we didn't have a fund, we can't collect that amount of money to donate." (Magway, Seik Phyu Koe Taunt/Koe Taunt – Male)

Some also considered the VDCs to be important channels for voicing community needs and concerns to local administrative bodies. Data from the village survey also support these findings. Village survey respondents characterized VDC activities as closely linked to Shae Thot programming and that the collaborative approach engaged stakeholders outside the village, including village tract administrators, township officials, and NGO/donor actors. In some cases, the committee collectively assigned individual VDC members responsibilities/tasks, and these representatives then worked with the village administrator to resolve issues.

UNINTENDED EFFECTS

The considerable achievements of Shae Thot's integrated approach did not have equal impact on all communities or their members, with some Shae Thot villages reporting low rates of buy-in and participation in community development activities. Although many respondents highlighted the value of knowledge generation, others cited lack of knowledge as a key reason for non-participation. This includes both lack of knowledge about the program and lack of knowledge and education generally. Another major reason was potential beneficiaries not fully understanding the longer-term benefits of certain activities. One respondent described that some community members did not choose to contribute funds to the VDF and her perception of reasons as follows: "We need more savings to fund for village development. Some are not participating...it is because they lack knowledge. They didn't attend the meetings, so when we went for collecting money, they weren't participating as they don't know the process of this activity [microfinance]." (Sagaing, Yinmabin, Zee Taw/Zee Taw South – Female). Others explained:

"There are people who are not registered as a member and are not donating money.... Some are taking part with goodwill. Some rich people are not taking part as they will not need them [services and/or loans]." (Magway, Sinbaungwe, Kyar Inn/Kyar Inn – Female)

"In our microfinance group there are only 30 members.... It will be great if everyone became a member, but they don't.... Most of them don't understand. Most of them have difficulty understanding" (Mandalay, Meikhtila, Shan Ma Nge/Chaung Gwa – Female)

For some services/products, respondents explained that some individuals were hesitant to use them due to conflicting traditional attitudes/beliefs and distrust of the program. For example:

"On our side, there are many that have pregnancy during the ages 15, 16, and 17 years. Since they are too young, the birth can be delivered with us [health care providers] ...but they don't accept it. It is because their mothers had the same age and gave birth this way. They don't want to ignore the tradition." (Kayah, Bawlakhe, Bawlakhe, Kayah Paing — Female)

"We have been trained for agriculture. But some elders don't want to change the seeds. They don't want the new seeds, so they are left behind." (Maygway, Yenangyaung, Nyaung Pin/Kone Gyi –Male)

Although lack of knowledge was persistent for some, some respondents reported the opposite. While increased knowledge and self-confidence are arguably positive project impacts, they were accompanied in some cases by the unintended effect of increased migration. Some participants were motivated to migrate in search of better livelihood opportunities after their engagement with Shae Thot, as one respondent expressed:

"In the past we had to worry about what would happen, but now with the workshop and knowledge trainings, we come to know the consequences and have more self-confidence. We used to think we can only survive if we have a farm, but now people with farms are poor, because people working in Thailand can transfer 30, 40lkh and one person working there can take care of 5 people back here." (Mandalay, Meikhtila, Shan Ma Nge/Chaung Gwa — Male)

While this theme emerged throughout qualitative data collection, we cannot attribute this migration as a direct result of Shae Thot. It is also important to consider these findings in the context of the broader improvements taking place across the country over this period, that also could have spurred economic growth and migration. Another unintended effect was incidence of conflict and misunderstandings among community members, rooted in the borrowing and repayment of loans and microfinancing. The following quotes from FGD participants provided some specific examples:

"There are positive and negative consequences. But negative is much more. We let the 38 members resign [from the microfinance group] ⁵¹ with 40,000 kyats as they didn't give back debts. We didn't ask them to leave [the group], they left on their own will. And they make it look like we did it. They think that if they leave the group, the group will collapse." (Magway, SeikPhyu, Ah Shey Kan Twin/Sin Lan Chaung – Female)

"Of course, there are accusations on only the members are taking turns to loan the money, what about for others. And we would have to say, next time is your turn." (Magway, Yenangyaung, Thone Se Chauk/ Kyee Myint – Male)

-

⁵¹ Respondents did not refer by name to the microfinance groups, although this group is most likely Pact's PGMF.

"There are some conflicts. Sometimes payments are late for those who have difficulties and when payments are late, the next person to borrow inline would complain." (Sagaing, Yinmabin, Myo Gyi/Myo Gyi – Male)

"Yes, there has been [conflict]. We faced this once when we were collecting the funds. There were members thinking they would get 35,000 this time and next time they will get 40,000 and keep on getting more each time, but due to new members entering the amount is reduced and they have to skip their turn for borrowing. So, they think that it is not worth it to become a member [of microfinance group]. So, there are some cases like this." (Mandalay, Meikhtila, Shan Ma Nge /Chaung Gwa – Male)

While the Beneficiary Accountability feedback and response mechanism was intended to resolve intracommunity conflict, FGD respondents could describe conflict resolution processes without being able to formally identify the Beneficiary Accountability mechanism. Conflicts like those noted above were reportedly resolved by members of the microfinancing structures themselves and/or village leaders. VDC members who were properly trained were also able to mitigate conflict, and the transparent management of funds reduced conflict as well. However, some reports indicated that funds were not managed transparently in all cases, as a key informant explained:

"There is a kind of conflict when it comes to money borrowing. The funds are there but some people can borrow more and some less, and this leads to conflict in the community. Also, the use of funds, and the issue of not being able to provide transparency to pass down the information of how much funds are available." (IP Coordinator, Magway, Seikphyu, Male)

Some shortcomings of the integrated approach were attributed to coordination of interventions and the fact that the selection of villages was not coordinated from the outset of the project in 2011. A vast majority of key informants believed that Shae Thot's impact could have been greater had multi-sectoral activities been more strategically planned from the outset of the project.

Others felt that the integrated approach was not uniform across the intervention areas and may have had different meanings for different partners as well as beneficiaries. In addition to selection criteria that included distance from towns, presence of other NGOs, proximity to water sources, types of land, etc., the demand-driven nature of some interventions meant implementation across communities was not universal or systematic. As a result, some community members perceived that the project overlooked their needs. One respondent provided an example of a priority area that had not yet been addressed:

"We still have limited water access...our village has been overlooked to be connected to the main water sources. We presented our situation to the government, but they didn't take any actions. We also requested Shae Thot to assist us in this case, but no actions are in sight yet." (Mandalay, Meikthila – Female)

EVALUATION QUESTION 3

How has the Shae Thot model contributed to the sustainability of project investments, results and/or outcomes? What elements of this model that promotes sustainability could be applied to similar community development interventions? Are there certain characteristics of various operating environments that make interventions more or less sustainable?

PROSPECTS FOR AND BARRIERS TO SUSTAINABILITY

Respondents characterized sustainability in two ways—the continuation of project activities (e.g., trainings, seed banks, mobile clinics) and the sustainability of project outcomes (e.g., improved maternal health or strengthened community governance). In both cases, most project beneficiaries were hopeful that the positive changes in their well-being and increased knowledge, which they attributed to Shae Thot, would continue, although some were skeptical about the sustainability of Shae Thot results and outcomes. Project beneficiaries reported that the sustainability of Shae Thot outcomes was largely reliant on community members' ability to build on the skills and capacities they acquired throughout the project. Some indicated that they would use these skills, as well as VDF funds, to sustain Shae Thot initiatives, even after Shae Thot partners leave their community:

"We will continue developing the village... in all programs; mother and child health, knowledge sharing, malaria prevention. If there is no [financial] support, we will use from our village fund. We don't want to go back in time" (Sagaing, Yinmabin, Myo Gyi/Myo Gyi – Male)

"[We gained] knowledge in health and agricultural techniques. Even when they [Shae Thot partners] leave, we are left with the knowledge and the know-how of what to do. The activities will go on." (Magway, Yenangyaung, Kan Gyi/Hpan Khar San – Female)

Another common theme was that the sustainability of outcomes rests on village unity, collaboration, and participation. Illustrative comments were:

"The committee group that is created will join us, we will discuss with the village chairman, and keep trying; the villagers must get involved all together and keep trying." (Kayah, Bawlakhe – Male)

"We will work together and with every and any organization and take responsibility for our village development. We will help from any corner [all sides] required." (Magway, Sinbaungwe, Kyar Inn/Kyar Inn – Female).

One respondent said that his community's obligation to future generations motivated them to continue building on Shae Thot's progress:

'We will have to continue for the development. We also have to handover to the new generations. It is important for us to do that. We have to take care of health and everything with unity.' (Mandalay, Meikhtila, Shan Ma Nge/Chaung Gwa – Male).

Despite notable gains in knowledge and capacities, the majority of FGD participants reported that their communities lacked the necessary resilience to withstand future natural disasters or other humanitarian crises without additional financial support, human resources, and skills. In addition, many respondents specifically cited climate change as a crucial threat to sustainability, particularly in the areas of water, agriculture, and food security. In some places, the amount of water supply in tanks was insufficient to meet demand due to drought. With insufficient water, many farmers were unable to produce enough crops to support their livelihoods.

Village respondents also expressed concerns that it would be difficult to continue project activities without a continued source of funding. One respondent said, "It will be difficult to give the electrolyte packets and medicines if Pact ends their supply [to us]. ... It is impossible to get them with the village fund. So, if they encounter difficulties, they will stop ... if there are no difficulties, they will continue." (Sagaing, Yinmabin, Zee Taw/Zee Taw South – Male). Some communities' VDFs have sufficient funding to continue to provide financial benefit for the entire community, but others lack this safety net. In either case, respondents noted that transparent financial management is crucial for VDFs to continue operation:

"We will continue.... If we look into why things were slow in the past, it was that the leaders collected the funds and used them for themselves. And people lost trust in them." (Magway, Seikphyu, Ah Shey Kan Twin/ Sin Lan Chaung – Male)

While some key informants identified the integrated approach as a positive driver of sustainability, implementer perceptions of sustainability overall were mixed. Many respondents indicated that sectoral activities that were quick to achieve positive outcomes were more likely to continue than those for which positive outcomes took longer to materialize. The effect of experiencing positive results in well-being also created a sense of ownership in communities, which promoted the sustainability of efforts. As an example, a respondent indicated that WASH activities are more likely to be sustainable since people have clearly seen the benefits, including access to potable water and the positive effects on health, food security, and reduced opportunity cost. As an example, less time spent gathering water creates more time for livelihood and income generation activities). As another respondent explained:

"The seed banks and livestock bank will remain. For those activities that people have seen the short-term results, they are likely to remain, however, the water and soil conservation which takes about a year or two, even if you tell them you'll see the outcome afterwards, they may not continue." (Magway, Seikphyu – Male)

In addition, some project activities and outcomes were inherently more self-sustaining than others. Activities that provided continuous resources or services (like mobile clinics) as opposed to discrete or one-off activities (like trainings) were characterized as less likely to be sustainable, even in spite of the lasting impact knowledge generation can have. One key informant explained:

"Some agriculture activities such as good selections of seeds and consultations between VDC agriculture people and community keep going on. But for women health, this is like a disaster now. Our women are poor and lacking good knowledge; they cannot afford to have kids, but they have to have kids because they don't know how to deal with this family planning. Especially our new mothers have a difficult time after Shae Thot left a few years ago.... But we still need more assistance. We still miss MSI now." (Magway, Yenangyaung, Kone Gyi – Male)

Prospects for sustainability varied largely across contexts. One respondent said, "Whether the Shae Thot results in MCH will continue depends on the township. It has to do with government health providers and the interest of public health department, and it will be based on that. They already provided the health seeking behavior to community even if they may not get the services in their community they know where to go to get them" (Yenangyaung, Magway – Male). In the Kayah context, residual conflict, displacement, and long-term instability threaten project impact and sustainability. One respondent from Kayah highlighted the need to integrate conflict resolution and peacebuilding skills to build community unity and bolster sustainability prospects, explaining "Our work is related to peace process. if peace process keeps going well, our community would have stability and our governance structure keeps working well, and then we're then fine." (Kayah, Demosoe town – Male).

The short duration of the project in some areas, including Kayah, was also frequently cited as a barrier to sustainability, because there was insufficient time to establish necessary buy-in and ensure lasting uptake. A Kayah respondent explained how the short duration of implementation was exacerbated by the typical changes in his community:

"Communities are moving around, newcomers arrive, and old members are leaving, so it is kind of difficult to train constantly our volunteers. That could be costly, because travel is very difficult and expensive. Practically speaking, our volunteers are key to sustainability in this regard.... At the same time, our project is such a short term, so we cannot cope with sustainability in this matter." (Kayah, Loikaw – Male)

Respondents in other regions also believed that some communities had not reached the levels of organizational capacity and/or had not established sufficient local ownership and commitment to ensure sustainability of Shae Thot outcomes. One responded described this as follows:

"It [phasing out of project] affects our health, agriculture-related and livestock activities in a negative way. I understand that many of our community rely on Shae Thot. Given Shae Thot is being out soon, and that our groups are not really organized yet, I am not sure what would happen next." (Magway, Yenangyaung, Thone Se Chauk /Kyee Myint – Male)

Other concerns regarding project sustainability included monitoring and supervision of activities, and how to continue learning from ongoing efforts:

"The awareness program for MCH will become weak after Shae Thot leaves. Now we have the regular monitoring system and collect data from the community on a regular basis. While we are still here we go to the villages once a month and so the villages know they have to submit information on a regular basis, but once we leave, there will not be a structured way to collect information on list of pregnant women in the community, the rate of birth, the list of treatments for diarrhea and the number of cases of diarrhea for children under 5." (Magway, Magway – Female)

ROLE OF VDCS AND VDFS FOR SUSTAINABILITY

As discussed in EQ2 findings, VDCs and VDFs played crucial roles in the successful coordination of the integrated approach. However, high turnover rates among VDC members and other volunteers—partly attributed to economic migration—threaten the long-term sustainability of the project. In the absence of continuous trainings or improved member retention, the skills and knowledge are lost. Some respondents

described their fears that local ownership of Shae Thot activities would be lost when these volunteers leave their communities:

"That [loss of volunteers] means, we cannot use their experiences anymore. Local leadership could change, then experiences will be taken away as well. We also have to retain our good staff, especially those who have good field experience. If those staff go away, we will have difficulty dealing with community. This situation also threatens our [the project] sustainability." (Mandalay, Meikhtila – Male)

"I don't really think that it [Shae Thot] will stay permanently with the people since it has to do with the way people think. If they find something better elsewhere, they will migrate to that place. It is very easy for these people to pick up and leave." (Sagaing, Monya – Male)

VDCs and VDFs can play a critical role for project sustainability, as their structure requires community participation and they are designed to foster collaboration in the community. VDCs enable communities to voice their concerns and gain support from the local government and the CSOs. Respondents explained that the best functioning VDCs and VDFs had strong leadership, committed members, and transparent and efficient community fund managers. The sustainability of activities was regarded less as a function of community size and more as a function of VDCs' capacity to lead, and to encourage participation by representing the interests of diverse groups (especially important in Kayah). Respondents also believed that funding opportunities through microfinancing mechanisms (like WORTH) contributed to sustainability. Respondents also believed that the sustainability of activities is determined by the extent to which they generated funds in the VDFs (e.g., WASH activities through collection of water fees, agricultural seed banks, and livestock). Threats pertaining to weak leadership and management in the VDCs and VDFs included the potentially disruptive involvement of the local administration in the VDC's affairs, mismanagement of community funds, disunity, and conflict. Three of the respondents explained the challenges to sustainability relating to VDCs as follows:

"It depends on the ownership sense. Some people have the true love for the community and want the village to develop.... I don't think this has to do with the unity in the community, it has to do with a lot of factors; number one is that once CESVI is phased out, the VDC is not an authoritative organization, but if the village administrators from the government side gets involved in the VDC matters and interfere with their work and monopolize their activities, they [VDC members] would not want to continue." (Magway, Yenangyaung – Male)

"The Shae Thot VDC system is good. With the guidelines and leadership of people from Pact, they are still doing okay, however, without Pact's assistance some conflicts or issues could come up. At this moment the VDCs is guided by Shae Thot, but if they are on their own, different people in charge of different sectors, may want to compete and there will be power struggle, and arguments, and personal interests, and it can fall apart." (Sagaing, Monya – Male)

"I think about 60% of the VDCs are capable of this [sustainability]. The other 40% do not rise to the expected levels, one part due to the leadership issue and another part due to the mindset and belief system of the community members. One village has only 80 households and complain they don't have water, while another has 400 households and have enough water. So, the main issue for the smaller village is that they don't want to pay for the water and want free water and as a result there are no funds." (Magway, Seikphyu – Male)

ONGOING EFFORTS TO SUPPORT SUSTAINABILITY

Despite the mixed outlooks on sustainability, some communities engaged in creative efforts to bolster the program's longevity. Some of these efforts were linked to Shae Thot, but some were beyond the project's direct scope. These measures included building partnerships with youth and local civil society groups to foster unity and collaboration. Several respondents underscored the importance of cooperation with local NGOs, rather than exclusively international ones, to build their capacity and further ensure sustainability after international NGOs withdraw. VDCs acted as facilitators to build community networks with other NGOs and government actors. This local civil society capacity building was realized in the subcommittees (e.g. farmers groups) as well as other, non-Shae Thot organizations.

There should be more cooperation with the local NGOs than the international ones so as to increase the capacity of local NGOs and sustainability. So, it is better to work with local NGOs. There is less of a local involvement in the Dry Zone. (Sagaing, Yinmabin – Male)

"Because of Shae Thot, we understand how to cooperate or collaborate with different NGOs and CSOs to ensure our village development. ... We're united and our committees are functioning very well." (Magway, Seikhphyu – Male)

Engagement of local partners was present in all regions but particularly necessary in Kayah, where Pact was the only international NGO on the ground. An implementer explained:

"Kayah was more challenging ...and very politically sensitive. When we started there, it was limited to Pact and local partners, and we only focused on MCH since it was the easiest. The partnership with local partners was the only way to gain trust of these communities, even though some had low capacity and needed hand holding with monitoring and basic management." (Yangon, Yangon – Male)

Building relations with the local government was also important to sustainability by raising the profile of project activities and establishing buy-in and trust with government actors. One key informant explained: "The most difficult issue for the local government is to cooperate with NGOs, now they are willing to accept the NGOs." (Magway, Yenangyaung – Male). In one case, a village successfully built a road with their own VDF funds and supplementary support from the local government (Sagaing, Yinmabin, Male). Some explained that the government could play a critical role in ensuring sustainable MCH outcomes, particularly, in the absence of Shae Thot mobile clinics:

"For women's health, we believe that mothers groups are working now, though we heard that medicine support is kind of difficult. However, we have good contacts with the government people to seek some assistance. We've noticed that mothers are also talking with those people.... We also would like to do with partnerships if possible. We would like to share more experiences and lessons learned from each other. We think that this is a time to build a platform to work together and find a solution together for our community." (Sagaing, Monya, Myo Gyi/Myo Gyi – Male)

"Whether the Shae Thot results in MCH will continue, depends on the township. It has to do with government health providers and the interest of public health department, and it will be based on that." (Magway, Yenangyaung – Male)

"MSI already stopped providing medicines for pregnant women and mothers. However, I think we have a good link especially between mother's group and government people to keep providing regular medicine,

which MSI itself initiated to strengthen that link between the government and us." (Sagaing, Yinmabin, Myo Gyi/Myo Gyi – Male)

While building partnerships with local government actors was important, this level of engagement was not replicated at the national level. One implementer explained that direct assistance to the national government was outside Shae Thot's original scope:

"In Kayah, there are non-state quasi health department which is their health system (call themselves the civil society group) to support the population. So, this is connecting them with the system in health which reinforces government connection with the system. ... The focus of projects is at community level, focused on village, township, and potentially state. Shae thot never intended to engage the MoH. USAID at the start of project did not want to engage the government! So even providing capacity building, training was not allowed without USAID's approval before. Until April 2016, the focus was on the community rather than at the national level. (Yangon, Yangon – Female)

In addition to the government, some key informants emphasized building on existing relationships with other actors, including the private sector, to support sustainability. One respondent suggested that Shae Thot "leverage private public partnership such as solar panels and energy [and] link with maternal child health." Another key informant explained the value of private sector engagement:

"I think also one of the lessons learned is not only the integration within the consortium but reaching out to other actors, not only local actors [including the government] as it has been considered as key sustainability for the past ten years, but also the private sector, which is growing in Myanmar. But when we speak of private sector is not about big groups of companies but about that guy in town who has an oil maker. So, in Myanmar it may be time to stop saying that key to sustainability is to train and hand over to the authorities ... we should not go for a consortium with 50 partners, but to think a specific way to involve the private sectors." (Yangon, Yangon – Male).

EVALUATION QUESTION 4

To what extent have Shae Thot activities, and the project as a whole, advanced equality and inclusiveness in project communities in terms of gender equality, inclusion of other marginalized groups, social protection and/or service delivery? What are some key good practices and/or lessons learned that could be replicated in other community development initiatives?

GENDER EQUALITY

Shae Thot's integrated approach was designed to increase both women's and men's access to social and economic opportunities, as well as control over resources increased responsibilities, including in leadership positions. The principal Shae Thot mechanisms that advanced economic empowerment and access to governance and decision-making processes were the VDCs/VDFs, and microfinance structures, like WORTH and PGMF.

Findings from the FGDs revealed two interesting perspectives on gender roles and norms. First, respondents discussed customs entrenched in Burma's patriarchal culture that have traditionally relegated women to a subordinate status to men (particularly in Kayah). This manifests in many ways, including beliefs that men are biologically superior to women, expectations that women must seek permission from their husbands to engage in various activities, and roles and responsibilities in the community and family that are assigned to women or men based on their gender. The second perspective was one that attempted to justify or explain these traditions. These explanations emerged during FGDs, when one man said, "some men don't do the work properly, so women have to go and do the work" (Kayah, Bawlakhae). In another FGD, one female participant explained that "there has never been a tradition for women to be leaders in the village...women are also not interested" (Magway, Yenangyaung, Kangi/Hpan Kar San). Another man said that "women should be involved in [activities] because we [men] are busy and they [women] stay at home and have more free time" (Sagaing, Yinmabin, Zee Taw/Zee Taw South).

FGD respondents that Shae Thot provided spaces for women to participate, learn, and contribute in spaces that were not previously available to them. There was broad agreement that participation in income generation activities like WORTH afforded women greater access to resources (both financial and non-financial, such as skills) and opportunities to exercise control over benefits and decision-making processes. Women were also increasingly able to gain respect and recognition for their awareness raising and knowledge sharing roles in VDC subcommittees, as well as fundraising and microfinance activities.

Regardless of gender or location, FGD respondents viewed the knowledge and skill building activities in Shae Thot as a process that empowered both women and men to address obstacles affecting their well-being. Some respondents expressed that gender discrimination no longer existed in their communities, although they did not explicitly attribute this change to Shae Thot. This belief was not widespread, and most respondents highlighted perpetual inequalities, in various forms. Qualitative data did show, however, that capacity building and access to resources were especially valuable in the areas of mother and child health and microfinance. Increased knowledge, awareness, and skills in these sectors allowed women to improve their own health and that of their children, and empowered them financially, as demonstrated by the following quotes:

"Before Shae Thot... there was no fund and pregnant women were looking for money to give birth [at health clinics]. And there was no protection of children as we didn't have the knowledge to care for them. But after Shae Thot, we came to know that we have to take care of children and mothers. Our health knowledge has improved. And our business is successful as the microfinance is here." (Magway, Sinbaungwe, Kyar Inn / Kyar Inn – Female)

"In the past, women were looked down [upon]. Nowadays, they are not as much looked down [upon]...they take courses and go to meetings that develop their perspective [knowledge, awareness]." (Kayah, Bawlakhae – Male)

FGD respondents noted that women attended trainings and workshops more often than men. Although some attributed this to women having more time, others stipulated that women's higher participation was a result of increased self-confidence and awareness of their capabilities, both innate and acquired. Some respondents commented as follows:

"I participate because to gain knowledge for the village and to lower the mother and child death rate." (Sagaing, Yinmabin, Myo Gyi/ Myo Gyi – Female)

"In the past, if World Vision was giving a training, they [women] were afraid to go, but now they are going if there is a training [given by Shae Thot]." (Magway, Yenangyaung, Kan Gyi/Hpan Kahr San – Male)

"Women are more motivated than men. As men are working and women are staying at home. So, they are actively participating [in training/awareness raising activities]." (Sagaing, Yinmabin, Zee Taw/Zee Taw South – Male)

Fifty-one percent of household survey respondents in treatment villages reported that "women's economic contribution to household income" was somewhat better than six years ago, with 24% saying it was much better. This proportion was slightly higher than in comparison villages, where 49% of respondents reported that women's economic contribution was somewhat better and 23% reported it as much better. This progress in the promotion of gender equality notwithstanding, most FGD respondents acknowledged that gender gaps persisted, in particular men being favored over women in leadership roles and in pay, as in the following example:

"Men are getting 5,000 kyats and women are getting only 2,500 kyats as a daily fee [for agricultural labor]." (Magway, Seikphy, Sin Lan Chaung – Female)

Similarly, 53% of endline household survey respondents in treatment villages reported that "women taking leadership roles" had somewhat improved by compared to six years ago, and 20 percent reported things have gotten much better. This proportion was also slightly higher than the comparison group, with 47% saying things have gotten somewhat better and 20% saying it was much better. Yet the qualitative data indicated that women's roles in leadership were largely restricted to gendered spaces where men did not normally participate, like mothers' groups and WORTH, or to tasks that were considered "women's work," such as administrative roles in the VDFs like cashiers and accountants. Women were rarely elected to leadership roles in organizations with broader reach, like Chairperson or Secretary of the VDC/VDF, or Village Leader. In line with the dual perspectives introduced earlier in this section, some respondents attributed the exclusion of women from leadership roles to patriarchal structures, as one woman explained "Yes, men are hesitant to let women be ahead of men. They [women] don't get equal opportunities."

(Magway, Sinbaungwe, Kyar Inn/Kyar Inn), while others credited to women's "unwillingness" to assume such roles due to lack of interest and/or time. Example comments included:

"Women are not willing to do it [take on leadership roles] the leaders have to give time for doing many tasks; women are very busy and can't give time for that [leadership responsibilities]." (Sagaing, Yinmabin, Zee Taw/Zee Taw South - Female)

"Women can get to become chair person in VDCs, but because of their family business they cannot fully participate in the VDCs." (Sagaing, Yinmabin – Female)

Findings from the KIIs, for the most part, supported the FGD respondents' assessment of the benefits of capacity building and knowledge sharing in empowering women and establishing a foundation for gender equality. Some noted that women have been able to improve their socioeconomic status (in terms of equality with men) in communities through membership and work in the VDCs and the VDFs, and through-income generating activities such as WORTH microfinancing. One person commented:

"Because of WORTH, women can generate income on their own and feel empowered and can have a role in their family. This has also changed the men's mentality. It is kind of a chain reaction with support from Worth to the village development." (Sagaing, Yinmabin – Male)

Shae Thot activities included both women and men in all sectors, although not necessarily in equal proportions. Implementers reported that men and women were equally encouraged to attend education sessions on MCH and family planning, although women attended in disproportionately higher numbers. The project activities and events also provided the opportunity for women to meet and network with other groups and organizations. In some instances, men were also invited to participate in WORTH trainings during family days, as well as at their own request, although their participation varied. One key informant remarked:

"We found with WORTH some gender issues; in the beginning men feel distant from that. But we included family days where WORTH women as well as the community to understand what they are doing and also linking with contributing to the VDF or 10% of their profit or sometimes they do their own contribution. In some communities some men were interested in this model. In 2 or 3 villages some men are doing this as well, as well young people such as the 10th graders." (Yangon, Yangon – Female)

Some key informants believed that despite its adherence to traditional gender norms, Burmese society is amenable to women's equality with men, at some levels. One respondent gave an example of a female former member of WORTH who had been appointed congressperson at the local level. However, most key informants and FGD respondents indicated that this was an exception to the rule. Some FGD participants believed that since there are more women participating in village committees (e.g., Shae Thot VDC/VDFs or other community organizations) that were previously dominated by men, 'gender issues are no longer a concern.' On the other hand, one key informant believed that the increased presence of women in activities and organizations was a consequence of higher rates of migration from villages and fewer men remaining in some villages.

INCLUSION OF MARGINALIZED AND VULNERABLE GROUPS

FGD respondents and key informants agreed that Shae Thot's target beneficiaries were the very poor and, as such, the project's design was inherently inclusive of marginalized groups. For example, the

program prioritized the landless in gardening and livestock activities and providing latrines. One IP respondent described this process:

"Animals are first for the landless and vulnerable household and there is a social economic ranking within the community. So, this system is also revolving in the sense you need one two and three cycles to cover the landless and most vulnerable before reaching the other farmers; i.e., through the breeding of the animals. It is a combination of landless, first priority, and vulnerable households, and there is usually a social economic ranking within the community. So usually in Dry Zone, but in other places as well, there is obvious social ranking which places women headed households first, but the activity was not designed specifically to target women alone as animal caretakers or owning animals." (IP Staff, Yangon, Yangon – Male)

Another implementer in Kayah described a similar process for identifying project beneficiaries:

"We have our own classification systems for selecting our target people. We call it "poorest of the poor." We rank their level of incomes and livelihoods conditions and then select the lowest members of a community to be our target people. We did this during our needs assessments and keep doing this during our project period and include more members as much as we can to make sure that those vulnerable people receive our assistance. We also include youths and some diverse community members from different ethnic background." (CSO coordinator, Loikaw, Kayah – Male)

However, while specific household activities like those described above, were directed at the most vulnerable, the inclusivity of the program more broadly was inconsistent. Although the VDCs were designed to include all community members, the community-driven nature of their elections and decision-making processes sometimes led to the exclusion of vulnerable groups, like those without education. As key informants explained:

"They [VDCs] have their own standards on vulnerability, and since Shae Thot relies on the decision of community, we are more exposed [agree] to going with their decision on vulnerability.... In the end it is not something we understand all the time; i.e., what are their criteria for vulnerability." (Yangon, Yangon – Male)

"In VDCs, you need to read, write and speak and many of these groups cannot do that. So, I suggest the approach should be with the community to talk and talk again about the inclusion of everybody and that you also need people who cannot read and write. So, it is something the project should be doing more of. Also, people who participate in the groups are the ones who have a little more money, so they can spend the time to attend the meetings, but the very poor do not have the time. On the other hand, this does not mean that these are not benefitting from the project because they are, for example, the people who get the latrines are the poorest of the villages. It is therefore more to include them in the VDCs which we need to work more on. (IP staff, Yangon, Yangon – Female)

"I have not seen any vulnerable people in the VDCs. By vulnerable, I mean people with disabilities, children under 5, and orphaned children, and people with mental problems. I don't know there is any one in the VDCs that represent these people." (Meikhtila, Mandalay – Female).

Other respondents also reported inclusion of youth and the elderly in Shae Thot activities. For example, one FGD respondent believed that the project had allowed for the greater participation of youth and elderly in leadership roles:

"In the lead role, in the past, there wasn't... place for the young or the elders. Now youngsters lead and are able to work and have abilities [capacity]." (Kayah, Bawlakhae – Male)

On the other hand, some key informants felt that the project had not fully integrated youth and the elderly in project activities as one said, "I feel that our communities don't care that much about our elders." (Kayah, Bawlakhae – Male). When asked about youth engagement in the future, a project implementer said:

"We will start looking for youth specifically and attempt to better engage them in the political process. Perhaps this could mean strengthening the capacity of existing youth organizations. We also ensure that income generation activities that come out of WORTH are accessible to a broader amount of people in the community." (Yangon, Yangon – Male)

Some key informants also believed that the project did not do enough to engage persons with disabilities and tailor project activities to their needs, as one informant explained:

"But we still have some handicapped people in our community that we cannot have a chance to invite to our activities, because they have a difficulty travelling that far to attend our training in town or somewhere." (Kayah, Demosoe Town – Male)

While some FGD and KII respondents acknowledged that the project encouraged the participation of all community members regardless of their economic status, a few stated that "rich" people were perceived to be excluded from project benefits. Someone who was perceived as wealthy in comparison to their neighbors could still be very poor, on an absolute scale. Key informants also mentioned that the project did not specifically respond to the needs of people living with HIV/AIDS or provide services to this group, even though the MCH services included HIV testing and counseling for pregnant women.

Some FGD respondents noted that marginalized groups living in very remote areas no longer have access to certain services, such as in MCH, due to project phase out. One respondent recalled that a pregnant woman had died during delivery because she lived in 'the forest' and could not reach a clinic. In other instances, FGD respondents conceded that some marginalized groups, particularly those who had 'no knowledge' may have been left behind.

Finally, Shae Thot activities in Kayah had to be sensitive to the unique vulnerabilities and divisions that the conflict created. A local government official explained some of the difficulties of working in the state:

"We are dealing with very diverse groups in those villages, sometimes hard to convince them to do something. For instance, even Catholic groups don't like to work with Baptist groups. Also, some Karen people are not interested in working with Kayah groups." (Loikaw, Kayah – Male)

A project implementer underscored how crucial it was for all IP staff to be comprehensively trained in conflict-sensitivity:

"We would be more intentional about being conflict sensitive - not in regard to the staff on the ground but to our entire organization. For example, in Kayah we trained our program staff to understand the sensitivities, but then our compliance department came in without that context and it challenged relationships. We realized we needed to inform our entire staff of how sensitive this area was." (Yangon, Yangon – Male)

CONCLUSIONS

EQ I: To what extent have Shae Thot activities contributed to achieving the project's expected outcomes, intermediate results, objectives, and goals in targeted communities?

While this final evaluation is unable to attribute changes in outcomes and results specifically to Shae Thot interventions, due to the absence of a true counterfactual, by endline we observed substantial improvement since program inception in virtually all Shae Thot outcomes. The improvements were clearly observed in the majority of the quantitative indicators, as well.

Overall, access to healthcare and health outcomes in Burma are gradually improving, due at least partially to new infrastructure and increased availability of healthcare services. There were impressive gains in all Improvements were observed in each of the MCH-related indicators in Shae Thot areas. More women and children were receiving appropriate care during pregnancy, delivery, and the postnatal period in project and comparison villages at endline compared to baseline. Children's nutrition had improved, and modest gains were observed in appropriate treatment of diarrhea and ARI in children. Even though comparison villages were closer to urban areas and had better access to facilities, intervention areas showed a greater improvement in facility-related indicators like four ANC visits and percent of deliveries using clean delivery kits at endline than comparison sites. The proportion of knowledgeable women in each category of MCH knowledge at least doubled from baseline to endline in Shae Thot villages, and similar rates of change were observed in the comparison villages.

WASH indicators also showed impressive strides in the areas of water access and sanitation. Access to clean drinking and domestic use water and access to sanitary latrines within Shae Thot villages increased substantially from baseline to endline, although increases were comparable in the comparison group. The median time households spent collecting water, in both the rainy and the dry season, dropped to zero from 30-45 minutes at baseline - this change represented a larger gain that in comparison areas. Hygiene behaviors improved dramatically in Shae Thot villages, with an increase in availability of handwashing stations with soap rising from 73% at baseline to 94% at endline. This corresponded with an impressive improvement in key handwashing behavior in Shae Thot villages: e.g., 88% of households now wash hands after defecation, compared to 66% at baseline. Although the incidence of most hand-washing practices increased at similar rates in comparison areas, the rate of handwashing after work in Shae Thot areas improved much more than in comparison areas, with 52% of households reporting washing hands after work at endline in Shae Thot areas, compared to 37% at baseline, for a DID estimate of 9%.

Outcomes related to agriculture improved substantially in Shae Thot areas. Uptake of pesticides, chemical fertilizer and organic or natural fertilizer grew substantially in project areas, the latter at a higher rate than in comparison areas. High crop yield increases (resulting in part from the increased availability of higher quality seeds) were observed for all commonly grown crops, with largest gains in chickpea yields, and particularly high gains in rice paddy yields compared to the comparison group.

Gains in perception of economic growth were palpable and community members credited positive changes to Shae Thot. Households' perception of food security and economic wellbeing compared to the previous year improved drastically from baseline to endline, and food scarcity sharply decreased: with only 2-6% of

treatment households reporting food insecurity in the hungriest months of April/May and July/August at endline compared to 17-19% at baseline, with smaller gains observed in comparison areas. While agriculture remains the main economic activity in surveyed areas of Burma, sources of income began to diversify, with double the number of households reporting livestock and poultry breeding as a main income source. Incomes rose, but gains were tempered by inflation. Borrowing practices changed drastically, as far fewer households borrowed from money lenders at endline: 8% versus 40% at baseline, and more borrowed from government, micro-credit providers and farmer's associations/cooperatives. Demand for loans increased most substantially for purchase of agricultural goods, business investment, social affairs, and purchase of animals and medicine for animals.

VDCs and their associated sub-committees were the cornerstone of civil society in many communities and laid the foundation for community-driven development. VDCs were able to significantly improve the well-being of the members of their communities, supporting activities directly and indirectly related to Shae Thot. VDCs received financial resources from VDFs: community-owned and managed financial institutions. VDF funds were used for social welfare initiatives, water supply projects, education, electrification, and others. These governance structures were widely valued by community members and respondents emphasized that they were crucial facilitators of community unity, collaboration, and development.

EQ 2: To what extent has a multi-sectoral and integrated community development approach contributed to achieving Shae Thot's expected outcomes, results and objectives? Are there unintended positive or negative effects of this approach?

Project beneficiaries generally characterized Shae Thot's multi-sectoral integrated community development approach positively, explaining that the complementary nature of interventions in multiple sectors hastened development progress. Beneficiaries reported that their new knowledge and awareness, coupled with access to services and products in various sectors, corresponded well to the needs and demands of their communities and advanced their community's development. The integrated approach was especially relevant in project areas, such as Kayah, where external actors have had little traction, but local civil society organizations (CSOs) have taken steps toward self-directed community growth. Implementing partners also credited the integrated approach as a key driver of the achievement of Shae Thot outcomes, although the impacts of some multi-sectoral activities were greater than others, depending on how readily each activity lent itself to integration. VDCs served as the central coordinating mechanism for multi-sectoral activities and were integral to the success of the integrated approach, even though their full impact was not realized equally in all areas.

Despite an overall favorable outlook, there were several coordination challenges and impediments that hampered the success of the integrated approach. A key challenge of coordination stemmed from what implementers characterized as a lack of an overall, unifying objective or strategy to which they could map their activities. Other barriers to integration were persistent traditional beliefs and practices and low community engagement/participation in some areas. Another important challenge was the shorter duration of integration (relative to the overall implementation period), especially in Kayah. Strengthening governance structures at the village level, understanding and addressing the specific needs of the communities, and empowering people to contribute and participate in the development process are long-term processes that require deep stakeholder buy-in and time to build trust. The shorter period over which integration was implemented, relative to the project duration, proved insufficient for successful

integration in some cases, and could have been strengthened had integration been more uniformly implemented from the outset of the project.

EQ 3: How has the Shae Thot model contributed to the sustainability of project investments, results and/or outcomes? What elements of this model that promote sustainability could be applied to similar community development interventions? Are there certain characteristics of various operating environments that make interventions more or less sustainable?

Findings from the FGDs and the KIIs highlighted communities' strong desire and willingness to sustain project activities. Activities that were quick to produce positive impacts were reportedly more likely to endure those whose effectiveness took longer to manifest. The communities' enthusiasm for continued growth notwithstanding, the prospects for sustainability varied across communities. Differences in community contexts affect the extent to which project outcomes will be sustained. KII and FGD respondents identified the following factors as having an impact on the level and likelihood of sustainability: community unity and sense of ownership, leadership and efficient management of community organizations and funds, networking and relationship building with the local government (or the de facto governing body in areas controlled by ethnic armed groups in Kayah) and other CSOs, migration and turnover of trained volunteers and service providers (including VDC members), mechanisms for skills and knowledge transfer from one generation of volunteers to the next, monitoring of activities, and project duration.

Qualitative respondents also reported that sustainability is threatened by political instability, climate change, and the capacity of communities to respond to environmental disasters. Overall, it is also largely predicated on communities' ability to build on the results they achieved and continue to use the skills and capacities acquired through interventions. In addition, sustainability could reportedly be jeopardized without ongoing training and technical support and knowledge transfer from one generation to the next. The availability of continued technical and financial support to address the ongoing needs of the communities was important for sustaining achievements. Inaccessibility to certain services and products (e.g., mobile health clinics, family planning products, agricultural tools and equipment, funding support, etc.) previously offered by the project could detrimentally affect the sustainability of results, unless there is proper support and engagement of the government, other non-governmental organizations (NGOs), and/or the private sector.

EQ 4: To what extent have Shae Thot activities, and the project as a whole, advanced equality and inclusiveness in project communities in terms of gender equality, inclusion of other marginalized groups, social protection and/or service delivery? What are some key good practices and/or lessons learned that could be replicated in other community development initiatives?

Shae Thot made notable strides to advance gender equality and inclusion of marginalized groups, most effectively through VDCs and VDFs, microfinance structures like WORTH and PGMF, and capacity building and empowerment efforts. Qualitative data provided ample evidence that Shae Thot activities created opportunities for women to learn, participate, and contribute in spaces that were not previously accessible to them. Quantitative indicators related to women's empowerment and participation (although more limited) were also supportive of this conclusion. However, the project made only marginal progress against restrictive gender norms, including those related to gender equality and leadership roles for

women. Shae Thot did not fully assess the interrelated cultural, social, and political elements necessary to transform attitudes about gender roles and equality.

Inclusivity and representativeness were key factors in ensuring community members had sufficient buy-in to Shae Thot, which, in turn, supported sustainability. However, qualitative data reflected that the inclusion of marginalized groups, like the elderly, and people with disabilities, was inconsistent. Some vulnerable populations were excluded inadvertently because activities or mechanisms did not accommodate their unique circumstances or limitations. Some community institutions, like VDCs, were not inclusive of all members of a community, due in part to requirements for participation (like literacy or time commitments). Project phase-out also had detrimental effects on some marginalized populations, especially those who lived in very remote areas and have difficulty accessing other services. Furthermore, qualitative data indicated that Shae Thot did not fully integrate youth (including especially vulnerable youth) into project activities, which could inhibit project sustainability and long-term development. Shae Thot's activities also had to be sensitive to the unique vulnerabilities resulting from the conflict in Kayah, which required additional planning, adaptation, and coordination.

RECOMMENDATIONS

The ET presents the following recommendations to USAID/Burma and Shae Thot IPs, which are informed by the findings and conclusions gathered from the final evaluation, to guide future multi-sectoral integrated project design and implementation. The ET crafted these recommendations in line with the best practices this evaluation has identified, many of which were utilized by the Shae Thot consortium partners throughout program implementation.

Recommendations for Future Multi-Sectoral Integrated Project Design

- I. Conduct a needs assessment and situational analysis in each state/region of planned implementation to thoroughly understand the contextual differences among project communities and design activities according to the most pressing community development needs. This can mitigate falling into a "one size fits all" approach to governance and microfinance structures.
- 2. Conduct a thorough gender analysis or assessment prior to program implementation to identify the opportunities and entry points to ensure activities in all sectors holistically advance gender equality and target restrictive gender norms.
- 3. Engage marginalized/vulnerable individuals and groups (including youth, people with disabilities, the illiterate, the very poor), during the program design stage to build early engagement and ensure planned interventions are maximally inclusive.
- 4. Clearly articulate the activities within each sector and delineate how consortium partners will share and coordinate responsibilities, if multiple partners are working in the same sector and/or geographic area. Coordination should include identification of target areas and communities at the outset of the project, to streamline integration efforts and maximize impact of implementation.
- 5. Consider deepening engagement with the government at both the national and local levels (or relevant non-state actors, like armed groups), as well as with the private sector, to share knowledge and lessons learned, expand the impact of a multi-sectoral integrated approach as early as possible, and identify additional technical and financial resources to support community development activities.
- 6. Utilize a conflict-sensitive approach for implementation in Kayah or other conflict-affected areas. Consider conducting a conflict assessment during conflict design, utilizing USAID's Conflict Assessment Framework or another similar framework, to assess the conflict environment and how it has changed since previous implementation (in the case of a follow-on activity). Train all IP staff, including non-programmatic staff, like operations staff, to ensure all staff are sensitive to the idiosyncrasies of conflict-affected areas.

Recommendations for Multi-Sectoral Project Monitoring and Coordination

7. Establish mechanisms/joint monitoring systems to facilitate and monitor IP coordination (both IPs working in the same sector as well as those working in different sectors) to identify gaps, constraints, and coordination challenges, that may ultimately affect stakeholder buy-in, participation of the beneficiaries, and the effectiveness of intervention implementation. A joint monitoring system may improve IP communication and collaboration and reduce or eliminate duplication of effort in interventions that are implemented by multiple partners.

8. Rigorously train village-level partners (including local implementer staff, volunteers, and members of community organizations.) in the collection of monitoring data and use of monitoring systems to strengthen community capacity to document and learn from changes over time and support sustainability of results. Training and the implementation of monitoring systems may need to be adapted in conflict-affected communities, where community members may be reluctant to establish documentation that could be seized by armed groups.

BIBLIOGRAPHY

Davis, Bill and Kim Jolliffe. The Asia Foundation. "Achieving Health Equity in Contested Areas of Southeast Myanmar." June 2016.

"Exclusive Breastfeeding." WHO, World Health Organization.

Jolliffe, Kim. The Asia Foundation. "Ethnic Conflict and Social Services in Myanmar's Contested Regions." June 2014.

Lamb, Jade. Pact Myanmar. "Social Return on Investment of Shae Thot's Livelihoods Work." September 30, 2016.

Kempel, Susanne. Shae Thot Programme: Local Political Economy Analysis [presentation]. March 17, 2013.

Ministry of Health and Sports (MoHS) and ICF. 2017. Myanmar Demographic and Health Survey 2015-16. Nay Pyi Taw, Myanmar, and Rockville, Maryland USA: Ministry of Health and Sports and ICF.

Office of the Inspector General, United States Agency for International Development. "Audit of USAID/Burma's Shae Thot (The Way Forward) Program." September 3, 2015.

Pact, Inc. "Shae Thot Annual Report: October 1, 2012 - September 30, 2013." October 31, 2013.

Pact, Inc. "Shae Thot Baseline Report." April 2, 2013.

Pact, Inc. "Shae Thot Fourth Annual Report: October 1, 2014 – September 30, 2015." October 31, 2015.

Pact, Inc. "Shae Thot Program Annual Report: October 1, 2011 - September 30, 2012." October 31, 2012.

Pact, Inc. "Shae Thot Program Annual Report: October 1, 2013 – September 30, 2014." October 31, 2014.

Pact, Inc. "Shae Thot Quarterly Report: April I, 2012 - June 30, 2012." July 31, 2012.

Pact, Inc. "Shae Thot Quarterly Report: October 1, 2013 - December 31, 2013." January 31, 2014.

Pact, Inc. "Shae Thot Year 5, Annual Report: October 1, 2015 – September 30, 2016." October 31, 2016.

Pact, Inc. "Shae Thot Year 6, Quarterly Report, October 1, 2016 – September 30, 2017." October 31, 2017.

Progress on Drinking Water, Sanitation, and Hygiene: 2017 Update and SDG Baselines. Geneva: World Health Organization (WHO) and the United Nations Children's Fund (UNICEF), 2017. Licence: CC BY-NC-SA 3.0 IGO. 2017.

Richards, Simon. "Aid in contested areas – program approach and adaptation." DevPolicy Blog.

Say L, Chou D, Gemmill A, Tuncalpo O, Moller A -B., and others. 2014. "Global Causes of Maternal Death: A WHO Systematic Analysis." The Lancet Global Health 2 (6): e323–33.

- TNS. "Midterm Program Evaluation of Shae Thot The Way Forward." May 29, 2015.
- UNDP. "Human Development Report: Myanmar." 2016.
- United Nations Development Programme. The State of Local Governance: Trends in Myanmar. UNDP Myanmar, 2015.
- WHO/UNICEF, Monitoring: Drinking Water, Joint Monitoring Programme for Water Supply and Sanitation (JMP), UNICEF.
- World Health Organization. *Indicators for assessing infant and young child feeding practices part 3: country profiles.* Geneva, Switzerland, 2010.
- World Health Organization. WHO-MCEE estimates for child causes of death 2000-2015. 2016.

ANNEXES

ANNEXES

ANNEX I: KEY INDICATORS OVER TIME, BY TREATMENT GROUP	I
ANNEX II: VILLAGE-LEVEL CHARACTERISTICS	5
ANNEX III: ENDLINE SURVEY VILLAGE SAMPLE	7
ANNEX IV: FOCUS GROUP DISCUSSION SAMPLE	14
ANNEX V: KEY INFORMANT INTERVIEW PROTOCOLS	15
ANNEX VI: FOCUS GROUP DISCUSSION GUIDE	22
ANNEX VII: HOUSEHOLD SURVEY INSTRUMENT	26
ANNEX VIII: VILLAGE PROFILE SURVEY INSTRUMENT	116
ANNEX IX: EVALUATION STATEMENT OF WORK	129
ANNEX X: EVALUATION TEAM	142
ANNEX XI: DISCLOSURE OF CONFLICTS OF INTEREST	143

ANNEX I: KEY INDICATORS OVER TIME, BY TREATMENT GROUP

		Com	parison			Trea	ıtment		Difference	in Difference
	Baseline	Midline	Endline	Change: Endline- Baseline (%)	Baseline	Midline	Endline	Change: Endline- Baseline (%)	Baseline- Endline	Midline- Endline
MCH Indicators										
Women's Knowledge										
% of women able to name 3 methods of modern contraception	21%	37%	48%	27%	26%	43%	52%	26%	-1%	-2%
% of women able to name 3 pregnancy danger signs	6%	21%	25%	19%	9%	28%	28%	18%	-1%	-4%
% of women able to name 3 delivery danger signs	4%	14%	19%	15%	7%	20%	21%	13%	-1%	-5% *
% of women able to name 3 postnatal danger signs	2%	9%	12%	10%	3%	16%	15%	12%	2%	-4% *
% of women able to name 3 neonatal danger signs	6%	26%	28%	22%	13%	32%	34%	21%	-1%	-1%
n	1,220	994	934		2,548	2,934	2,658			
Pregnancy and delivery										
% of pregnancies with 4 ANC visits	26%	46%	46%	20%	24%	34%	48%	24%	4%	13% *
% of deliveries with skilled birth attendants	65%	74%	87%	22%	57%	73%	85%	28%	6%	-2%
% of deliveries using clean delivery kits	43%	71%	65%	21%	48%	81%	76%	28%	6%	2%
n	125	91	65		318	293	230			

ı

Child nutrition										
Average number of food groups consumed by children under 5	2.4	2.9	3.0	23%	2.4	2.9	3.0	27%	8%	-4%
n	368	293	394		835	966	1,201			
% of children under six months exclusively breastfed [indication of exclusive breastfeeding (unconfirmed) for youngest child under 6 months]	46%	70%	79%	33%	53%	69%	81%	28%	-5%	3%
n	39	44	39		107	116	149			
Child health					l .					
% of newborns receiving neonatal checks from skilled health provider within I week after birth	75%	82%	88%	13%	63%	76%	81%	19%	6%	-1%
n	142	139	173		365	456	544			
% of children with diarrhea treated with ORS and Zinc	0%	6%	0%	0%	2%	9%	3%	1%	1%	-1%
n	31	18	12		61	74	34			
% of ARI cases that received care from a skilled health provider	57%	48%	52%	-5%	44%	41%	49%	5%	10%	4%
n	7	33	61		43	127	136			
WASH Indicators										
Water					,					
% of households with access to safe water sources (drinking water)	80%	88%	86%	6%	80%	84%	85%	6%	0%	3%

% of households with access to safe water sources (domestic water)	79%	88%	90%	11%	75%	81%	86%	11%	0%		2%	
Sanitation												
% of households with handwashing stations with soap	75%	88%	93%	18%	73%	88%	94%	20%	2%		0%	
% of households with sanitary latrines	63%	75%	71%	8%	66%	72%	72%	6%	-2%		4%	
% of households reporting not having a toilet/open defecation	17%	8%	9%	-8%	14%	10%	9%	-5%	3%	*	-2%	
n l	1,400	1,220	1,220		3,000	3,460	3,459					
Livelihood and Food Security Indicators												
Farming practices												
% of farmers using pesticides	65%	75%	83%	18%	74%	87%	88%	15%	-3%		-6%	**
% of farmers using organic and natural fertilizer on crops	31%	74%	51%	20%	25%	68%	50%	25%	5%		5%	
% of farmers using chemical fertilizer on crops	14%	60%	65%	52%	15%	61%	66%	51%	-1%		0%	
% of farmers using mixed organic and chemical fertilizers on crops	67%	32%	41%	-26%	69%	38%	46%	-23%	3%		-1%	
n l	799	639	varies		1,707	1,920	varies					
Perceptions												
% people who think their financial situation is good or somewhat good compared to the previous year	15%	31%	27%	12%	16%	30%	27%	12%	0%		1%	

% people who think their employment opportunities are good or somewhat good compared to the previous year	10%	26%	41%	31%	14%	29%	39%	25%	-6%	**	-5%	
% of respondents saying their household food security was good/somewhat good compared to the previous year	8%	24%	25%	17%	10%	24%	26%	16%	-2%		1%	
n	1400	varies	1220		3000	varies	3459					
Food Security									1			
% of respondents saying their household food security was good/somewhat good compared to the previous year	8%	24%	25%	17%	10%	24%	26%	16%	-2%		1%	
% respondents saying food was scarce in each month												
January	2%	1%	0%	-2%	5%	1%	1%	-4%	-2%	***	0%	
February	2%	1%	1%	-1%	7%	2%	1%	-6%	-5%	***	-1%	
March	5%	3%	2%	-3%	14%	10%	3%	-11%	-8%	***	-5%	***
April	7%	4%	2%	-5%	18%	11%	3%	-16%	-11%	***	-5%	***
May	10%	5%	2%	-8%	19%	6%	2%	-18%	-10%	***	-2%	
June	3%	6%	2%	-1%	4%	6%	1%	-4%	-3%	***	-2%	*
July	18%	16%	7%	-11%	18%	21%	5%	-12%	-1%		-7%	***
August	18%	15%	6%	-11%	17%	18%	6%	-11%	0%		-4%	*
September	8%	3%	2%	-6%	6%	4%	2%	-5%	1%		-1%	
October	8%	3%	2%	-6%	8%	3%	2%	-6%	0%		0%	
November	5%	1%	1%	-4%	6%	2%	1%	-4%	-1%		0%	
December	2%	1%	0%	-2%	4%	1%	1%	-3%	-1%	*	0%	
n	1,400	1,220	1,220		3,000	3,460	3,459					

ANNEX II: VILLAGE-LEVEL CHARACTERISTICS

Village Population						
	C	ompariso	n		Treatme	nt
	Mean	Median	SD	Mean	Median	SD
Male Population	632	417	585	546	470	412
Female Population	760	548	694	652	561	487
Total Population	1403	948	1270	1211	1019	892
Number of Households	314	193	283	258	231	180
Village land type as % of total land are	a					
	C	ompariso	n		Treatme	nt
Land Type	Mean	Median	SD	Mean	Median	SD
Le (wet)	22%	20%	25	20%	10%	24
Ya (dry)	56%	69%	32	65%	70%	29
Kaing (Cultivable waste land, islands etc.)	9%	0%	18	7%	0%	14
Garden	4%	0%	П	3%	0%	9
Taungya (shifting cultivation)	3%	0%	14	2%	0%	П
Village assets						
	C	ompariso	n		Treatme	nt
Asset	Mean	Median	SD	Mean	Median	SD
Power Tiller	11	3	25	9	3	21
Thresher	2	0	5	2	0	4
Rice Mill	2	0	5	ı	0	2
Pond	2	1	4	2	1	2
Tube well (Hand/treadle pump)	56	10	95	62	5.5	126
Tube well (Motor pump)	95	20	155	46	10	83
Shallow well	2	0	П	2	0	7
Powered water pump	63	2	123	53	6	125
Generator	11	1	52	5	I	17
Trawlarjee	6	I	15	3	1	10
Repair shop	I	0	I	2	0	23
Grocery shop	8	5	8	6	5	7
Phone	779	400	1183	489	390	443
Distance from village to services (in m	niles)					
	C	ompariso	Treatme	nt		
Place	Mean	Median	SD	Mean	Median	SD
Nearest town	12	7	12	П	10	8
Nearest rural or sub-rural health centre	1	1	1	ı	1	2

Primary school (govt)	0	0	I	0	0	0
Middle school (govt)	- 1	0	2	1	0	3
High school (govt)	4	2	5	3	2	5
Bank	12	7	12	17	10	76
Grain bank/seed bank	10	6	13	25	8	190
Community building	0	0	1	0	0	I
Private clinic	12	6	21	10	7	П
Market (weekly)	10	6	12	8	6	8

Quality of road to village (% of villages)				
	Comparison	Treatment		
No road reaching all the way to the village (e.g. access by water sea/river)	0%	3%		
Rough track reaching all the way to the village (bullock cart or walking only)	2%	5%		
Rough track suitable for trawlargee but not for cars/trucks	11%	6%		
Accessible by car/truck in dry weather only	30%	20%		
Accessible by car/truck in all weather	57%	66%		
Total	100%	100%		
General village characteristics (% of village	es in each category)			
	Comparison	Treatment		
Public water supply system in village	0%	6%		
Cases of Malaria in the past 12 months within village	13%	18%		
Electricity availability and sources				
Electricity (Government-provided)	41%	44%		
Electricity organized by village	7%	9%		
Electricity (Private/commercial generator)	2%	4%		
Electricity by solar home system	66%	65%		

ANNEX III: ENDLINE SURVEY VILLAGE SAMPLE

State/Region	Township	T/C Assign	T/C Actual	Original Village/Village Tract list	Replacement Village/Village Tract	Notes
Magway Region	Aunglan	Т	T	Dan Daunt Village / Dan Daunt Village Tract		
Magway Region	Aunglan	Т	Т	Gyaung Village / Inn Kone Village Tract		
			_	Kun Laung (Kone) Village / Kun Laung Village		
Magway Region	Aunglan	T	T	Tract		
Magway Region	Aunglan	Т	Т	Let Myaung Village / Let Myaung Village Tract		
M	A	Т	Т	Myin Ka Paing Village / Myin Ka Paing Village		
Magway Region	Aunglan	- '	ı	Tract Nga Pyin (Ngar Pyint) Village / Nga Pyin		
Magway Region	Aunglan	Т	Т	(Ngar Pyint) Villa		
I lagway Region	Aurigian	'	'	Nyaung Pin Seik Village / Nyaung Pin Seik		
Magway Region	Aunglan	Т	Т	Village Tract		
	. 6			Nyaung Pin Waing Village / Nyaung Pin		
Magway Region	Aunglan	Т	Т	Waing Village Tract		
Magway Region	Aunglan	Т	Т	Pya Loet Village / Pya Loet Village Tract		
<u> </u>	Ū			Sa Khan Gyi Village / Kyauk Pa Taung Village		
Magway Region	Aunglan	Т	Т	Tract		
				Shwe Pan Taw Gyi Village / Shwe Pan Taw		
Magway Region	Aunglan	T	Т	Gyi Village Tract		
Magway Region	Aunglan	Т	Т	Shwe Thu Htay Village / Sa Mya Village Tract		
				Sin Kyan Village / Maung Ma Hloke Village		
Magway Region	Aunglan	Т	Т	Tract		
			_	Thit Khaung Tee Village / Thit Khaung Tee		
Magway Region	Aunglan	C	C	Village Tract		
Magway Region	Aunglan	T	T	Yae Paw Village / Tei Pin Village Tract		
Magway Region	Magway	С	С	Ah Lel Bo Village / Ah Lel Bo Village Tract		
M Di	M	_	_	Chaung Hpyu Village / Mei Hla Taung Village		
Magway Region	Magway	Т	Т	Tract Hpa Yar Kone Village / Hpa Yar Kone Village		
Magway Region	Magway	Т	Т	Tract		
I lagway itegion	1 lagway	'	'	Hpa Yar Pyo (South) Village / Hpa Yar Pyo		
Magway Region	Magway	Т	Т	Village Tract		
1 145/14/ 1108/01	1 1461147	•		Hpoe Pauk Kan Village / Lat Pa Taw Village		
Magway Region	Magway	Т	Т	Tract		
<u> </u>	,			Htan Pin San Village / Myin Saing Village		
Magway Region	Magway	Т	Т	Tract		
				In Taing Gyi Village / In Taing Gyi Village		
Magway Region	Magway	Т	Т	Tract		
Magway Region	Magway	Т	Т	Inn U Village / Pat Hta Na Go Village Tract		
				Kayin (Kan Yin) Village / Kayin (Kan Yin)		
Magway Region	Magway	T	T	Village Tract		
Magway Region	Magway	T	T	Kone Gyi Village / Nyaung Pin Village Tract		
Magway Region	Magway	Т	Т	Kyar Kan Village / Kyar Kan Village Tract		
Magnetov Pagian	Magueri	-	_	Kyit Son Pway Village / Kyit Son Pway Village		
Magway Region	Magway	Т	Т	Tract Ma Gyi Kan Village / Ma Gyi Kan Village		
Magway Region	Magway	С	С	Tract		
i iagnaj negion	i iagvvaj	+ -		Nyaung Kan Village / Nyaung Kan Village		
Magway Region	Magway	Т	Т	Tract		
Magway Region	Magway	T	T	Nyaung Pin Village / Nyaung Pin Village Tract		
Magway Region	Magway	T	T	Pay Pin San Village / Pay Pin San Village Tract		
Magway Region	Magway	T	T	San Kan Village / Sar Taing Kan Village Tract		
J , -6 -	, ,	1		Shar Pin Hla Village / Shar Pin Hla Village		
Magway Region	Magway	Т	Т	Tract		
<u> </u>	- ,	1		Si Pin Thar Village / Hpoke Kone Village		
Magway Region	Magway	Т	Т	Tract		
				Su Kauk San Village / Su Kauk San Village		
Magway Region	Magway	Т	Т	Tract		

			Tei Pin Kan Pauk Village / Tei Pin Kan Pauk		
Magway	T	<u>T</u>	Village Tract		
Magway	Т	Т	Tha But Kyaw Village / Min Village Tract		
			TI D C (C 11) \((TI D C		N=40 (replaced
M	_	_			Ngar Saung
™agway	l I	ı	Village Tract*	The Direct Country	Village)
					0
M	_	_	NI C WILL (NI C WILL T		Ongoing local
ı™agway	1	ı		Village Fract	election
М		_			
Magway					
Maguesi		_			
Magway	'	- 1			
Матили		т	, ,		
riagway	- '				
Матили		т			
Magway	- '	- '			
Calin	т	т			
Sallii	- '				
Calin	т	т			
Saiin	+ '	<u> </u>			
Calin		т			
Saiiii	<u> </u>	- '			
C-1:	_	_			
Salin	1	ı			
Calin		_			
Salin	'	ļ			
C-1:	_	_			
Salin	1	ı			
C II		_			
Salin					
C-1:	_	_			
Salin	1	ı			
Calin	- I	_			
Sallii	- '				
Calin		_	. , , , ,		
Sallii	- '				
Sailenhau	т	т			
Зеікрпуц	- '	- '			
Soilenhau	_	_	, , ,		
Зекрпуц					
Seikohyu	_T	т			
Jenpiryu	1			Kaw Tone Village / Kaw	No permission
Seikobyu		C			from Authority
Jenpiryu				Tone vinage Hact	nom Additionty
Seikobyu	_T	т	_		
Jenpinju	+ '				
Seikohvu	Т	т			
July 11/4	+ '-		Leik Chan Village / Ywar Thar Aye Village		
Seikphyu	Т	Т	Tract		
July u	+ '-		Sin Lan Chaung Village / Ah Shey Kan Twin		
Seikohvu	т	Т	I VIIIAGE I PACE		
Seikphyu	Т	Т	Village Tract Surlay Kone Village / Myin Ka Pa Village		
• •			Su Lay Kone Village / Myin Ka Pa Village		
Seikphyu	С	С	Su Lay Kone Village / Myin Ka Pa Village Tract		
• •			Su Lay Kone Village / Myin Ka Pa Village		
	Magway Magway Magway Magway Magway Magway Salin Sal	Magway T Magway T Magway T Magway T Magway T Magway T Salin C Salin T Seikphyu T Seikphyu T Seikphyu T	Magway T T Magway T T Magway T T Magway C C Magway T T Magway T T Salin C C Salin C C Salin T T Salin T T Salin C C Salin T T Salin T T Salin C C Salin T T Salin T T	Magway T T T Tha But Kyaw Village / Min Village Tract Tha Pyay San (South) Village / Tha Pyay San Village Magway T T T Ngar Saung Village / Ngar Saung Village Tract Tha Yet Lay Pin Village / Tha Yet Lay Pin Village Tract Tha Yet Ein Kwet Village / Nan Kat Kyun Village Tract Tha Yet Fin Kwet Village / Nan Kat Kyun Village Tract Tract Yaw Fun Kullage / Thit Yar Kauk Village Tract Tract Yaw Haung Kan Village / Thit Yar Kauk Village Tract Ah Hmu (East) Village / Chaung Hpyu (North) Village Tract Chaung Kauk Village / Nyaung Inn Village Tract Salin T T Tract Salin T T Koke Ko Tan Village / Kya Pin Village Tract Kone Te Village / Pyoe Khin Kone Village Tract Kone Te Village / Pyoe Khin Kone Village Tract Kone Te Village / Pyoe Khin Kone Village Tract Kone Te Village / Pyoe Rhin Kone Village Tract Kyo Wun (Kyoet Wun Gyi) Village / Tract Myaung Hla U Village / Ah Nauk Kan Baung Village Tract Myaung Hla U Village / Tha Myaung Village Tract Tha Myin Kin Village / Tha Myin Kin Village Tract Tha Myin Kin Village / Tha Myin Kin Village Tract Tha Myin Kin Village / Tha Myin Kin Village Tract Tha Myin Kin Village / Tha Myin Kin Village Tract Tha Yet Chin Village / Tha Myin Kin Village Tract Tha Yet Chin Village / Tha Myin Kin Village Tract Tha Yet Chin Village / Shan Su Village Tract Tha Yet Chin Village / Shan Su Village Tract Tha Yet Chin Village / Shan Su Village Tract Chaung Ma Gyi (East) Village / Chaung Ma Gyi (East) Village / Myay Kyan Taw Village Tract Chaung Ma Gyi (East) Village / Hapet Pyar Gyi Village Tract Tha Ma Kauk Village / Hna Ma Kauk Village Tract Tha Ma Kauk Village / Hna Ma Kauk Village Tract Tha Ma Kauk Village / Hna Ma Kauk Village / Htan Ma Kauk Village / Kva Shey Vwar Ma Village / Kva Shey Village Tract Ku Shey Ywar Ma Village / Kvo Shey Village	Magway T Tha But Kyaw Village / Min Village Tract Magway T Tha Pyay San (South) Village / Tha Pyay San Village Tract* Magway T T Ngar Saung Village / Ngar Saung Village Tract Village / Tha Yet Lay Pin Village Tract Tha Yet Pin Kwet Village / Nan Kat Kyun Village Tract Tha Yet Pin Kwet Village / Nan Kat Kyun Village Tract Yas Kyaw Village / Thit Yar Kauk Village Tha Yet Pin Kwet Village / Tha Yet Lay Pin Village Tract Yas Kyaw Village / Thit Yar Kauk Village Tha Yet Pin Kwet Village / Nan Kat Kyun Village / Tha Yar Haung Kan Village / Tha Yar In Yar Kan Village / Tha Yar Maw Nay Kaw Kan Kan Willage / Tha Yar May Village Tract Nay And Way Kaw Kan Kan War Way Kaw Kan Kan Baung Village Tract Nay And Yar May Kan Kan Kan Baung Village Tract Nay And Yar May May Kaw Kan Kan Baung Village Tract Tha Yar Yar Chin Village Tract Tha Myar Kin Village / Tha Myar Willage / Tha Myar Willage / Tha Yar Chin Village Tract Tha Pyar Yar Willage / Tha Yar Chin Village Tract Tha Pyar Yar Willage / Tha Yar Chin Village Tract An Shey Ka Paing Village / Tha Shey Ka Paing Village / Tha Myar Yar War Village / Tha War Than War War War War War War War War Wa

Magway Region Seikphyu T Magway Region Seikphyu C Magway Region Sinbaungwe T Magway Region Sinbaungwe C Magway Region Sinbaungwe T	T C T	Ywar Ma (South) Village / Ywar Ma Village Tract Zee Kat Village / Chin Taung Village Tract Ah Lel Kan Village / Ma Gyi Kan Village Tract
Magway Region Sinbaungwe T Magway Region Sinbaungwe C	Т	
Magway Region Sinbaungwe T Magway Region Sinbaungwe C		
Magway Region Sinbaungwe C	С	7 th Let Rail Village / Fla Cyr Rail Village Frace
		Aye Ka Rit Village / Aye Ka Rit Village Tract
Magway Region Sinhaungwe T		Chaung Kauk Village / Chaung Kauk Village
I SIIIDAUII T	Т	Tract
Magway Region Sinbaungwe T	Т	Htein Inn Village / Htein Inn Village Tract
Magway Region Sinbaungwe T	Т	Kyar Inn Village / Kyar Inn Village Tract
		Kyaung Kone Village / Kyaung Kone Village
Magway Region Sinbaungwe T	Т	Tract
Magway Region Sinbaungwe T	Т	Kyaw Thar Village / Le Zin Village Tract
Magway Region Sinbaungwe T	Т	Let Pan Village / Let Pan Village Tract
Magway Region Sinbaungwe T	Т	Ma Gyi San Village / Lel Kyoe Village Tract
Magway Region Sinbaungwe T	Т	Ma Gyi Yin Village / Let Pan Village Tract
Magway Region Sinbaungwe T	Т	Ngan Pyar Village / Ngan Pyar Village Tract
<u> </u>		Sa Par Yin Htwin Village / Shwe Pan Taw
Magway Region Sinbaungwe C	С	Village Tract
		Shwe Pan Taw Village / Shwe Pan Taw Village
Magway Region Sinbaungwe C	С	Tract
		Swei Kyoe Village / Zaung Chan Taung
Magway Region Sinbaungwe C	С	Village Tract
		Thar Poe Village / Sit Say Chaung Village
Magway Region Sinbaungwe T	Т	Tract
		Zaung Chan Taung Village / Zaung Chan
Magway Region Sinbaungwe T	Т	Taung Village Tract
		Ah Shey Kone Village / Ah Shey Kone Village
Magway Region Yenangyaung T	Т	Tract
		Bu Kyun (East) Village / Bu Kyun Village
Magway Region Yenangyaung T	Τ	Tract
		Gyoke Pin Village / Thone Se Chauk Village
Magway Region Yenangyaung C	С	Tract
Magway Region Yenangyaung T	T	Hpan Khar San Village / Kan Gyi Village Tract
		Ku Lar Kone Village / Hpaung Ka Taw Village
Magway Region Yenangyaung T	Т	Tract
		Kyee Myint Village / Thone Se Chauk Village
Magway Region Yenangyaung T	Т	Tract
		Nyaung Zauk Chaung Village / Thone Se
Magway Region Yenangyaung T	Т	Chauk Village Tract
		Oe Bo Village / Thone Se Chauk Village
Magway Region Yenangyaung C	С	Tract
Magway Region Yenangyaung T	Т	Pay Taw Village / Wet Ma Sut Village Tract
Magway Region Yenangyaung T	Т	Sar Taing Village / Sar Taing Village Tract
		Thit Hpyu Pin Village / Oke Shit Kone Village
Magway Region Yenangyaung C	С	Tract
		Thu Htay Kone Village / Wet Lut Village
Magway Region Yenangyaung T	T	Tract
		U Yin Su Village / Thone Se Chauk Village
Magway Region Yenangyaung T	Т	Tract
		Wet Gaung Village / Sein Pan Pin Village
Magway Region Yenangyaung T	Т	Tract
Magway Region Yenangyaung T	Т	Zee Cho Pin Village / In Taw Village Tract
Mandalay Region Meiktila T	Т	Ah Lel Village / Ah Lel Village Tract
Mandalay Region Meiktila T	Т	Chauk Pin Village / Taw Ma Village Tract
	_	Chaung Gwa Village / Shan Ma Nge Village
Mandalay Region Meiktila T	T	Tract
Mandalay Region Meiktila C	С	Da Hat Tan Village / Kyauk Hpu Village Tract
Mandalay Region Meiktila T	Т	Gway Aing Village / Gway Aing Village Tract
		Gway Tauk Kone Village / Zaung Chan Kone
Mandalay Region Meiktila T	Т	Village Tract
		Hlyaw Hpyu Kan Village / Shaw Hpyu Kan
Mandalay Region Meiktila T	С	Village Tract

				Hpan Khar Kone Village / Sat Pyar Kyin		
Mandalay Region	Meiktila	С	С	Village Tract		
Mandalay Region	Meiktila	Т	Т	Inn Pin Wa Village / Yae Wai Village Tract		
				Kan Char (South) Village / Kyauk Hpu Village		
Mandalay Region	Meiktila	Т	Т	Tract		
M 11 B :	NA SLOS	_	_	Koke Ko Kone Village / Koke Ko Kone		
Mandalay Region	Meiktila	T	T	Village Tract		
Mandalay Region	Meiktila	С	С	Kyaung Village / Kyaung Village Tract		
Mandalay Pagion	Meiktila	т	Т	Kyee Thar Aint Village / Tha Yet Pin Village Tract		
Mandalay Region	Fielkula	'	Į.	Lu Khin Gyi Village / Kywe Ta Lin Village		
Mandalay Region	Meiktila	т	Т	Tract		
Mandalay Region	Meiktila	C	C	Min Te Kone Village / Ka Hpyu Village Tract		
Mandalay Region	Meiktila	T	T	Myauk Lel Village / Myauk Lel Village Tract		
		-		Nyaung Kan Village / Nyaung Kan Village		
Mandalay Region	Meiktila	Т	С	Tract		
, <u>, , , , , , , , , , , , , , , , , , </u>				Nyaung Kone (East) Village / Kan Ni Village		
Mandalay Region	Meiktila	Т	Т	Tract		
				Nyaung Kone Village / Ma Gyi Su Village		
Mandalay Region	Meiktila	Т	Т	Tract		
				Nyaung Pin Thar (South) Village / Kywe Kan		
Mandalay Region	Meiktila	С	С	Village Tract		
		_	_	Nyaung Zauk Village / Nyaung Zauk Village		
Mandalay Region	Meiktila	T	<u> </u>	Tract		
Mandalay Region	Meiktila	T	<u>T</u>	Oh Ma Twayt Village / Mway Village Tract		
Mandalay Region	Meiktila	Т	Т	Oke Kyin Village / Hta Mon Kan Village Tract		
Mandalay Dagian	Maileila		С	Oke Myay Kan Village / Ga Lon Kone Village Tract		
Mandalay Region Mandalay Region	Meiktila Meiktila	C T	T	Pan Thwin Village / Kwet Nge Village Tract		
Mandalay Region	Meiktila	 '	<u>'</u> 	Sat Khin Pauk Village / Kan Thar Village Tract		
Mandalay Region	Meiktila	 	<u>'</u> 	Set Pin Taung / Hta Mon Kan Village Tract		
Mandalay Region	Meiktila	Ċ		Sin Myee Village / Se Kone Village Tract		
Mandalay Region	Meiktila	С	С	Tet Po Village / Mei Za Li Kone Village Tract**	Mei Za Li Kone Village/ Mei Za Li Kone Village Tract	Replacement Village (original list had two same village)
Mandalay Region	Meiktila	т	Т	Tet Poe Village / Mei Za Li Kone Village Tract		
				Tha Pyay Pin Village / Koke Ko Kone Village		
Mandalay Region	Meiktila	Т	T	Tract		
				Than Bo Village / Than Bo U Yin Village		
Mandalay Region	Meiktila	T	T	Tract		
Mandalay Region	Meiktila	С	С	Thee Kone Village / Thee Kone Village Tract		
Mandalay Dagian	Maileila	Т	Т	Thee Pin Kone Village / Thee Pin Kone		
Mandalay Region	Meiktila	'	'	Village Tract Yone Taw Gyi Village / Yone Taw Gyi Village		
Mandalay Region	Meiktila	т	Т	Tract		
Mandalay Region	Myingyan	C	Ċ	Ah Neint Village / Thar Paung Village Tract		
Tiaridalay region	1 1/1118/411			Aung Pyay Soe Village / Kun Thee Pin (Lay		
Mandalay Region	Myingyan	Т	Т	Ein Tan) Village		
Mandalay Region	Myingyan	Т	Т	Aye Village / Aye Village Tract		
, ,	, 0,			Bawt Lone Village / Kun Thee Pin (Lay Ein		
Mandalay Region	Myingyan	Т	Т	Tan) Village Trac		
				Chaung Daung (South) Village / Chaung		
Mandalay Region	Myingyan	С	С	Daung Village Tract		
				Gaung Kwe Village / Gaung Kwe Village		
Mandalay Region	Myingyan	С	С	Tract		
Mandalay Region	Myingyan	Т	Т	Gint Ge Village / Gint Ge Village Tract		
			_	Hta Naung Pin Su (South) Village / Zee Taw		
Mandalay Region	Myingyan	T	<u>T</u>	Village Tract		ļ
Mandalay Region	Myingyan	Т	Т	Htein Pan Village / Htein Pan Village Tract		

	1			In Gyin Pin Village / Kun Thee Pin (Lay Ein	
Mandalay Dagian	Mineran	₊	_		
Mandalay Region	Myingyan	T	<u>T</u>	Tan) Village Tr	
Mandalay Region	Myingyan	T	<u>T</u>	Kaing Village / Kaing Village Tract	
Mandalay Region	Myingyan	T	<u> </u>	Kan Swei Village / Kan Swei Village Tract	
Mandalay Region	Myingyan	T	<u>T</u>	Khin Ma Kan Village / Thin Pyun Village Tract	
Mandalay Region	Myingyan	T	T	Koke Ke Village / Koke Ke Village Tract	
Mandalay Region	Myingyan	С	С	Kun Saik Village / Kun Saik Village Tract	
			_	Kun Thee Pin (Lay Ein Tan) Village / Kun	
Mandalay Region	Myingyan	С	C	Thee Pin (Lay Ein	
Mandalay Region	Myingyan	Т	Т	Kyar Taing Village / Kyar Taing Village Tract	
			_	Kyauk Yan Village / Chaung Daung Village	
Mandalay Region	Myingyan	С	С	Tract	
				Kyet Shar Village / Kun Thee Pin (Lay Ein	
Mandalay Region	Myingyan	Т	Т	Tan) Village Trac	
				Let Pan Pin Village / Kun Thee Pin (Lay Ein	
Mandalay Region	Myingyan	Т	Т	Tan) Village Tr	
				Lint Gyi (South) Village / Lint Gyi Village	
Mandalay Region	Myingyan	Т	Т	Tract	
Mandalay Region	Myingyan	Т	Т	Mee Pauk Village / Mee Pauk Village Tract	
				Myauk Kyun Village / Thar Paung Village	
Mandalay Region	Myingyan	С	С	Tract	
				Myo Gyi Kone Village / Ta Loke Myo Village	
Mandalay Region	Myingyan	С	С	Tract	
Mandalay Region	Myingyan	Т	Т	Ngar Nan Village / Ngar Nan Village Tract	
Mandalay Region	Myingyan	Т	Т	Pat Tar Village / Thar Paung Village Tract	
Mandalay Region	Myingyan	Т	Т	Pin Lel Village / Pin Lel Village Tract	
Mandalay Region	Myingyan	Т	Т	Pyar Village / Pyar Village Tract	
,	7 87			Seik Kone Village / Kyee Pin Kan Village	
Mandalay Region	Myingyan	Т	Т	Tract	
Mandalay Region	Myingyan	Т	T	Shar Taw Village / Shar Taw Village Tract	
1 14114414 1 1081011	/8/	· ·	•	Shwe Bon Thar Village / Pyawt (Shwe Bon	
Mandalay Region	Myingyan	Т	Т	Thar) Village Tract	
Tiaridalay region	1 1/11/8/411	•	•	Taung Kyun Village / Thar Paung Village	
Mandalay Region	Myingyan	Т	Т	Tract	
Tiaridalay region	1 1/11/8/411	•	•	Taung Poet Village / Hta Naung Kone Village	
Mandalay Region	Myingyan	Т	Т	Tract	
Mandalay Region	Myingyan	T	T	Taw Pu Village / Taw Pu Village Tract	
Mandalay Region	Myingyan	C	C	Te Kone Village / Thar Paung Village Tract	
Mandalay Region	Myingyan	T	T	Thein Taing Village / Kan Taw Village Tract	
Mandalay Region	Myingyan	c	C	Thit Yon Village / Thit Yon Village Tract	
Tiandalay Region	Tiyiligyali	+ -		Tu Ywin Bo Village / Tu Ywin Bo Village	
Mandalay Region	Mylinguan	С	С	Tract Turinge / Turinge	
Mandalay Region	Myingyan	C		Ye Taing Village / Ye Taing Village Tract	
Mandalay Region	Myingyan	T	T	Yon Htoe Village / Yon Htoe Village Tract	
Mandalay Region	Myingyan	!	I		
Mandalay Paris	Myingran		C	Ywar Si (South) Village / Ywar Si Village	
Mandalay Region	Myingyan	C T	<u>C</u>	Tract Ywar Thar Village / Ba Lon Village Tract	
Mandalay Region	Myingyan	1	Т		
Maradalas Bord	Musica -	_	-	Ywar Thar Yar Village / Ywar Thar Yar	
Mandalay Region	Myingyan	T	<u>T</u>	Village Tract	
Sagaing Region	Monywa	T	T	Aung Thar Village / Aung Thar Village Tract	
Sagaing Region	Monywa	Т	Т	Bu Ba Village / Bu Ba Village Tract	
			_	Bu Taung Kan Village / Bu Taung Kan Village	
Sagaing Region	Monywa	Т	Т	Tract	
		_	_	Hpan Khar Kyin Village / Hpan Khar Kyin	
Sagaing Region	Monywa	Т	Т	Village Tract	
	1		_	Hta Naung Taw (South) Village / Hta Naung	
Sagaing Region	Monywa	Т	Т	Taw Village Tract	
	1		_	Ku Taw Pa Lin (Pu Taw Pa Lin) Village / Min	
Sagaing Region	Monywa	Т	T	Village Tract	
Sagaing Region	Monywa	С	С	Kya Paing Village / Kya Paing Village Tract	
	1,,		_	Kyauk Kar (South) Village / Kyauk Kar	
Sagaing Region	Monywa	Т	Т	(South) Village Tract	

Sagaing Region					Kyauk Khwet Village / Taung Kyar Village	
Sagaing Region	Sagaing Region	Monywa	т	Т		
Sagaing Region Monywa T T Village Trace Sagaing Region Monywa C C Trace Sagaing Region Monywa T T Kyun Kow Village / Kaw La Pya Village Tract Sagaing Region Monywa T T Kyun Gyr (South) Village / Kyun Cyri Village Sagaing Region Monywa T T T Trace Sagaing Region Monywa C C Lin Pin Wa Village / Kyun La Pya Village Tract Sagaing Region Monywa T T Piling Tract My Yoe Taw (North) Village / Mar Yoe Taw Sagaing Region Monywa T T Piling Tract My Yoe Taw (North) Village / Mar Yoe Taw Sagaing Region Monywa C C Lin Pin Vwa Village Tract Sagaing Region Monywa C C C Hon Finyin Tana Boke Day Village Tract Sagaing Region Monywa C C Pin Fin Village / Millage / M	Gugunig Hogieni	1 1011/114	•	-		
Sagaing Regon Monywa C C C Tract Sagaing Regon Monywa T T T K, Kone Village I Kyaung Kone Village I Sagaing Regon Monywa T T T T K, Kone Village I Kyau La Pya Village Tract Sagaing Regon Monywa T T T T Village I Kyaun Yoar Thirt Village I Kyaun Yoar Yoa Thirt Village I Kyaun Yoar Yoar Yoar Yoar Yoar Yoar Yoar Yoar	Sagaing Region	Monywa	т	Т		
Sagaing Region	3 - 6 - 6 - 6	7				
Sagaing Regon Monywa T T K, Kone Willage / Kaw La Pya Village rinact Sagaing Regon Monywa T T T Tract Sagaing Regon Monywa T T T Village Tract Sagaing Regon Monywa T T Village Tract Sagaing Regon Monywa T T Village Tract Sagaing Regon Monywa T T T Min Village I Ma Village Tract Sagaing Regon Monywa C C Pulke Pin Village / No Yway Village / Phy Ne Sagaing Regon Monywa T T Shie Se Willage / Mon Yway Village Tract Sagaing Regon Monywa T T Shie Se Willage / Mon Yway Village Tract Sagaing Regon Mon	Sagaing Region	Monywa	С	С		
Sagaing Region					Kyi Kone Village / Kaw La Pya Village Tract	
Sagaing Region Monywa T T Tract Sagaing Region Monywa T T Kyun Ywar Thit Village Kyun Ywar Thit Sagaing Region Monywa C C Le In Pin Wa Village Ma Au Village Ma Yoe Taw Sagaing Region Monywa T T Village Tract Sagaing Region Monywa T T Village Ma Village Ma Yoe Taw Sagaing Region Monywa C C University of Many Village May Ne Sagaing Region Monywa C C Mon Hynry In Than Boke Day Village May Ne Sagaing Region Monywa C C Monywa Village Mon Yway Village Fract Sagaing Region Monywa C C Monywa Village Mon Yway Village Fract Sagaing Region Monywa T T Shaw Son Willage Phak Pin Village Pract Sagaing Region Monywa T T Shaw Son Willage Phak Au Village Tract Sagaing Region Monywa T T Tay Fart Son Willage Phak Pin Village Tract Sagaing Region <td>0 0 0</td> <td>,</td> <td></td> <td></td> <td></td> <td></td>	0 0 0	,				
Sagaing Region	Sagaing Region	Monywa	Т	Т		
Sagaing Region Monyva C C Lin Pin Wa Village / Ma Yu Village / Ma Yoe Taw Sagaing Region Monyva T T Ma Yoe Taw (North) Village / Ma Yoe Taw Sagaing Region Monyva T T Milage Tract Sagaing Region Monyva C C Village I Man Yeay Village / May Ne Sagaing Region Monyva C C Village Tract Sagaing Region Monyva C C Village Tract Sagaing Region Monyva C C Pub Ren Village / Mon Yeay Village Tract Sagaing Region Monyva T T Shive Son Village I Plak Pin Village Tract Sagaing Region Monyva T T Shive Son Village I Plak Au Village Tract Sagaing Region Monyva T T Tamar Yar Son Village I Plak Au Village Tract Sagaing Region Monyva T T Tamar Yar Son Village I Plak Au Village Tract Sagaing Region Monyva T T Tamar Yar Son Village I Plak Au Village Tract Sagaing Region Mo		•			Kyun Ywar Thit Village / Kyun Ywar Thit	
May Poe Taw May Poe Taw May Poe Taw May Poe Taw	Sagaing Region	Monywa	Т	Т	Village Tract	
Sagaing Region	Sagaing Region	Monywa	С	С	Lin Pin Wa Village / Ma Au Village Tract	
Sagaing Region					Ma Yoe Taw (North) Village / Ma Yoe Taw	
Monywa	Sagaing Region	Monywa	Т	Т	Village Tract	
Sagaing Region		Monywa	Т	Т	Min Village / Min Village Tract	
Sagaing Region Monywa C C Mon Yway Village Mon Yway Village Tract					Moe Hnyin Than Boke Day Village / Myay Ne	
Sagaing Region	Sagaing Region	Monywa	С	С		
Sagaing Region Monywa C C Village Tract Sagaing Region Monywa C C C Pauk Pin Village / Pauk Pin Village Tract Sagaing Region Monywa T T T Shit Se Village / Pauk Pin Village Tract Sagaing Region Monywa T T T Shive Son Village / Pau Vil Kone Village Tract Sagaing Region Monywa T T T T T T T T T T T T T T T T T T T T	Sagaing Region	Monywa	С	С	Mon Yway Village / Mon Yway Village Tract	
Sagaing Region Monywa C C Pauk Pin Village Pauk Pin Village Tract					Nyaung Hpyu Pin Village / Nyaung Hpyu Pin	
Sagaing Region Monywa T T Shit Se Village Mon Yway Village Tract		Monywa				
Sagaing Region Monywa T T T Shwe Son Village / Ma Au Village Tract Sagaing Region Monywa T T T Taung Pon Village / Pu Yit Kone Village Tract Sagaing Region Monywa T T T Taung Pon Village / Pu Yit Kone Village Tract Sagaing Region Monywa T T T Tha Man Tar Village / Kywe Ye Village Tract Sagaing Region Monywa T T Tha Man Tar Village / Kywe Ye Village Tract Sagaing Region Monywa T T Tha Man Tar Village / Kywe Ye Village Tract Sagaing Region Monywa T T Thar Yar Su Village / Kyaung Kone Village Sagaing Region Monywa T T Tract Sagaing Region Monywa T T Tract Sagaing Region Monywa T T T Yaung Taw Tone Village / Yaung Taw Tone Village Tract Sagaing Region Monywa T T T Village Fract Sagaing Region Monywa T T T Village Fract Sagaing Region Monywa T T T Village Tract Sagaing Region Yinmabin T T T Chaung Kauk Village / Sone Kyin Village Sagaing Region Yinmabin T T Chaung Kauk Village / Tar Wa Village Tract Sagaing Region Yinmabin T T T Chaung Kauk Village / Tar Wa Village Tract Sagaing Region Yinmabin T T T Chaung Kauk Village / Tar Wa Village Tract Sagaing Region Yinmabin T T T In Taw Yillage / Sone Chaung Village Sagaing Region Yinmabin C C C Tract Sagaing Region Yinmabin T T T In Taw Yillage / Tar Wa Village Tract Sagaing Region Yinmabin C C C Kan Su Village / Isan Bway Village Tract Sagaing Region Yinmabin C C C Kan Su Village / Isan Bway Village Tract Sagaing Region Yinmabin T T T Lel Ngauk Village Tract Sagaing Region Yinmabin C C C Kan Su Village / Isan Bway Village Tract Sagaing Region Yinmabin T T T Lel Ngauk Village Tract Sagaing Region Yinmabin C C C Main Mak Loke Village / Nyaung Kaing Village Tract Sagaing Region Yinmabin C C C Main Mak Over Village / Mauk Loke Village Tract Sagaing Region Yinmabin T T T Lel Ngauk Village / Min Kan Gyi Village Sagaing Region Yinmabin T T T	Sagaing Region	Monywa	С			
Sagaing Region Monywa T T T Taung Pon Willage / Teu Yir Kone Willage Tract Sagaing Region Monywa T T T Taung Pon Willage / Teu Kopi Kone Sagaing Region Monywa T T T Tha Man Tar Village / Kywe Ye Village Tract Than Man Tar Village / Kywe Ye Village Tract Than Yar Su Village / Kywe Ye Village Tract Than Yar Su Village / The Kei Kyin Village Sagaing Region Monywa T T T Than Yar Su Village / The Kei Kyin Village Sagaing Region Monywa T T T Tract Sagaing Region Monywa T T T Willage / The Kei Kyin Village / Than Wawa Kyin Village / Tract Sagaing Region Monywa T T Village / Tract Sagaing Region Monywa T T Village / Tract Sagaing Region Monywa T T Village Tract Sagaing Region Monywa T T Village Tract Sagaing Region Monywa C C C Tract Sagaing Region Monywa C C C Tract Sagaing Region Yinmabin T T T Willage / Sone Kyin Village / S		Monywa			Shit Se Village / Mon Yway Village Tract	
Sagaing Region Monywa T T Village Tract Sagaing Region Monywa T T T T Than Han Tar Village Kywe Ye Village Tract Than Yar Su Village Kywe Ye Village Than Yar Su Village Than Ye Village Than Yar Su Village Than Ke Ke Kyin Village Than Yar Su Village Than Ye We Ye		Monywa	Т	Т	Shwe Son Village / Ma Au Village Tract	
Sagaing Region Monywa T T T Na Man Tar Village Tract Sagaing Region Monywa T T T Tha Man Tar Village / Kywe Ye Village Tract Thar Yar Su Village / Kyaung Kone Village Sagaing Region Monywa T T T Tract Sagaing Region Monywa T T T Syin Village / Thet Kei Kyin Village Sagaing Region Monywa T T T Syin Village I Tract Sagaing Region Monywa T T T Village Tract Sagaing Region Monywa C C C Tract Sagaing Region Monywa C C C Tract Sagaing Region Yinmabin T T T Chanung Kauk Village / Sone Kyin Village Sagaing Region Yinmabin C C C Tract Sagaing Region Yinmabin C C C Pyoke) Village / Tar Way Village Tract Sagaing Region Yinmabin T T T In Tax Village / Tract Sagaing Region Yinmabin C C C Pyoke) Village / Tract Sagaing Region Yinmabin T T T In Tax Village / Tract Sagaing Region Yinmabin C C C Kan Su Village / Bant Bway Village Tract Sagaing Region Yinmabin C C C Kan Su Village / Bant Bway Village Tract Sagaing Region Yinmabin T T T In Tax Village / Tract Sagaing Region Yinmabin C C C Kan Su Village / Bant Bway Village Tract Sagaing Region Yinmabin T T T In Tax Village / Bant Bway Village Tract Sagaing Region Yinmabin C C C Kan Su Village / Bant Bway Village Tract Sagaing Region Yinmabin C C C Kan Su Village / Bant Bway Village Tract Sagaing Region Yinmabin C C C Kan Su Village / Bant Bway Village Tract Sagaing Region Yinmabin C C C Mauk Loke Village / Bant Bway Village Tract Min Kan Gyi Village / Kyau Village Tract Sagaing Region Yinmabin C C C Mauk Loke Village / Mauk Loke Village Tract Sagaing Region Yinmabin T T T Lel Ngauk Village / Mauk Loke Village Tract Sagaing Region Yinmabin T T T T T T T T T T T T T T T T T T T	Sagaing Region	Monywa	Т	Т		
Sagaing Region Monywa T T T Tha Man Tar Village / Kywe Ye Village Tract Thar Yar Su Village / Kyaung Kone Village Sagaing Region Monywa T T T Tract Sagaing Region Monywa T T T Tract U Thar Kei Kyin Village / The Kei Kyin Village Sagaing Region Monywa T T T Tract U Thar Pon Kaing (East) Village / Kha Wea Kyin Village Tract Vaung Taw Tone Village / Yaung Taw Tone Sagaing Region Monywa C C C Tract Sagaing Region Monywa C C C Tract Sagaing Region Yinmabin T T T Chaung Kauk Village / Sane Kyin Village Sagaing Region Yinmabin C C C Tract Sagaing Region Yinmabin C C C Tract Hata Yaw Kyin Village / Taung Pu (Kyauk Sagaing Region Yinmabin C C C Kan Su Village / Taut Su Village Tract Sagaing Region Yinmabin C C C Kan Su Village / Sane Chaung Village Tract Sagaing Region Yinmabin C C C Kan Su Village / Taut Su Village Tract Sagaing Region Yinmabin C C C Kan Su Village / Sane Kyin Village Tract Sagaing Region Yinmabin C C C Kan Su Village / Taung Pu (Kyauk Sagaing Region Yinmabin C C C Kan Su Village / Taung Pu (Kyauk Sagaing Region Yinmabin C C C Kan Su Village / Sane Kyin Village Tract Sagaing Region Yinmabin C C C Kan Su Village / Taung Pu (Kyauk Sagaing Region Yinmabin C C C Kan Su Village / Taung Pu (Kyauk Sagaing Region Yinmabin C C C Kan Su Village / Sane Kyin Village Tract Sagaing Region Yinmabin C C C Kan Su Village / Hat Na Way Village Tract Sagaing Region Yinmabin T T T Tact Sagaing Region Yinmabin C C C Kan Su Village / Sane Kyin Village Tract Sagaing Region Yinmabin C C C Mauk Loke Village / Kyau Wayung Kaing Village Tract Sagaing Region Yinmabin C C C Mauk Loke Village / Mauk Loke Village Tract Sagaing Region Yinmabin T T T Lei Naguk Village / Mauk Loke Village Tract Sagaing Region Yinmabin T T T Tact Sagaing Region Yinmabin T T T Tact Sagaing Region Yinmabin T T T Tact Sagaing Region Yinmabin T T T Moy Ogi Village / Min Kan Ogi Village Tract Sagaing Region Yinmabin T T T Min Zu Village / Min Kan Ogi Village Tract Sagaing Region Yinmabin T T T Min Zu Village / Min Zu Village Tract Sa						
Sagaing Region Monywa T T T Tract Sagaing Region Monywa T T T Tract Ther Kei Kyin Village Thet Village Thet Thet Theta Theta Village		Monywa				
Sagaing Region Monywa T T T Tract Sagaing Region Monywa T T T Tract Sagaing Region Monywa T T T T Tract Sagaing Region Monywa T T T T Tract Sagaing Region Monywa T T T T T Tract Sagaing Region Monywa T T T T Sylidge / Tract Sagaing Region Monywa T T T T Sylidge / Tract Sagaing Region Monywa T T T Sylidge / Tract Sagaing Region Monywa C C C Tract Sagaing Region Monywa C C C Tract Sagaing Region Yinmabin T T T Sagaing Region Yinmabin C C C Tract Sagaing Region Yinmabin C C C Sayah Sylidge / Sone Kyin Village / Mank Loke Village / Sone Kyi	Sagaing Region	Monywa	Т	Т		
Sagaing Region Monywa T T T Tract Sagaing Region Monywa T T T Tract Sagaing Region Monywa T T T T Styin Village / Kha Wea					Thar Yar Su Village / Kyaung Kone Village	
Sagaing Region Monywa T T Tract Sagaing Region Monywa T T Tract Sagaing Region Monywa T T Yaung Taw Tone Village Yaung Taw Tone Sagaing Region Monywa C C Tract Sagaing Region Monywa C C Tract Sagaing Region Yinmabin T T Village Tract Sagaing Region Yinmabin T T T Yillage Tract Sagaing Region Yinmabin C C Tract Sagaing Region Yinmabin T T C C Anay (North) Village Bant Bway Sagaing Region Yinmabin T T C C D Anay (North) Village Fant Bway Sagaing Region Yinmabin T T C C Anay (North) Village Taw Village Tract Sagaing Region Yinmabin T T C C Anay (North) Village Tract Sagaing Region Yinmabin C C Tract Sagaing Region Yinmabin T T T T In Taw Village Taung Pu (Kyauk Sagaing Region Yinmabin T T T T In Taw Village Tract Sagaing Region Yinmabin C <td>Sagaing Region</td> <td>Monywa</td> <td>Т</td> <td>Т</td> <td></td> <td></td>	Sagaing Region	Monywa	Т	Т		
Sagaing Region Monywa T T T Sulfar Pon Kaing (East) Village / Kha Wea Kyin Village / Trac Yaung Taw Tone Village / Yaung Taw Tone Village / Tract Za Loke (West) Village / Za Loke Village Tract Za Loke (West) Village / Za Loke Village Tract Za Loke (West) Village / Za Loke Village Tract Za Loke (West) Village / Za Loke Village Tract Za Loke (West) Village / Za Loke Village Tract Za Loke (West) Village / Za Loke Village Tract Za Loke (West) Village / Za Loke Village Tract Za Loke (West) Village / Za Loke Village Tract Za Loke (West) Village / Za Loke Village / Za Lo						
Sagaing Region Monywa T T T Kyin Village Trac Yaung Taw Tone Village Yaung Taw Tone Vallage Tract Sagaing Region Monywa C C C Sagaing Region Monywa C C C C Bant Bway (North) Village Bant Bway Sagaing Region Yinmabin T T Sagaing Region Yinmabin T T Sagaing Region Yinmabin T Sagaing Region Yinmabin C C C Sagaing Region Yinmabin C C C Tract Sagaing Region Yinmabin C C C Tract Sagaing Region Yinmabin C C C Tract Sagaing Region Yinmabin C C C Pyoke) Village Taung Pu (Kyauk Sagaing Region Yinmabin C C C Kan Su Village Taut Byar Village Tract Sagaing Region Yinmabin C C C Kan Su Village Tant Byar Village Tract Sagaing Region Yinmabin C C C Kyat Village Tant Byar Village Tract Sagaing Region Yinmabin C C C Kyat Village Tant Byar Village Tract Sagaing Region Yinmabin C C C Kyat Village Tant Byar Village Tract Sagaing Region Yinmabin C C C Kyat Village Tant Byar Village Tract Sagaing Region Yinmabin C C C Kyat Village Tant Byar Village Tract Sagaing Region Yinmabin C C C Kyat Village Tant Byar Village Tract Sagaing Region Yinmabin C C C Kyat Village Tant Byar Village Tract Sagaing Region Yinmabin C C C Kyat Village Tant Byar Village Tract Sagaing Region Yinmabin C C C Kyat Village Tant Byar Village Tract Sagaing Region Yinmabin C C C Kyat Village Tant Byar Village Tract Sagaing Region Yinmabin C C C Kyat Village Tant Byar Village Tract Sagaing Region Yinmabin C C C Maluk Loke Village Tract Sagaing Region Yinmabin C C C Maluk Loke Village Tant Byar Village Tract Sagaing Region Yinmabin C C C Maluk Loke Village Tant Byar Village Sagaing Region Yinmabin C C C Min Ma Kone Village Min Kan Gyi Village Sagaing Region Yinmabin T T Min Zu Village Min Zu Village Tract Sagaing Region Yinmabin T T Min Zu Village Min Zu Village Tract Sagaing Region Yinmabin T T Min Zu Village Min Zu Village Tract Sagaing Region Yinmabin T T Min Zu Village Min Zu Village Tract Sagaing Region Yinmabin T T	Sagaing Region	Monywa	Т	Т		
Sagaing Region Monywa T T T Wilage Tract Sagaing Region Monywa C C C Tract Sagaing Region Yinmabin T T T Chaung Village / Sone Kyin Village Sagaing Region Yinmabin C C C Tract Sagaing Region Yinmabin T T T Chaung Village / Sone Kyin Village Sagaing Region Yinmabin C C C Tract Sagaing Region Yinmabin C C C Ran Sullage / Taung Pu (Kyauk Pyoke) Village Tract Sagaing Region Yinmabin C C C Kan Sul Village / Let Ka Byar Village Tract Sagaing Region Yinmabin C C C Kan Sul Village / Bant Bway Village Tract Sagaing Region Yinmabin C C C Kan Sul Village / Nyaung Kaing Village Tract Sagaing Region Yinmabin C C C Kyat Village / Nyaung Kaing Village Tract Sagaing Region Yinmabin C C C Kyat Village / Kyat Village Tract Sagaing Region Yinmabin C C C Man Sullage / Nyaung Kaing Village Tract Sagaing Region Yinmabin C C C Man Sullage / Let Ngauk Village Tract Sagaing Region Yinmabin C C C Man Sullage / Kyat Village Tract Sagaing Region Yinmabin C C C Man Sullage / Kyat Village Tract Sagaing Region Yinmabin C C C Man Sullage / Kyat Village Tract Let Khoke Pin Village / Let Ngauk Village Tract Sagaing Region Yinmabin C C Mauk Loke Village / Mank Loke Village Tract Sagaing Region Yinmabin C C Mauk Loke Village / Min Kan Gyi Village Sagaing Region Yinmabin C C Min Ma Kone Village / Min Kan Gyi Village Tract Sagaing Region Yinmabin T T Min Zu Village / Min Zu Village Tract Sagaing Region Yinmabin T T Min Zu Village / Min Zu Village Tract Sagaing Region Yinmabin T T Min Zu Village / Min Zu Village Tract Sagaing Region Yinmabin T T Min Zu Village / Min Zu Village Tract Sagaing Region Yinmabin T T Min Zu Village / Min Zu Village Tract			_	_		
Sagaing Region Monywa C C C Tract Sagaing Region Monywa C C C Tract Sagaing Region Yinmabin T T C Sagaing Region Yinmabin C C C Tract Sagaing Region Yinmabin C C C Kan Su Village / Taur ya Village Tract Sagaing Region Yinmabin C C C Kan Su Village / Bant Bway Village Tract Sagaing Region Yinmabin C C C Kan Su Village / Let Ka Byar Village Tract Sagaing Region Yinmabin C C C Kan Su Village / Sone Kyin Village Tract Sagaing Region Yinmabin C C C Kan Su Village / Bant Bway Village Tract Sagaing Region Yinmabin T T T Tract Sagaing Region Yinmabin C C C Kan Su Village / Sone Village Tract Sagaing Region Yinmabin T T T Let Ngauk Village Tract Sagaing Region Yinmabin C C C Kyat Village / Let Ka Pyar Village Tract Sagaing Region Yinmabin C C C Kyat Village / Let Ngauk Village Tract Sagaing Region Yinmabin C C C Kyat Village / Let Ngauk Village Tract Sagaing Region Yinmabin C C C Kyat Village / Let Ngauk Village Tract Let Khoke Pin Village / Let Ngauk Village Tract Sagaing Region Yinmabin C C Mauk Loke Village / Let Ngauk Village Tract Let Khoke Pin Village / Let Ngauk Village Tract Min Kan Gyi Village / Mauk Loke Village Tract Min Kan Gyi Village / Min Kan Gyi Village Sagaing Region Yinmabin C C Min Ma Kone Village / Min Kan Gyi Village Tract Sagaing Region Yinmabin T T Myo Gyi Village / Myo Gyi Village Tract Sagaing Region Yinmabin T T Myo Gyi Village / Myo Gyi Village Tract Sagaing Region Yinmabin T T Myo Gyi Village / Myo Gyi Village Tract	Sagaing Region	Monywa	Т	Т		
Sagaing Region Monywa C C C Bant Bway (North) Village / Za Loke Village / Sa Loke Village / Sa Loke Village / Sa Loke Village / Sant Bway (North) Village / Bant Bway (North) Village / Sant Bway Village / Sant Sant Sant Sant Sant Sant Sant Sant			_	_		
Sagaing Region Monywa C C C Tract Sagaing Region Yinmabin T T T Village Tract Sagaing Region Yinmabin C C C Tract Sagaing Region Yinmabin T T T Chaung Kauk Village / Tar Wa Village Tract Sagaing Region Yinmabin C C C Pyoke) Village / Taung Pu (Kyauk Pyoke) Village Tract Sagaing Region Yinmabin C C C Kan Su Village / Taung Pu (Kyauk Pyoke) Village Tract Sagaing Region Yinmabin C C C Kan Su Village / Bant Bway Village Tract Sagaing Region Yinmabin C C C Kwin Sat Village / Taung Pu (Kyauk Pyoke) Village Tract Sagaing Region Yinmabin C C C Kan Su Village / Pant Bway Village Tract Sagaing Region Yinmabin T T T Tract Sagaing Region Yinmabin C C C Kwin Sat Village / Nyaung Kaing Village Tract Sagaing Region Yinmabin T T T Lel Ngauk Village / Nyaung Kaing Village Tract Sagaing Region Yinmabin T T T Lel Ngauk Village / Lel Ngauk Village Tract Sagaing Region Yinmabin C C Mauk Loke Village / Kan Chaung (Aung Moe) Village / Min Kan Gyi Village / Min Kan Gyi Village Tract Sagaing Region Yinmabin T T T Tract Sagaing Region Yinmabin T T T Tract Sagaing Region Yinmabin T T T Min Zu Village / Min Kan Gyi Village Tract Sagaing Region Yinmabin T T T Min Zu Village / Min Zu Village Tract Sagaing Region Yinmabin T T Min Zu Village / Min Zu Village Tract Sagaing Region Yinmabin T T Min Zu Village / Min Zu Village Tract Sagaing Region Yinmabin T T Min Zu Village / Min Zu Village Tract Sagaing Region Yinmabin T T Min Zu Village / Min Zu Village Tract Sagaing Region Yinmabin T T Min Zu Village / Min Zu Village Tract	Sagaing Region	Monywa	' '	I		
Sagaing Region Yinmabin T T Sean Bant Bway (North) Village / Bant Bway Village / Sone Kyin Village Sagaing Region Yinmabin C C C Tract Sagaing Region Yinmabin C C C Tract Gway Chaung Village / Sone Chaung Village Tract Sagaing Region Yinmabin C C C Tract Hta Yaw Kyin Village / Sone Chaung Village / Tract / Sone Chaung Village / Tract / Sone Chaung Village / Tract / Sone Chaung Village / Let Ka Byar Village Tract / Sone Chaung Village / Yinmabin C C C Kwin Sat Village / Sone Chaung Village Tract / Sone Chaung Village / Son	C	M		_		
Sagaing Region Yinmabin T T Village Tract Sagaing Region Yinmabin C C C Tract Sagaing Region Yinmabin T T Chaung Kauk Village / Sone Kyin Village Tract Sagaing Region Yinmabin T T Chaung Kauk Village / Tar Wa Village Tract Sagaing Region Yinmabin C C C Tract Sagaing Region Yinmabin C C C Pyoke) Village / Taung Pu (Kyauk Sagaing Region Yinmabin T T In Taw Village / Let Ka Byar Village Tract Sagaing Region Yinmabin C C C Kan Su Village / Bant Bway Village Tract Sagaing Region Yinmabin C C C Kan Su Village / Nyaung Kaing Village Tract Sagaing Region Yinmabin T T T Tract Sagaing Region Yinmabin T T T Lel Ngauk Village / Kyat Village Tract Sagaing Region Yinmabin C C C Kyat Village / Kyat Village Tract Sagaing Region Yinmabin T T T Lel Ngauk Village / Let Ngauk Village Tract Sagaing Region Yinmabin C C C Kyat Village / Kyat Village Tract Sagaing Region Yinmabin T T Lel Ngauk Village / Let Ngauk Village Tract Sagaing Region Yinmabin C C C Myat Village / Let Ngauk Village Tract Let Khoke Pin Village / Kan Chaung (Aung Moe) Village Tract Min Kan Gyi Village / Mauk Loke Village Tract Min Kan Gyi Village / Min Kan Gyi Village Tract Sagaing Region Yinmabin T T T Tract Sagaing Region Yinmabin T T T Tract Sagaing Region Yinmabin T T T Min Zu Village / Min Zu Village Tract Sagaing Region Yinmabin T T T Min Zu Village / Min Zu Village Tract Sagaing Region Yinmabin T T Min Zu Village / Min Zu Village Tract Sagaing Region Yinmabin T T Min Zu Village / Min Zu Village Tract Sagaing Region Yinmabin T T Min Zu Village / Min Zu Village Tract	Sagaing Region	Monywa				
Sagaing Region Yinmabin C C C Tract Sagaing Region Yinmabin T T Chaung Kauk Village / Tar Wa Village Tract Sagaing Region Yinmabin C C C Tract Sagaing Region Yinmabin C C C Tract Hta Yaw Kyin Village / Sone Chaung Village Sagaing Region Yinmabin C C C Pyoke) Village Tract Sagaing Region Yinmabin T T T In Taw Village / Let Ka Byar Village Tract Sagaing Region Yinmabin C C C Kan Su Village / Bant Bway Village Tract Sagaing Region Yinmabin C C C Kwin Sat Village / Bant Bway Village Tract Sagaing Region Yinmabin C C C Kwin Sat Village / Bant Bway Village Tract Sagaing Region Yinmabin C C C Kwin Sat Village / Sagaing Region Yinmabin C C C Kwin Sat Village / Kyau Village Tract Sagaing Region Yinmabin C C C Kyat Village / Kyat Village Tract Sagaing Region Yinmabin C C C Kyat Village / Kyat Village Tract Sagaing Region Yinmabin C C C Mauk Loke Village / Let Ngauk Village Tract Let Khoke Pin Village / Kan Chaung (Aung Moe) Village Tract Sagaing Region Yinmabin C C C Mauk Loke Village / Mauk Loke Village Tract Sagaing Region Yinmabin T T T Tract Sagaing Region Yinmabin C C Mauk Loke Village / Mauk Loke Village Tract Min Kan Gyi Village / Min Kan Gyi Village Sagaing Region Yinmabin T T T Tract Sagaing Region Yinmabin T T T Min Zu Village / Min Zu Village Tract Sagaing Region Yinmabin T T Min Zu Village / Min Zu Village Tract Sagaing Region Yinmabin T T Min Zu Village / Min Zu Village Tract Sagaing Region Yinmabin T T Min Zu Village / Min Zu Village Tract	Cogning Dogian	Vinnahin	_	_		
Sagaing Region Yinmabin C C Tract Sagaing Region Yinmabin T T Chaung Kauk Village / Tar Wa Village Tract Sagaing Region Yinmabin C C Tract Sagaing Region Yinmabin C C Pyoke) Village / Taung Pu (Kyauk Sagaing Region Yinmabin T T In Taw Village / Let Ka Byar Village Tract Sagaing Region Yinmabin C C Kaya Village / Bant Bway Village Tract Sagaing Region Yinmabin C C Kwin Sat Village / Nyaung Kaing Village Tract Sagaing Region Yinmabin T T T ract Sagaing Region Yinmabin T T T ract Sagaing Region Yinmabin C C Kyai Sar Kya / Se Gyi (Htan Taw Gyi) Village Sagaing Region Yinmabin T T T ract Sagaing Region Yinmabin T T T Let Ngauk Village Tract Sagaing Region Yinmabin C T T Moe) Village / Mauk Loke Village Tract Sagaing Region Yinmabin T T	Sagaing Region	Tinmadin	<u>'</u>	ı		
Sagaing Region Yinmabin T T Chaung Kauk Village / Tar Wa Village Tract Gway Chaung Village / Sone Chaung Village Sagaing Region Yinmabin C C C Tract Hta Yaw Kyin Village / Taung Pu (Kyauk Sagaing Region Yinmabin T T In Taw Village Tract Sagaing Region Yinmabin C C C Kan Su Village / Bant Bway Village Tract Sagaing Region Yinmabin C C C Kwin Sat Village / Nyaung Kaing Village Tract Sagaing Region Yinmabin T T T Tract Sagaing Region Yinmabin C C C Kwat Village / Nyaung Kaing Village Tract Kyai Sar Kya / Se Gyi (Htan Taw Gyi) Village Sagaing Region Yinmabin T T T Lel Ngauk Village / Kyat Village Tract Sagaing Region Yinmabin T T Lel Ngauk Village / Lel Ngauk Village Tract Let Khoke Pin Village / Kan Chaung (Aung Moe) Village Tract Sagaing Region Yinmabin C C Mauk Loke Village / Mauk Loke Village Tract Sagaing Region Yinmabin T T Tract Sagaing Region Yinmabin C C Mauk Loke Village / Min Kan Gyi Village Sagaing Region Yinmabin T T Tract Sagaing Region Yinmabin T T Min Zu Village / Min Zu Village Tract Sagaing Region Yinmabin T T Min Zu Village / Min Zu Village Tract Sagaing Region Yinmabin T T Min Zu Village / Myo Gyi Village Tract	Cogning Pogion	Vinmohin	_	C		
Sagaing Region Yinmabin C C C Tract Sagaing Region Yinmabin C C C Pyoke) Village / Taung Pu (Kyauk Pyoke) Village / Sagaing Region Pyinmabin C C C Kan Su Village / Bant Bway Village Tract Pyoke (Kyai Sar Kya / Se Gyi (Htan Taw Gyi) Village Pyoke Py						
Sagaing Region Yinmabin C C C Tract Hta Yaw Kyin Village / Taung Pu (Kyauk Sagaing Region Yinmabin C C C Pyoke) Village Tract Sagaing Region Yinmabin T T In Taw Village / Let Ka Byar Village Tract Sagaing Region Yinmabin C C C Kan Su Village / Bant Bway Village Tract Sagaing Region Yinmabin C C Kwin Sat Village / Nyaung Kaing Village Tract Sagaing Region Yinmabin T T T Tract Sagaing Region Yinmabin C C C Kyat Village / Kyat Village Tract Sagaing Region Yinmabin T T T Lel Ngauk Village / Kyat Village Tract Sagaing Region Yinmabin T T Lel Ngauk Village / Lel Ngauk Village Tract Sagaing Region Yinmabin C C C Mauk Loke Pin Village / Kan Chaung (Aung Moe) Village Tract Sagaing Region Yinmabin C C C Mauk Loke Village / Mauk Loke Village Tract Sagaing Region Yinmabin T T T Tract Sagaing Region Yinmabin C C C Min Ma Kone Village / Min Kan Gyi Village Tract Sagaing Region Yinmabin T T T Min Zu Village / Sin Te Village Tract Sagaing Region Yinmabin T T Min Zu Village / Myo Gyi Village Tract Sagaing Region Yinmabin T T Myo Gyi Village / Myo Gyi Village Tract	Sagaing Negion	Tillilabili	'	ı ı		
Sagaing Region Yinmabin C C Pyoke) Village Tract Sagaing Region Yinmabin T T In Taw Village / Let Ka Byar Village Tract Sagaing Region Yinmabin C C Kan Su Village / Bant Bway Village Tract Sagaing Region Yinmabin C C Kwin Sat Village / Nyaung Kaing Village Tract Sagaing Region Yinmabin T T T Tact Sagaing Region Yinmabin C C Kyat Village / Kyat Village Tract Sagaing Region Yinmabin C C Kyat Village / Kyat Village Tract Sagaing Region Yinmabin T T Let Ngauk Village / Let Ngauk Village Tract Sagaing Region Yinmabin C C C Kyat Village / Kan Chaung (Aung Moe) Village / Kan Chaung (Aung Moe) Village Tract Sagaing Region Yinmabin C C Mauk Loke Village / Mauk Loke Village Tract Sagaing Region Yinmabin T T Tract Sagaing Region Yinmabin C C Mauk Loke Village / Min Kan Gyi Village Sagaing Region Yinmabin C C Min Ma Kone Village / Sin Te Village Tract Sagaing Region Yinmabin T T Min Zu Village / Myo Gyi Village Tract Sagaing Region Yinmabin T T Min Zu Village / Myo Gyi Village Tract	Sagaing Region	Yinmahin	_	C	, , ,	
Sagaing Region Yinmabin C C Pyoke) Village Tract Sagaing Region Yinmabin T T In Taw Village / Let Ka Byar Village Tract Sagaing Region Yinmabin C C Kan Su Village / Bant Bway Village Tract Sagaing Region Yinmabin C C Kwin Sat Village / Nyaung Kaing Village Tract Sagaing Region Yinmabin T T Tract Sagaing Region Yinmabin C C Kyat Village Tract Sagaing Region Yinmabin T T Let Khoke Pin Village Tract Sagaing Region Yinmabin C T Let Khoke Pin Village / Kan Chaung (Aung Moe) Village Tract Sagaing Region Yinmabin C C Mauk Loke Village / Mauk Loke Village Tract Sagaing Region Yinmabin T T T Tract Sagaing Region Yinmabin T T	Jagania region	Tilliaoiii				
Sagaing Region Yinmabin T T In Taw Village / Let Ka Byar Village Tract Sagaing Region Yinmabin C C Kan Su Village / Bant Bway Village Tract Sagaing Region Yinmabin C C Kwin Sat Village / Nyaung Kaing Village Tract Kyai Sar Kya / Se Gyi (Htan Taw Gyi) Village Sagaing Region Yinmabin T T Tract Sagaing Region Yinmabin C C Kyat Village / Kyat Village Tract Sagaing Region Yinmabin T T Lel Ngauk Village / Lel Ngauk Village Tract Let Khoke Pin Village / Kan Chaung (Aung Moe) Village Tract Sagaing Region Yinmabin C C Mauk Loke Village / Mauk Loke Village Tract Sagaing Region Yinmabin T T Tract Sagaing Region Yinmabin T T Tract Sagaing Region Yinmabin C C Min Ma Kone Village / Sin Te Village Tract Sagaing Region Yinmabin T T Min Zu Village / Min Zu Village Tract Sagaing Region Yinmabin T T Myo Gyi Village / Min Zu Village Tract	Sagaing Region	Yinmahin	c	C		
Sagaing Region Yinmabin C C Kan Su Village / Bant Bway Village Tract Sagaing Region Yinmabin C C Kwin Sat Village / Nyaung Kaing Village Tract Kyai Sar Kya / Se Gyi (Htan Taw Gyi) Village Sagaing Region Yinmabin C C Kyat Village / Kyat Village Tract Sagaing Region Yinmabin T T Lel Ngauk Village / Lel Ngauk Village Tract Sagaing Region Yinmabin C T Let Khoke Pin Village / Kan Chaung (Aung Moe) Village Tract Sagaing Region Yinmabin C C Mauk Loke Village / Mauk Loke Village Tract Sagaing Region Yinmabin T T T Tract Sagaing Region Yinmabin C C Min Ma Kone Village / Sin Te Village Tract Sagaing Region Yinmabin T T Min Zu Village / Myo Gyi Village Tract Sagaing Region Yinmabin T T Myo Gyi Village / Myo Gyi Village Tract						
Sagaing Region Yinmabin C C Kwin Sat Village / Nyaung Kaing Village Tract Kyai Sar Kya / Se Gyi (Htan Taw Gyi) Village Sagaing Region Yinmabin T T T Tract Sagaing Region Yinmabin C C Kyat Village / Kyat Village Tract Sagaing Region Yinmabin T T Lel Ngauk Village / Lel Ngauk Village Tract Sagaing Region Yinmabin C T Let Khoke Pin Village / Kan Chaung (Aung Moe) Village Tract Sagaing Region Yinmabin C C Mauk Loke Village / Mauk Loke Village Tract Min Kan Gyi Village / Min Kan Gyi Village Sagaing Region Yinmabin C C Min Ma Kone Village / Sin Te Village Tract Sagaing Region Yinmabin T T Min Zu Village / Min Zu Village Tract Sagaing Region Yinmabin T T Myo Gyi Village / Myo Gyi Village Tract						
Sagaing Region Yinmabin T T T Tract Sagaing Region Yinmabin C C Kyat Village / Kyat Village Tract Sagaing Region Yinmabin T T Lel Ngauk Village / Lel Ngauk Village Tract Sagaing Region Yinmabin C T Lel Ngauk Village / Kan Chaung (Aung Moe) Village Tract Sagaing Region Yinmabin C C Mauk Loke Village / Mauk Loke Village Tract Sagaing Region Yinmabin T T Tract Sagaing Region Yinmabin C C Min Ma Kone Village / Sin Te Village Tract Sagaing Region Yinmabin T T Min Zu Village / Min Zu Village Tract Sagaing Region Yinmabin T T Myo Gyi Village / Myo Gyi Village Tract						
Sagaing Region Yinmabin T T Tract Sagaing Region Yinmabin C C Kyat Village / Kyat Village Tract Sagaing Region Yinmabin T T Let Khoke Pin Village / Lel Ngauk Village Tract Sagaing Region Yinmabin C T Moe) Village Tract Sagaing Region Yinmabin C C Mauk Loke Village / Mauk Loke Village Tract Sagaing Region Yinmabin T T Tract Sagaing Region Yinmabin C C Min Ma Kone Village / Sin Te Village Tract Sagaing Region Yinmabin T T Min Zu Village / Min Zu Village Tract Sagaing Region Yinmabin T T Min Zu Village / Min Zu Village Tract			1 - 1			
Sagaing Region Yinmabin C C Kyat Village / Kyat Village Tract Sagaing Region Yinmabin T T Lel Ngauk Village / Lel Ngauk Village Tract Sagaing Region Yinmabin C T Let Khoke Pin Village / Kan Chaung (Aung Moe) Village Tract Sagaing Region Yinmabin C C Mauk Loke Village / Mauk Loke Village Tract Min Kan Gyi Village / Min Kan Gyi Village Sagaing Region Yinmabin T T Tract Sagaing Region Yinmabin C C Min Ma Kone Village / Sin Te Village Tract Sagaing Region Yinmabin T T Min Zu Village / Min Zu Village Tract Sagaing Region Yinmabin T T Myo Gyi Village / Myo Gyi Village Tract	Sagaing Region	Yinmabin	T	Т		
Sagaing Region Yinmabin T T Lel Ngauk Village / Lel Ngauk Village Tract Sagaing Region Yinmabin C T Moe) Village Tract Sagaing Region Yinmabin C C Mauk Loke Village / Mauk Loke Village Tract Min Kan Gyi Village / Min Kan Gyi Village Sagaing Region Yinmabin T T Tract Sagaing Region Yinmabin C C Min Ma Kone Village / Sin Te Village Tract Sagaing Region Yinmabin T T Min Zu Village / Min Zu Village Tract Sagaing Region Yinmabin T T Myo Gyi Village / Myo Gyi Village Tract						
Sagaing Region Yinmabin C T Moe) Village Tract Sagaing Region Yinmabin C C Mauk Loke Village / Mauk Loke Village Tract Sagaing Region Yinmabin T T Tract Sagaing Region Yinmabin C C Min Ma Kone Village / Sin Te Village Tract Sagaing Region Yinmabin T T Min Zu Village / Min Zu Village Tract Sagaing Region Yinmabin T T Myo Gyi Village / Myo Gyi Village Tract						
Sagaing Region Yinmabin C T Moe) Village Tract Sagaing Region Yinmabin C C Mauk Loke Village / Mauk Loke Village Tract Sagaing Region Yinmabin T T Tract Sagaing Region Yinmabin C C Min Ma Kone Village / Sin Te Village Tract Sagaing Region Yinmabin T T Min Zu Village / Min Zu Village Tract Sagaing Region Yinmabin T T Myo Gyi Village / Myo Gyi Village Tract						
Sagaing Region Yinmabin C C Mauk Loke Village / Mauk Loke Village Tract Min Kan Gyi Village / Min Kan Gyi Village Sagaing Region Yinmabin T T T Tract Sagaing Region Yinmabin C C Min Ma Kone Village / Sin Te Village Tract Sagaing Region Yinmabin T T Min Zu Village / Min Zu Village Tract Sagaing Region Yinmabin T T Myo Gyi Village / Myo Gyi Village Tract	Sagaing Region	Yinmabin	С	Т		
Sagaing Region Yinmabin T T T Tract Sagaing Region Yinmabin C C Min Ma Kone Village / Sin Te Village Tract Sagaing Region Yinmabin T T Min Zu Village / Min Zu Village Tract Sagaing Region Yinmabin T T Myo Gyi Village / Myo Gyi Village Tract		Yinmabin	С	С		
Sagaing Region Yinmabin T T Tract Sagaing Region Yinmabin C C Min Ma Kone Village / Sin Te Village Tract Sagaing Region Yinmabin T T Min Zu Village / Min Zu Village Tract Sagaing Region Yinmabin T T Myo Gyi Village / Myo Gyi Village Tract						
Sagaing Region Yinmabin C C Min Ma Kone Village / Sin Te Village Tract Sagaing Region Yinmabin T T Min Zu Village / Min Zu Village Tract Sagaing Region Yinmabin T T Myo Gyi Village / Myo Gyi Village Tract	Sagaing Region	Yinmabin			Tract	
Sagaing Region Yinmabin T T Min Zu Village / Min Zu Village Tract Sagaing Region Yinmabin T T Myo Gyi Village / Myo Gyi Village Tract		Yinmabin	С	С	Min Ma Kone Village / Sin Te Village Tract	
Sagaing Region Yinmabin T T Myo Gyi Village / Myo Gyi Village Tract		Yinmabin	Т	Т		
		Yinmabin	Т	Т		
	Sagaing Region	Yinmabin	Т	Т	None Gyi Village / Myo Gyi Village Tract	

				Nyaung Pin Gyi Su(West) Village / Nyaung	
Sagaing Region	Yinmabin	Т	Т	Pin Gyi Su Village	
				Pyar Oh (Pya Oh) Village / Yin Paung Taing	
Sagaing Region	Yinmabin	С	С	Village Tract	
				Tha Min That Village / Tha Min That Village	
Sagaing Region	Yinmabin	С	С	Tract	
				Tha Yet Kan Village / Byama Dat Village	
Sagaing Region	Yinmabin	Т	Т	Tract	
				Ywar Htaung Village / Ywar Htaung Village	
Sagaing Region	Yinmabin	Т	Т	Tract	
				Zee Taw (South) Village / Zee Taw Village	
Sagaing Region	Yinmabin	Т	Т	Tract	

C/T discovered to be different upon
arrival from administrative data
Replaced villages with reason

ANNEX IV: FOCUS GROUP DISCUSSION SAMPLE

Focus Group Discussion (FGD) participants community members, including marginalized and vulnerable members; recipients of credit and savings services (WORTH and PGMF); change agent committee members (health workers/educators and fund managers); members of mothers' groups; MCHDs; health educators; midwives and township health staff; health educators; members of VDCs, VDFs, and farmers' and income generation groups; WASH promoters; and village water committee members.

State/Region:	Township:	Village Tract/Village:	# of FGDs	Distribution
Magwe	Sin Paung We	Kyar Inn/ Kyar Inn	I	Female
Magwe	Seik Phyu	A Shay Kan Twin/ Sin Lan Chaung	2	Male Female
Mandalay	Meikhtila	Chaung Gwa/ Shan Ma Nge	2	Male Female
Sagaing	Monywa	Hpan Khar Kyin/ Hpan Khar Kyin	2	Male Female
Magwe	Yay Nan Chaung	Kan Gyee/ Hpan Khar Sann	2	Male Female
Kayah	Baw La Khae	Kayah Paing	2	Male Female
Magwe	Seik Phyu	Koe Taunt/ Koe Taunt	2	Male Female
Mandalay	Meikhtila	Kokeko Kone/ Kokeko Kone	I	Female
Magwe	Sin Paung We	Kyar Inn/ Kyar Inn	I	Female
Sagaing	Yin Mar Bin	Myo Gee/ Myo Gee	2	Male Female
Magwe	Magwe	Nyaung Pin/ Kone Gyee	2	Male Female
Magwe	Yay Nan Chaung	Thon Se Chauk/ Kyee Myin	2	Male Female
Sagaing	Yin Mar Bin	Zee Taw/ Zee Taw (South)	2	Male Female

ANNEX V: KEY INFORMANT INTERVIEW PROTOCOLS

KII Protocol 1: Implementing Partners

Pact, Inc. (Burma, DC), Cesvi (Burma), Marie Stopes International (Burma), UN-Habitat (Burma), and PGMF (Burma), and local partners including Social Vision Services SVS), Thirst Aid, Karuna Myanmar Social Services (KMSS), Swanyee Development Foundation (SDF), Community Development Association (CDA), Karenni Mobile Health Clinic (KnMHC), Kayhtoeboe Social Development Association (KSDA), Rural Development Agency (RDA)

Interview I	Date:		
		Interviewer(s):	
Name(s):			
Sex:	○ Female		
Affiliation:			
State/Region	on:		

EQI: To what extent have Shae Thot activities contributed to achieving the project's expected outcomes, intermediate results, objectives, and goals in targeted communities?

- I. Which activities have had the most impact on Shae Thot objectives and outcomes? Which activities have had the least impact? Why?
- 2. What are the biggest challenges you have faced gaining traction with [maternal, newborn and child health; food security and income generation; access to sufficient quantities of water, potable water, and improved hygiene; social and community institutions]? How have you worked to overcome those challenges?
- 3. Which activities, including capacity-building and training, were most effective in strengthening CSO partner capacities? How and why were they effective? Is there a link between increased capacity and changes in outcomes?
- 4. Which kinds of collaborative work and capacity-building assistance have resulted in improved [sectoral area] outcomes for various beneficiaries, including vulnerable groups? Which [sectoral area] has been the least resistant to change? Most resistant?

EQ2: To what extent has a multi-sectoral and integrated community development approach contributed to achieving Shae Thot's expected outcomes results and objectives?

- 5. To what extent have sectoral-specific activities been integrated with other sectors' activities? Please provide examples of what this has looked like in practice.
- 6. How has this multi-sectoral, integrated approach affected the impact of Shae Thot activities? What has worked well? What have the challenges been?
- 7. In what way(s) has Shae Thot contributed to civil society strengthening? What have been the strengths, weaknesses, and challenges?
- 8. In terms of coordination with other project implementers, what has worked well? What have the challenges been?
- 9. What are the major unintended or negative results/outcomes out of the Shae Thot activities in specific to [specific thematic areas with specific partners]? Why or why not?

- 10. What are major opportunities out of the multi-sectoral/integrated development approach?
- II. In your experience implementing this project, what have been your biggest lessons learned? What would you do differently if a project like this were to be implemented again?

EQ3: How has the Shae Thot model contributed the sustainability of the project investments, results and/or outcomes?

- 12. Can you describe Shae Thot's approach to local engagement and sustainability?
- 13. How have you worked to build trust and buy-in with key government actors? What about with CSOs and other local partners? How have those activities contributed to Shae Thot sustainability?
- 14. Which activities appear to have gained the most "local ownership" and how has this been demonstrated?
- 15. What characteristics of the local systems and institutions threaten the sustainability of Shae Thot activities?
- 16. Are there characteristics of the operating environments in Burma that make Shae Thot activities more or less sustainable?
- 17. What makes the Shae Thot activities sustainable or less sustainable? By what measures?

EQ4: To what extent have the Shae Thot activities—and the project as a whole—advanced equality and inclusiveness in project communities in terms of gender equality, inclusion of other marginalized groups, social protection and/or service delivery?

- 18. To what extent did Shae Thot consider participant gender, ethnicity, age, disability, or other potentially marginalized identity in the planning process, and in the identification of participants?
- 19. How has Shae Thot integrated gender into its activities and service delivery? To your knowledge, how do these efforts align with Shae Thot and USAID's gender policies/objectives?
- 20. Are there vulnerable groups that would benefit from more attention from Shae Thot activities? What kind of attention?
- 21. What effects, if any, do you think capacity building had on Shae Thot's inclusivity?
- 22. Were there any unanticipated effects (positive or negative) of Shae Thot activities for:
 - a. Men
 - b. Women
 - c. LGBTOI individuals
 - d. Youth
 - e. Ethnic minorities
 - f. People with disabilities?

KII Protocol 2: Government Actors

Government of Burma (national, regional and township): Ministry of Health, Ministry of Social Welfare, Township Health Department, Township Social Welfare Department

Interview	Date:	Interviewer(s):	
Name(s):			
Sex:	○ Female	○ Male	
Affiliation	:		
State/Reg	ion:		

EQI: To what extent have Shae Thot activities contributed to achieving the project's expected outcomes, intermediate results, objectives, and goals in targeted communities?

- I. How familiar are you with the Shae Thot project? How would you characterize your engagement with Shae Thot?
- 2. What have been the biggest challenges you have experienced working with Shae Thot?
- 3. Shae Thot focuses on four areas: maternal and child health, food security and livelihoods, water, sanitation and hygiene, and community institutions. Which of those areas do you think is the most pressing need in your community? Which Shae Thot activities have taken place in your [village/township/etc.]?
- 4. Which of these activities have been successful? Why do you think so?
- 5. Which of these activities have not been successful? Why not?
- 6. Think about Shae Thot's four areas [repeat if necessary] before Shae Thot activities began in [your community]. How have things changed in each area [that had activities in the community]?
- 7. If Shae Thot were to implement activities in your community again, what would you recommend they do differently?

EQ2: To what extent has a multi-sectoral and integrated community development approach contributed to achieving Shae Thot's expected outcomes results and objectives?

- 8. Shae Thot has emphasized integrating project activities to maximize their effect combining livelihoods activities with WASH activities, for example. In your opinion, what are the benefits of linking activities from multiple sectors? What are the challenges?
- 9. Have Shae Thot's activities been relevant to the needs of [village/township/etc.]? Why do you say so?
- 10. Have there been any negative or unintended outcomes as a result of Shae Thot's implementation in your community? Can you describe these?

EQ3: How has the Shae Thot model contributed the sustainability of the project investments, results and/or outcomes?

II. Do you think the Shae Thot activities in your community will continue after the project ends? Why or why not?

12. To what extent have people in your community developed ownership over the activities and programs that Shae Thot has implemented? How has this been demonstrated?

EQ4: To what extent have the Shae Thot activities—and the project as a whole—advanced equality and inclusiveness in project communities in terms of gender equality, inclusion of other marginalized groups, social protection and/or service delivery?

- 13. How have Shae Thot activities in your community affected members of marginalized groups (e.g. women, people with disabilities, etc.)?
- 14. In your opinion have Shae Thot activities had differential effects on different groups of people?

KII Protocol 3: Beneficiaries

Trainees, clinic attendees, recipients of credits services, volunteer health workers, mother's groups members, VDC members, VHDF members, Agriculture/Livestock group members, farmers groups, WASH communities and beneficiaries

Interview L	Date:	Interviewer(s):			
Name(s):					
Sex:	○ Female	○ Male			
Affiliation:					
State/Region:					

Consent Script: Hello, my name is [researcher name], and I work for Social Impact, a United States-based development consulting firm. We are conducting an evaluation of the Shae Thot Project, which aims to provide humanitarian assistance in the areas of maternal and child health, food security, water, sanitation, and hygiene, and community institutions. The purpose of this study is to learn about how the project was implemented and affected these areas. This study is funded by the United States Agency for International Development (USAID), a U.S. government agency that provides assistance to other countries' development projects.

We are conducting interviews with about 40 people to learn about experiences with the Shae Thot Project. The interview will last around I hour. Your participation is entirely voluntary, and you may choose not to answer any or all questions at any time and for any reason. There will be no consequences if you choose not to participate. If you choose to participate in the interview, you may decide to stop the interview at any time. There will be no consequences if you decide to withdraw from the interview. You may ask questions at any time.

To make sure we do not lose any information, I would like to request you to allow me to use this recording machine. This recording will only be accessible by the evaluation team and will be disposed of after the report is complete. Do I have your permission to record this interview? [If the respondent does not consent, do not use recording device].

Any information you provide that can identify you will be kept strictly confidential by the parties conducting this evaluation, including USAID and the evaluators, to the maximum extent permitted by the laws of the United States and the laws of Myanmar. The information you provide will be stored in a secure location and will only be accessible by the evaluation team. The information collected will be used for analytical purposes only and will not be used for determining any sort of benefits or punish you for anything, so please answer honestly.

There is no direct benefit to you from participating but your feedback will help us understand how to improve development programs. This interview is not expected to pose any legal, financial, or physical risks to you, and our report will not include any information that can directly identify you.

You may contact Htun Htun Oo, Managing Director of Third Eye, at +959 3000 9363 or Erika Keaveney, Co-Chair of the Institutional Review Board at Social Impact Inc., at +1 703 465 1884. If you have any questions, concerns, or complaints about the study or your rights as a participant, please feel free to contact us at any time.

Do you have any questions?

Do you agree to continue with the interview? You may answer yes or no. [Note: consent will be obtained verbally]. By answering "yes," and participating in this study, you are indicating that you have heard this consent script, had an opportunity to ask any questions about your participation and voluntarily consent to participate.

- ☐ Yes, I am willing to participate [continue to interview]
 ☐ No, I am not willing to participate [terminate interview]
 - I. Please describe your experiences with the Shae Thot project. What activities have you participated in? [can prompt with examples, if needed].
 - 2. How has your participation in Shae Thot activities affected you and/or your family?
 - 3. What did you like about Shae Thot activities? What did you not like? [ask for each activity the respondent has participated in]
 - 4. What are the biggest challenges your family is facing right now, related to health, water/sanitation, income, or food security?
 - 5. What do you think are the main barriers that keep things from improving in those areas?
 - 6. Have Shae Thot activities affected those challenges your family is facing? Explain how.
 - 7. How has having VDCs, VHDFs, famers' groups, mothers' groups, agriculture/livestock groups, etc., in your villages or area affected your quality of life?
 - 8. How do those groups cooperate with you? How helpful are those groups for you?
 - 9. How has your community's understanding of these groups changed since they came into your community? What kind of impacts have these groups had on your community?
 - 10. What have you learned from your experience with Shae Thot activities?
 - II. How likely do you think it is that the Shae Thot activities will continue in your community? Why do you think so?
 - 12. If you could change anything about the Shae Thot activities, what would you do differently?

KII Protocol 4: Other Implementers/Donors

Interview	Date:	Interviewer(s):
Name(s):		
Sex:	○ Female	○ Male
Affiliation:		
State/Regi	on:	

- 1. Please tell me about the type of work you do and your approach.
- 2. How familiar are you with the Shae Thot project? Have you had any experience with Shae Thot implementers or activities?
- 3. Shae Thot's activities focus on maternal and child health, livelihoods and food insecurity, WASH, and strengthening community institutions. What do you think are the most critical challenges in each of these areas in Burma right now?
- 4. The Shae Thot project uses an integrated, multi-sectoral approach to address MCH, WASH, livelihoods, food insecurity, and community governance outcomes. What do you think about this model, in contrast to single sector approaches? What have been the strengths? The weaknesses or challenges?
- 5. In your experience, what have been the lessons learned to working on internationally-funded projects in Burma?
- 6. To your knowledge, to what extent has Shae Thot coordinated with other development actors working in the same space? What has worked well and what has not with respect to coordination?
- 7. Do you see any ways for the donor community to coordinate better?
- 8. Do you have any recommendations for future programming?

ANNEX VI: FOCUS GROUP DISCUSSION GUIDE

Informed Consent: Hello, my name is [enumerator name], and I work for Third Eye, a data collection firm in Myanmar. We are conducting an evaluation of the Shae Thot Project in partnership with Social Impact, a United States-based development consulting firm. The Shae Thot Project aims to provide humanitarian assistance in the areas of maternal and child health, food security, water, sanitation, and hygiene, and community institutions. The purpose of this study is to learn about how the project affected each of these issue areas. This study is funded by the United States Agency for International Development a U.S. government agency that provides assistance to other countries' development projects.

You were selected to participate in one of 20 focus group discussions (FGDS) we are conducting across Myanmar, based on your experiences with Shae Thot activities in your community. Your participation is voluntary, and you may choose not to answer any or all questions at any time and for any reason. There will be no consequences if you choose not to participate. If you choose to participate in the FGD, you may decide to stop participating at any time and there will be no consequences if you decide to withdraw. You may ask questions at any time. The discussion is expected to last about two hours.

During this discussion, one of us will be asking the questions, while the other will take notes. To make sure we do not lose any information, I would like to request you to allow us to use this audio recording machine. This recording will only be accessible by the evaluation team and will be disposed of after the report is complete. Are there any objections to this? [If participants have concerns or questions about the recording, use this opportunity to explain again and reassure them that this is only for the study purposes, and will be disposed of].

Any information you provide that can identify you will be kept strictly confidential by the parties conducting this evaluation, including USAID, employees of the survey firm, and the evaluators, to the maximum extent permitted by the laws of the United States and the laws of Myanmar. The information you provide will be stored in a secure location and will only be accessible by the evaluation team. The information collected will be used for analytical purposes only and will not be used for determining any sort of benefits or punish you for anything, so please answer honestly.

There is no direct benefit to you from participating, other than a small token of appreciation for your time at the end of the discussion. Your feedback will help us understand how to improve development programs. This discussion is not expected to pose any legal, financial, or physical risks to you, and our report will not include any information that can directly identify you.

You may contact Lae Lae Kyu, program supervisor for Third Eye, at +959 3000 9363, or Aung Tun, Research Specialist for Social Impact Inc., at (09) 450 042 127. If you have any questions, concerns, or complaints about the study or your rights as a participant, please feel free to contact us at any time.

Do you have any questions?

Do you agree to continue with the focus group discussion? You may answer yes or no. By answering "yes" and participating i	n this
study, you are indicating that you have heard this consent script, had an opportunity to ask any questions about your particip	ation
and voluntarily consent to participate.	

Yes, I am willing to participate
No, I am not willing to participate

FOCUS GROUP DISCUSSION GUIDE									
State/Region									
Township									
Village Tract/Village									
	Group								
Date									
Name	of Facil	itator							
Start	Time:				End Time:				
Intro	duction				Moderator	self-introduction			
					Read conse	ent script and record ve	rbal consent from each		
					participant in box below.				
					Complete additional information below for each				
					participant				
.,					CIPANT INFORMA	T. C.			
#	Age	Sex	Ethnicity	Consent	What is your	Are you (or were	Level of education		
				received	work?	you) a member of	1. Some primary (can		
				verbally?		any community	read and write)		
						group affiliated with	2. Completed primary		
						Shae Thot? If yes, please name the	Some secondary Completed		
							secondary		
						group	5. Cannot read or		
							write		
							WITCE		
'									
2									
3									
4									
4									
5									
6									
7									
/									
8									
9									
7									
10									

EQ2: To what extent has a multi-sectoral and integrated community development approach contributed to achieving Shae Thot's expected outcomes results and objectives? Are there unintended positive or negative effects of this approach?

Lines of Inquiry	Focus Group Questions
Warm up questions: History of	Keep responses short in this section.
Shae Thot	 When did Shae Thot begin working in your village? What activities or direct services have you received from Shae Thot project since it began? Probe: Give examples of services, like WASH, MCH, mobile clinics, livelihoods, agriculture, capacity building, VDCs, etc. Are project activities still being implemented in your village?
Changes in quality of stakeholders' life and well-being	4. How has your life changed since the Shae Thot project began in
ine and wen-being	your community? Probe for process, ask for examples. 5. How would your life be different if the Shae Thot activities did
	not exist in your community? How would your community be different?
	Probe: status in household and community, social networking, access to services, quality of life, etc.
	6. What or who has contributed to these changes?
	Probe: community leaders, mothers' group, VDCs, VDFs, community volunteers, income generation groups, WASH
	promoters, change agents, etc. Is there consensus on one factor?
	7. Your community received [insert types of Shae Thot services in community]. How do you think these programs worked together to improve your life? How would it have been different if you had only received one of these services?
	8. Which of these changes have been the most meaningful for you? Use participatory methods to rank the changes according to importance as a group
	Probe with respect to: Livelihood, income, food security, access to credit/financing Nutrition, health, WASH Children's health, education and their future opportunities Empowerment (e.g. self-confidence, decision-making, voice, self-esteem, trust, respect from others, participation, gender equality).
Changes in capacities and skills, community organization, interactions, and networks	9. Have your relationships and interactions with other community members changed since Shae Thot activities began? If yes, in what ways? What has remained the same?
	 10. Has Shae Thot influenced your community's relations and interactions with other communities? What is the tool and what is the process? IF YES: How have they changed? What led to these changes? IF NO: Why don't you think so?
	11. How motivated are people to participate in community development activities? What do you think motivates people to participate?12. What kind of contributions have people in your community made to your community's development? Do you think Shae Thot has
	affected their participation? Why? 13. Please give examples of services that now exist in your community thanks to Shae Thot? What do you think of the quality of these services, and why?

Unintended negative consequences	14. Have there been any negative consequences, such as problems or issues, among people in your community or in your household
	 because of Shae Thot activities? If yes, what and why? Can you provide examples? Were these issues/problems resolved? How were they resolved?
and/or outcomes? What elements of	I contributed to the sustainability of project investments, results of this model that promotes sustainability could be applied to terventions? Are there certain characteristics of various operating ons more or less sustainable
Lines of Inquiry	Focus Group Questions
Changes in the sustainability of people's lives, organizations and activities	15. Are there any harmful norms and beliefs around maternal and child health (e.g., child birth, nutrition, sanitation, and hygiene that Shae Thot has helped to change? How?
	 16. How has Shae Thot affected your knowledge and experience of food security and income generation/livelihoods? 17. Do you think your community would have the capacity to prepare for and respond to an epidemic or a disaster if it were to happen (environmental, for example flooding or drought, etc.)? a. If YES or NO, why?
	 b. To what extent do you think this is because of Shae Thot? 18. Do you think the Shae Thot activities will continue (or have continued for those that have completed) after the project ends? (Also probe for VDCs) Why or why not? 19. How do you think your community will change (or has changed for those that have completed) after Shae Thot activities end (or
inclusiveness in project communitie	ended)? ot activities - and the project as a whole - advanced equality and es in terms of gender equality, inclusion of other marginalized vice delivery? How can these results be replicated in other?
Lines of Inquiry	Focus Group Questions
Mechanisms and processes that are contributing to promoting fairness, inclusiveness, and offering equal and equitable chances to women and men	 20. Has the Shae Thot project contributed to changing norms and beliefs around gender equality? In what ways? (please provide specific examples) 21. Do women have leadership roles in your community? How has this changed since the project started? (Probe: number of women, the type of activities and organizations/groups they are involved in, etc.)
	 22. What do you think is/are the best way(s) to help women get involved in decision making process at both the household and community levels? 23. Have Shae Thot activities affected the quality of life of the marginalized groups in your community? How so? 24. How has the VDC supported your community to help address issues related to the social protection of marginalized groups?
	25 11 1 12 12 12 12 12 12 12 12 12 12 12 1

community?

Closing. Thank respondents for their participation.

Overall strengths, weaknesses,

and challenges

25. How do you think the project could be improved? (Please give

26. What other changes would you like to see in your community to improve the quality of your life and the lives of others in your

27. Do you have any other thoughts you would like to share with us?

examples and explain why they would improve the project)

ANNEX VII: HOUSEHOLD SURVEY INSTRUMENT

	PROJECT NAME	JOB NO.		QUESTIONNAIRE HOUSEHOLD SURVEY			Q'NAIRE ID NO		
	Evaluate	2014-07	6			JKVEI	DP ID NO		
RESPONDENT'S NAME ဖြေဆိုသူအမည်			•						
RESIDENTIAL ADDRESS									
လိပ်စာ									
TELEPHONE NUMBER									
ဖုန်းနံပါတ်	Home (အိမ်) _	Wo	ork (အလုပ်	ઈ)	Mobile(ററ്റ	ာ်ကိုင်ဖုန်း)			
ဖြေဆိုသူ ၏ အီးမငေးလ် လိပ်စာ									
DATE OF INTERVIEW			Start Tim	ne		End Time			
တွ့ဆုံမဧးမန်းသည့်ရက်			အစပုရြိန	န် H	ours(နာရီပဓါင်း)	ပီခြံုးချိန်	Нои	ırs (\$2 0	ရီပဓါင်း)
INTERVIEWER NAME					INT.Code				
တွ့့ဆုံမမေ့မြန်းသူအမည်				မ	ေးမန်းသူကုဒ်				
SUPERVISOR NAME					SUP Code				
ကီးဂြာပ်ညူအမည်				o	ဂီးဂြာပ်သူကုဒ်				
INTERVIEW STATUS:	Ву	Yes	No		Signature		Date (၅ 0	25g)	
တွန်ဆုံမမေမြိုးမှ အခြအန	¥	ဟုတ်သည်	မဟုတ်ပ	រា	လက်မှတ်		Dute (y i	<i>138</i>)	
ACCOMPANIED (FS)		1	2						
အတူလိုက်ပါသည် (FS)		1	2						
LOGIC-CHECKED (FS)		1	2						
ကြောင်းကျိုးညီညွတ်စစ်ဆဒေခင်း		1	2						
TEL BACK-CHECKED (QC)									
တယ်လီဖုန်းဖြံ့ပြန်လည်စစ်ဆးေခင်း		1	2						
(QC)									
F2F BACK-CHECKED (QC)		1	2						
F2F ပန်လည်စစ်ဆခေဠ်း (QC)		1	2						

SUCCESSFUL CONTACT RATE:

PLEASE WRITE DOWN THE FIRST CONTACT NUMBER IN THE FIRST ROW AND THE SUCCESSFUL COMPLETED INTERVIEW IN THE SECOND ROW (REFERRED TO CONTACT SHEET) IN THE ANSWER SHEET BELOW:

အင်တာဗျူးအတွက်ဆက်သွယ်ရာတွင်အဓာင်မင်နှုန်း

ပထမအကွက်တွင် ပထမဦးဆုံးဆက်သွယ်သဓာအမှတ်စဉ်ကိုရးေချပီြအဓာင်မင်းပြီခြာုံးသဓာတွနေဆုံမးေမြန်ာခင်းကို ဒုတိယအကွက် (ဆက်သွယ်ရမည့် စာရွက်ကိုရည်ညွှန်းသည်) အဓာက်တွင်ဖြေရမည့်စာရွက်တွင်ရးေပါ။

Starting contact number	စတင်ဆက်သွယ်သဓာအမှတ်စဉ်	1
Successful completed Interview number	အဓာင်မင်ပြီးဆုံးသဓာတွဆေုံမဧးမန်းခင်း အမှတ်စဉ်	

PROGRESS MONITOR / QUOTA CONTROL:

Location	နရော	Age	HH income	working status
Location Aung Lan	အဓာင်လံ	Age 18 - 25	HH income 0-80,000	working status Working1 Non-working2
Yinmarbin10				Gender Male1
				Female2

HOUSEHOLD QUESTIONNAIRE

Introduction

Hello, my name is [enumerator name], and I work for Third Eye, a data collection firm in Myanmar. We are conducting an evaluation of the Shae Thot Project in partnership with Social Impact, a United States-based development consulting firm. The Shae Thot Project aims to provide humanitarian assistance in the areas of maternal and child health, food security, water, sanitation, and hygiene, and community institutions. The purpose of this study is to learn about how the project affected these areas. This study is funded by the United States Agency for International Development (USAID), a U.S. government agency that provides assistance to other countries' development projects.

You were randomly selected to participate in this survey, which is being conducted with 4,680 households like yours across Myanmar. You do not need to have received services from the Shae Thot project or know about it to participate in this survey. If you agree to participate, I will ask you about you and your household, and your experiences with Shae Thot activities that took place in your community. Some of the questions may be personal in nature. The interview will last around 90 minutes. Your participation is entirely voluntary, and you may choose not to answer any or all questions at any time and for any reason. There will be no consequences if you choose not to participate. If you choose to participate in the interview, you may decide to stop the interview at any time. There will be no consequences if you decide to withdraw from the interview. You may ask questions at any time.

Any information you provide that can identify you will be kept strictly confidential by the parties conducting this evaluation, including USAID, employees of the survey firm, and the evaluators, to the maximum extent permitted by the laws of the United States and the laws of Myanmar. The information you provide will be stored in a secure location and will only be accessible by the evaluation team. The information collected will be used for statistical purposes only and will not be used for determining any sort of benefits or punish you for anything, so please answer honestly.

There is no direct benefit to you from participating, other than a small token of appreciation for your time at the end of the interview. Your feedback will help us understand how to improve development programs. This interview is not expected to pose any legal, financial, or physical risks to you, and our report will not include any information that can directly identify you. You may contact Lae Lae Kyu, Program Supervisor at Third Eye at $+959\,3000\,9363$ or Erika Keaveney, Co-Chair of the Institutional Review Board at Social Impact Inc., at $+1\,703\,465\,1884$. If you have any questions, concerns, or complaints about the study or your rights as a participant, please feel free to contact us at any time.

VI

Do you have any questions?

Do you agree to continue with the interview? You may answer yes or no. By answering "yes," and participating in this study, you are indicating that you have heard this consent script, had an opportunity to ask any questions about your participation and voluntarily consent to participate.

Yes, I am willing to participate [continue to survey]
No, I am not willing to participate [terminate interview]

မိတ်ဆက်ခ**ြ**း

သင်တို့ရဲ့ အိမ်ထဓာင်စုဟာ မန်မှာနိုင်ငံတွင်းရှိ အိမ်ထဓာင်စုပဓါင်း (၄၆၈၀) ထဲမှ ကျဘမ်းရွင်းချယ်မှအရ ရွင်းချယ်ခင်း ခံရသဓာ အိမ်ထဓာင်စုဖစ်ပြါတယ်။ ဒီလလောမှမှာ ပါဝင်ဖို့အတွက်ကို ရှင့်သို့စီမံကိန်းမှလုပ်ဆဓာင်ချက်များမှ ဝန်ဆဓာင်မှများရရှိဖူးခင်း သို့မဟုတ် သိရှိထားခင်းမျိုး ရှိရန်မလိုပါ။ ဒီလလောမှတွင်ပါဝင်ဖို့ သဘဓာတူတယ်ဆိုရင် သင်နှင့် သင့်ရဲ့အိမ်ထဓာင်စုအကြောင်း သင့်ရဲ့ပတ်ဝန်းကျင်မှာ ရှင့်သို့ လုပ်ရှားမှများရဲ့ အတွနောကုံမြာကခြင်း စသည်တို့ကိုမမေးမှာ ဖစ်ပါတယ်။ တစ်ချိမ်းခွေန်းများ၏ သဘဓာသဘာဝသည် ကိုယ်ရင်းကိုယ်တာနှင့် သက်ဆိုင်သဓာ မင်းခွန်းများဖစ်သည်။ အင်တာဗျူးက မိနစ် (၉၀) ပဲကာမြာဖစ်ပါတယ်။ သင်ရဲ့ပူးပဓါင်းပါဝင်မှသည် လုံးဝ သင့်ရဲ့ဆန္ဒဖစ်ပြီး မင်းခွန်းတစ်ချိုကိုသဓာင်င်း အားလုံးကိုသဓာင်င်း မည်သည့် အကခြာင်းပချက်မျှမပပေပဲ အချိန်မရွင်းရပ်တန်နိုင်ပါသည်။ ပါဝင်ဖြောာြးဖို့ သဘဓာမတူနိုင်ရင်လည်း ပြာနာမရှိပါဘူး။ အကယ်၍ ပါဝင်ဖြောာြးပုံပေးနချေိန်အတွင်း ရပ်တန်မယ်ဆိုရင် အချိန်မရွင်းရပ်တန်နိုင်ပါတယ်။ သိချင်တာရှိရင်လည်း အချိန်မရွင်းမင်းမြန်းနိုင်ပါတယ်။

ဤလလောသုံးသပ်မှကို ဆင်္ဘေရွက်နကေတြဲ့ USAID အပါအဝင် ကွင်းဆင်းအချက်အလက်ကင်္ဘောတဲ့ဝန်ထမ်းများ ပါဝင်တဲ့ သုတသေနကုမ္ပပဏီနှင့် သုံးသပ်တွက်ချက်သူများ မှ သင့်ကို ကိုယ်စားပုမ့် အချက်အလက်များကို အမရေိကန် နိုင်ငံနှင့် မန်မာနိုင်ငံရဲ့ ဥပဒအေရ ခွင့်ပုထြားသည့် အတိုင်းအတာအတွင်း အချက်အလက်မှန်သမျကို အထူး လျိုဝှက်စွာထားပါမည်။ သင့်စီမှ အချက်အလက်များကို လုံခုံစွာထိန်းသိမ်းထားရှိပီြ သုံးသပ်တွက်ချက်သည့် အဖွဲ့သာလျှင် အသုံးပုရြန်ခွင့်ပုထြားပါမည်။ ရရှိသည့်အချက်အလက်များသည် စာရင်းအင်းဆိုင်ရာ အတွက်သာသုံးစွဲသွားမည်ဖစ်ပြီး မည်သည့်ခံစားခွင့် သိုမဟုတ် အရင်းယူမှများ လုပ်ဆင်္ဘေခြေးများ ပုလြုပ်ရန်မဟုတ်တဲ့အတွက် မှန်မှန်ကန်ကန် ဖန်္ဆြိပင်းပါရန် မတေ့တာရပ်ခံအပ်ပါသည်။

သင်ဒီလိုပါဝင်ဖြောကြးပင်းတဲ့အတွက် မည်သည့်အကျိုးခံစားခွင့်မျ တိုက်ရိုက်ရရှိမည်မဟုတ်ပါ။ ဖြောကြးပင်းတဲ့အတွက် ကျင်းဇူးတုံ့ပန်ကြဲ့အနနေနဲ့ မတေ့တာလက်ဆင်း ပင်းပါမည်။ သင့်ရဲ့ ဖြေဆိုမှများသည် တိုးတက်မှဆိုင်ရာ စီမံကိန်းများတွင် ပိုမိုနားလည်စပေီး တိုးတက်အင်းလုပ်ဆင်းနိုင်ဖို့ အထင်္ဘေက်အကူ အများကီးပြင်းမှာ ဖစ်ပါတယ်။ ဤတွင်ဆုံမင်း မန်းမှသည် သင့်အပါတွင် မည်သည့် ဥပဒအေကခြာင်းအရသင်္ဘေ၄င်း ငွကေြးအရသင်္ဘေ၄င်း သို့မဟုတ် သင့်အားအခက် အခဲဖစ်စမေည့် ကိစ္စစရပ်များ ဖစ်ပြေမည်မဟုတ်ကခြာင်း နှင့် ဤအစီရင်ခံစာမှ သင့်၏ဖြောကြးသင်္ဘေ အချက်အလက်များကို ပင်္ဂလွင်စမှော မဟုတ်ပါ။ အကယ်၍ မရှင်းလင်းပဲ သိရှိလိုသည်များ ရှိပါက မလဲ့လဲ့ကူ(Program Supervisor) Third Eye at +959 3000 9363

နှင့် Social Impact Inc., မှ Erika K တိုကိုဆက်သွယ်မနေမြန်းနိုင်ပါသည်။	Ceaveney, Co-Chair of the Institutional R	eview Board at at +1 703 465 1884
ဘာများမဧးချင်ပါသဧးလဲ။		
	သသား။ ဖန်ဆိုမည်ဆိုပါက အထက်ဖတ်ပပြ အ ဘဓာဖင့်ြလက်ခံဖန်ဆိုပဒေပါသည် ဟု သဘဓာဇ	1 1 1 0 1 0
ပူးပေါင်းပါဝင်ဖြေကာြးပါမည်။ (ခပူးပေါင်းပါဝင်ပီြမဖြေကာြးပင်းနို	9 0	
let us have your signature for your app	ont sign for informed consent. Thanks for your kinds for your kind	ind cooperation in this research. Can you
Note for Interviewer: ဖြေဆိုသူအား ဤမရ	းမန်းချက်ကို ဖြေဆိုသဘဓာတူကခြာင်းလက်မှတ်ရငးထိုးပ	<u></u> ပါသည်။
သုတသေနလုပ်ငန်းရဲ့ ရည်ရွယ်ချက်နှင့် ရရှိသ _{ုံ}	ည့်အချက်အလက်များကို လျိုဝှက်စွာ ထားရှိမည်ဆိုတာကို	လည်း နားလည်သဘဓာပဓါက်ပါသည်။
Nar ਤਰਦ	_	
Dat နင့်စွဲ		

Module 1: Household / Respondent Information

အပိုင်း (၁) အိမ်ထဓာင်စု / ဖြေဆိုသူ ဆိုင်ရာ အချက်အလက်

1.2 Position in the Household အိမ်ထဓာင်စုတွင် ဖြေဆိုသူ၏ အဆင့်

Head of Household	အိမ်ထဓာင်ဦးစီး	1
Spouse	အိမ်ထဓာင်ဦးစီး၏အိမ်ထဓာင်ဘက်	2
De facto Head of Household	အိမ်ထဓာင်စုကိုယ်စား	3

Have your household participated in a previous survey about Shae Thot? ပီခြဲတဲ့ "ရှသေို ပရဓာဂျက်" စစ်တမ်းကဓာက်ယူတုန်းက သင်တိုအိမ်ထဓာင်စု ပါဝင်ခဲ့ပါသဧးသလား။

Yes , Baseline Survey 2013	Baseline Survey 2013 တွင်ပါဝင်ခဲ့	1
Yes , Midline Survey 2015	Midline Survey 2015 တွင်ပါဝင်ခဲ့	2
Yes Both Baseline 2013 and Midline 2015 Survey	Baseline နှင့် Midline နှစ်ခုစလုံးတွင်ပါဝင်ခဲ့	3
No	မသိပါ	4
Don't remember	မမှတ်မိပါ	5

1.3 Record the sex of respondent p

Male	ကျား	1
Female	Ө	2

1.4		oleted years of age?	Years
If specific a		und to nearest 5 years upward	l.
	အသက်	နှစ်	

အသက်ကိုနှစ်ဖင့်ဖတ်ပပါ။ အကယ်၍အသက်အတိအကျမသိလျင် အနီးဆုံး ၅ နှစ်အထက်ဝန်းကျင်သို့ တိုး၍မှတ်သားပါ။

1.5 What is your ethnicity? လူမျိုး

ချင်း	1
ကချင်	2
ကယား	3
ကရင်	4
မွန်	5
ရခိုင်	6
୯୫୨	7
ရှမ်း	8
ကဟြး	9
အဆိုး (ဖတ်ပပ်)	99
ဖြေဆိုရန်င ြ းဆို	98
	ကချင် ကယား ကရင် မွန် ရခိုင် ဗမာ ရှမ်း ကပား အဆုံး (ဖတ်ပပြ)

1.6 What is your religion? ການກ

Buddhist	ဗုဒ္ဓဘာသာ	1
Christian	ခရစ်ယာန်	2
Hindu	ဟိန္ဒဒူ	3
Muslim	မွတ်ဆလင်	4
Others	အချိုး (ဖတ်ပပြ)	99
Refuse to answer	မဖြေဆိုပါ	98

1.7		embers in total in your household? ဂက်စုစုပဓါင်း အရအေတွက်ကိုရဧးရန်။

	1.8	1.9	1.10	1.11	1.12	1.13	1.14	1.15
	အမည်	Relationship with the Head of Household (Oldest to youngest) အိမ်ထဓာင်ဦးစီးနှင့်အမျိုး တဓာ် စပ်ပုံ (အကီးဆုံး မှအငယ်ဆုံးသို့)	Sex	Age အသက်	Highest completed level of schooling for HH members of age 5 - 30 years old အသက် ၅ နှစ် နှင့်အသက် (၃၀) ကြး ရှိသဓာအိမ်ထဓာင်စုဝင်များ နငောက် ဆုံးပီးခြံုးခဲ့သဓာအတန်း	Are you still in school? (For HH members 5 - 30 years old) အသက် ၅ နှစ် နှင့်၃၀ကြးရှိသဓာအိ မ် ထဓာင်စုဝင်များကျခေ င်း နဆေဲလား	Birth registration (Children under 18 years old) အသက် ၁၈နှစ် အဓာက် အိမ်ထဓာင်စုဝင်များ မွေးေ စာရင်းလက်မှတ်ရှိ/မ	Main Occupation of HH members over the age of 12 အသက်၁၂ နှစ်အထက်ရှိသင်္ဘ အိမ်ထဓာင်စုဝင်များ၏အဓိကအလုပ်
HH Id No အိမ် ထဓာင်စု ဝင်နံပါတ်		Head of HH. Spouse. Spouse. Son, daughter, son/daughter-in- law 3 Parent/parent-in- law 4 Other relative 5 Non- relative 3 အိမ်ထတင်ဦးစီး သ အိမ်ထတင်ဦးစီး သ ဘားသမီး၊ သားမက်၊ချွင်းမ မိဘ/ယတက္ခမ	Male1 Femal2 πρ:1	Specify age in years. If specific age not known, round to the nearest 5 years upwards. အသက်ကိုနှစ် ဖင့်ဖြော် ပပါ။ အကယ်၍အ သက်အတိအ ကျမသိလျင် အနီးဆုံး ၅ နှစ်အထက်ဝန် းကျင်သိုတိုး၍ မှတ်သားပါ။)	Grade 1 (Thu Nge Tan)	Still in School	Yes	Agriculture (raise own crops)

		အခႃားဆွမျိုး		ကိုးတန်း			ဈးေဆိုင် (သို)စီးပွားရးေလုပ်ငန်း၉
		ງ		ဆယ်တန်	န်း၁၁		အခကြေးငွမေရသဓာမိသားစုအလုပ်၁၀
		ဆွမျိုးမဟုတ်		တက္ကက	သိုလ်/ကဓာလိပ်၁၂		မှီခို
		<u></u>		ဘုန်းတ	သိုလ်/ကဓာလိပ်၁၂ က်ကီြသင်ပညာ၁၃ မနဘေူ		ကျဓာင်းသား၁၂
					မနဘူ		ပင်စင် / အင်ိမြးစား၁၃
				66			အဆုံးဖတ်ပပြင်းပါ၉၉
1	Head of the HH						
2							
3							
4							
5							
6							
7							
8							
9							
10							
11							

Module 2: MATERNAL AND CHILD HEALTH

အပိုင်း (၂) မိခင်နှင့် ကလးေကျန်းမာရးေ

If the selected respondent is male household head, ask this section to spouse or mother of children in the household. Please list the youngest child under the age of five based on the table above. If not children under the age of 5, skip to next section (Malaria).

တကယ်လိုဖြေဆိုသူသည်အမျိုးသား အိမ်ထဓာင်ဦးစီးဖစ်ပါက ဤအပိုင်းကို အိမ်ထဓာင်ဖက်(သို့) အိမ်တွင်ရှိသဓာ ကလမေျား၏အမကိေ မပေါ။

အပဓါတွင်ဖတ်ပြာားသဓာ ဇယားကို အခြောံပီ[အသက် ၅ နှစ်အဓာက် အငယ်ဆုံးကလဧးရှိပါက စာရင်းမှတ်ပဧးပါ။ တကယ်လိုအသက် ၅ နှစ်အဓာက် ကလဧးမရှိပါက အပိုင်း (၂.၁၀) သို့သွားပဧးပါ။

	Name		orn းနှင့		ge သက်	Male ကျား	Female &
	အမည်	Year နှစ်	Month	Year နှစ်	Month (V)		
Youngest child under 5 အသက် ၅ နှစ်အဓာက် အငယ် ဆုံးကလေး						1	2

	2.1: Mother's Information ၂.၁) မိခင် သတင်းအချက်အလက်များကို မှတ်သားခင်း	
	Does mother live together at home? မိခင်သည် အိမ်မှာ အတူနပေါသလား။	
M1.1	Name of Mother. မိခင်အမည်	
M1.2	Completed years of age. အသက်ဘယ်လဓာက်လဲ။ (နဓာက်ဆုံးမွေးေန့မှောသင့်အသ	က်ကဘယ်လဓာက်လဲ။)

M1.3 Can you read? သင်စာဖတ်တတ်လား။

Yes	ဖတ်တတ်	1
No	မဖတ်တတ်	2

M1.4 Can you write? သင်စာရးေတတ်လား။

Yes	ရးေတတ်	1
No	မရးေတတ်	2

M1.5 What is the highest level of school you attended? သင်တက်ခဲ့သဓာ အမင့်ဆုံး အတန်း(အဖြောစ်ခုသာ)။

Preschool	မူကိုကြုဓာင်း	1
Primary	မူလတန်း	5
Middle	အလယ်တန်း	9
High	အထက်တန်း	11
University/College	တက္ကကသိုလ်/ကဓာလိပ်	12
Monastery/Nunnery	ဘုန်းကီးကြုဓာင်း/သီလရှင်ကျဓာင်း	13
No Schooling	ကျဓာင်းမနဖူး	99

M1.6 What was your age at the time of your marriage? သင်အသက် ဘယ်လဧာက်က လက်ထပ် ခဲ့ပါသလဲ။

Record in years of completed age	ပည့်ပီအြသက်ကို နှစ်ဖ င့် ရ ေး ရန်

M1.7 How many pregnancies have you had? သင်ကိုယ်ဝန်ဘယ်နှစ်ကိမ်ဆောင်ခဲ့ဖူးသလဲ။

		Pregnancies including abortions.	ကိုယ်ဝန်ဆဓာင်ခဲ့ဖူးခင်း (ပျက်ကျဖူးခင်းအပါအဝင်)
M1.8		daughters to whom you have given ထင်ရှားနထေိုင်နသေဓာ သားသမီးအရ၊	
M1.9		n who died after birth. ားသဓာ သား၊သမီး အရအေတွက်	
M1.10	Number of miscari သားလျှဓာသားပျက်		
M1.11	Is (name) younges အငယ်ဆုံးကလးက	t child adopted? ၁ မွေးေစားကလလေးလား။	
	Yes	ဟုတ်	1
	No	မဟုတ်	2

Children Under (2) Years Old (၂)နစ်အဓာက်ကလ**ေ**

Section 2.2: ANC visits, Delivery အပိုင်း (၂.၂) မီးမဖွားခင် ကိုယ်ဝန်ဆဓာင်စဉ် အတွင်း ဂရုစိုက်မှ။ မွေးဖွားခ**ြ**ႈ။

Note for interviewers: This section is to ask for mothers with children under 2 years old children. If the household does not have children under 2 years (23 months) old, skip to Section 6. If they have no children under 5 years old, skip to Section 11.

မေးမန်းသူ။ အသက်၂ နှစ်အဓာက်ရှိသဓာကလဧးမိခင်များကိုမဧးရန်

အကယ်၍၂ နှစ်အဓာက် (၂၃လ) ကလဧးမရှိပါက အပိုင်း ၆ သို့သွားပါ။ ၅ နှစ်အဓာက်ကလဧးမရှိပါက အပိုင်း (၁၁) သို့သွားပါ။

မိခင်၏အငယ်ဆုံးကလးေ (၂)နစ်အဓာက်ဖစ်ပါက ကလးေအမည်_____

M2.1 Did you see anyone for antenatal care during your last pregnancy? Any check-ups during pregnancy? အငယ်ဆုံးကလးေ ကိုယ်ဝန်ဆဓာင်ခဲ့စဉ်အတွင်းက သင့်ကိုယ်ဝန်စဓာင့်ရှဓာက်မှအတွက်တစ်ယဓာက်ယဓာက်ကိုပစ္ဖ်ဖူးလား။ သင်နဓာက်ဆုံး ကိုယ်ဝန်ဆဓာင်ခဲ့စဉ်အတွင်း ဆမေစစ်ဆမေးမှတစ်ခုခု လုပ်ခဲ့လား။

Yes	ပခ္စ်ဖူး	1	Continue
No	မပဉ္စ်ဖူး	2	M2. 19 သို့သွားရန်

M2.2 If YES, who did you see?

NOTE: Highest rank person who assisted with the birth. i.e., if doctor and nurse were there, only code for doctor. ပြုံဖူးလျင် ဘယ်သူကို ပြုံတာလဲ။ SA

Note: ကလေးမွေပေသေူများထဲမှ ရာထူးအမင့်ြဆုံးကိုရွပေပါ။

Doctor	ဆရာဝန်	1
Nurse	သူနာပုြ	2
Health Assistant	လက်ထဓာက်ကျန်းမာရမေမူး	3
Lady Health Visitor	အမျိုးသမီးကျန်းမာရးေဆရာမ	4
Midwife	သားဖွားဆရာမ	5
Auxiliary midwife	အရန်သားဖွား	6
Traditional Birth Attendant	အရပ်လက်သည်	7
Other (Specify)	အချို့ (ဖတ်ပပြ)	99

M2.3 Where did you see the antenatal care giver? သင့်ကိုယ်ဝန်စဓာင့်ရှဓာက်မှပဒေသူကို ဘယ်မှာသွားပစ်ုဘာလဲ။

Government hospital	အစိုးရဆမေရုံ	
		1
Private hospital	ပုဂ္ဂလိကဆဧးရုံ	
		2
Private clinic	ပုဂ္ဂလိကဆဧးခန်း	
		3
Rural health center	ကျေးလက်ကျန်းမာရးေဌာန	
		4
Sub rural health center	ကျေးလက်ကျန်းမာရးေဌာနခွဲ	
		5
Mobile clinic/outreach	လှည့်လည်ဆဧးကုဌာန/လှည့်လည်ဆဧးကုပဧးသူ	
		6
In the village	ရွာထဲမှာ	
		7

Other (Specify)	အဆြံ (ဖတ်ပပြ)	
		99

M2.4 Do you have a pregnancy card or MCH handbook? သင့်မှာ ကိုယ်ဝန်ဆဇာင်ကဒ် (သို့မဟုတ်) မိခင်နှင့်ကလးကျန်းမာရးေလက်စွဲစာအုပ် လက်ဝယ် ရှိသလား။

Yes	ရိ	1	Continue
No	မရှိ	0	M2.7 သိုသွားရန်

Code "1": only if the respondent can show the MCH handbook/pregnancy card. ကိုယ်ဝန်ဆဓာင်ကဒ် (သိုမဟုတ်) မိခင်နှင့်ကလးကျန်းမာရးေလက်စွဲစာအုပ် ရှိလျင် ၁ ကို ကုဒ်ပါ။

M2.5 Interviewer: If code "1" at M2.4, record the followings from the handbook. M2.4 တွင် 1 ဖစ်ပါက ကျန်းမာရစေစ်ဆင်းချက်များကို စာအုပ်မှ ကူးယူပါ။

	အကိမ်ြအရအေတွက်	
ဗိုက်စမ်းသည့်အကိမ်ြပဓါင်း		
မမေးခိုင်ရဓာဂါကာကွယ်ဆမေထိုးသည့် အရအေတွက်		
သံဓာတ်ဆပေးဟြးအရအေတွက်		
သွေးပငါင်ချိန်တဲ့အကိမ်အရအေတွက်		ရှိ/
Syphilis စစ်ဆမေးခြင်း		ရှိ/
ဆီးစစ်ခင်း		ရှိ/
HIV/AIDS စစ်ခင်း		-
အချိုး (ဖတ်ပပြ)	99	-
မရှိ၊ မသိ	98	-
	မေးခိုင်ရဧာဂါကာကွယ်ဆေးထိုးသည့် အရအေတွက် သံဓာတ်ဆမေးဟြးအရအေတွက် သွပေးပေါင်ချိန်တဲ့အကိမ်ြအရအေတွက် Syphilis စစ်ဆမောင်း ဆီးစစ်ခင်း HIV/AIDS စစ်ခင်း အချီး (ဖတ်ပပ်))	ဗိုက်စမ်းသည့်အကိမ်ြပခါင်း မမေးခိုင်ရဓာဂါကာကွယ်ဆမေထိုးသည့် အရအေတွက် သံဓာတ်ဆပောြးအရအေတွက် သွပေခေါင်ချိန်တဲ့အကိမ်ြအရအေတွက် Syphilis စစ်ဆမော်င်း ဆီးစစ်ခင်း HIV/AIDS စစ်ခင်း အခားြ (ဖတ်ပပြ))

M2.6 Interviewer: Was the handbook clearly written?

ကိုယ်ဝန်ဆဓာင်ကဒ် (သို့မဟုတ်) မိခင်နှင့်ကလးကျန်းမာရးေ လက်စွဲစာအုပ်ထဲတွင် အထက်ပါကျန်းမာရးေ စစ်ဆးေချက်များကို ထင်ရှားစွာ ရးေထားပါသလား။

Yes	ထင်ရှား	1	M2 .19 သိုသွားရန်
No	မထင်ရှား/မရးေထား	2	

M2.7 Did you receive any abdominal examination? (for those who do not have a MCH handbook)

ဗိုက်စမ်းခဲ့သလား (မိခင်နှင့်ကလးကျေန်းမာရးေလက်စွဲစာအုပ် မရှိသဓာသူအတွက်သာ)

Yes	ဗိုက်စမ်းခဲ့သည်	1	
No	ဗိုက်မစမ်းခဲ့ပါ	2	M2.10 သိုသွားရန်

M2.8 How many times did you receive an abdominal examination? ဘယ်နစ်ကိမ်မှိုက်စမ်းခဲ့သလဲ။

Record the number of times	အကိမ်ရကေို မှတ်သားရန်
	မှတသားမျာ

M2.9 How many of these visits were with a doctor, or nurse, or midwife, or LHV? အဲဒီထဲက ဘယ်နှစ်ကိမ်က ဆရာဝန် (သို့မဟုတ်) သူနာပု[ြသို့မဟုတ်) သားဖွား (သို့မဟုတ်)၊ အမျိုးသမီးကျန်းမာရးေ ဆရာမ (LHV) နှင့်စမ်းခဲ့တာလဲ။

Record the number of times	အကိမ်ရကို
	မှတ်သားရန်

M.2.10 Did you receive tetanus toxoid injections? မမေးခိုင်ရဓာဂါကာကွယ်ဆမေထိုးခဲ့သလား။

Yes	ဆဧးထိုးခဲ့	1	
No	ဆဧးမထိုးခဲ့	2	M2.12 သိုသွားရန်
Don't know	မသိ	98	

M2.11 How many times did you receive tetanus toxoid injection? မမေးခိုင်ရဓာဂါကာကွယ်ဆမေး ဘယ်နှစ်ကိမ်ထိုးခဲ့သလဲ။

Record the number of times	အကိမ်ြရကိေ မှတ်သားရန်

M2.12 ကန္ M2.18 ထိ ဖျက်ထားသည်။

M2.19 Where did you give birth to your last child? SA သင့်၏နဓာက်ဆုံးကလင်းကို ဘယ်မှာမွင်းခဲ့တာလဲ။ SA

Government hospital	အစိုးရဆငေးရုံ	1	M2.21 သို့သွားရန်
Private hospital	ပုဂ္ဂလိကဆဧးရုံ	2	

Private clinic	ပုဂ္ဂလိကဆဧးခန်း	3	
Rural health center	ကျഭေလက်ကျန်းမာရဧးဌာန	4	
Sub rural health center	ကျေးလက်ကျန်းမာရးေဌာနခွဲ	5	
At home	အိမ်မှာ	6	Continue
Others (specify)	အဆြီ (ဖတ်ပပ်)	99	M2.21 သိုသွားရန်

M2.20 If you delivered your last child at home, did you use a clean delivery kit? အိမ်မှာမွဒေခဲ့သည်ဆိုပါက မွဒေသန်ထုပ်သုံးခဲ့ပါသလား။

Yes	သုံးခဲ့	1
No	မသုံးခဲ့	2

M2.21 When you gave birth, who assisted you with the delivery? SA NOTE: Highest rank person who assisted with the birth. i.e., if doctor and nurse were there, only code for doctor. သင်ကလမေ့မေးခဲ့တုန်းက ဘယ်သူက မွပေပမေးခဲ့သလဲ။ SA

Note: ကလးေမွပေပသေူများထဲမှ ရာထူးအမင့္မ်ာဆုံးကိုရွပေပါ။

Doctor	ဆရာဝန်	1
Nurse	သူနာပုြ	2
Health assistant	လက်ထဓာက်ကျန်းမာရမေမှး	3
Lady Health Visitor	အမျိုးသမီးကျန်းမာရးေဆရာမ	4
MW	သားဖွားဆရာမ	5
AMW	အရန်သားဖွား	6
TBA	အရပ်လက်သည်	7
Community Health Worker	လူထုကျန်းမာရဧးလုပ်သား	8
Mother / relative	မိခင်ဆွမျိုး	9
Self	ကိုယ်တိုင်(မိမိဘာသာ)	10

Section 2.3: Post-Partum Care အပိုင်း (၂.၃) မီးဖွားပီးစုဓာင့်ရှဓာက်မှ

Note: Ask only for mothers with under 2 childrem//mothers whose youngest child is under 2 years old **youngest child.** အသက်၂ နှစ်အဓာက်ရှိသဓာကလမေမိခင်/အငယ်ဆုံးကလမေ ၂ နှစ်အဓာက်ရှိသဓာ ကလမေမိခင်များအတွက်သာ

M3.1 After delivery, did you have a check-up? SA မီးဖွားပီး နာက် ကျန်းမာရစေတင့်ရှတက်မှခံယူခဲ့သပေား။ SA

Yes	လုပ်ခဲ့	1	
No	မလုပ်ခဲ့	2	အပိုင်း (၂.၄) သို့သွားရန်
Don't know/ Don't remember	မသိ/မမှတ်မိ	98	

M3.2 How long after giving birth did you have your first check up? SA ကလဧးမွေးပြီးရှက်ဘယ်လဓာက်ကြမှာ သင်ပထမအကိမြ်ကျန်းမာရဧး စဓာင့်ရှဓာက်မှရရှိခဲ့လဲ။ SA

Record the number	ရက်ပဓါင်း
of days	L

M3.3 With whom did you have your first check up? SA NOTE: Highest rank person who assisted with the birth. i.e., if doctor and nurse were there, only code for doctor. မွေးဖွားပီးကျန်းမာရးေစာင့်ရှာက်မှအတွက် ပထမဆုံးအကိမ်ကို ဘယ်သူနဲ့ပခဲ့သလဲ။SA

ရာထူးအမင့်ဆုံး ကူညီခဲ့သူကို ဖတ်ပပြ။ ဆရာဝန် နှင့် သူနာပုရှိုပါက ဆရာဝန်ကို ကုဒ်ရန်။

Doctor	ဆရာဝန်	1
Nurse	သူနာပုြ	2
Health Assistant	လက်ထဓာက်ကျန်မားရမေ့း	3
Lady Health Visitor	အမျိုးသမီးကျန်းမာရးေဆရာမ	4
MW	သားဖွားဆရာမ	5
AMW	အရန်သားဖွား	6
Community Health Worker (Gov)	လူထုကျန်းမာရးေလုပ်သား (အစိုးရ)	7
Health volunteer (INGOs/NGOs)	စတေနာ့ဝန်ထမ်း(NGOs, INGOs)	8

TBA	အရပ်လက်သည်	9
Doctors/nurses from mobile clinics	လှည့်လည်ဆဧးကုဌာနမှ ဆရာဝန်၊ သူနာပုြ	10
Others (Specify)	အခြ	99

M3.4 How many checks-ups did you have within six weeks of delivery?
(Including going for check-ups by yourself and receiving check-ups from different organizations) ကလမေ့ပေးပီး ၆ ပတ်အတွင်း ကျန်းမာရစေတင့်ရှတက်မှ ဘယ်နှစ်ကိမ်ခံယူခဲ့သလဲ။
(မိမိကိုယ်တိုင် ကျန်းမာရစေတင့်ရှတက်မှ သွားရတက်ခံယူခင်း နှင့် ၄င်းတို့မှ လာရတက်ကြာ်ရှခင်း)

Record the number of times	အကိမ််ရကေို မှတ်သားရန်
	မမှတ်မိလျှင် ၉၈ ကို ကုဒ်ရန်

Section 2.4: New Born Care အပိုင်း (၂.၄) မွေးကင်းစ ကလဂေကို စဓာင့်ရှဓာက်မှ

Note: Ask only for mothers with children under 2 **years old.** အသက် ၂ နှစ်အဓာက်ကလဧးရှိသဓာ မိခင်များကိုမဧးရန်

M4.1 မှ M4.3 ကို ဖျက်ထားသည်။

M4.4 How many newborn visits did you receive/make in one month after birth of the baby? $m N = \frac{1}{2} \left(\frac$

Record the number of times	အကိမ်ရကေို မှတ်သားရန်
Code 98 for "Don't remember"	မမှတ်မိလျှင် ၉၈ ကို ကုဒ်ရန်

M4.5 When was the first visit made? ပထမအကိမ်မွေးကင်းစကလးကျန်းမာရးေစဓာင့်ရှဓာက်မှကို ဘယ်တုန်းက ရခဲ့တာလဲ။

On the day of delivery (Hospital/house/at other place)	မွေးတဲ့နှင့်မှာပဲ	1	
	(ဆင်းရုံ/အိမ်/အခြးမှာပဲ)		
Within 1 week after delivery	မွဒေပီးဝှာပတ်အတွင်း	2	
Between 1 week and 1 month after delivery	မွင်းပိုးဝှာပတ်နှင့်တစ်လအကား	3	
No visits made	မရဖူး	4	
Don't remember	မမှတ်မိ	5	M5.1 သိုသွားရန်
Others	အဆုံး	98	

M4.6 With whom did you have your first check-up?

NOTE: Highest ranking person who assisted with the birth. i.e., if doctor and nurse were there, only code for doctor. ပထမအကိမ်မွေးကင်းစကလးကျန်းမာရးေစင်း ရှနောက်မှကို ဘယ်သူကပဧးခဲ့တာလဲ။

NOTE: ကလမေ့ဒေရန် ရာထူးအမင့်ဆုံး ကူညီခဲ့သူကို ဖတ်ပပြ။ ဆရာဝန် နှင့် သူနာပုရှိုပါက ဆရာဝန်ကို ကုဒ်ရန်။

Doctor	ဆရာဝန်	1
Nurse	သူနာပုြ	2
Health Assistant	လက်ထဓာက်ကျန်းမာရေးမှး	3
Lady Health Visitor	အမျိုးသမီးကျန်းမာရးေဆရာမ	4
MW	သားဖွားဆရာမ	5
AMW	အရန်သားဖွား	6
Community Health Worker (Gov)	လူထုကျန်းမာရးေလုပ်သား	7
Health volunteer (INGOs/NGOs)	စတေနာ့ဝန်ထမ်း(INGOs/NGOs)	8
TBA	အရပ်လက်သည်	9
Doctors/nurses from mobile clinics	လှည့်လည်ဆဧးကုဌာနမှ ဆရာဝန်၊ သူနာပုြ	10
Others (Specify)	အခြး (ဖတ်ပပြ)	99

Section 2.5:Breast Feeding အပိုင်း (၂.၅) မိခင်နိ တိုက်ကျွနေခင်း

Note: Ask only for mothers with children under 2 years old. အသက်၂ နှစ်အဓာက်ကလဧးရှိသဓာ မိခင်များကို မဧးရန်

M5.1 Are you presently breastfeeding your youngest child? (child under 2 years old) သင်ယခုသင့်အငယ်ဆုံးကလဧးကို မိခင်နိုတိုက်ကျွနေလေား။ (အသက်၂ နှစ်အဓာက်ကလဧး)

Yes	တိုက်ကျွှေး	1	M5.2 သိုသွားပါ
No	မတိုက်ကျွေး	2	

M5.1.1 For how long did you breastfeed him/her? SA သင်ကလးကို ဘယ်အရွယ်အထိ မိခင်နိုတိုက်ကျွးေခဲ့သလဲ။ SA

0-1 month	0 - 0 W	1
2-3 months	1-500	2

4 - to 6 months	9-6 N	3
7 - 12 months	၇−၁၂လ	4
13 months to 18 months	၁၃ – ၁၈ လ	5
19 – 23 Months	၁၉-၂၃ လ	6
I never breastfed	မိခင်နိုလုံးဝမတိုက်ခဲ့ပါ	7

M5.2 How soon after birth, did you put your child to the breast? SA ကလမေ့ပေးပီးနှုတက် ဘယ်လင်္ကော်အကာမြာ ကလမေးကို မိခင်နိုတိုက်ကျွမေးခဲ့တာလဲ။ SA, UNAIDED

Within 30 minutes	မိနစ် ၃၀ အတွင်း	1
Within 1 hour	၁ နာရီအတွင်း	2
Within 24 hours	၂၄ နာရီအတွင်း	3
Within days after birth (Specify days)	မွေးပီနြဲဓာက်ရက်အတွင်း	4
Did not put to breast	မိခင်နိုမတိုက်ကျွေး	5
Do not remember	မမှတ်မိ	98

Skip to Section 6 if Code "5", otherwise, continue.

၅ ကို ကုဒ်ထားလျှင် အပိုင်း ၆ ကိုကျခ်ေသွားပါ မဟုတ်ပါက ဆက်မပေါ။

M5.3 Did you give (NAME) colostrums? (yellowish milk in the first three days after birth) သင် ကလးကို မိခင်နိုရည်ကြည့်/နိုဦးရည် (မွပေပီး ၃ ရက်အတွင်းမှာ ထွက်သဓာအဝါရဓာင်နို)တိုက်ကျွင်းခဲ့ပါသလား။

Yes	တိုက်ကျွေးခဲ့	1
No	မတိုက်ကျွူေးခဲ့	2
Don't know/ Don't remember	မမှတ်မိ	98

M5.4 During the first 3 days after delivery did you give anything to drink other than breast milk? ကလင်းကို မွင်းပီးနှာက်ပထမ ၃ ရက်အတွင်းမှာ မိခင်နိုအပင်တချား ရအေပါအဝင် အရည်တမျိုး သင်္ဘောစရာ (သိုမဟုတ်) စားစရာတခုခုကျွင်းခဲ့သင်္လေဘး။

Yes	ကျူေးခဲ့	1
No	မကျွင်းခဲ့	2
Don't know/ Don't remember	မမှတ်မိ	98

M5.5 Have you ever given your child any solid/mushy food and/or any liquid including water?

မိခင်နိုအပြ်ရအေပါအဝင် အချီးအစာအမာ (သို့မဟုတ်) ပျစေ့သဘေစားအစာကို ကျွပေဖူးပါသလား။

Yes	ကျွေးဖူး	1	
No	မကျူေးဖူး	2	အပိုင်း၂.၆ သိုသွားပါ

M5.6 How long after delivery was the child given any solid/mushy food?
ကလးအသက်ဘယ်နှစ်လမှာမိခင်နိုအပြီ အချီးအစာအမာ (သို့မဟုတ်) ပျစေ့သဓာအစားအစာကို စတင်တိုက်ကျွပေပါသလဲ။

Record the number of months	လ အရအေတွက်ကို မှတ်သားရန် မမှတ်မိလျှင် 98 ကို
Code 98 for "Don't remember	ကုဒ်ရန်

M5.7 How long after delivery was the child given any liquid? ကလဧးမွေးပီြာယ်လဓာက်အကႃာမှာ ရအေပါအဝင် အချီးအရည်တစ်မျိုးမျိုး တိုက်ကျွနေခဲ့သလဲ။

Record the number of days.	ရက် အရအေတွက်ကို မှတ်သားရန်
Code 98 for "Don't remember	မမှတ်မိလျှင် ၉၈ ကိုကုဒ်ရန်

Children Under (5) Years Old (၅)နစ်အဓာက်ကလေး

Section 2.6: Nutrition အပိုင်း (၂.၆) အာဟာရ

Note: Ask only for mothers with children under 5 years old.

အသက် ၅ နှစ်အဓာက် ကလဧးရှိသဓာမိခင်ကိုမဧးရန်

SHOWCARD

M6.1 Since this time yesterday has (Name) received the following food? MA မနင့်ကဒီလိုအချိန်ကတည်းက ကလ ေ(အမည်) ဟာ အကော်ပါအစားအစာများကို စားခဲ့ပါသလား။ MA

Any rice, rice noodle, sticky rice, corn, wheat flour?	ဆန်တစ်မျိုးမျိုး၊ ဆန်ခငါက်ဆွဲ၊ ကဓာက်ညှင်း၊ ပခြာင်း၊ ဂျုံမှန်	1
Any locally available root or tuber; potato, arrowroot or taro?	ဒသေထွက်သစ်ဉ၊သစ်ဖု၊အာလူး၊အာတာလွတ်ဉ (သို့မဟုတ်) ပိန်းဉ တစ်မျိုးမျိုး	2
Locally available pumpkin, carrots, golden sweet potato? (Other locally available vegetables with orange/red flesh)	ဒသေထွက် ရွဖေရုံသီး၊မုန်လာဉ၊ ကန်စွန်းဉ။(အခ)်းဒသေ ထွက် အဝါရဓာင်/အနီရဓာင်ရှိသဓာဟင်းသီးဟင်းရွက်)	3
Any foods made from beans, peas, lentils or nuts. Eg Peanut (ground nut), Lentil (dahl), chick peas or beans	ပဲတဓာင့်၊ ပဲစစ္ပ၊ပဲနီကလးေ၊ အခွံမာသီးမှ ပုလြပ်ထားသဓာ အစားအစာတစ်ခုခု။ဥပမာ-မြေပဲ၊ ပဲနီကလးေ၊ ကုလားပဲ၊ ပဲတဓာင့်ရှည်	4
Any dark green leafy vegetables? Eg watercress, gourd (pumpkin) leaves, green spinach, tamarind leaves.	အစိမ်းရင့်ရဓာင်ရှိသဓာ ဟင်းသီးဟင်းရွက်တမျိုးမျိုး။ ဉပမာ – ကန်စွန်းရွက်၊ ဗူး (ဖရုံ) ရွက်၊ ဟင်းနနွယ်ရွက်၊မန်းကျည်း ရွက်များ။	5

Any locally available fruits with orange or red flesh? Eg papaya, ripe	ဒသေထွက် အဝါရဓာင်/အနီရဓာင်ရှိသဓာအသီး။ ဥပမာ-	6
mango	သင့်ဘဓာသီး၊ သရက်သီးမှည့်	O
	အခြးအသီးတစ်မျိုးမျိုး (သိုမဟုတ်) ဟင်းသီးဟင်း	
Any other fruits or vegetables? E.g. Tomatoes, bananas, guava, eggplant, cucumber, onion, garlic	ရွက်တစ်မျိုးမျိုး။ ဉပမာ- ခရမ်းချဉ်သီး၊ ငှက်ပျဓာသီး၊ မာလ	7
cucumber, omon, garne	ကာသီး၊ ခရမ်းသီး၊ သခွားသီး၊ ကြာ်သွန်နီ၊ ကြာ်သွန်ဖူြ	·
Liver, kidney, heart or other organ meats?	အသည်း၊ ကျဓာက်ကပ်၊ နလုံး၊ အခားကလီစာများ	8
	အမဲသား၊ သိုးသား၊ ဆိတ်သား၊ ကြာ်သား၊ကွြာ်သား၊	
Any meat such as beef, lamb, goat, chicken, rat or frog?	ဖားသားစသည် အသားတစ်မျိုးမျိုး	9
	ပင်လယ်စာ၊ အခွံမာရှိသဓာရသေတ္ တဝါ(သို့မဟုတ်)ငါးစို ၊	
Fresh or dried fish, shellfish, or seafood?(oysters, mussels, squid (not fish paste)	ငါးခြာက်။ (ကမာ မုတ်ကဓာင်၊ ယဓာက်သွား၊ ပည်ှ်ကီငြါး	10
nsii pastej	(ငါးပိမဟုတ်)	
Eggs? (chicken, quail, duck)	ဥများ (ကက်ြဉ၊ ငုံးဉ၊ဘဲဉ စသည်)	11
Yoghurt / other milk products/ tinned/ powder/ fresh milk?	ဒိန်ချဉ်(သိုမဟုတ်)အချီးနိုထွက်ပစ္စစည်းများ(နိုဆီ/နိုမှန်/	
	နိုစိမ်း)	12
	ဆီ (သို့မဟုတ်) အဆီ (သို့မဟုတ်) ဆီ၊အဆီတစ်မျိုးမျိုး	
Any oil or fats or foods made with any of these? Eg Sesame, sunflower, ground nut, palm oil	နှင့်လုပ်ထားသဓာအစာများ။ ဥပမာ- နှမ်း၊ နကော်၊မှမြေ)၊	13
ground nut, punn on	စားအုန်းဆီ	
	ထန်းလျက်၊ ချဓာကလက်၊ ချိချဉ်များ၊သကၢြီလုံးများ၊	
Any sugary foods such as jaggery, chocolates, sweets, candies, pastries, cakes or biscuits?	ဂျုံထဓာပတ်ဖင့််လုပ်ထားသဓာမုန်၊ ကိတ်၊ ဘီစကွတ်စသည်	14
canes of biseares.	သကႃၖႝၯႄတ်ပါသဓာအစားအစာ	
Salt / savory snacks / fish paste	ဆားလးေသဓာအမွူးေအကိုင်ကြဲသဓာမုန်၊ငါးပိ	15
Commercially available baby food (Dumex)	ဝယ်၍ရသဓာကလႜေအစားအစာ (ဥပမာ- Dumex,	
Commercially available baby food (Dufflex)	Nestel, Gold Power)	16
Tea/coffee	လက်ဖက်ရည်/က၏ဖီ	17
Plain water / sugar water / honey water	ရ/ေသကႃဨႜၟရည်/ပျားရည်	18
Juice / juice drink	သစ်သီးအချိရည်	19
Broth / soup	ဟင်းရည်/စွတ်ပုတ််	20

M6.2 How many meals did you feed (Name) from this time yesterday till now? (A meal consists of solid or mushy food) မန္ေကဒီလိုအချိန်ကစပီြအခုအချိန်အထိ သင် သင့်ကလးးကို အစာဘယ်နှစ်ကိမ်ကျွေးခဲ့လဲ။ (အစာမာ(သို့မဟုတ်) ပျော့သဓာ အစားအစာပါပါ)

How many meals did you feed	အကိမ််အရအေတွက်ကို မှတ်ပါ
(Name) from this time yesterday till	0 1 0 11
now? (A meal consists of solid or	မိခင်နိုတိုက်ကျွေးပါက ၉၉ ကိုကုဒ်ပါ
mushy food)	

M6.3 How many snacks did you feed (Name) from this time yesterday till now? မန္နကေဒီလိုအချိန်ကစပီး အခုအချိန်အထိ သင် သင့်ကလးးကို မုန်ပဲသရစော ဘယ်နှစ်ခုကျွးေခဲ့လဲ။

Record the number of times	အခုအရအေတွက်ကို မှတ်ပါ
Code 99 for "Breast milk only"	မိခင်နိုတိုက်ကျွေးပါက ၉၉ ကိုကုဒ်ပါ

Section 2.8: Childhood illness – Diarrhea အပိုင်း (၂.၈) ကလဘေဝ ဖျားနာခင်း၊ ဝမ်းလျှေရေဂေါ

Note: Ask only for mothers with under 5 years old.

အသက် ၅ နစ်အဓာက် ကလးေရှိသဓာမိခင်ကိုမငေးရန်

M8.1 Have any children under-five in the family suffered from diarrhea in the past 2 weeks? လွန်ခဲ့တဲ့ ၂ ပတ်အတွင်းက သင့်မိသားစုထဲက အသက် ၅ နှစ်အဓာက်ကလဧးတစ်ယဓာက်ယဓာက် ဝမ်းပျက်ဝမ်းလျှဓာရဓာဂါဖစ်ခဲ့ဖူးလား။

		Yes ဖစ်ဖူး	No မဖစ်မှူး	If "Yes", record completed age in months ဖစ်ဖူးလျင် ကလဒေအသက်အား လ ဖင့်မြှတ်သားရန်	Selected
Youngest Child	အငယ်ဆုံးကလေး	1	2		1
Second Youngest Child	ဒုတိယအငယ်ဆုံးကလေး	1	2		2
Third Youngest Child	တတိယအငယ်ဆုံးကလေး	1	2		3

Note: If none of the children suffered from diarrhea, go to Section 9.

If more than one child suffered from diarrhea, ask the mother who is more severe, select the code under

"Selected" column and ask only about that child.

Note: တစ်ယဓာက်မျ ဝမ်းပျက်ဝမ်းလျှဓာ မီဖစ်ဖူးပါက အပိုင်း ၉ ကိုသွားပါ။ တစ်ယဓာက်ထက်ပိုဖစ်ဖူးပါက မည်သူသည် အပြားထန်ဆုံးဖစ်ခဲ့သနည်းကို မိခင်အားမပေါ။ Selected ဟုဖဓာ်ပြာားသဓာ ကဓာ်လံမှ ကုဒ်ကို ဝိုင်းပါ ထိုနဓာက် ထိုကလအေကခြာင်းကိုမပေါ။

M8.2 Thinking about the most recent occurrence, did you seek treatment from any source? လွန်ခဲ့တဲ့ ၂ ပတ်အတွင်းက သင့်မိသားစုထဲက အသက် ၅ နှစ်အဓာက်ကလဧးတစ်ယဓာက်ယဓာက် ဝမ်းပျက်ဝမ်းလျှဓာရဓာဂါ ကုသမှခံ ယူခဲ့လား။

Yes	ခံယူဖူး		
		1	

No	မခံယူဖူး		
		2	M8.5 သိုသွားပါ
Don't know	မသိပါ		1.0
		96	

M8.3 From whom did you seek treatment? **SA** ဘယ်သူထံမှ ကုသမှကို ရရှိခဲ့လဲ။ **SA**

Doctor	ဆရာဝန်	1
Nurse	သူနာပုြ	2
Health Assistant	လက်ထဓာက်ကျန်းမာရမေမုး	3
Lady Health Visitor	အမျိုးသမီးကျန်းမာရးေဆရာ	4
MW	သားဖွားဆရာမ	5
AMW	အရန်သားဖွား	6
Community Health Worker (Gov)	လူထုကျန်းမာရဧးလုပ်သား	7
Health volunteer (INGOs/NGOs)	စတေနာ့ဝန်ထမ်း (NGOs, INGOs)	8
Doctors/nurses from mobile clinics	လှည်လည်ဆဧးကုဌာနမှဆရာဝန်၊ သူနာပု	10
Quack	ဆေးထိုးဆရာ	11
Drug Store	ဆနေဆိုင်	12
Others (Specify)	အဆြံ (ဖတ်ပပြ)	99

M8.4 နဲ M8.5 ကိုဖျက်ထားသည်။

SHOWCARD

M8.6 During the incidence of diarrhea, did you give your child any of the following? SA ဝမ်းပျက်ဝမ်းလျှခေရဘဂါခံစားနရေတဲ့ကာလအတွင်းမှာ သင့်ကလဧးကို အဓာက်ပါထဲက တခုခုကို သင်တိုက်ကျွနေခဲ့ပါသလား။ **SA**

ORS from a packet, after mixing it with boiled and cooled water?	ဓာတ်ဆားရည် (အထုပ်အားဖဓာက်၍ ရကျေက်အမေတွင်ဖျစ် တိုက်ခြ်း)	1
Other recommended home-made fluid?	အခြီးသင့်တတ်သတ အိမ်လုပ်အရည်တစ်မျိုးမျိုး	2
None of the above	တခုမှမဟုတ်ပါ	99

M8.7 Was there anything else given to the child to treat diarrhea?

ဝမ်းပျက်ဝမ်းလျှဧာရဧာဂါ ကုသရန် အချိုးတစ်ခုခုရဧာ တိုက်ကျွေးခဲ့လား။

Yes	တိုက်ကျွေး		
		1	
No	မတိုက်ကျွေး		
		2	အပိုင်း ၉ သိုသွားပါ။
Don't know	မသိပါ		. [. 6 . 1 . 9
		96	

M8.8 What else was given to treat the diarrhea? ${
m MA}$ လုပ်ခဲ့တယ်ဆိုရင် ဝမ်းပျက်ဝမ်းလျှေရောဂါ ကုသ/သက်သာရန် အခ ${
m I}$ ဘာလုပ်ခဲ့လဲ။ ${
m MA}$

Herbal medicine	ဆးေဘက်ဝင်သဓာ သစ်သီး၊သစ်ရွက်မှ ပုၺ်ပ်ထားသဓာဆ	6: 1
Antibiotics	ပိုးသတ်ဆရေ	2
Syrup	သဧာက်ဆဧးရည်	3
Pill	သဓာက်ဆမော်း	4
Zinc	ဇင့် ဆ ေး ဟြး	5
Injection	ထိုးဆဧး	6
Others (specify)	အဆြံး (ဖတ်ပြားပါ)	99

Section 2.9: Childhood Illness – Acute Respiratory Infection အပိုင်း (၂.၉) ကလဘေဝ ဖျားနာခင်း၊ ပင်းထန်သဓာ အသက်ရှလမ်းကခြာင်းဆိုင်ရာ ရဓာဂါဖစ်ခင်း

Note: Ask only for mothers with under 5 children. အသက် ၅ နစ်အဓာက် ကလဧးရှိသဓာမိခင်ကိုမဧးရန်

M9.1 Have any children under five in the family suffered from cough in the past 2 weeks? လွန်ခဲ့တဲ့ ၂ ပတ်အတွင်းက မိသားစုထဲက ၅ နှစ်အဓာက်ကလေးတစ်ယဓာက်ယဓာက်များ ချဓာင်းဆိုးရဓာဂါခံစားခဲ့ရသလေား။

		ချဓာင်းဆိုး	ချဓာင်းမဆိုး
Youngest Child	အငယ်ဆုံးကလေး	1	2
Second Youngest Child	ဒုတိယအငယ်ဆုံးကလေး	1	2
Third Youngest Child	တတိယအငယ်ဆုံးကလေး	1	2

M9.2 Have any children under five in the family suffered from fast breathing in the past 2 weeks? လွန်ခဲ့တဲ့ ၂ ပတ်အတွင်းက မိသားစုထဲက ၅ နှစ်အဓာက်ကလးေတစ်ယဓာက်ယဓာက်များ သာမန်ထက်ပိုပီြအသက်ရှမန်တာ/ အသက်ရှခက်ခဲတာဖစ်ခဲ့လား။

		အသက်ရှမြ န်	အသက်ရှမမြ န်	Selected	မးေမန်းရန် ရွးေချယ်ခဲ့လျင် ကလေး အသက် ကို လ ဖ _{င့်} ရှေးရန်
Youngest Child	အငယ်ဆုံးကလေ	1	2	1	
Second Youngest Child	ဒုတိယအငယ်ဆုံးကလေ	1	2	2	
Third Youngest Child	တတိယအငယ်ဆုံးကလေး	1	2	3	

Note: If none of the children suffered from cough OR fast breathing, go to Section 10.

If more than one child suffered from cough OR fast breathing, choose the child who suffered both symptoms and code under "selected" column for that child and ask only about that child.

If more than one child suffered from cough AND fast breathing (or) cough OR fast breathing, ask the mother who suffer more severely and select code under "Selected" for that child and only ask about that child. အသက်ရှုမန်ခြင်း ချဲခင်းဆိုးချင်း မရှိပါက အပိုင်း ၁၀ ကို သွားပါ။ ကလဘေယဓာက်ထက်ပိုပီး ချဲခင်းဆိုးခင်း သို့ အသက်ရှုမန်ခြင်း ရှိပါက အပိုင်း ၁၀ ကို သွားပါ။ ကလဘေယဓာက်ထက်ပိုပီး ချဲခင်းဆိုးခင်း သို့ အသက်ရှုမန်ခြင်း ရှိပါက ထိုကလးကိုရွေးချယ်ပါ။ ရူးေပီး ကြာဓာလံအဓာက်တွင် ကုဒ်ပီး ကြာလေးအကြာင်းကိုမပေါ။ တကယ်လို ကလဘေယဓာက်ထက်ပိုပီး ချဲခောင်းဆိုးခင်းနှင့် အသက်ရှုမန်ခြင်း သို့မဟုတ် ချဲခောင်းဆိုးခင်း သို့မဟုတ် အသက်ရှုမန်ခြင်း ရှိပါက မိခင်အား မည်သည့်ကလပေသည် ပိုပင်းထန်စွာခံစားရသနည်းဟုမပေါ။ ထိုနာဓာက် ရှုပေါ်း ကြာဓာလံအဓာက်တွင် ကုဒ်ပီး ကြလလေးအကြာင်းကိုမပေါ။

M9.7 Thinking about the most recent occurrence, was treatment given? အသက်ရှုမန်ခင်း ချင်းဆိုးချင်း ရှိပါက ကလၤေ (အမည်) ချင်းဆိုး/အသက်ရှုမန်ကုန်းက ဆင်းကုသခဲ့ပါသလား။

Yes	ကုခဲ့		
		1	
No	မကုခဲ့		
		2	Section 9.10 သိုသွားပါ။
Don't know	မမှတ်မိ		500000 5110 436 500
	_	96	

M9.8 When did you take the child for treatment/ after how many days since cough and rapid breathing began? SA ကုခဲ့တယ်ဆိုလျင် ချဇာင်းဆိုး/အသက်ရှမန်ပီးဂြာတည်းက ဘယ်နှစ်ရက်ကာမြ ကလင်းကို ကုသမှလုပ်ခဲ့တာလဲ။ SA

Within 24 hours	၂၄ နာရီအတွင်း	1
Within 48 hours	၄၈ နာရီအတွင်း	2
After 2 days	၂ ရက်ကႃပြီးနြဲဓာက်	3
After 3 days	၃ ရက်ကႃာပြီးနှတက်	4
Don't remember	မမှတ်မိ	98

M9.9 From whom did you seek treatment? **SA** ဘယ်သူထံမှ ကုသမှယူခဲ့တာလဲ။ **SA**

Doctor	ဆရာဝန်	1
Nurse	သူနာပုြ	2

Health Assistant	လက်ထဓာက်ကျန်းမာရမေမုး	3
Lady Health Visitor	အမျိုးသမီးကျန်းမာရဧးဆရာ	4
MW	သားဖွားဆရာမ	5
AMW	အရန်သားဖွား	6
Community Health Worker (Gov)	လူထုကျန်းမာရးေလုပ်သား	7
Health volunteer (INGOs/NGOs)	စတေနာ့ဝန်ထမ်း (NGOs, INGOs)	8
Doctors/nurses from mobile clinics	လှည်လည်ဆဧးကုဌာနမှ ဆရာဝန်၊ သူနာပုြ	10
Quack	ဆေးထိုးဆရာ	11
Drug Store	ဆေးဆိုင်	12
Others (Specify)	အချီး (ဖတ်ပပြ)	99

M9.10 Was the child given any drug for treatment? SA အဲဒီကလးကို ဆးေတစ်မျိုးမျိုး တိုက်ခဲ့သလား။SA

Yes	တိုက်ခဲ့	1	
No	မတိုက်ခဲ့	0	
		2	အပိုင်း ၁၀ သိုသွားပါ။
Don't know	မမှတ်မိ		1 10
		96	

M9.11 What type of drug (s) was the child given for treatment? MA ကလဂေးကိုဘယ်ဆပေပေးခဲ့သလဲ။MA

Antibiotics	ပဋိဇီဝဆေး	
		1
Paracetamol	ပါရာစီတမဓာ (Paracetemol)	
		2
Cough tablets/syrup	ချဓာင်းဆိုးပျဓာက်ဆပော်ႏ/ချဓာက်ဆိုးပျဓာက်ဆပေရ	
	ည်	
		3
Vitamins/Tonic	ဗီတာမင်ဆးေ/အားဆးေ	
		4
Others (Specify)	အချီး (ဖတ်ပြားပါ)	
		99
Don't know	မမှတ်မိ	
		98

Section 2.10: Childhood Illness – Malaria အပိုင်း (၂.၁၀) ငှက်ဖျားရတေါ

Note: Ask all households. အားလုံး ကို မရေန်။

		ဖစ်ခဲ့သည်	မဖစ်ခဲ့
Youngest Child	အငယ်ဆုံးကလေး	1	2
Second Youngest Child	ဒုတိယအငယ်ဆုံးကလေး	1	2
Third Youngest Child	တတိယအငယ်ဆုံးကလေး	1	2
Any other members (Specify)	အချီးမိသားစုဝင် (ဖတ်ပပါ)	1	2
Any other members (Specify)	အချိးမိသားစုဝင် (ဖတ်ပပါ)	1	2

M10.3 Did the child suffer any symptoms of fever with chills and rigor?

လွန်ခဲ့တဲ့၂ ပတ်အတွင်းက အဖျားကြာင့် သင့်အိမ်ထဓာင်စုအတွင်းက ကလးေတစ်ယဓာက်ယဓာက်/လူကီးပြာစ်ယဓာက်ယဓာက် နမေကဓာင်း (ချမ်းတုန်)တာဖစ်ခဲ့လား။

		Fever with chills ချမ်းတုန်ဖျားခင်	Fever without chills ချမ်းတုန်ဖျ ားခြ်း မဟုတ်		lf "Fever with chills and rigor", record completed age in months for children and years for adult ချမ်းတုန်ဖျားသဓာကလဲး/ လူ ကီး၏အသက်ကလဲး၏အသက်ကို လ ဖြွ့် ဖတ်ပပြီးလူကီး(၏အသက်ကို နှစ် ဖြွ့်ဖတ်ပပြ
Youngest Child	အငယ်ဆုံးကလေး	1	2	1	
Second Youngest Child	ဒုတိယအငယ်ဆုံးကလေး	1	2	2	
Third Youngest Child	တတိယအငယ်ဆုံးကလေး	1	2	3	
Any other members (Specify)	တခြးမိသားစုဝင် (ဖတ်ပပြ)	1	2	4	
Any other members (Specify)	တချီးမိသားစုဝင် (ဖတ်ပပ်)	1	2	5	

Note: If none of the household member suffered from fever with chills, go to Section 11.

If more than one household member suffered from fever with chills, ask the mother who suffered more severely and select code under "Selected" for that child and only ask about that child.

Note: မည်သည့် ကလေး/လူကီမြူ နမေကဓာင်းခင်း ချမ်းတုန်ခင်း အဖျားတက်ခင်း မရှိပါက အပိုင်း ၁၁ ကို သွားပါ။ တကယ်လိုကလးေ/ လူကီပြာစ်ယဓာက်ထက်ပိုပီခြူမ်းတုန်ခင်း အဖျားတက်ခင်း ရှိပါက မိခင်အား မည်သည့်ကလေးသည် ပိုပင်းထန်စွာခံစားရသနည်းဟုမပေါ။ ထိုနဓာက် Selected ကဓာ်လံအဓာက်တွင် ကုဒ်ပီးကြလဒေအကခြာင်းကိုမဒေပါ။

ချမ်းတုန်ဖျားသဓာ ကလးေအားလုံးကို ဖဓာ်ပပြ။ တစ်ဦးထက်ပိုက အပြီးထန်ဆုံး တစ်ယဓာက်ကို ရွင်းချယ်ထားပါ။ လွန်ခဲ့သဓာ (၂) ပတ်အတွင်းမှာ သင့်အိမ်ထဓာင်စုက ချမ်းတုန်ဖျားတဲ့ကလေးတွကေ ______ လိုသိရတယ်။ သူတိုတွထေဲက အပြီးထန်ဆုံးဖစ်ခဲ့တာဘယ်သူလဲ။ အသက် ______။ အမည်_____။

M10.4 Thinking about the last time your child/ one of your children experienced fever, did you seek advice or treatment from any source? သင့်ကလဲးနေဓာက်ဆုံးနမေကဓာင်း၍အဖျားတက်စဉ်က ကုသမှပုခ်ူပါလား။

Yes	ကုခဲ့		
		1	
No	မကုခဲ့		
		2	M10.7 သိုသွားပါ
Don't remember	မမှတ်မိ		10
		96	

M10.5 From whom did you seek treatment? **SA** ဘယ်သူထိမှ ကုသမှယျခဲ့တာလဲ။ **SA**

Doctor	ဆရာဝန်	1
Nurse	သူနာပုြ	2
Health Assistant	လက်ထဓာက်ကျန်းမာရေးမှး	3
Lady Health Visitor	အမျိုးသမီးကျန်းမာရးေဆရာမ	4
MW	သားဖွားဆရာမ	5
AMW	အရန်သားဖွား	6
Community Health Worker (Gov)	လူထုကျန်းမာရးေလုပ်သား	7
Health volunteer (INGOs/NGOs)	စတေနာ့ဝန်ထမ်း (NGOs, INGOs)	8
Doctors/nurses from mobile clinics	လှည့်လည်ဆဧးကုဌာနမှ ဆရာဝန်/သူနာပုြ	10
Quack	ဆငေးထိုးဆရာ	11
Drug Store	ဆနေဆိုင်	12

Others (Specify)	အဆုံး (ဖတ်ပပြ)	99

M10.6 How long after you noticed <NAME's> fever did you seek treatment from that person or place? အဲဒီသူဖျားနတောကို သင်သတိထားမိပီြာာယ်လင်္ဘေက်ကာမြှ ကုသမှကို ခံယူခဲ့တာလဲ။

Within 24 hours	၂၄ နာရီအတွင်း	1
Within 48 hours	၄၈ နာရီအတွင်း	2
After 2 days	၂ ရက်ကႃပြီးနြဲဓာက်	3
After 3 days	၃ ရက်ကႃပြီးနှုံဘက်	4
After a week	တစ်ပါတ်ကပြီးနြဲဓာက်	5
Don't remember	မမှတ်မိ	98

M10.7 Was the child/adult tested by blood test through finger prick? အဲဒီသူကို လက်ချင်းထိပ်ကလေးတွကိုဖင်္ဘေဂ်ပီညွှင်းစစ်ခဲ့လား။

Yes	သွေးစစ်ခဲ့	
		1
No	သွငးမစစ်ခဲ့	
	Ŭ	2
Don't remember	မမှတ်မိ	
		96

M10.8 Was (name) given any drugs? အဲဒီသူကို ဆဒေတစ်မျိုးမျိုးပဒေခဲ့လား။

Yes	ပငေးခဲ့		
		1	
No	မပဧးခဲ့		M10.10 သိုသွားပါ
		2	
Don't remember	မမှတ်မိ		
	,	96	

M10.9 What medicines were given to the child/adult? MA အဲဒီသူကို ဘာဆပော္ပပေမးခဲ့လဲ / MA

Herbal medicine	ဆးေဘက်ဝင်သဓာ	
	သစ်သီးသစ်ရွက်များမှလုပ်ထားသဓာဆဧး	1
Fever pill (specify name)	အဖျားပျဓာက်ဆပော်း(အမည်ဖဓာ်ပြားပါ)	2
Fever syrup (specify name)	အဖျားပျဓာက်ဆဧးရည် (အမည်ဖဓာ်ပြားပါ)	3
Antibiotics (specify name)	ပဋိဖီဝဆးေ(အမည်ဖတ်ပြားပါ)	4

Chloroquine	ငှက်ဖျားဆ ေး (Chloroquine)	5
Quinine	ငှက်ဖျားဖတ််ဆရေး (ကွီနိုင်းဆရေး)	6
Injection	ထိုးဆမေး	7
Other medicine (Specify)	အချီးဆငေး(အမည်ဖတ်ပပြေးပါ)	99
ACT- combo drug	ငှက်ဖျားခုခံတိုက်ဖျက်ဆရေ(ACT-COARTEM)	9
Don't know	မသိ	98

 $M10.10 \quad \hbox{Do you have a mosquito net(s) which is still usable in your house?}$

Yes	ရှိ	
		1
No	မရှိ	
		2

 $M10.11 \quad \text{Are they long lasting insecticide net or regular nets (needs regular treating)? } \textbf{MA}$ အဲဒီခင်ကတော် ကာရြည်ခံပိုးသတ်ဆင်းသုံးထားသစာခင်ကတော် (သို့မဟုတ်) ပုံမှန်ခင်ကတော် \mathbf{MA}

Long Lasting Insecticide Net	ကႃၭရှည်ခံပိုးသတ်ဆရေသုံးထားသဓာခြေထဓာင်	
		1
Regular Net	ပုံမှန်ခင််ထဇာင်	
		2
Don't know	မသိ	
		98

Yes	အိပ်ခဲ့	
		1
No	မအိပ်ခဲ့	
		2

Section 2.11: Contraception အပိုင်း (၂.၁၁) သန္ဓတေားခင်း

Note: Ask only housewife. အိမ်ထဓာင်ရှင်မများကို သာမရေန်

M11.1 Are you pregnant now? သင်ယခု ကိုယ်ဝန်ရှိနပေါသလား

Yes	ရှိ	
		1
No	မရှိ	
		2
Not sure/ Don't know	မသချော/မသိ	
		98

M11.2 Are you or your partner currently using any methods to delay or avoid pregnancy? သားဆက်ခ \mathfrak{p}_i ရန် သင် (သိုမဟုတ်) သင့်အိမ်ထဓာင်ဘက်က ယခုနည်းလမ်းတစ်ခုခုကို သုံးနလေား။

Yes	သုံးန	
		1
No	မသုံးနဘူး	
		2

M11.3 Can you please list methods of contraception that you are aware of? Any others else? (Probe more) MA, Do notprompt သင်သိသည့် သားဆက်ချားနည်းများကိုပခြာပနိုင်မလား။ MA, Do not prompt

Injection	ထိုးဆနေ	
		1
Pill (Daily/Emergency)	သဓာက်ဆရေ	
		2
IUD	သားအိမ်အတွင်း သားဆက်ချီးပစ္စစည်းထည့်ခင်း (အိုင်ယူဒီ)	
		3
Condom	ကွန်ဒုံး	
		4
Tubal ligation	အမျိုးသမီးသားကခြာဖတ်ခြင်း	
		5
Vasectomy	ယဓာင့်ကျားသားကခြာဖတ်ခြင်း	
		6
Lactational amenorrhea	မိခင်နိုတိုက်ကျွဒေခြ်းဖင့်သားဆက်ခားခြင်း	7
Abstinence	လိင်ဆက်ဆံမှရှဓာင်ကျဉ်ခ ြီး	8
Calendar method	ပြာခဒိန်အသုံးပုနည်း (အတူမနသေင့်ရက်မှတ်သားပီ[ရှုဓာင်ခင်း])	9
Withdrawal	သုတ်မလှူတ်ခင်ဖိုအင့်ဂါကို မအင့်ဂါမှဖယ်လိုက်ခင်း	-
Il.		10
Implant	လက်မဓာင်းအတွင်း သားဆက်ခႃား ပစ္စစည်းထည့်ခင်း	11
Others (Specify)	အချိုး (ဖတ်ပြားပါ။)	99

M11.4 Can you tell me which one of you described methods you are using as a major method including the major method used by spouse? SA, Do not prompt Ask only those who answered Code 1 at M11.2 သင်ယခု ကိုယ်ဝန်မရအဓာင် သန္ဓတေားနည်းကိုသုံးနတေယ်ဆိုရင် ဘယ်နည်းကိုသုံးနပေါသလဲ။ ခင်ပွန်းသည်သုံးသဓာ သားဆက်ချား နည်းလမ်းလည်းပါပါသည်။ (အဓိကသုံးနသေဓာနည်းကိုရပေါ)။

SA, Do not prompt . 11.2 မှာ Code 1 ဆိုမှ မ**ေး**ရန်။

Injection	ထိုးဆနေ	
	•	1
Pill (Daily/Emergency)	ဆပေဟိုး	
(- 7) - 87)	33336	2
шь	00 0 0 00 00	2
IUD	သားအိမ်အတွင်း သနဓတေားပစ္စစည်းထည့်ခင်း (အိုင်ယူဒီ)	
		3
Condom	ကွန်ဒုံး	
	011	4
Tubal ligation	အမျိုးသမီးသားကနာဖတ်ခင်း	T
i ubai ligation	38မျိုးသမီးသားကမျာမပြာမင်း	
		5
Vasectomy	ယဓာင့်ကျားသားကခြာဖတ်ခင်း	
		6
Lactational amenorrhea	မိခင်နိုတိုက်ကျူဒေခင်းဖင့်ညားဆက်ခားခင်း	
		7
Abstinence		/
Abstillence	လိင်ဆက်ဆံမှရှဓာင်ကျဉ်ခြ်း	
		8
Calendar method	ပကြုခဒိန်အသုံးပုန်ည်း (အတူမနသေင့်ရက်မှတ်သားပီး ရှုဓာင်ခ ြး)	
		9
Withdrawal	သုတ်မလွှတ်ခင်ဖိုအင့်ဂါကို မအင့်ဂါမှဖယ်လိုက်ခင်း	-
	a desact as a constitution of the constitution	10
T 1		10
Implant	အရဖော်းအဓာက်တွင် သန္ဓတေားကိရိယာ တစ်မျိုးထည့်ခင်း	
		11
Others (Specify)	အချိုး (ဖတ်ပြားပါ။)	99

M11.5 To whom did you go for advice regarding contraception and birth spacing? MA သားဆက်ချားရန် (သိုမဟုတ်) သားဆက်ချားရန်နှင့်ပတ်သက်ပီး အကံဝှာဏ် ရယူရန် သင် ဘယ်သူထံကို သွားခဲ့လဲ \mathbf{MA}

M11.6 From where did you receive services regarding contraception / services? MA ဘယ်သူဆီက သားဆက်ချီးပစ္စစည်း /ဝန်ဆဓာင်မှ ရရှိပါသလဲ။၊MA

		M11.5	M11.6
Doctor	ဆရာဝန်	1	1
Nurse	သူနာပုြ	2	2
Health Assistant	လက်ထဓာက်ကျန်းမာရမေမုး	3	3
Lady Health Visitor	အမျိုးသမီးကျန်းမာရဧးဆရာမ	4	4
MW	သားဖွားဆရာမ	5	5
AMW	အရံသားဖွားဆရာမ	6	6
Community Health Worker (Gov)	လူထုကျန်းမာရးေလုပ်သား (အစိုးရ)	7	7
Health volunteer (INGOs/NGOs)	ကျန်းမာရးေ စတေနာ့ဝန်ထမ်း (NGO,INGOs)	8	8

TBA	အရပ်လက်သည်	9	9
Doctors/nurses from mobile clinics	လှည်လည်ကျန်းမာရးေဆးေခန်းမှ ဆရာဝန်	10	10
Quack	ဆင်းထိုးဆရာ	11	11
Drug Store/ Pharmacist	ဆေးဆိုင်	12	12
Friends/neighbours	သူငယ်ချင်း/မိတ်ဆွေ	13	
Spouse	လင်မယား	14	
No one/ Don't receive services	မည်သူမျမဟုတ်/ မည်သည့်ဝန်ဆဇာင်မှမှမရပါ	98	98
Others (Specify)	အဆြံး (ဖတ်ပြားပါ။)	99	99

M11.7 I would like to ask you some questions about the future: would you like to have another child, or, would you prefer not to have any more children? အနာဂတ်နှင့်ပတ်သက်သဓာမခေွန်းအချိုကိုမခေျင်ပါတယ်။ သင်နဓာင်မှာ ကလခေထပ်လိုချင်သလေား။ ဒါမှမဟုတ် မလိုချင်တစေ့ ဘူးလား။

Have another child	ကလဧးထပ်လိုချင်	
		1
No more children/none	ကလဧထပ်မလိုချင်	
		2
Undecided/don't know	မဆုံးဖတ်ရသေး/မသိ	
		98

Section 2.12: Knowledge အပိုင်း (၂.၁၂) အသိပညာ

Ask all housewives All questions in this section are unaided questions. အိမ်ထဓာင်ရှင်မအားလုံးကိုမရေန်။

ယခုအခန်းမှ မဧးခွန်းများအားလုံးအတွက် အဖြေများကို ဖတ်ပဖြတ်ပလြို မရပါ။

M12.1 What are the danger signs during **pregnancy** indicating the need to seek health care? Anything else? **MA** ကိုယ်ဝန်ဆင်းစဉ်ကာလဆင်းရုံ၊ ဆင်းခန်းသို့သွားရန်လိုအပ်သင်္ အန္နတရာယ်လက္ခဏာများကိုဖတ်ပပြါ။ ထပ်ရှိပါသင်္လေား။ **MA**

Fever and too weak to leave the bed	အဖျားရှိခြ်း၊အိပ်ရာမှမထနိုင်လဓာက်အဓာင်အလွန်အားနည်းခြ်း	1
Shortness of breath/Difficulty Breathing	အသက်ရှုမဝခြ်း/ အသက်ရှခက်ခဲခြ်း	2
Bleeding	မိန်းမကိုယ်မှ သွဲေဆင်းခင်း	3
Severe headache/dizziness	အပင်းအထန်ခငါင်းကိုက်ခင်း/ခငါင်းမူးခင်း	4

Loss of fetal movement	သန္ဓသေားလုပ်ရှားမှမရှိတဓာ့ခ ြ်း	5
Fits	တက်ခင်း	6
Severe abdominal pain	ပင်းပင်းထန်ထန်ဝမ်းဗိုက်နာကျင်ခင်း	7
Swelling of face/hands/feet	မျက်နာ/လက်/ခြေထဓာက်ရဓာင်ရမ်းခင်း	8
Unconsciousness	သတိလစ်ခြီး	9
Blurred vision	အမင််ာဝေါးခင်း	10
Significantly decreased urine	သိသာစွာဆီးနည်းသွားခင်း	11
Don't know	မသိ	98
Other (specify)	အဆြံး (ဖတ်ပြားပါ။)	99

M12.2 What are the danger signs **during delivery** that indicates the need to seek emergency care outside home? Anything else? **MA** မွေးဖွားစဉ်ကာလ ဆင်းရုံ၊ ဆင်းခန်းသို့သွားရန်လိုသင်္ အန္ဝာရာယ်လက္ခဏာများကိုဖင်္ခပြါ။ ထပ်ရှိပါသင်္သေလား။ **MA**

Prolonged delivery of more than 12 hours	ဗိုက်နာပီြ၁၂နာရီကျទ်သည်အထိကလးေမမွငးနိုင်ခြ်း	1
Bleeding	သွေးသွန်ခင်း	2
Retained placenta (over 1 hour)	ကလဧးမွေးေပီး တြစ်နာရီကာြသည်အထိ အချင်းမကျခင်း	3
Fits	တက်ခင်း	4
Shortness of breath	အသက်ရှမဝခင်း	5
No abdominal pain after 6 hours after membrane rupture	ရမ္စောပပေါက်ပီ[၆ နာရီကာြသည်အထိ ဗိုက်မနာခင်း	6
Don't know (SA)	မသိ	98
Other (specify)	အဆြီး (ဖတ်ပြားပါ။)	99

M12.3 What are the danger signs **after giving birth** that indicate the need to seek emergency care outside of the home? Anything else? **MA** မွေးဖွားပီးကြာလ ဆင်းရုံ၊ ဆင်းခန်းသို့သွားရန်လိုသဓာအနတရာယ်လက္ခဏာများကိုဖဓာ်ပပြု။ ထပ်ရှိပါသင်းလား။ **MA**

Excessive bleeding	သွေးသွန်ခင်း	1
Fever and too weak to get out of bed	ဖျားပီြအိပ်ရာမှမထနိုင်အဓာင် အလွန်အားနည်းခြီး	2
Smelly vaginal discharge	မိန်းမကိုယ်မှ အနံဆိုးသဧာ အရည်ဆင်းခင်း	3

Fits	တက်ခင်း	4
Severe abdominal pain	ပင်းပင်းထန်ထန် ဝမ်းဗိုက်နာကျင်ခင်း	5
Shortness of breath	အသက်ရူမဝခ ြီး	6
Painful, red, or torn vagina	မိန်းမကိုယ်နာကျင်ခင်း၊ နီခင်း (သိုမဟုတ်) စုတ်ပဲခင်း	7
Painful, swollen nipples or breasts	နိုသီးခဓါင်း (သို့မဟုတ်) ရင်သား နာကျင်ခ ြီး ၊ ရဓာင်ရမ်းခ ြီး	8
Difficult to urinate	ဆီးသွားရန်ခက်ခဲခြီး	9
Incontinence or urine dribbling	ဆီးမထိန်းနိုင်ခြ်း (သို့မဟုတ်) ဆီးတစ်စက်စက်ကျခြင်း	10
Don't know (SA)	မသိ	98
Others (specify)	အဆြံး (ဖတ်ပြားပါ။)	99

M12.4 Can you mention any danger signs indicating that newborns may be sick and you need to seek health care? Anything else? **MA** မွေးကင်းစကလးအတွက် ဆင်းရုံ၊ဆင်းခန်းသို့သွားရန်လိုသဓာ နမေကဓာင်းဖစ်နိုင်သဓာ အသွင်အပ**ြာ**က္ခဏာများကို ဖဓာ်ပပါ။ ထပ်ရှိပါသင်းလား။ **MA**

Very small child	ကလဧးအလွန်သဧးခင်း	1
Poor sucking	နိမစိုနိုင်ခင်း	2
Fast noisy breathing, inward drawn chest	အသက်ရှုမန်ခြင်း၊ လည်ချဓာင်းအစ်ဆိုသံကားခြင်း ရင်ဘတ် ချိုင့်ဝင်ခင်း	3
Very sleepy, fatigue, poor movement	မှိန်းခင်း၊ နံးခင်း	4
Fever	အဖျားရှိခ ြ း	5
Poor movement	ခြေလက် လုပ်ရှားမှန်းကွေးခြင်း	6
Fit	တက်ခြီး	7
Yellow discoloration, jaundice	အသားဝါခင်း	8
Skin infection	အရဟေးပည်ဖုများ(၁၀)ခုထက် ကျစ်ခင်း၊ ပည်ဖုကီးမြျား ရှိခင်း၊ အရပော်းရဓာင်ခင်း၊ နီခင်း၊ မာခင်း	9
Bleeding from cord or body	ချက်မှသွေးထွက်ခြ်း	10

Unconscious	သတိလစ်ခြီး	11
Grunting	ညည်းခင်း	12
Condition not improving	ကလဧးရဓာဂါပိုဆိုးလာသည်ဟုထင်ရခ ြီး	13
Swollen/redness discharge from eyes	မျက်လုံးရဓာင်၍ ပည််ထွက်ခင်း	14
Don't know (SA)	မသိ	98
Other (specify)	အဆုံး (ဖတ်ပြားပါ။)	99

M12.5 Do you know the danger signs of pneumonia? / Can you identify the danger signs of pneumonia? MA နမိုးနီးယား ရဓာဂါ၏ အန္နတရာယ်ရှိသဓာ လက္ခဏာတွကေို ပခြာပြားနိုင်မလား။ ထပ်ရှိပါသဒေသလား။ MA

Fits	တက်ခင်း	
116	03(7)326.	1
Unable to drink or feed	မစားနိုင်တဧာ့ခင်း၊ နိုမစိုနိုင်တဧာ့ခင်း	2
Drowsiness	ကလဧးမှိန်းနခေင်း	3
Unconscious	သတိလစ်ခင်း	4
Continuous vomiting	အဆက်မပတ်ြအစေ့အန်ခင်း	5
Cyanosis in lips, nails and tongue	နတ်ခမ်းများ၊ လက်သည်းများနှင့် လျာများ ဟြနမ်းလာခင်း	6
Coldness of extremities	လက်ဖျား၊ ခြေဖျား အးေစက်ခြင်း	7
Cough	ချဓာင်းဆိုးခ ြ း	8
Fast/rapid breathing	အသက်ရှမန်္ဂလာခင်း	9
Sunken chest/indrawn chest	ရင်ဘတ်ချိင့်ဝင်အဓာင် အသက်ရှခင်း	10
Wheezing	လည်ချဓာင်းအစ်ဆိုသံကၢြးခင်း	11
Don't know (SA)	မသိပါ	98
Other (specify)	အခြီ (ဖတ်ပြေးပါ။)	99

M12.6 Can you identify danger signs of diarrhea in children? MA ကလေးမှာဖစ်တဲ့ ဝမ်းလျှောရဓာဂါ၏ အန္**တရာယ်ရှိသ**ော လက္**ခဏာ များကို ပ**ြားပြားနိုင်လား။ MA

Sunken eyes	မျက်တွင်းချိင့်ခင်း	1
Restlessness	ဂနာမင်မြဲဖစ်ခင်း	2

Drowsiness with fatigue	မှိန်းခြ်း၊နုံးခြ်း၊ သတိလစ်ခြ်း	3
Intense thirst	ရအေလွန်ငတ်ခြီး	4
Dry throat	လည်ချဓာင်းခြာက်ခြီး	5
Pinched skin gets back very slowly	ဝမ်းဗိုက်အရပော်းကိုဆွဲမကြ့်ပါက နဂိုအနသေ့ိ ချက်ချင်း ပန်မရဓာက်ခင်း	6
Don't know (SA)	မသိ	98
Other (specify)	အဆြံး (ဖတ်ပြားပါ။)	99

M12.7 What are the causes of malaria? ${
m MA}$ ငှက်ဖျားရတေဂါဖစ်စာသေဘေရာတွကေဘာတွလေဲဆိုတာမမေးချင်ပါတယ်။ ${
m MA}$

Mosquito Bites	ခင်ကိုက်ခင်း	1
Witchcraft	စုန်းပုစ်ားခင်း	2
Rainy season	မိုးရာသီ	3
Intravenous drug use	အကြာဆမေသွင်းခ ြ း	4
Blood infusions	သွေးသွင်းခင်း	5
Injections	ဆငေးထိုးခင်း	6
Don't know (SA)	မသိ	98
Other (specify)	အဆြံး (ဖတ်ပြားပါ။)	99

Section 2.13: Health Contacts and Source of Information အပိုင်း (၂.၁၃) ကျန်းမာရနေနှင့် ပတ်သက်သဓာ သတင်းအချက်အလက် ဧာစ်မစ်များ

ASK ALL. SHOWCARD အိမ်ထဓာင်စု အားလုံးကိုမဧးရန်

M13.1 During the last month, how often have you come in contact with each of the following? SA PER ROW ပီးခြဲတဲ့လအတွင်း အဓာက်ပါတွထေဲက တစ်ခုခုနှင့် သင်ဘယ်နှစ်ကိမ်များဆက်သွယ်ခဲ့လဲ။ SA PER ROW

1-3times တစ်ကိမ်မှ သုံးကိမ်	4 times and more	Never
သုံးကမျှ		

			၄ ကိမ်ြနင့် အထက်	မဆက်သွယ် ခဲ့ပါ
Doctor (Government)	ဆရာဝန် (အစိုးရ)	1	2	3
Doctor (Private)	ဆရာဝန် (ပုဂ္ဂလိက)	1	2	3
Nurse (Government)	သူနာပု(ြအစိုးရ)	1	2	3
Nurse (Private clinic)	သူနာပု(ြဟုဂ္ဂလိက)	1	2	3
Midwife	သားဖွားဆရာမ	1	2	3
Community health volunteer	လူထုကျန်းမာရးေလုပ်သား	1	2	3
Mobile clinic / outreach	လှည့်လည်ကုသသဓာဆဧးခန်း၊ အဖွဲ့အစည်းတစ်ခုခုမှ ကျန်းမာရဧး ဝန်ဆဓာင်မှ	1	2	3
Traditional Birth Attendant	အရပ်လက်သည်	1	2	3
Traditional Healer	တိုင်းရင်းဆဧးဆရာ	1	2	3

M13.2 Who is your primary source for information or advice on health and nutrition? **MA** ကျန်းမာရးေအာဟာရနှင့်ပတ်သက်တဲ့ အကံဉာဏ်တွ ေသတင်းအချက်အလက်တွ ေကို ဘယ်သူဆီက အဓိကရပါသလဲ။ **MA**

No one	မည်သူဆီကမှမရ	2
Government doctor	အစိုးရဆရာဝန်	3
Government nurse	အစိုးရသူနာပုြ	4
Private doctor	ပုဂ္ဂလိကဆရာဝန်	5
Private nurse	ပုဂ္ဂလိက သူနာပုြ	6
Mobile clinic	လှည့်လည်ကုသသဓာဆဧးခန်း	7
Midwife	သားဖွားဆရာမ	8
Community health worker	လူထုကျန်းမာရးေလုပ်သား	9
Trained volunteer	သင်တန်းတက်ထားသဓာစတေနာ့ဝန်ထမ် ႏ	10
ТВА	အရပ်လက်သည်	11

Husband	ခင်ပွန်း	12
Mother/Mother in law	မိခင်/ ယဓာက္ခခမ	13
Friend/Neighbor	မိတ်ဆွ/ေသူငယ်ချင်း/အိမ်နီးချင်း	14
Traditional healer	တိုင်းရင်းဆဧးဆရာ	15
Village elder	ကျဧးရွာအက်ိနြာကဲ	98
Others (specify)	အဆြီ (ဖတ်ပြားပါ။)	99

SHOWCARD

M13.3 In the past month, have you received any health messages from the following: MA ပီခြဲတဲ့လအတွင်းအဓာက်ပါတွင်္ထေမှ ကျန်းမာရမေနှင့်ပတ်သက်သဓာသတင်းများရခဲ့သမေလား။ MA

Doctor	ဆရာဝန်	1
Nurse	သူနာပုြ	2
Health Assistant	လက်ထဓာက်ကျန်းမာရေးမှး (HA)	3
Lady Health Visitor	အမျိုးသမီးကျန်းမာရးေဆရာမ	4
MW	သားဖွားဆရာမ	5
AMW	အရံသားဖွားဆရာမ	6
Community Health Worker (Gov)	လူထုကျန်းမာရးေလုပ်သား (အစိုးရ)	7
Health volunteer (INGOs/NGOs)	ကျန်းမာရးေ စတေနာ့ဝန်ထမ်း (NGO,INGOs)	8
TBA	အရပ်လက်သည်	9
Doctors/nurses from mobile clinics	နယ်လှည့်ကျန်းမာရးေဆးေခန်းမှ ဆရာဝန်	10
Quack	ဆင်းထိုးဆရာ	11
Drug Store/ Pharmacist	ဆင်းဆိုင်	12
Friends/neighbors	သူငယ်ချင်း/မိတ်ဆွ	13
Spouse	လင်မယား	14
Radio	ရဒေီယို	15

Newspaper	သတင်းစာ	16
TV	တီဗီ (ရုပ်မင်ညံကား)	17
No one/Nowhere else (SA)	ဘယ်နရောကမှမရပါ	98
Others (specify)	အဆုံး (ဖတ်ပြားပါ။)	99

Module 3: LIVELIHOODS

အပိုင်း (၃) အသက်မွှငးဝမ်းကခြာင်းဆိုင်ရာ မင်းခွန်းလွှာ

Section 3.1: Source of HH Income

အပိုင်း (၃.၁) အိမ်ထဇာင်စု၏ ဝင်ငွအေရင်းအမြာ

- L1.1 What were the sources of income for your household during the previous 12 months? MA လွန်ခဲ့သင်္ဘာ ၁၂-လအတွင်းကမိသားစုဝင်ငွရေသင်္ဘေလုပ်ငန်းများကိုဖင်္ပါပပြု။(အဖြောစ်ခုထက်ပိုနိုင်)
- L1.2 List the **three most important** sources of income for your household during the last 12 months. လွန်ခဲ့သင်္ ၁၂-လကာလအတွင်း မိသားစုအတွက် အရးကီးဆုံးသင်္ဘေင်ွအေရင်းအမ**ာ်**(၃) ခုကို ဖဓာ်ပါ့။

Note: From the selected income sources from L1.1, rank 1-3 at L1.2.

L1.1 တွင် ရူးေချယ်ထားသဓာ ဝင်ငွမှေ အဆင့်သတ်မှတ်ပါ။ L1.2 တွင် အရ**ေးကီ**အြာဆင့် (၁-၃)

သတ်မှတ်ပဧးပါ။

		L1.1	L1.2 အရးေကီဆုံး(1-3)
Grow Agricultural crops (all food and non- food cash crops)	စိုက်ပျိုးရးေသီးနံများကိုယ်တိုင်စိုက်(အစားအ စာနှင့် အစားအစာမဟုတ်သဓာဝင်ငွရေသီးနံအား လုံး)	1	
Livestock and poultry breeding	မွေးမူရြးးကိုယ်တိုင်လုပ် (ကြ်၊ ဝက်၊ ဘဲစ သည်မွsေခြ်း)	2	
Fish breeding/catching	ငါးပုစွန်မွေး/ဖမ်းခ ြီး	3	
Small scale trading of agricultural products (all food and non-food cash crops)	စိုက်ပျိုးရမေထွက်ကုန်များအားအသမေားကုန် သွယ်ရဓာင်းချခင်း	4	
Small scale trading of livestock and fishery products	မွေးမူရြးေနှင့်ရထွေက်ပစ္စစည်းများအားအသဒေ စားကုန်သွယ်ရဓာင်းချခင်း	5	

Small scale trading of non-agricultural products (forest products and non-timber forest products)	စိုက်ပျိုးရးေမဟုတ်သဓာပစ္စစည်းအားအသဧးစာ းကုန်သွယ်ရဓာင်းချခင်း (သစ်တဓာထွက်နှင့် သစ်မ ဟုတ်သဓာသစ်တဓာထွက် ပစ္စစည်းများ)	6	
Small Shop/grocery store	ဈးေဆိုင်ငယ်/ကုန်စုံဆိုင်	7	
Hawker	လမ်းလျှဓာက်ဈးေသည်/ခငါင်းရွက်ဈးေသည်	8	
Large scale trader/dealer	ကုန်သည်/ပွဲစား	9	
Casual labor- agriculture, fishery, forestry, other	ကျပန်းလုပ်သား- စိုက်ပျိုးရးေ၊ ရလေုပ်ငန်း၊ သစ်တဓာ၊အခၢြး	10	
Government (pension)/NGO assistance (cash for work)	အစိုးရ (ပင်စင်)၊NGO မှထဓာက်ပံ့ပင်းငွငေ(Cash For Work)	11	
Full time employment	အချိန်ပြာ့်ပုံမှန်အလုပ်	12	
Service Provider	ဝန်ဆဓာင်မှလုပ်ငန်း	13	
Remittances/Gifts/Migrant labours	အ၀းေမှထဓာက်ပံ့ပဂးပိုင္ဂ/ေလက်ဆဓာင်	14	
No Income	ဝင်ငွမေရှိ	98	
Other (Specify)	အခြး (ဖတ်ပပ်)	99	

SHOWCARD

L1.3 What is the average monthly total income for your household from all sources in a year? SA ပုံမှန်လတစ်လတွင် လုပ်ငန်းအားလုံးမှ သင်၏မိသားစုရရှိသဓာ စုစုပငါင်းပျမ်းမျှဝင်ငွကေိုပခြာပ $\mathfrak SA$

Less than Ks 25,000	၂၅,၀၀၀ ကျပ် ထက်နည်း	1
> Ks 25,001 – Ks 50,000	၂၅,၀၀၁ ကျပ် မှ ၅၀,၀၀၀	2
> Ks 50,001 – Ks 75,000	၅၀,၀၀၁ ကျပ် မှ ၇၅,၀၀၀	3
> Ks 75,001 – Ks 100,000	၇၅,၀၀၁ ကျပ် မှ ၁၀၀,၀၀၀	4
> Ks 100,001 – Ks 150,000	၁၀၀,၀၀၁ ကျပ် မှ ၁၅၀,၀၀၀	5
> Ks 150,001 – Ks 200,000	၁၅၀,၀၀၁ ကျပ် မှ၂၀၀,၀၀၀	6
> Ks 200,001 – Ks 250,000	၂၀၀,၀၀၁ ကျပ် မှ ၂၅၀,၀၀၀	7
> Ks 250,001 – Ks 300,000	၂၅၀,၀၀၁ ကျပ် မှ ၃၀၀,၀၀၀	8

Over Ks 300,000	ကျပ် ၃၀၀,၀၀၀ အထက်	9
Don't know/no response	မသိပါ/မဖြဆို	98

L1.4 How do you describe your household's financial well being over the past 12 months with the previous year? လွန်ခဲ့သင္သာ ၁၂-လအတွင်းက မိသားစုဝင်ငွကိုေ မတိုင်မီတစ်နှစ်က အလားတူအချိန်ဝင်ငွနေှင့် နိုင်းယှဉ်ဖဓာ်ပ \mathbf{b} ။

Very good	အရမ်းကဓာင်း	1
Somewhat good	အတိုင်းအတာတခုထိကဓာင်း	2
Neutral (the same as before)	ပုံမှန် (အရင်လိုပါပဲ။)	3
Somewhat not good	အတိုင်းအတာတခုထိမကဓာင်	4
Not good at all	လုံးဝမကဓာင်း	5

Section 3.2: Casual Employment (not full-time) အပိုင်း (၃.၂) ကျပန်းအလုပ် (အချိန်ပည့်မဟုတ်)

L2.1 How do you describe the employment availability in the past 12 months in this area with the previous year? မနစ်ကနင့်စာလျင် ဒီနှစ် ဒီဒသေမှာ လွန်ခဲ့တဲ့ ၁၂ လအတွင်း အလုပ်အကိုင်အခွင့်အလမ်း အခြေအနကေို ဘယ်လိုပြာမလဲ။

Very good	အရမ်းကတင်း	1
Somewhat good	အတိုင်းအတာတခုထိကဓာင်း	2
Neutral (the same as before)	ပုံမှန် (အရင်လိုပါပဲ။)	3
Somewhat not good	အတိုင်းအတာတခုထိမကဓာင်	4
Not good at all	လုံးဝမကဓာင်း	5

Section 3.3: Household Diet Diversity Score အပိုင်း (၃.၃) အိမ်ထဓာင်စု၏ အစားအစာမျိုးစုံကွဲဟြးမှ အတိုင်းအတာ

L3.1 Now I would like to ask you about the types of foods that you or anyone else in your household ate **yesterday** during the day and night. Did you or anyone else in your HH eat: Anymore? **MA, CAN PROBE**

Note: If they have unusual event yesterday, please ask a day before for usual meals.

မနင့်က နင့်ပိုင်းနှင့်ညပိုင်းတွင် သင်နှင့်သင့်မိသားစုတို့ စားသဓာက်သဓာအစားအစာအကြောင်းကို မမေန်းလိုပါသည်၊ သင်ကိုယ်တိုင် (သို့) မိသားစုဝင်တစ်ဦး အဓာက်ပါအစားအစာကို စားခဲ့ပါသလား။ **MA,** စကားလမ်းကြောင်းပပေါ။

Note: တကယ်လိုမန့်ကေ ပုံမှန်မဟုတ်သဓာ အဖစ်အပျက်ရှိခဲ့ပါက ထိုနှင့်မတိုင်ခင် သာမန်အစားအသဓာက်စားခဲ့သဓာ နှင့်ကိုသာမင်းပါ။

Any rice, sticky rice, or any other food made from	ဆန် (ထမင်း)၊ ကဓာက်ညှင်း၊ ပခြာင်း၊ ဂျုံဘာလီ၊နှံစားပခြာင်း	1
rice, sticky rice, maize, wheat, barley, oats, millet, sorghum?	စသဓာပစ္စစည်းများ၊ သိုမဟုတ် ၄င်းပစ္စစည်းများနှင့်လုပ်သဓာ	
	အစားအစာ တစ်ခုခု၊	
Any noodles, bread, biscuits or any other foods	ခငါက်ဆွဲ၊ ပငါင်မုန့်၊ ဘီစကစ် (သို) ဆန် (သိုမဟုတ်)၊ ကဓာက်ညှင်း	2
made from of flour/sticky rice	(သို့) ဂျုံဖင့်လုပ်ထားသဓာ အစားအစာတစ်ခုခု၊	
Any potatoes, cassava, yams, taro, or any food made from roots or tubers?	အာလူး၊ ပီလဓာပီနံဉ၊ မျဓာက်ဉ၊ ပိန်းဉ (သို့) အပင်ဉများနှင့် ပုလှုပ်ထား	3
made from roots of tubers:	သဓာ အစားအစာတစ်ခုခု၊	
Bamboo shoot, mushroom, etc.	မျစ်၊မို စသဓာသစ်တဓာထွက်အစားအစာများ	4
Any vegetables?	ဟင်းသီးဟင်းရွက်များ၊	5
Any fruits?	သစ်သီးများ၊	6
Any beef, pork, lamb, goat, rabbit, chicken, duck,	အမဲသား၊ ဝက်သား၊သိုးသား၊ ဆိတ်သား၊ ယုန်သား၊ ကြာ်သား၊ဘဲသား၊	7
other birds, other meats or organs such as liver, heart, kidney etc?	ငှက်သား၊ အချေးအသား (သို့) အသည်း၊ နှလုံး၊ကျဓာက်ကပ် စသည်ဖြ	
, ,	တစ်ခုခု၊	
Any other meats from frogs, rats, snakes, dogs, cats etc?	ဖားသား၊ ကွက်ြသား၊မွညြား၊ခွဒေသား၊ ကခြာင်သား တစ်ခုခု၊	8
Any eggs from chickens, quails, ducks or other birds?	ကက်ြဉ၊ ငုံးဉ၊ ဘဲဉ၊ အခႃဨႏဌက်ဉ တစ်ခုခု၊	9
Any fish, crabs, prawns, or shellfish, either fresh or	ငါး၊ ဂဏန်း၊ပုဇွန်၊ အခွံပါသဓာပင်လယ်သတ္ တဝါ တစ်ခုခု ကို အစိမ်း	10
dried?	(သို) အခြာက်	
Any food made from gram, peas, cowpeas, pigeon	မတ်ပဲ၊ ဘိုကိတ်ပဲ၊ ပဲစဉ်းငုံ၊ ပဲရာဇာ၊ ပဲတဓာင့်ရှည်၊ မြောစသည်တိုဖင့်	11
peas, lentils, beans, peanuts or other nuts?	ပုလြပ်ထားသဓာ အစားအစာတစ်ခုခု၊	
Any milk, milk solids, yogurt, cheese, or other milk	နွားနို၊ နိုခဲ၊ ဒိန်ချဉ်၊ ဒိန်ခဲ (သို) အချားနိုဖင့် ပုလုပ်ထားသဓာ အစားအ	12
products?	စာတစ်ခုခု၊	
Any food made with peanut oil, coconut oil, palm	မြေပဲဆီ၊ အုန်းဆီ၊ စားအုန်းဆီ၊ နှမ်းဆီ၊ နကော်နာီ (သို့) အခားဆီ	13
oil, sesame oil, sunflower oil or other oils, animal fat, butter or margarine?	တစ်ခုခု၊ တိရစ္ခဆာန်အဆီ၊ ထဓာပတ်၊ မာဂျရင်း တိုဖင့်ြပုလြပ်သဓာ	
	အစားအစာ၊	
Any sugar, jaggery, honey?	သကား၊ ထန်းလျက်၊ ပျားရည်ပါသဧာ(သိုမဟုတ်)သကား၊ထန်းလျက်၊	14
	ပျားရည်သည်တို့ဖင့််လုပ်ထားသဓာအစားအစာ၊	
Coffee, tea, green tea, black tea, pickle tea	ကတ်ဖီ (သို့) လက်ဖက်ရည်၊ လက်ဖက်သား။ လက်ဖက်ချဉ်	15

L3.2 How many meals did your household eat yesterday? **SA**

မနစ္နက သင့်အိမ်ထဓာင်စု ထမင်းဘယ်နစ်နပ်စားခဲ့လဲ။ ${f SA}$

1 meal	တစ်နပ်	1
2 meals	နှစ်နပ်	2
3 meals	သုံးနပ်	3
More than 3 meals	သုံးနပ်ထက်ပိုသဓာ	4

L3.3 Over the past week, how many days did you household eat meat? ပီးခြဲတဲ့တစ်ပတ်အတွင်းက ဘယ်နှစ်ရက်လဓာက် သင့်မိသားစုအသား၊ ငါးစားခဲ့လဲ။(အမဲသား။ ဝက်သား။ သိုးသား၊ဆိတ်သား၊ယုန်သား။ ကက်သား။ဘဲသား အချီးငှက်/တဓာင်ပံပါ သဓာအကဓာင်သား။ ဉ။ ကလီစာ။ ငါး။ ပုစွန်။ ဂဏန်း။ မွခြ၊ ဖား။ ကွက်ြ။)

Record the number of days	ရက်ဖင့်ြဖတ်ပရြန်

Section 3.4: Months of Adequate HH Food Provisioning အပိုင်း (၃.၄) အိမ်ထဓာင်စုအတွက် အစားအစာလုံလဓာက်သဓာလများ

L4.1 I'll read out the months here. Which of these months did you have problems meeting food needs of your household? MA တစ်နှစ်တာ၏လအသီးသီးအတွက် (ဆန်/ထမင်း) အစားအစာရရှိမှအခြာနကေို သိရှိလိုပါသည်၊ လွန်ခဲ့သဇာ ၁၂-လနှင့် ယင်းမတိုင်မီနှစ် ၁၂-လကာလ များကို နိုင်းယှဉ်စဉ်းစားရန်ဖစ်ပါသည်။ လတွကေိုဖတ်ပပါမယ်။ သင့်အိမ်ထဓာင်စုအတွက် အစားအစာ အခက်အခဲကုံတြွနေဲ့ရ တဲ့လက ဘယ်လလဲပခြာပပြားပါ။ MA

June	နယုန်	1
July	ဝါဆို	2
August	ဝါခဓါင်	3
September	တဓာ်သလင်း	4
October	သီတင်းကျွတ်	5
November	တန်ဆဓာင်းမုန်း	6
December	နတ်တတ်	7
January	ဟြသို	8
February	တပိုတွဲ	9
March	တပဓါင်း	10
April	တန်ခူး	11
May	ကဆုန်	12
Never	မရှိပါ	0

Section 3.5: Coping Strategies and HH Hunger Scale အပိုင်း (၃.၅) အစားအစာ မလုံလဓာက်ခင်းကို ဖြေရှင်းခင်းနှင့်အစားအစာမလုံလဓာက်မှ အတိုင်းအတာ

L5.1 In the past four weeks, how many days did your family reduce the size and/ or the number of meals eaten in a day because there was not enough food to eat?

လွန်ခဲ့သဓာ ၄-ပတ်အတွင်း အစာမဖူလုံခင်းကြနာင့်၊ သင့်မိသားစုသည် ထမင်းဟင်း လျစေ့စားသလား (သို့) ထမင်းအနပ်ကိုလျစေ့စားသလား။

Rarely (1-3 days)	(၁ ရက်မှ ၃ရက်) ရှားရှားပါးပါးမရှိသလဓာက်	1
Often (more than 3 days)	(၃ ရက်နဲ့အထက်) မကႃာခြဏ	2
Never	မရှိပါ	0

L5.2 In the past four weeks, how many days did your family change the family diet to cheaper or less-preferred foods, in order to have enough food to eat?

လွန်ခဲ့သဓာ ၄-ပတ်အတွင်း သင်၏မိသားစုသည် အစာမလုံလဓာက်၍ ဈးသေက်သာသဓာအစာ (သို့) မကိုက်သဓာအစာကို ပခြာင်းလဲ စားသုံးခဲ့ပါသလား။

Rarely (1-3 days)	(၁ ရက်မှ ၃ရက်) ရှားရှားပါးပါးမရှိသလဓာက်	1
Often (more than 3 days)	(၃ ရက်နဲ့အထက်) မကႃာခြဏ	2
Never	မရှိပါ	0

L5.3 In the past four weeks, how many days did your family eat wild food (e.g. berries, fruits, roots, leaves, insects, small animals etc) more frequently than usual, in order to have enough food to eat?

လွန်ခဲ့သင်္ဘ ၄-ပတ်အတွင်း သင်၏မိသားစုသည် အစာမလုံလဓာက်၍ ဘယ်ရီသီး၊ သစ်သီး၊ သစ်ဥ၊ သစ်ရွက်၊ ပိုးကဓာင်၊ တိရစ္**တာန်ငယ်စသဓာ** အစာကမ်ိုးများကို စားခဲ့ပါသလား။

Rarely (1-3 days)	(၁ ရက်မှ ၃ရက်) ရှားရှားပါးပါးမရှိသလဓာက်	1
Often (more than 3 days)	(၃ ရက်နဲ့အထက်) မကႃာခြဏ	2
Never	မရှိပါ	0

Household Hunger Scale မိသားစု အစားအစာမလုံလဓာက်မှ အတိုင်းအတာ

L5.4 In the past four weeks, was there any time when there was no food to eat of any kind in your household? လွန်ခဲ့သင်္ ၄-ပတ်အတွင်း သင့်မိသားစု စားစရာမရှိတဲ့ အချိန်တွရေရှိခဲ့လား။

Rarely (1-3 days)	(၁ ရက်မှ ၃ရက်) ရှားရှားပါးပါးမရှိသလဓာက်	1
Often (more than 3 days)	(၃ ရက်နဲ့အထက်) မကာြခဏ	2

Never	မရှိပါ	0
	ts, did you or any member of your household go to sleep at night hung ရှင်း သင်ကိုယ်တိုင် (သို့) သင့်မိသားစုဝင်တစ်ဦး အစာမစားရဘဲ အိပ်ရာဝင်ရတ	
Rarely (1-3 days)	(၁ ရက်မှ ၃ရက်) ရှားရှားပါးပါးမရှိသလဓာက်	1
Often (more than 3 days	s) (၃ ရက်နဲ့အထက်) မကာခြဏ	2
Never	မရှိပါ	0
eating?	eks, did you or any member of your household go a whole သင်ကိုယ်တိုင် (သို) သင့်မိသားစုဝင်တစ်ဦး တစ်နှင့လုံး၊ တစ်ညလုံး အစာမစာ (၁ ရက်မှ ၃ရက်) ရှားရှားပါးပါးမရှိသလဓာက်	းရဘဲ နခေဲ့ရတာမျိုးရှိခဲ့ပါသလာ ၂
Often (more than 3 days		1
		2
Never		
Never In the past 12 months, d	မရှိပါ	0 n's crops in order to have ex
7 In the past 12 months, d food to eat?	မရှပ၊ lid your HH sell off (or consume) seeds meant for planting next seaso စားအစာရရှိဖို့အတွက် မျိုးစပါး/မျိုးစစ္မေျားကို ရဓာင်းရခင်း(သို့) ကိတ််ခွဲချက်စာ ရဓာင်းချ/ချက်စားပါတယ်	n's crops in order to have en
7 In the past 12 months, d food to eat? လွန်ခဲ့သဓာ ၁၂-လအတွင်းအစ	lid your HH sell off (or consume) seeds meant for planting next seaso စားအစာရရှိဖို့အတွက် မျိုးစပါး/မျိုးစစ္မေျားကို ရဓာင်းရခင််း(သို့) ကိတ််ခွဲချက်စာ	n's crops in order to have ei ားရခင်းရှိခဲ့ပါသလား။
7 In the past 12 months, d food to eat? လွန်ခဲ့သဓာ ၁၂-လအတွင်းအစ Yes No	lid your HH sell off (or consume) seeds meant for planting next seaso စားအစာရရှိဖို့အတွက် မျိုးစပါး/မျိုးစင့များကို ရဓာင်းရခင်း(သို့) ကိတ််ခွဲချက်စာ ရဓာင်းချ/ချက်စားပါတယ်	n's crops in order to have en ားရခင်းရှိခဲ့ပါသလား။ 1
7 In the past 12 months, d food to eat? လွန်ခဲ့သဓာ ၁၂-လအတွင်းအစ Yes No	lid your HH sell off (or consume) seeds meant for planting next seaso စားအစာရရှိဖို့အတွက် မျိုးစပါး/မျိုးစစ့များကို ရဓာင်းရခင်း(သို့) ကိတ််ခွဲချက်စာ ရဓာင်းချ/ချက်စားပါတယ် မရဓာင်းချ/မချက်စားပါ	n's crops in order to have en ားရခင်းရှိခဲ့ပါသလား။ 1
7 In the past 12 months, d food to eat? လွန်ခဲ့သဓာ ၁၂-လအတွင်းအစ Yes No In the past 12 months လွန်ခဲ့သဓာ ၁၂-လအတွ	id your HH sell off (or consume) seeds meant for planting next seaso စားအစာရရှိဖို့အတွက် မျိုးစပါး/မျိုးစစ္မေျားကို ရဓာင်းရခင်း(သို့) ကိတ်ခွဲချက်စာ ရဓာင်းချ/ချက်စားပါတယ် မရဓာင်းချ/မချက်စားပါ s, did your HH use savings in order to have enough food to eat? င်းအစားအစာရရှိဖို့အတွက် စုဆဓာင်းထားငွကိုေထုတ်သုံးရခင်းရှိခဲ့ပါသလား။	n's crops in order to have en ားရခင်းရှိခဲ့ပါသလား။ 1 2
7 In the past 12 months, d food to eat? လွန်ခဲ့သဓာ ၁၂-လအတွင်းအစ Yes No In the past 12 months လွန်ခဲ့သဓာ ၁၂-လအတွင်း Yes No In the past 12 months လွန်ခဲ့သဓာ ၁၂-လအတွင်း	lid your HH sell off (or consume) seeds meant for planting next seaso စားအစာရရှိဖို့အတွက် မျိုးစပါး/မျိုးစမေျားကို ရဇာင်းရခင်း(သို့) ကိတ်ခွဲချက်စာ ရဇာင်းချ/ချက်စားပါတယ် မရဇာင်းချ/မချက်စားပါ s, did your HH use savings in order to have enough food to eat? င်းအစားအစာရရှိဖို့အတွက် စုဆဓာင်းထားငွကိုေ ထုတ်သုံးရခင်းရှိခဲ့ပါသလား။ ထုတ်သုံးခဲ့	n's crops in order to have en ားရခင်းရှိခဲ့ပါသလား။ 1 2
7 In the past 12 months, d food to eat? လွန်ခဲ့သဓာ ၁၂-လအတွင်းအစ Yes No In the past 12 months လွန်ခဲ့သဓာ ၁၂-လအတွင်း Yes No In the past 12 months လွန်ခဲ့သဓာ ၁၂-လအတွင်း	id your HH sell off (or consume) seeds meant for planting next seasor စားအစာရရှိဖိုအတွက် မျိုးစပါး/မျိုးစများကို ရဆင်းရခင်း(သို့) ကိတ်ခွဲချက်စာ ရဆင်းချ/ချက်စားပါတယ် မရဆင်းချ/မချက်စားပါ s, did your HH use savings in order to have enough food to eat? င်းအစားအစာရရှိဖို့အတွက် စုဆဆင်းထားငွကိေ ထုတ်သုံးရခင်းရှိခဲ့ပါသလား။ ထုတ်သုံးခဲ့ ထုတ်မသုံးခဲ့	n's crops in order to have en ားရခင်းရှိခဲ့ပါသလား။ 1 2

	No	မရှိ	2	
L5.10	enough food to eat?	ember of your HH decrease money spent ရအဓာင် ဆနေးကုသစရိတ် (သို) ဆနေဝါးစရိတ်		your HH had
	Yes	လျှဓာ့သုံး	1	
	No	လျှဓာ့မသုံး	2	
L5.11	In the past 12 months, did your HH borrow to eat? လွန်ခဲ့သဓာ ၁၂-လအတွင်း သင့်မိသားစုကအစား ချပေယူခဲ့ခင်းရှိခဲ့ပါသလား။			
	Yes	ချပေယူခဲ့	1	
	No	ချငေးမယူခဲ့	2	
L5.12	order to buy enough food to eat?	ow money from money lenders, loans ass ာ် ငွထေုတ်ချ ေးသူများ၊ ငွချေ းအသင်းအဖွဲ့မျာ		
	Yes	ချေးေယူခဲ့	1	
	No	ချငေးမယူခဲ့	2	
L5.13	other possessions, in order to buy enoug	pawn or exchange any of the household's gh food to eat? ဝ်ပစ္စစည်းကိရိယာများအပါအဝင် မိသားစုပိုင်ပ		-
	Yes	ရှိခဲ့	1	
	No	မရှိခဲ့	2	
L5.14	buffalo) in order to have enough food to	စ်စွာစားသဓာက်ရန်မိသားစုပိုင် ကျွဲုနွား၊ဆိတ်၊ (
	Yes	ရှိခဲ့	1	

2

L5.15 In the past 12 months, did your HH sell, mortgage or rent any of your land, in order to have enough food to eat? လွန်ခဲ့သဓာ၁၂-လအတွင်းအစားအစာအတွက်သင့်မိသားစုပိုင်မြေကို ရဓာင်းရခင်း၊ ပငါင်နှံခင်း၊ ငှားရခင်းရှိခဲ့သလား။

Yes	ရှိခဲ့	1
No	မရှိခဲ့	2

L5.16 Overall, how would you describe your household general food security in the past 12 months with the previous year? လွန်ခဲ့သទာ ၁၂-လအတွင်း မိသားစု အစားအစာရရှိနိုင်မှကို ၄င်းကာလမတိုင်မီ ၁၂-လအတွင်း အခြောနနေှင့် ခုံင်နိုင်းယှဉ်ပါ။

Very good	အရမ်းကဓာင်း	1
Somewhat good	အတိုင်းအတာတခုထိကဓာင်း	2
Neutral (the same as before)	ပုံမှန် (အရင်လိုပါပဲ။)	3
Somewhat not good	အတိုင်းအတာတခုထိမကဓာင်း	4
No good at all	လုံးဝမကဓာင်း	5

Section 3.6: Access to land for agriculture (everyone) အပိုင်း (၃.၆) စိုက်ပျိုးမနရရှိရဒေ (ဖန်ဆိုသူတိုင်းအားမဒေရန်)

ASK ALL.

L6.1 Does your household or any of its members own any agriculture land? သင့်မိသားစု (သို့) မိသားစုဝင်တစ်ဦးဦး စိုက်ပျိုးမြေပြင်ဆိုင်ပါသလား။

Yes	ပိုင်ဆိုင်သည်	1	
No	မပိုင်ဆိုင်ပါ	2	L6.3 သိုသွားပါ
I don't work agriculture	စိုက်ပျိုးရမေလုပ်ကိုင်ပါ	3	L12.1 သိုသွားပါ
Yes , don't work agriculture	ရှိတယ် စိုက်ပျိုးရမေလုပ်ပါ	4	L6.2 ထိပဲမ ေးရန် ။

Note: Ownership should be considered very broadly to include cases where land is formally titled and registered in one or more household member's name; land that has been purchased, transferred or inherited but not formally titled (or if titled not registered in the household's name); land leased from government; and, land where the household believes it has an established right (formal or informal) to use the land, a right that is generally recognized by the community

မှတ်ချက် – ပိုင်ဆိုင်မှတွင် ၄င်းမခြောို မိသားစုဝင်တစ်ဦးက တရားဝင်အမည်ပဓါက်ဖြံ့ပိုင်ဆိုင်ခင်း၊မှတ်ပုံတင်ထားခင်း၊ ဝယ်ယူရရှိ၊ လွဲပခြာင်းရရှိ၊ အမွရေရှိထားပီြအမည်ပဓါက်မရှိသရောင်း၊ မှတ်ပုံမတင်ရသရောင်း၊ အစိုးရထံမှငှားယူထားခင်း၊ ၄င်းမခြောို မိသားစုက လုပ်ကိုင်ခွင့်ရှိသည်ဟု ယူဆထားခင်း (သို) ရပ်ရွာမှ ထိုသို့ယူဆခင်း စသည်ဖြောကျယ်ကျယ်ပန်ပြန်ပါဝင်ပါသည်။

L6.2	What is the total area of land that your household owns?
	ပိုင်ဆိုင်သည်ဆိုပါက စုစုပဓါင်းမနြေရိယာကို ဖင်္ဂါပြါ။

L6.3 What type is that agriculture land which is also your major land for agriculture? သင်၏စိုက်ပျိုးရအေတွက် အဓိက အသုံးပုံ်ာ စိုက်ပျိုးမည်သည် မည်သိုသဓာ မန်အမျိုးအစားဖစ်ညနည်း။ SA

Own Land	ကိုယ်ပိုင်မြ	1
Rent land in cash or kind	ငွေ (သို့မဟုတ်) ပစ္စစည်းဖင့်ြှားထား သဓာမြေ	2
Share crop	သီးစားချထားသဓာမြေ	3

Note: Ask the following questions for the selected type of land only. ရူးချယ်ထားသဓာ မနြောက အတွက်သာ အဓာက်ဖဓာပပြု မဧးခွန်းများကိုမဧးပါ။

L6.4 In the past 12 months, largest area cultivated လွန်ခဲ့တဲ့ ၁၂ လအတွင်း ပီးခြဲတဲ့စိုက်ပျိုးရာသီ (မိုးရာသီ)မှာ စိုက်ခဲ့သဓာဧက။

Record the units of land in Acres	നേ
-----------------------------------	----

L6.5 In past 12 months, did you irrigate on it? လွန်ခဲ့တဲ့ ၁၂ လအတွင်းရသွေင်းစိုက်ခဲ့လား။

Yes	ရသွေင်း	1	
No	ရမေသွင်း	2	အပိုင်း ၇ သိုသွားပါ

L6.6 Largest area under irrigation ရသွေင်းစိုက်ပျိုးခဲ့သဓာအများဆုံးဧက

	Record the units of land in Acres	നേ
--	-----------------------------------	----

L6.7 What is the main source of irrigation during the dry and wet seasons? SA PER COLUMN နှရောသီနှင့်မိုးရာသီအတွင်းမှာ ရသွေင်းစိုက်ရ၏ အဓိက အရင်းအမစ်ကဘာလဲ။ SA PER COLUMN

	ခြာက်သွသေဓာရာသီ	မိုးရာသီ

Rehabilitated canal	ပန််လည်ထူထဓာင်ထားသဓာတူးမခြာင်း	1	1
Lake, stream, river	ရကေန်၊ စမ်းချဓာင်း၊ မစ်	2	2
Community ponds	လူထုပိုင်ရကေန်များ	3	3
Dam/reservoirs	ဆည်/ရလှေဓာင်ကန်	4	4
Private pond	ပုဂ္ဂလိကရကေန်များ	6	6
Community boreholes/wells	လူထုပိုင်ရတွေင်း/စက်ရတွေင်း	7	7
Private boreholes/wells	ပုဂ္ဂလိကရတွေင်း/ စက်ရတွေင်း	8	8
Not applicable	မသက်ဆိုင်	98	98
Others (specify)	အဆုံး (ဖတ်ပပ်))	99	99

Section 3.7: Agriculture Inputs (Fertilizer) အပိုင်း (၃.၇) စိုက်ပျိုးရးေအတွက် ထည့်သဇာ (သုံးသဇာ) ပစ္စစည်းများ (မြောဇြာ။)

L7.1 Does the household apply pesticides on crops? သီးနှံတွမှောပိုးသတ်ဆင်းသုံးသလား။

Yes	သုံး	1
No	မသုံး	2

L7.2 Does the household apply on crops? (please specify all of them) MA သီးနုံတွမှော မညြေရာသုံးသလား အကုန်လုံးကို ဖဓာ်ပပြ။ MA

Compost or Farm Yard Manure	သစ်ရွက်ဆွေးမြောဗြာ (သို့)(နွားချ ေးနှင့်မ ြေကီ၍ တိရစ္ ဆာန်ထွက် သဘာဝမြောဗြာ	1
Chemical fertilizer	ဓာတုဗဒေဓာတ်မြောဇြာ	2
Mixed	သဘာဝမြောမြာ နှင့် ဓာတုဗဒေဓာတ်မြောမြာကိုရဓာနဓာ သုံးခင်း	3
None of above	တခုမှမဟုတ်	99

Section 3.8: CROPPING PATTERNS in the last 12 months အပိုင်း (၃.၈) လွန်ခဲ့သဓာ ၁၂ လအတွင်းသီးနှံစိုက်ပုံစံမျာ

(PLEASE LOOK AT CROP CODES PROVIDED BELOW)

ကျးေဇူးပု၍အဓာက်တွင်ပးေထားသဓာသီးနှံကုဒ်တွက်ေိုကြည့်ပါ

L8.1	L8.2	L8.3	L8.4	L8.5	L8.6	L8.7	L8.8	L8.9	L8.10	L8.11	L8.12	L8.13	L8.14	L8.15	L8.16
Crops Cultiva ted (Code)	Source of planting material (seed source) % required Rate according to most popular source to least	% required	Total yield/acr e (baskets / viss) % required တစ်ဧက	Quantity retained for HH consumpti on (baskets/v iss)% required and classify according to number of baskets/ viss by creating ranges အိမ်ထေးင်စုစာ	Quantity retained as seed for next cropping season % required	Quantity Sold (baskets/ viss) % required ຊອງຂະວວຣ	Quantity used to repay loans (basket / viss) % requiredချေ ေထားသဓာမျိ းစင့ကို ပန်နာပ်	Quantity milled/ husked %	Quantity After milled/ Husked	Do you store your farm products? % for each option	Whe re do you stor e your farm prod ucts?	Did you have the problems in keeping/st oring your products?	If yes, what Are these proble ms? (multip le choices % for each option)	How much seed do you lose in total?	Reason s for losses % for each option
ေ ဘေးနှံမျာ း	စိုက်သဓာသီးနှံ (မျိုးစင့) အရင်းအမစ် အသုံးအများဆုံးမှ အနည်းဆုံးစဉ်ရန်။	စိုက်သဓာ ဧကများ		ော ပမာဏ။ တင်း၊ပိဿာအ လိုက်စီရန်။	နဓာက်နှစ်စိုက် ရန် ထားသဓာပမာ ဏ		uഭാന്ത	ကိတ်ခွဲသေ ေ ပမာဏ		သင့်ခံထြွက် ပစ္စစည်း တွကေို သိုလှဓာင် ထားလား။ /	သိုလှဓာင် ထားလျင် ဘယ်နရေ ၁	သင်၏ပစ္စစည် းတွကေို သိုလှဓာင်တဲ့ နရောမှာ အခက်အ ခဲများရှိသလာ း။	အခကအ ခဲရှိတယ် ဆိုလျင် အဲဒီပည်ာ	စုစုပငါင်း အစင့ အဆန်တွငေ ဘယ် လဓာက် များများ ဆုံးရှုံးလဲ	ဆုံးရှုံးရ တဲ့ အကခြာင် းအရာ

	Code	Code					Yes1 No2 DK96 If Code 2 & 96, Skip to 8.15 သိုလှဆင် ၁ မသိုလှဆင် ၂ မသိ ၉၆ ကိုကုန်ပါက 8.15 သိုသွားပါ	Yes 1 No 2 DK 96 If Code 2&96, skip to 8.15. ရှိ (၁) မရှိ(၂) မသိ (၉၆) if 2 သို ၉၆ ကိုကုဒ်ပါက ၈.၁၅	Code	
		မိုးရာသီ								
1										
2										
3										
	396	က်းရာသီ								
4										
5										
6										

Cereals	အနံ	Vegetables	ဟင်းသီးဟင်းရွက်	Strawberry - Viss60	စတဓာ်ဘယ်ရီ -
	•		_		ပိဿာ
Paddy – Basket1	စပါး - တင်း1	Cauliflower - Number30	ပန်းဂဓါဖီ - ထုပ်30	Other fruits – Kyat61	60 အခ)်းသစ်သီးများ -
					ကျပ်
					Ч
Wheat - Basket2	ဂျံ – တင်း2	Cahhage – Numher 31	ဂဓါဖီထုပ် - ထုပ်31	Cashew nut - Viss 62	61 သီဟိုဠ်စင့ - ပိဿာ
Theat Busilet IIIIIIIIII	\(\begin{align*} \(\gamma = 0) \in \text{2} \end{align*}	oubbage Transportment of	(761040 - 4031	02	သ၀႗ဠၿဖံ့ - ပဿာ
Miles and Considers Product 2		Markard Wart		Otherwise Keet	62
Milet and Sorghum - Basket3	နံစားပခြာင်း/ လူး/ ဆတ် – တင်း3	Mustara - Kyat32	မုန်ညှင်း - ကျပ်32	Other nuts – Kyat 63	အခားသစ်စမျေား -
					ကျပ်
					63
Maize – Kyat4	ဖူးစားပခြာင်း - ကျပ် 4	Other leafy or steam vegetables - Kyat33	အချားအရွက်စားသီးနံ - ကျပ်	Beverage crop	သဓာက်သုံးမှဆိုင်ရာ
Oth on pusing / soundle Deslect			33	Tea – Viss64	သီးနံ
Other grains/ cereals - Basket5	အချေးနှံစားသီးနံ - တင်း5	Chillies (dry) – Viss 34	ငုတ်ြသီး - ပိဿာ34	1ea – viss04	လဘက် - ပိဿာ
					64
Pulses and beans	ပဲမျိုးစုံ	Chayote - Viss 35	ဂဓါရခါးသီး/ဆူကာသီးပိဿာ	Coffee – Pound (lb) 65	ကတ်ဖီစင့ - ပငါင်
	~¶.ºY		35		65
Black gram - Basket6	မတ်ပဲ – တင်း6	Tomato - Viss 36	ခရမ်းချဉ်သီး - ပိဿာ36	Other beverage crop – Kyat	အဆိုး
				66	သဓာက်သုံးမှဆိုင်ရာ
					သီးနံ
					66
Green gram (Pedisein)-Basket7	ပဲတီစိမ်း - တင်း7	Other fruit bearing	အချားအသီးစားသီးနံ - ကျပ်	Other industrial crops	စက်မှသီးနံ
		vegetables - Kyat37	37		
Chick pea - Basket8	ကုလားပဲ – တင်း8	Raddish/carrot - Viss38	မှန်လာဉ ဖူ/ြနီ - ပိဿာ38	Tobacco - Viss67	ဆဧးရွက်ကီြ -
			TT-55E NOT 55005 IIIIII		ပိဿာ
					67
Pigeon - Basket9	ပဲစဉ်းငုံ – တင်း9	Other root, bulb and tuberous vegetables - Kyat39	အခႃၟႝႜၣ၊အမစ်ြအခဓါက်စားသီးနံ -	Thanatphet - Viss68	သနပ်ပင် – သနပ်ဖက်
			ကျပ်39		ပိဿာ
				!	68

Deffin bean (Pephyukalay) - Basket10	ပဲဖူြာလးေ-တင်း10	Citrus fruits	အရည်ရွှမ်းသီးနံ	Toddy palm –Jiggery viss69	ထန်း - ထန်းလျက် ပိဿာ
Lablab bean (Pegyi) - Basket11	ပဲကီြ တင်း11	Orange - Number40	လိမ္မမော် – လုံး40	Sugarcane - Ton 70	
Rice bean (Peyin) – Basket12	ပဲယင်း - တင်း12	Pomelo – Number 41	ကျွဲကဓာသီး/ရှဓာက်ပန်းသီး- လုံး	Cotton - Viss71	70 ဝါဂွမ်း - ပိဿာ
Mung bean (Penauk) - Basket13	ပဲနဓာက် - တင်း13	Other citrus fruits - Kyat42	အခၢိႏ္မရတက်/သံပုရာနှင့်	Jute - Viss72	71 ဂုံလျှတ် - ပိဿာ
Other beans – Basket14	အခြီးပဲ - တင်း14		ဆိုင်သဓာ အပင်များ - လုံး42	Coconut - Number	
Oil crop	ဆီထွက်သီးနံ	Other fruits and nuts	အချိုသစ်သီးနှင့် အစစေ့များ	Rubber - Viss74	73 ရာဘာ – ပဓါင်
			. ,		74
Groundnut with shell - Basket15	မြောတဓာင့် – တင်း	Apple - Number43	ပန်းသီး - လုံး43	Other crops	အခြး သီးနံ
	1				
	5				
Soybean (Peboke) – Basket 16	ပဲပုတ် – တင်း	Pear - Number44	သစ်တတ်သီး - လုံး44	Flowers - Kyat75	ပန်း – ကျပ်
Soybean (Peboke) – Basket 16	ပဲပုတ် – တင်း 1	Pear - Number44	သစ်တတ်သီး - လုံး44	Flowers - Kyat75	ပန်း – ကျပ်
Soybean (Peboke) – Basket 16 Sunflower - Basket17	6	Pear - Number44 Plums - Viss45	·	Flowers - Kyat75 Betel leave - Viss76	75
	6		·		75
			ဇီးသီး – ပိဿာ45		75 ကွမ်းရွက် – ပိဿာ 76
Sunflower - Basket 17		Plums – Viss45	ဇီးသီး – ပိဿာ45	Betel leave - Viss76	75 ကွမ်းရွက် – ပိဿာ 76
Sunflower - Basket 17		Plums – Viss45	ဇီးသီး – ပိဿာ45 မကျည်းသီး - ပိဿာ46	Betel leave - Viss76	75 ကွမ်းရွက် – ပိဿာ

Oil palm – Bunch20		Custard apple - Number 48	သြာသီး – လုံး48	Any other crop - Kyat79	အခားြသီးနံ - ကျပ်
	0 2				79
Other oilseed crops – Basket21	အချိုး ဆီထွက်သီးနံ - တင်း	Guava - Kyat49	မာလကာသီး - ကျပ်49		
	1				
Root crop and tuber	သစ်ဥနှင့် အမစ်များ	Mango - Number50	သရက်သီး - လုံး50		
Potato - Viss22	အာလူး - ပိဿာ	Papaya – Number51	သင့်ေဘာသီး - လုံး51		
	2				
Onion - Viss23	ကက်ြသွန်နီ - ပိဿာ	Pineapple - Number52	နာနတ်သီး – လုံး52		
	3				
Garlic - Viss24	ကက်ြသွန်ဖူ-ြပိဿာ	Water melon – Number 53	ဖရဲသီး – လုံး53		
	4				
Sweet potatoes - Viss25	1	Cucumber – Number54	သခွားသီး – လုံး54		
	5				
Taro - Viss26	ပိန်းဉ - ပိဿာ	Durian - Number55	ခူးရင်းသီး – လုံး55		
	6				
Tumeric - Viss27	နနွင်း - ပိဿာ	Rambutan - Viss56	ကြ်မကေက်သီး – ပိဿာ56		
	7				
Ginger - Viss28	ဂျင်း - ပိဿာ	Jack fruit – Number57	ပိန္နဲသီး – ပိဿာ57		
	8				
Others (yams,arrow root)-kyats	အခၢြီးဉ (မခြာက်ဉ၊ အာတာလွတ်) - ကျပ်	Da-nyin – Number58	ဒညင်းသီး – ကျပ်58		
	1	1		Į į	l I

9			
	Grapes - Viss59	စပျစ်သီး - ပိဿာ59	

L8.2	L8.2	L8.12	L8.12
Seed from previous crop1	အရင်နစ်သီးနံမှမျိးချန်1	Keep it open1	အပင်မှာပဲထား1
From market2	ဈးက2	Keep it inside the house2	အိမ်ထဲမှာ သိမ်းထား2
Myanmar Agri Service3	မန်မာစိုက်ပျိုးရးေလုပ်ငန်း3	Keep it covered3	အဖုံးအုပ်ပီညြိမ်းထား3
Local NGOs4	ဒသေတွင်း NGOs4	Keep it in a building/shed with air passing through4	လဝေင်လထွေက်ကဓာင်းသဓာ အဆဓာက်အဦး/တဲထဲမှာ သိမ်းထား4
INGOs5	INGOs5	Others (specify)99	အခြး(ဖတ်ပပြးေပါ။)99
Other farmers6	အခၢိႏလယ်သမားများ6		
Community seed bank7	ကျေးရွာမျိုးစင့ဘဏ်7		
Others (specify)99	အခႃၖး(ဖတ်ပပြေးပါ။)99		

L8.14	L8.14	L8.16	L8.16
Pest Damage1	ပိုးမွားဖျက်ဆီး1	Loss in harvesting time and in the field1	ရိတ်သိမ်းချိန် မတိုင်ခင်နှင့် ရိတ်သိမ်းချိန်မှာ အစအေဆန်တွဲေဆုံးရှုံး1
Rodent and other animal damage. 2	ရှဉ့်၊ ကွက်ြစသည်နှင့်အ ခႃားဖျက်တိရစ္ ဆာန်မျာ 2	Loss while moving from the field to threshing floor2	စိုက်ခင်းကနချွေလှေ့ဆီသယ်တဲ့နရောမှာရဓာ အစစ့အဆန်တွဆုေံးရှုံး2
Fungus3	នុំ3	Loss in threshing time3	ချွလှေ့နေချိန်မှာရဓာ အစအေဆန်တွဲ ဆုံးရှုံး 3
Dampness4	စိုထိုင်းမှ4	Loss in milling/cleaning/winnowing time4	စက်ခွဲန/ေသန်ရှင်းနချေိန်/ လှနေချေိန်တွရေဓာ အစစ့အဆန်တွ ဆုံးရှုံး4
Extremely hot 5	အလွန်အမင်းပူ 5	Loss in storage time5	သိုလှဓာင်ထားချိန်မှာရဓာ အစအေဆန်တွဲ ဆုံးရှုံး 5

Low market potential6	ဈးေကွက်မရှိလို6	
Scarce source of labor 7	လူအင်အားမလုံလဓာက်လို7	
Other (specify)99	အဆြႏ(ဖတ်ပပြးေပါ။)99	

L8.17 How do you rate the quality of the soil on your agricultural land? **SA** စိုက်ပျိုးမနြော်မြေညီလွှာအရည်အသွင်းကို သင်ဘယ်လိုသတ်မှတ်မလဲ။ **SA**

Very fertile	တဓ်တဓ်မညြေရာကဓာင်း	1
Good	ကဓာင်း	2
Average	အသင့်အတင့်	3
Poor	မကဓာင်း	4
Other (specify)	အခြီး (ဖတ်ပပြ)	99

L8.18 What measures did you take to improve the fertility of your land? MA လယ်ယာမြော် မြောမြာကဓာင်းရန် ဘာတွလေုပ်ခဲ့လဲ။ MA

Add compost	(အမိုက်စသည်)မြေဆွငေးမြေသ§ာထည့်	1
Add Green manure	သစ်စိမ်းမညြောကျွငေးခင်း	2
Growing synergy crops with sequential pattern	အတန်းလိုက်အဟာရစုပ်ယူမှမတူသဧာ၊အမစ််ထိုးဆ င်းမှမတူသဧာ သီးနှံများကို တစ်ကွက်ထဲတွင် စိုက်ခင်း (ဥပမာ-နှံစားပခြာင်းနှင့် ပဲမျိုးစုံ)	3
Growing compatible crops	သီးနှံများကိုအလှည့်ကျစိုက်ပျိုးခင်း	4
Mulching/growing cover crops	မငြွေစေထိန်းရန် အအုပ်သီးနှံများစိုက်ခင်းျာပမာ- ပဲအမျိုးမျိုး)	5
Contouring	ကွန်တိုလိုက်ထွန်ယက်ခင်း၊စိုက်ပျိုးခင်း ျာပမာ-တဓာင်ယာလှကေား ထစ်စိုက်ခင်း)	6
Soil testing	မခြေဝီလွှာစမ်းသပ်ခ ြ်း	7
Leave land fallow for a season	လယ်ယာကို တစ်ရာသီပလပ်ထားခင်း	8
Add organic fertilizer	သဘာဝမဪၛြာထည့်ခင်း	9
Add inorganic fertilizer	သဘာဝမဟုတ်သဓာမညြေရာထည့်ခင်း	10
Did nothing (SA)	ဘာမှမလုပ်	11

Don't know (SA)	မသိ	98
Others (specify)	အခြီ (ဖတ်ပပ်)	99

L8.19 Have you tested your soil in the last 12 months? လွန်ခဲ့သင္သေ ၁၂ လအတွင်းက သင်မြေဆီလွှာကို စစ်ဆင်းမှလုပ်ခဲ့သင်းလား။

Yes	လုပ်	1	
No	မလုပ်	2	အပိုင်း ၉ သိုသွားပါ

L8.20 How have you tested your soil in the last 12 months? လွန်ခဲ့သទာ ၁၂ လ အတွင်းက မခြောီလှူာကို ဘယ်လိုစစ်ဆဧးခဲ့တာလဲ။

By hand	လက်ဖြ်	1
By hand with equipment	ကိရိယာပါသဓာလက်ဖင့်	2
By machines (Soil test kit)	စက်ဖင့် (မြေဆီလ္စာတိုင်းကိရိယာ)	3
Other (Specify)	အဆြံး (ဖတ်ပပြ)	99

Section 3.9: Post-Harvest Activities အပိုင်း (၃.၉) ရိတ်သိမ်းပီးချိန် လုပ်ငန်းဆဓာင်တာများ

L9.1 Did you thresh your crops during the last 12 months? **SA** လွန်ခဲ့တဲ့ ၁၂ လအတွင်းမှာ သီးနှံကို ချွခေဲ့လား။ \mathbf{SA}

Yes	ချွခေ့်	1	
No	မချွခေ့်	2	L9.3 သိုသွားပါ

L9.2 How did you thresh? **MA** ချွခေဲ့တယ်ဆိုရင် ဘယ်လိုချွခေဲ့လဲ။ **MA**

By hand	လက်ဖ ြ	1
By hand with equipment	ကိရိယာပါသဓာလက်ဖြံ့	2
By animals	တိရစ္ဆဆာန်များဖြံ့	3
By machines	စက်ဖြ်	4
Others (Specify)	အချီး (ဖတ်ပပြ)	99

L9.3 Did you dry your crops after harvesting? **SA** ရိတ်သိမ်းပီးနှုတေက် သီးနုံတွက်ေို အခြာက်လုမ်းသဇေလား။ **SA**

Yes	လုပ်	1	
No	မလုပ်	2	အပိုင်း ၁၀ သိုသွားပါ
Don't know	မသိ	98	အပိုင်း ၁၀ သိုသွားပါ

L9.4 Where do you dry your crops? ဘယ်နရောမှာ အခြောက်လှမ်းလဲ။

On farms	လယ်	1
At home	အိမ်မှာ	2
On the street	လမ်းပဓါမှာ	3
Others (Specify)	အဆုံး (ဖတ်ပပြ)	99

L9.5 How do you dry your crops? သီးနံကို ဘယ်လိုခြောက်အဓာင်လုပ်လဲ။

Sunlight	နရေဓာင်ခြာ့်	1
Dry in shade	အရိပ်ထဲမှာအခြာက်ခံ	2
Under roof of home	အိမ်အမိုးအဓာက်	3
Fan dry	ပန်ကာနှင့် အခြာက်ခံ	4
With drying machine	အခြာက်ခံစက်ဖြံ့အခြာက်ခံ	5
Others (Specify)	အချီး (ဖတ်ပပ်))	99

Section 3.10: Constraints to Crop Production အပိုင်း (၃.၁၀) သီးနှံစိုက်ပျိုး ထုတ်လုပ်ခင်းဆိုင်ရာ အခက်အခဲများ

L10.1 What are the major constraints or problems limiting your HH's crop production? Probe more (Why didn't your household produce more baskets of crop?) **Do not read out the answers. MA** သင့်မိသားစု သီနံစိုက်ပျိုးထုတ်လုပ်ခင်းတွင် မည်သည့်အခက်အခဲများကို အဓိကရင်ဆိုင်နရေသလဲ၊ ဘာကခြာင့်ပိုပီးမြထုတ်လုပ်နိုင် တာလဲ။ အဖြေကိုဖတ်မပါနှင့် **MA**

Lack of money to buy the necessary inputs (or lack of credit)	ecessary inputs (or lack of စိုက်ပျိုးမှသွင်းအားစုအတွက် ငွမေရှိ(ချငေးငွမေရရှိ)		
Lack of land	မြောရို	2	
Lack of draught power/mechanical power (or too expensive)	စက်ကိရိယာမရှိ (သို့မဟုတ် ဈးေအလွန်ကီြသဖင့်)	3	
Lack of other tools and equipment (or too expensive)	လယ်ယာသုံးကိရိယာမရှိ (သိုမဟုတ် ဈးေကီးဂြွန်း သဖင့် မဝယ်နိုင်ပါ)	4	
Lack of fertilizer (or too expensive)	မြောဇြာမရှိ (သို့မဟုတ် ဈးေအလွန်ကီဩဖင့်)	5	
Lack of seeds (or too expensive)	မျိုးစ့မေရှိ (သိုမဟုတ် ဈးေအလွန်ကီဩဖင့်)	6	
Lack of household labor	မိသားစုမှလုပ်အားမပါဝင်နိုင်	7	
Lack of casual labor available locally (or too expensive)	အပင်္ကြာကျပန်းအလုပ်သမားမရနိုင် (သို့မဟုတ် ဈးေအ လွန်ကီြ သဖင့်)	8	
Lack of pesticides / insecticides / fungicides (or too expensive)	ပိုးသတ်ဆဧးမရှိ (သိုမဟုတ် ဈဧးအလွန်ကီဩဖင့်)	9	
Lack of knowledge, skills or experience	ဗဟုသုတ၊ ကျွမ်းကျင်မှ၊ အတွ့အေကုံမြရှိ	10	
Not interested/grows enough/too risky to grow more	စိတ်မဝင်စား၊ များများမစိုက်ရဲ	11	
Low prices for the agricultural crops grown	လယ်ယာထွက်ကုန်အားဈးေနည်းနည်းဖြ့် ရဓာင်းရ	12	
Bad/unreliable weather (including too little or too much rain)	ရာသီဥတုမကဓာင်း (မိုးအလွန်နည်း/များအပါအဝင်)	13	
Lack of water resources or irrigation infrastructure	ရမေရ (သို့) တူးမခြာင်းရသွေင်းစနစ်မရှိ	14	
Crop pests and disease	ကဓာက်ပင်ရဓာဂါရ၊ ပိုးဖျက်	15	
Low soil fertility/poor soil structure etc	မခြောီလွှာညံ့ဖျင်း	16	
Salinity	စိုက်ပျိုးမြောငန်ဓါတ်များ	17	
Lack of market potential	ဈးကွက်အလားအလာမရှိခင်း	18	
Other (specify)	အဆုံး (ဖတ်ပပ်)	99	

Section 3.11: Household Ownership and Access to Agricultural Equipment and Machinery အပိုင်း (၃.၁၁) အိမ်ထဓာင်စု၏ စိုက်ပျိုးရမေဆိုင်ရာ ပစ္စစည်းကိရိယာနှင့် စက်ပစ္စစည်းများပိုင်ဆိုင်မှ

Note: ဖြေဆိုသူတိုင်းကိုမပေါ။

ASK ALL - SHOWCARD SHOWCARD

 $L11.1 \quad \hbox{Does your household currently own any of the following agricultural equipment and machinery? \ \textbf{MA}.}$

Note: The equipment must be functioning. ∞ သင့်အိမ်ထဓာင်စုက ယခုလက်ရှိ အဓာက်တွင်ဖဓာပြာားသဓာ စိုက်ပျိုးရးဆိုင်ရာ ပစ္စစည်းကိရိယာနှင့် စက်ပစ္စစည်းများ တစ်ခုခုကို ပိုင်ဆိုင် ပါသလား။ (ပးေထားသဓာနရောလွတ်တွင် အဖြောို ရးမှတ်ပါ။တစ်ဦးတည်းပိုင် သို့မဟုတ် အချားအိမ်ထဓာင်စုနှင့်မျဝပေိုင်) /MA

Note: ပိုင်ဆိုင်သဓာကိရိယာများသည် အသုံးပုနိုင်သဓာအခြာနရှေိရမည်။

		ပိုင်ဆိုင်မှ	မျဝပိုင်ဆိုင်မှ
Ploughs/tillage equipment for use with draught animals	တိရစ္ဆာန်နှင့်အသုံးပုြာဓာ ထွန်ယက်ပစ္စစည်း	1	1
Power tiller	လက်တွန်းထွန်စက်	2	2
Tractor	ထွန်စက်	3	3
Power thresher	ချွလှေစေက်	4	4
Backpack sprayer	ကျဓာပိုးဆဧးဖန်းပုံး	5	5
Improved crop storage bin or silo	မျိုးစင့်သိုလှဓာင်ရန်အဖုံးပါသဓာပုံး (သို့မဟုတ်) ကျီ	6	6
Tarpaulin or seed drying net	တာပဓါလင်(သိုမဟုတ်) အစစ့၊ စပါးစသည် အခြာက် လှမ်းရန်ဆန်ခါ	7	7
Irrigation pump	ဆည်ရသွေင်းရစေုပ်စက်	8	8
Animal drawn cart	တိရစ္နဆာန်ဆွဲသဓာလှည်း	9	9
Trailer (drawn by vehicle)	ထဓ်လာဂျီ (စက်တပ်)	10	10
Seeder	မျိုးစင့ချထွန်/ကရိယာ	11	11
Other 1 (specify)	အဆုံး ၁ (ဖတ်ပြားပါ)	12	12
Other 2 (specify)	အဆြီး ၂ (ဖတ်ပပြနေးပါ)	13	13
Other 3 (specify)	အဆြံး ၃ (ဖတ်ပြားပါ)	14	14
No	မရှိပါ။	15	15

Section 3.12: Household Livestock Ownership အပိုင်း (၃.၁၂) အိမ်ထဓာင်စု၏ မွေးမူရြး ပိုင်ဆိုင်မှ

Note: ဖြေဆိုသူတိုင်းကိုမပေါ။

L12.1 How many animals does your household currently own? Does your household share the ownership of any livestock with others? MA ယခုလက်ရှိသင့်အိမ်ထဓာင်စုမှာ တိရစ္စဆာန်ဘယ်လဓာက်များ ပိုင်ဆိုင်သလဲ။ တခႃားသူတွနောင့်ခွဲဝပေိုင်ဆိုင်တာမျိုးရဓာရှိလား။ ပမေထား သဓာကွက်လပ်နရောမှာ အရအေတွက်တွကေို ရမေမှတ်ပါ / MA

		မျဝ/ေပိုင်ဆိုင်မှ	ပိုင်ဆိုင်မှအရအေတွ	မျဝေ
			က်	ပိုင်ဆိုင်မှအရအေတွက်
Cattle	နွား	1		
Помаса		2		
Horses	မြင်း	2		

Goats and/or sheep	ဆိတ်နှင့်/(သိုမဟုတ်)	3	
	သိုး		
Buffalo	ന്റ	4	
Pigs	ဝက်များ	5	
Chickens	ကက်များ	6	
Ducks	ဘဲများ	7	
Other 1 (specify)	အချီး (ဖ၏ပြားပါ)	8	
Other 2 (specify)	အချီး (ဖ၏ပြားပါ)	9	
Other 3 (specify)	အချီး (ဖ၏ပြားပါ)	10	

Section 3.13: Marketing အပိုင်း (၃.၁၃) ဈေးကွက်တင်ခင်း

NOTE: If Code 1/2/3 is coded at QL1.1, ask this section. Otherwise, skip to L14.1. တကယ်လို QL1.1တွင် 1/2/3 ကို ကုဒ်ထားပါက ဤ အပိုင်းကိုမပေါ။ မဟုတ်ပါ L14.1 သိုသွားပါ။

L13.1 Did your household sell your main products alone or did you sell in a group? **SA** သင်၏အဓိကထွက် ပစ္စစည်းတွက်ေု တစ်ဦးတည်းရဓာင်းခဲ့သလား (သို့မဟုတ်) အုပ်စုလိုက်ရဓာင်းသလား /**SA**

Sold alone only	တစ်ဦးတည်းရဓာင်း	1
Sold in group only	အုပ်စုလိုက်ရဓာင်း	2
Sold alone and in group	တစ်ဦးတည်းရဓ အုပ်စုလိုက်ရဓာရဓာင်း	3

L13.2 Were you able to access information on prices for the main products before you sold it? SA မရဓာင်းခင်သင်၏အဓိကထွက် ပစ္စည်းအတွက် ဈေးနန်းတွ ေသတင်းတွကိုေရခဲ့သလား။ SA

Mostly	အများအားဖြံ့	1	
Sometimes	တခါတရံ	2	
Rarely	တဓ်တဓ်နည်း	3	
Never	ဘယ်တဧာ့မှမရ	4	L13.4သိုသွားပါ

 $L13.3 \qquad \text{If you were able to access information on prices, where did you get this information from? Anything else?} \\ \qquad \qquad \textbf{MA, Do not prompt}$

ဈးေနန်းတွ ေသတင်းတွကေို ရခဲ့တယ်ဆိုလျင် အဲဒီသတင်းအချက်အလက်တွကေိုဘယ်ကရခဲ့တာလဲ။ \mathbf{MA} , စကားလမ်းကြွာင်းမပးေပါနှင့်

TV/Radio	ရဒေီယို/ရုပ်မင်ြညံကြး	1
Newspaper/weekly journal	သတင်းစာ/အပတ်စဉ်ဂျာနယ်	2
Friends/Family	သူငယ်ချင်းမိတ်ဆွ/ေမိသားစု	3
Farmer association/cooperative	လယ်သမားအဖွဲ့/သမအသင်း	4
NGO/other organization	NGO/ အချီးအဖွဲ့များ	5
Dealer/broker	အရဓာင်းအဝယ်သမား/ပွဲစား	6
Other (Specify)	အဆုံး (ဖတ်ပပ်))	99

L13.4 Where did you sell your main crop? MA သင်၏အဓိကထွက် သီးနှံကို ဘယ်နရောမှာရဓာင်းခဲ့သလဲ /MA

Own village/at home	အိမ်မှာပဲ	1
Other village	အချိႈရွာမှာ	2
Market in the town	မို့ြာစျင်းမှာ	3
Dealer in the village	ရွာမှာရှိ အရဓာင်းအဝယ်သမားထံမှာ	4
Dealer in township	မိုရှိုအရဓာင်းအဝယ်သမားထံမှာ	5
Other (Specify)	အချီး (ဖတ်ပြားပါ)	99

L13.5 How did you transport your product to the market? MA သင်၏သီးနှံကို ဈးကွက်ကို ဘယ်လိုသယ်ပို့လဲ။ **MA**

On foot	ခင်္ဂြောင်	1
Bicycle	စက်ဘီး	2
Push Cart	တွန်းလှည်း	3
Animal Cart	နွားလှည်း/မင်းြလှည်းစည် တိရစ္စဆာန်တပ်ထားသဓာလှည်း	4
Motorcycle	ဆိုင်ကယ်	5
Hire/Owned vehicle	အငှားယာဉ်/ကိုယ်ပိုင်ယာဉ်	6
Boat	လှ	7

Other (Specify)	အဆြံ (ဖတ်ပြားပါ)	99
-----------------	------------------	----

Section 3.14: Credit အပိုင်း (၃.၁၄) ချငေငွ

ASK ALL ဖြေဆိုသူအားလုံးကိုမဧးရန်

L14.1 Have you or any household member taken a loan in the last 12 months? လွန်ခဲ့တဲ့ (၁၂) လက သင် (သို့မဟုတ်) သင်မိသားစုဝင် တစ်ဦးဦးက ချင်းငွချေးယူခဲ့ဖူးလား။

Yes	ချေး	1	L14.3aသို သွားပါ
No	မချေး	2	

L14.2 Do you have any outstanding loans? သင့်မှာ ယခုအချိန်ထိအဓာင် ချပေယူခဲ့သဓာင္ဂ ေ(အကျွန်း) ရှိနလေား။

Yes	ရှိ	1
No	ଚୁକ୍ ୨	2

NOTE: if code 2 has been coded in both L14.1 and L14.2, skip to L15.1. NOTE: တကယ်လို့ L14.1 နှင့် L14.2 တွင် 2 ကို ကုဒ်ထားပါက L15.1 သို့သွားပါ။

Interviewer: Record all loans taken in the last 12 months and any outstanding loans. မမေန်ႏသူ။ လွန်ခဲ့တဲ့ ၁၂ လကချပေယူခဲ့သဧာချပ္ငေနေင့် လက်ရှိရှိနသေဇာချပေငွ ေ(အကွြေး) များအားလုံးအတွက် မမေမှတ်ပါ။

L14.3a	L14.3b	L14.3c	L14.3d	L14.3e
Source of loan ချငေးငွချေးေယူခဲ့သဓာနရော	Loan taken in the month of: ချေးငွယျေခဲ့သဓာလ၊နှစ်	Amount of loan ချေးငွပေမာဏ	Interest on loan (Monthly) လစဉ်အတိုးနန်း	Purpose of loan ချးေငွချေးယူခင်း၏ရည်ရွယ်ချက်
Private bank ပုဂ္ဂလိကဘဏ်1		Less than Ks 25,000 ၂၅၀၀၀ ကျပ်ထက်နည်း1		Home improvement including water supply ရအေပါအဝင်အိမ်ပိုမိုကဓာင်းမွန်မှ1
Micro-credit provider အသဧးစားချဧးငွထေဓာက်ပံ့သူ2		Ks 25,001 _ 50,000 ၂၅၀၀၁-၅၀၀၀၀ ကျပ်ကာြး2		House purchase or construction အိမ်ဝယ်ခြီး (သို့) အိမ်ဆဓာက်ရန်2
Village Savings and Loans Association ရပ်ရွာင္ပစ္စေနနင့်ငွချေးအဖွဲ		Ks 50,001 _ 75,000 ၅၀၀၀၁- ၇၅၀၀၀ ကျပ်ကာြး3	Least interest %, hightest	Construction other than house အိမ်မဟုတ်သဘေအာ်းအရာတွဆေဘက်ရန် 3
Family/friend မိသားစု/သူငယ်ချင်းမိတ်ဆွ ေ4		Ks 75,001 _ 100,000 ၇၅၀၀၁- ၁၀၀၀၀၀ ကျပ်ကြး4	interest %	Land purchase/rent မဉြာယ်/ငှားရန်4
Money lender ငွချေးဌားသူ/အပဓါင်ဆိုင်5		Ks 100,001 _ 150,000 ၁၀၀၀၀၁-၁၅၀၀၀၀ ကျပ်ကြား5		Purchase of working tools or equipment လုပ်ငန်းသုံးကိရိယာများ ဝယ်ယူရန်5
Shop-keeper စျ ေး ဆိုင်ရှင်6		Ks 150,001 _ 200,000 ၁၅၀၀၀၁- ၂၀၀၀၀၀ ကျပ်ကြး6		Food purchases အစားအစာဝယ်ရန်6

Private company		Ks 200,001 _ 300,000	Purchase of agricultural inputs
ပုဂ္ဂလိက ကုမ္ပပဏီ7		၂၀၀၀၀၁- ၃၀၀၀၀၀ ကျပ်ကာန္7	စိုက်ပျိုးရေးသုံး(မျိုးစင့၊ဓာတ်
			မဪြော၊ပိုးသတ်ဆရေ)များဝယ်ရန်7
		Ks 300,001 _ 400,000	Purchase of animals/medicine for animals
Farmers Association/Cooperative	-	၃၀၀၀၀၁- ၄၀၀၀၀၀ ကျပ်ကြး8	တိရစ္ဆဆာန်ဝယ်ရန်/တိရစ္ခဆာန်အတွက်ဆေး
လယ်သမားအဖွဲ့/သမဝါယမ 8			ဝယ်ရန်8
Pre-sale of product to trader	-	Ks 400,001 _ 500,000	Purchase of other assets
ကုန်သည်ထံမှ မရဓာင်းခင် ငွကိေယြူ			
9		၄၀၀၀၀၁-၅၀၀၀၀၀ ကျပ်ကာႏူ9	အချိႈပိုင်ဆိုင်မှ ပစ္စစည်းများဝယ်ရန်9
Government အစိုးရ10		Over Ks 500,000	Social affairs
Village Health and Develpoment		၅၀၀၀၀၀ ကျပ်ကျခာ်10	သာရးေ/နာရးေ/လူမှုရးေ10
Fund			
ကျးေလက်ကျန်းမာရးေနင့်ဖွံ့ဖိုးရြဲေးရံပုံငွ			
11			
Woman Saving Groups အမျိုးသမီးငွစုအဖွဲ့12			
3241.55.854.528			
Other (specify)		No Debt	Health emergency
အဆြီး (ဖတ်ပြားပါ)99		အကွြ်းမရှိ11	အရးေပဓါကျန်းမာရးေစရိတ်11
	-		Business investment
			စီးပွားရးေလုပ်ငန်းအရင်းအနီးအတွက်.12
			Repayment of loans
			ချေးငွပေန်ခာပ်ရန်13
			School/education fees/costs
			ကျငောင်းစရိတ်/ပညာရဧးစရိတ်အတွက် 14
	လ နှစ်		Other (specify)
			အဆြံး (ဖတ်ပြားပါ)99

	·		

Section 3.15: Other Household Assets အပိုင်း (၃.၁၅) အိမ်ထဓာင်စုပိုင်ဆိုင်သဓာ အခားပစ္စစည်းများ

L15.1 What is the major source of **lighting** in your household? **SA** သင့်အိမ်ထဓာင်စုအတွက် မီးအလင်းရဓာင်၏ အဓိက အရင်းအမ**်**ာကဘာလဲ။ **SA**

Electricity from grid	ဓာတ်အားလိုင်းမှလာသဓာ လျုပ်စစ်မီး	1
Village generator	ရပ်ရွာပိုင်မီးစက်	2
Own generator	ကိုယ်ပိုင်မီးစက်	3
Shared generator with households	အခႃႃႝၖအိမ်ထဓာင်စုများနှင့်မျဝသုံးမီးစက်	4
Lamp (kerosene/oil)	မီးအိမ် (ရနေံဆီသုံး/လဓာင်စာဆီသုံး)	5
Candle	ဖယဓာင်းတိုင်	6
Batter (rechargeable)	ဘက်ထရီ/ဓာတ်ခဲ	7
LED battery	LED ဘက္ ထ ရီ	8
Solar System	နရေဓာင်ခည််စွမ်းအင်ဟြး (ဆိုလာဟြး)	9
Other (Specify)	အဆုံး (ဖတ်ပပြးေပါ)	99

L15.2 What is the major source of **cooking fuel** in your household? သင့်အိမ်ထဓာင်စု ချက်ပုတ်ရန်အတွက် အဓိကလဓာင်စာ အရင်းအမ**ြာ**ကဘာလဲ။

Electricity	လျုပ်စစ်မီး	1
Gas	ဓာတ်ငွင့	2
Charcoal	မီးသွေး	3
Kerosene	ရင်နံဆီ	4
Wood	သစ်သားထင်း	5
Dung	တိရစ္ဆဆာန်အညစ်အကြး။ နဓာက်ချငေးခြာက်	6
Other (Specify)	အဆြံ (ဖတ်ပပ်)	99

SHOWCARD

L15.3 Does your household, including the head, spouse and all members, own any of the following items which are still functioning? SA PER ROW အိမ်ထဓာင်ဦးစီး၊ အိမ်ထဓာင်ဘက်၊ အိမ်သားအားလုံးအပါအဝင် အိမ်ထဓာင်စုဟာ အဓာက်ပါပစ္စစည်းများထဲမှ တစ်ခုခုကိုပိုင်ဆိုင်ပါသလား။ SA PER ROW

		ပိုင်ဆိုင်မှ	မျဝပိုင်ဆိုင်မှ
Bicycle	စက်ဘီး	1	2
Motorcycle	မတ်တတ်ဆိုင်ကယ်	1	2
Trishaw	ဆိုက္ကား	1	2
Trawlarjeep	ထလ၏လာဂျီ	1	2
Car	ကား	1	2
Truck	ကုန်တင်ကား	1	2
Bed	ခုတင်	1	2
Mattress	မွနော	1	2
Stove (gas or electric)	မီးဖို (လျုပ်စစ် သိုမဟုတ် ဂက်စ်)	1	2
Fuel efficient wood stove	လဓာင်စာဆီသက်သာထင်းမီးဖို(အဝေမ်းမီးဖို)	1	2
Chairs	ကုလားထိုင်	1	2
Table	စားပွဲ	1	2
Gold/ Jewelry	ရှု/ေရတနာပစ္စစည်း	1	2
Radio/cassette	ရဒေီယို/ကက်ဆက်	1	2
TV / satellite dish	တီဗီ/ဂိုဟ်ြတုစလဓာင်း	1	2
DVD player	ဒီဗီဒီဖွင့်စက်	1	2
Sewing machine	အပ်ချပ်စက်	1	2
Weaving loom	ယက်ကန်းစင်	1	2
Wrist Watch	လက်ပတ်နာရီ	1	2
Solar panel	နရေဓာင်ခည့်စွမ်းအင်ဟုး (ဆိုလာဟုး)	1	2
Boats without motor	စက်မပါလှ	1	2

		ပိုင်ဆိုင်မှ	မျဝပိုင်ဆိုင်မှ
Boats with motor	စက်ပါလှ	1	2
Fishing nets	ငါးဖမ်းပိုက်	1	2
Fish/aquaculture pond	ငါး/ရသေတ္တတဝါမွေးကန်	1	2
Household savings	အိမ်စုငွ	1	2
Other 1 (specify)	အချိုး၁ (ဖတ်ပြားပါ)	1	2
Other 2 (specify)	အဆိုး၂ (ဖတ်ပြားပါ)	1	2

Note: If the respondent owns one item as personal and shared, please choose owned. တကယ်လိုဖြေဆိုသူသည် ကိုယ်ပိုင် ပိုင်ဆိုင်သဓာပစ္စစည်း နှင့် မျူဝပေိုင်ဆိုင်သဓာပစ္စစည်းများ ရှိပါက ဖြေဆိုသူကိုယ်ပိုင် ပိုင်ဆိုင်သဓာ ပစ္စစည်းကိုသာရွပေါ။

L15.4 Does your household own the house you are living in? ယခုနနေသေဓာအိမ်ကို သင့်မိသားစုပိုင်ဆိုင်ပါသလား။

Yes	ပိုင်	1
No	မပိုင်	2

L15.5 What is the <u>main</u> material of the house roof, walls and floors? if more than one house record for the best house. **SA**

အိမ်အမိုး၊နံရံ၊ နှင့် ကမ်းခင်းတွ၏ေအဓိက အသုံးပုထြားသဓာအရာကဘာလဲ။ ကိုယ်တိုင်ကြာ့်ရှုလစေ့လာမှပါေမှာ အခြေခံပီအြဖြေကိုရပေါ။ အိမ်ကတစ်ခုထက်ပိုခဲ့လျှင် အကဓာင်းဆုံးတစ်ခုအတွက် မှတ်ခဲ့ပါ။ **SA**

NOTE: If possible answer based on observation -

မးေမန်ႏသူမှ ကြ်ာ့ရှလလောမှတ်သားရန်

Zinc sheets or corrugated iron	သွပ်မိုး (သိုမဟုတ်) မခြာင်းဖတ်ထားသဓာသွပ်ပြး	1
Tarpaulin or plastic sheet	တာပင်္ဂါလင် (သို့မဟုတ်) ပလပ်စတစ်	2
Palm frond or thatch	ဝါး၊ထန်းလက် (သိုမဟုတ်) ဓနိ	3
Brick	အုတ်	4
Earthen tiles	အုတ်ကွ ် 	5
Timber	သစ်	6

Other (Specify)	အဆြံ (ဖတ်ပပြ)	99
-----------------	---------------	----

L15.6 Wall Material OBSERVATION, SA

နံရံနှင့်အကာ မဧးမန်းသူမှ ကြာ်ရှလလောမှတ်သားရန်**, SA**

Zinc sheets or corrugated iron	သွပ်မိုး (သိုမဟုတ်) မခြာင်းဖတ်ထားသတသွပ်ဟြး	1
Tarpaulin or plastic sheet	တာပဓါလင် (သို့မဟုတ်) ပလပ်စတစ်	2
Bamboo, Palm frond or thatch	ဝါး၊ထန်းလက် (သိုမဟုတ်) ဓနိ	3
Mud bricks/mud	အုတ်	4
Brick, cement, cement block, or cement and stone	အုတ်ကွပ်(ဘိလပ်မြေဖြင့်ပူလြပ်ထားသဓာအုတ်ခဲ၊ကွန်ကရစ်တုံး၊ ဘလဓာက်တုံး)	5
Timber	သစ်	6
Other (Specify)	အဆြံ (ဖတ်ပပ်)	99

L15.7

Floor Material **OBSERVATION, SA** ကမ်ိုးခင်းပစ္စစည်း မမေန်းသူမှ ကြ်ာ့်ရှလလောမှတ်သားရန် **SA**

Timber	သစ်	1
Bamboo	ဝါး	2
Earth	မြေ/သဲ	3
Cement	ဘိလပ်မြ	4
Other (Specify)	အဆုံး (ဖတ်ပပ်)	99

Section 3.16: Training

အပိုင်း (၃.၁၆) သင်တန်း

ASK ALL.

Over the past 3 years, has any member of your household received any training in crop production? လွန်ခဲ့သဓာ ၃ နှစ်ကျခေ်က သင့်မိသားစုဝင်တစ်ဦးဦးက စိုက်ပျိုးရႊေနှင့်ပတ်သက်ပီြာင်တန်းတစ်ခုခုရခဲ့ဖူးလား။ L16.1

Yes	တက်ဖူးသည်	1
No	မတက်ဖူးပါ	2

L16.2 Over the past 3 years, has any member of your household received any training in livestock production?

လွန်ခဲ့သဓာ ၃ နှစ်ကျ၏က သင့်မိသားစုဝင်တစ်ဦးဦးက မွေးမူရြးေနှင့်ပတ်သက်ပီး ြာင်တန်းတစ်ခုခုရခဲ့ဖူးလား။

Yes	တက်ဖူးသည်	1
No	မတက်ဖူးပါ	2

L16.3 Over the past 3 years, has any member of your household received any training in fisheries (aquaculture)? လွန်ခဲ့သဓာ ၃ နှစ်ကျော်က သင့်မိသားစုဝင်တစ်ဦးဦးက ငါး (ရ)ေ လုပ်ငန်း နှင့်ပတ်သက်ပီး ညင်တန်းတစ်ခုခုရခဲ့ဖူးလား။

Yes	တက်ဖူးသည်	1
No	မတက်ဖူးပါ	2

L16.4 Over the past 3 years, has any member of your household received any training in any other vocational skill? လွန်ခဲ့သင်္ ၃ နှစ်ကျော်က သင့်မိသားစုဝင်တစ်ဦးဦးက အချားအသက်မွင်းဝမ်းကြောင်းလုပ်ငန်း တစ်ခုခုနှင့်ပတ်သက်ပီြ သင်တန်း တစ်ခုခုရခဲ့ဖူးလား။

Yes	တက်ဖူးသည်	1
No	မတက်ဖူးပါ	2

User the past 3 years, has any member of your household received any training in financial literacy training? လွန်ခဲ့သဓာ ၃ နှစ်ကျဓာ်က သင့်မိသားစုဝင်တစ်ဦးဦးက ငွကေမြေဆိုင်ရာ အတတ်ပညာ တစ်ခုခုနှင့်ပတ်သက်ပီြ သင်တန်းတစ်ခုခု ရခွဲဖူးလား။

Yes	တက်ဖူးသည်	1
No	မတက်ဖူးပါ	2

Module 4: WATER, SANITATION AND HYGIENE (WASH)

အပိုင်း (၄) **ရသေန်ရှင်းရးေနင့်** တစ်ကိုယ်ရသေန့်ရှင်းရးေ

Section 4.1: Water Source & Utilization အပိုင်း (၄.၁) ရအေရင်းအမစ်နှင့် အသုံးပုမြ

အိမ်ထဓာင်စုတိုင်းကိုမဧးရန်

W1.1 What is your main source of drinking water in the dry and wet seasons? SA, UNAIDED နူရောသီနှင့်မိုးရာသီမှာ သင့်၏သဓာက်ရအေတွက် ဘယ်ရကို အဓိက ထားသဓာက်သလဲ။ SA, UNAIDED

		မိုးရာသီ	ခြာက်သွင့ သဓာရာသီ
Piped water into house	အိမ်အတွင်းသိုပိုက်ဖင့်ညွယ်ထားသဓာရေ	1	1
Piped water into yard	အိမ်ခံအြတွင်းသို့ပိုက်ဖင့်ညွယ်ထားသဓာရေ	2	2
Public water tap	အများသုံးဘုံပိုင်ရ	3	3
Protected dug well	အကာအကွယ်ရှိရတွေင်း	4	4
Unprotected dug well	အကာအကွယ်မရှိရတွေင်း	5	5
Tube well with hand pump	အဝီစိတွင်း (ရစေုပ်စက်ဖ ြဲ့)	6	6
Rain water	မိုးရေ	7	7
Surface water (pond, river, lake, etc.)	မြောငါရ (ရကေန်၊ မစ်) ရအေိုင်၊ ဆည်ရ စသည်)	8	8
Protected Spring water	အကာအကွယ်ရှိစိမ့်ရ	9	9
Unprotected spring water	အကာအကွယ်မရှိစိမ့်ရ	10	10
Motor equipped tube well	(မဓာ်တာ) စက်တပ်ရတွေင်း	11	11
Sand hole	လက်ယက်တွင်း	12	12
Other (specify)	အဆြံး (ဖတ်ပြားပါ။)	99	99

W1.2 What is your main source of water for washing and bathing water during the dry and wet seasons? နုရောသီနှင့်မိုးရာသီအတွင်းမှာ လျှတ်ဖွတ်ရနေင့်ချိုးရအေတွက် ဘယ်ရကေို အဓိကထားသုံး၊ ချိုးသလဲ။ /SA, UNAIDED

		မိုးရာသီ	ခခြာက်သွင့ သဓာရာသီ
Piped water into house	အိမ်အတွင်းသို့ပိုက်ဖြံ့ညွယ်ထားသဓာရ	1	1
Piped water into yard	အိမ်ခံအြတွင်းသိုပိုက်ဖင့်ြသွယ်ထားသဓာရ	2	2
Public water tap	အများသုံးဘုံပိုင်ရ	3	3
Protected dug well	အကာအကွယ်ရှိရတွေင်း	4	4

Unprotected dug well	အကာအကွယ်မရှိရတွေင်း	5	5
Tube well with hand pump	အဝီစိတွင်း (ရစေုပ်စက်ဖင့်)	6	6
Rain water	မိုးရ	7	7
Surface water (pond, river, lake, etc.)	မြေပါရ (ရကေန်၊ မစ်) ရအေိုင်၊ ဆည်ရ စသည်)	8	8
Protected Spring water	အကာအကွယ်ရှိစိမ့်ရေ	9	9
Unprotected spring water	အကာအကွယ်မရှိစိမ့်ရ	10	10
Motor equipped tube well	(မဓာ်တာ) စက်တပ်ရတွေင်း	11	11
Sand hole	လက်ယက်တွင်း	12	12
Other (specify)	အဆြံး (ဖဓာ်ပြားပါ။)	99	99

W1.3 Does your household have any rain water harvesting system? သင့်အိမ်ထဓာင်စုမှာ မိုးရကိုေသိုလှဓာင်ခင်းရှိသလား။

Yes	ရိ	1
No	မရှိ	2

W1.4 If you had water shortage for drinking and washing purposes, what months of the year did you face these difficulties? **MA** သင်္ဘော်သုံးရနေ နှင့် လျှင်္ခေဖွတ်ရ၊ေ ချိုးရရေယူဖို့ ရပေတြ်လပ်မှ ရှိတယ် ဆိုလျှင် ဘယ်လတွမှော အဲဒီ အခက်အခဲတွနေနင့်ရင်ဆိုင်ရလဲ။ **MA**

		Drinking Water	Domestic Water
		သဓာက်ရ	သုံးရေ
January	ဟြသို	1	1
February	တပိုတွဲ	2	2
March	တပဓါင်း	3	3
April	တန်ခူး	4	4
May	ကဆုန်	5	5
June	နယုန်	6	6
July	ဝါဆို	7	7
August	ဝါခဓါင်	8	8

September	တဓ်သလင်း	9	9
October	သီတင်းကျွတ်	10	10
November	တန်ဆဓာင်မုန်း	11	11
December	နတ်တ၏	12	12
January	ဟြသို	13	13
February	တပိုတွဲ	14	14
Never	မရှိပါ	0	0

W1.5 How far is the drinking water source from your house? (in feet) (SA) သင့်အိမ်ကန ေသကော်ရအေရင်းအမ \mathfrak{b} ရှိတဲ့နရောနှင့် ဘယ်လကော်ကွာသလဲ။ (အလျားပဖေ \mathfrak{b}) SA

In Dry Season	န္နရောသီ	Record in Feet Code "98" for unkown/not applicable	ပ ေ မသိလျှင်98 ကို ကုဒ်ပါ
In Rainy Season	မိုးရာသီ	Record in Feet Code "98" for unkown/not applicable	ပ ေ မသိလျှင်98 ကို ကုဒ်ပါ

W1.6 How long does it take to go there, get water (including queuing), and come back (one trip)? အဲဒီရအေမ်ကိုရင္ငာက်ရန် (တန်းစီရသင္ဟာ အချိန်အပါအဝင်၊ တစ်ခငါက်စာ) အချိန် ဘယ်လင်္ဘေက်ကြာသလဲ။

In Dry Season	န္စရောသီ	Record in minutes	မိနစ်
		Code "98" for unkown/not applicable	မသိလျှင်98 ကို ကုဒ်ပါ
In Rainy Season	မိုးရာသီ	Record in minutes	မိနစ်
		Code "98" for unkown/not applicable	မသိလျှင်98 ကို ကုဒ်ပါ

W1.7 How does the person fetch water? **SA PER COLUMN** ရသေယ်တဲ့သူက ဘယ်လို သယ်လဲ။ **SA PER COLUMN**

		န္စရောသီ	မိုးရာသီ
By foot	ခဲ့လျင်	1	1
Cart	လက်တွန်းလှည်း	2	2
Bicycle/trishaw	စက်ဘီး/ဆိုက်ကား	3	3
Water cart	ရလှေည်း	4	4
Animal drawn cart	တိရစ္ဆဆာန်ဖြံ့ဆွဲသဓာလှည်း	5	5
Motorcycle/other motorized vehicle	မတ်တတ်ဆိုင်ကယ်/အခြေးတေတပ်ယာဉ်ဖြံ့သယ်ယူ	6	6
No need to fetch water	ရသေယ်စရာမလိုပါ	7	7
Other (specify)	အဆြံး (ဖတ်ပြားပါ)	99	99

Note: Skip to W1.9 for Code "6".

Note:6 ကိုကုဒ်ခဲ့ပါက W1.9 သိုသွားပါ

W1.8 How many trips does your household make in a week to fetch water? သင့်မိသားစုက တစ်ပတ်ကို ရဘေယ်နစ်ကိမ််လာက် ခပ်ရသလဲ။

In Dry Season	န္နရောသီ	Record in times Code "98" for unkown/not applicable	အကိမ်ြရဖေင့်ြရးေရန် မသိလျှင် ၉၈ ကိုကုဒ်ပါ
In Rainy Season	မိုးရာသီ	Record in times Code "98" for unkown/not applicable	အကိမ်ရဖေင့်ရးရေန် မသိလျှင် ၉၈ ကိုကုဒ်ပါ

W1.9 Do you treat water to make it safe and prevent from diseases before drinking? ရက်ေမသဓာက်ခင်မှာ အနုတရာယ်ကင်း(စိတ်ချရ) အဓာင် လုပ်သလေား။

Yes	လုပ်	1	
No	မလုပ်	2	W1.11 သိုသွားပါ

W1.10 How do you usually treat water to have safe drinking water? MA, UNAIDED ရကေိုသဓာက်ရန် စိတ်ချရတဲ့ရဖေစ်အဓာင် သင်ဘယ်လိုလုပ်လစ္မေရှိသလဲ /MA, UNAIDED

Let it stand and settle (sedimentation)	အနည်ထိုင်စခေင်း	1
Cloth filtration	အဝတ်ဖင့်ြစစ်ခြင်း	2
Filtration (ceramic, sand)	ကွခြသဲဖင့်ြစစ်အိုး	3
Eathern filtration pot	မနရုစေစ်အိုး	4
Boil	ကျိုချက်	5
Solar disinfection	နရေဓာင်ခည််ဖင့်ပိုးသတ်ခင်း	6
Use bleach	ဆေးသုံးခြ်း	7
Don't know/None of above (SA)	မသိ	98
Other (Specify)	အဆုံး (ဖတ်ပပြ)	99

W1.11 If the drinking water is NOT available throughout the year, what do you do when the drinking water source goes dry? တနှစ်ပတ်လုံးသင်္ဘော်ရမေရခဲ့လျှင် သင်္ဘော်ရအေတွက်ရအေရင်းအမစ် ခမ်းခြောက်သွားသင်္ဘောခါ သင်ဘာလုပ်လဲ /MA

		W1.11
Buy drinking water	သဓာက်ရဝေယ်	1

Fetch drinking water from an neighboring village	အနီးအနားရွာကနသေဓာက်ရခေပ်တယ်	2
Fetch drinking water from another source	အဈီးသဓာက်ရအေရင်းအမစ်ကန ေခပ်တယ်	3
Available for the whole year (SA)	တစ်နှစ်ပတ်လုံးသဓာက်ရရေ	4
Other (Specify)	အချိုး (ဖတ်ပပါ)	99

W1.12 If the water for domestic use is NOT available throughout the year, what do you do when the water source goes dry? MA

တနှစ်ပတ်လုံးလျှော်ဖွတ်ရနေင့် ချိုးရမေရခဲ့လျှင် ရအေရင်းအမ $\mathfrak b$ ြခမ်းခ $\mathfrak b$ ြာက်သွားသဓာအခါ သင်ဘာလုပ်လဲ။ $\mathbf M \mathbf A$

		W1.12
Buy for bathing & washing	လျှဉ်ဖွတ်ရနေင့် ချိးရဝေယ်	1
Fetch from an neighboring village	အနီးအနားရွာကနရေခေပ်တယ်	2
Fetch from another source	အခြး ရအေရင်းအမစ်ကန ေခပ်တယ်	3
Available for the whole year (SA)	တစ်နှစ်ပတ်လုံး ရရေ	4
Other (Specify)	အဆြံး (ဖတ်ပပြ)	99

Section 4.2: Latrine and Hygiene အပိုင်း (၄.၂) အိမ်သာနှင့် တစ်ကိုယ်ရသေန့်ရှင်းမှ

ASK ALL. အိမ်ထဓာင်စုတိုင်းကိုမဧးရန်

W2.1 What type of toilet facility does you or your family use? သင် (သို့မဟုတ်) သင့်မိသားစုက ဘယ်လို အိမ်သာမျိုးသုံးလဲ။

Flush/pour flush to: Piped sewer system	ရလေဓာင်းအိမ်သာ ပိုက်ဖင့်ဆင်း	1
Septic tank	ရလေဓာင်းအိမ်သာ မိလ္လလာကန်	2
Ventilated improved pit latrine (VIP)	လဝေင်လထွေက်ကဓာင်းသဓာ တွင်းအိမ်သာ	3
Direct Pit latrine/Pit latrine without slab/open pit	အဖုံးမပါသဓာ/ပွင့်နသေဓာတွင်းအိမ်သာ/တွင်းအတွင်းတိုက်ရိုက်အိမ် သာ	4

Offset Pit latrine with slab	အဖုံးပါသဓာတွင်းအိမ်သာ/ မိလ္လလာကန်နှင့် အိမ်သာ လှွဲထားသဓာ	
	အိမ်သာ	5
Composting toilet	ကျင်ကီးကြုင်ငယ်ခွဲချီးရှိစသေဓာအိမ်သာ	6
Hanging toilet/latrine	တွဲလဓာင်းအိမ်သာ	7
Latrine without pit	မပြာဓါအိမ်သာ	8
No latrine/ open defecation/bush/field	အိမ်သာမရှိ/ချုံပုတ် ၊ကွင်း ၊လဟာပင်ြသွား	9

NOTE: Skip to W2.9 for code "9". NOTE: 9 ကိုကုဒ်ပါက W2.9 သိုသွားပါ။

W2.2 Do you share the toilet with other Households? သင့်အိမ်သာကို တခႃာႏအိမ်ထဓာင်စုတ္ခနေင့် (အတူတူ) မျဝေသုံးပါသလား။

Yes	သုံး	1	
No	မသုံး	2	W2.4 သို့သွားပါ

W2.3 How many households use this toilet facility? အဲဒီအိမ်သာကိုအိမ်ထဓာင်စု ဘယ်နှစ်စုလဓာက်သုံးလဲ။

Record in Persons	လူဦးရဖေဠ်မှတ်ပါ

W2.4 How far is the latrine from the nearest water source?

အဲဒီအိမ်သာက အနီးဆုံးရအေရင်းအမစ်နှင့် ဘယ်လဓာက်ဝငေးလဲ။

	Record in Feet	အလျား ပဖေင့်မှတ်ပါ
--	----------------	--------------------

W2.5 Do you own that toilet?

သင် (သို့မဟုတ်) သင့်မိသားစုအသုံးပုန်သေဓာအိမ်သာကို သင် (သို့မဟုတ်) သင့်မိသားစုပိုင်ပါသလား။

Yes	ပိုင်	1	
No	မပိုင်	2	W 2.9 သိုသွားပါ

Ask only for codes 1/2/3/4/5/6 at W2.1 W2.1တွင် 1/2/3/4/5/6 ကိုကုဒ်ခဲ့မှ ဆက်မပေါ။

W2.6 What do you usually do when your septic tank/pit is full? **SA** သင့်မိလ္လာကန်/တွင်းပည့်သွားလျင် အများအားဖင့် သင်ဘာလုပ်လရှေိသလဲ။ **SA**

Seal off current pit and dig another pit	လက်ရှိတွင်းကိုဖိုပီြနဓာက်ထပ်တွင်းတူး	1
Order vehicle tanker and pump out the faeces	မိလ္လလာစုပ်ကားမှာပီြမစင်များကို စုပ်ထုပ်	2
Let out the faeces during the flood so that septic tank never gets full	မိလ္လလာကန်ဘယ်တငာ့မှ မပြာ့်စရေန် မစင်များကို ရကေီြ သည့်အခါ ပါသွားစ	3
Run out of space so former pit has to be dug and used again	နရောမရှိ။ဒါကခြာင့် တွင်းဟဓာင်းကို ပန််ဘူးပီသြုံး	4
Put a lot of salt into the pit	တွင်းထဲကို ဆားများစွာထည့်	5
Pour acid into the pit	တွင်းထဲကို အက်ဆစ်လဓာင်း	6
Other (Specify)	အဆုံး (ဖတ်ပပ်)	99

W2.7 How often do you deal with the situation of your septic tank/pit getting full? SA သင့်မိန်လ္လာကန်/တွင်းပည့်သွားတဲ့အခါ သင်ဘယ်နှစ်ကိမ်လာက် ဖြေရှုင်းပါသလဲ။ SA

Regularly (whenever it is full)	ပုံမှန်လုပ် (ပြာ့်သဓာအခါတိုင်း)	1
Once a year	၁နှစ်တစ်ကိမ်	2
Once in every two years	၂-နှစ်တစ်ကိမ်	3
Once in every three years	၃-နှစ်တစ်ကိမြ	4
Once in every four – five years	လေးနစ်-ငါးနစ်တစ်ကိမ််	5
Have dug a very deep hole. Do not need to empty it	အလွန်နက်သဓာ တွင်းတူးထား။ဒါကြာင့် ထုတ်စရာမလို။	6
Never	ဘယ်တဓာ့မှမလုပ်	98

W2.8 What are the problems with your latrine? **MA** အိမ်သာနှင့်ပတ်သက်ပီး ပြည်နာ၊အခက်အခဲရှိဖူးလား။**MA**

Not enough water to wash	ဆဧးရန်ရမေလုံလဓာက်	1
Had flies and mosquitoes	ယင်နှင့်ခင်ရှိ	2
Bad smell	အနှံဆိုးရ	3
Flooding in the rainy season	မိုးရာသီမှာ ရမေုပ်	4

Difficult for children to use	ကလးတွသုေးရန်ခက်ခဲ	5
The toilet floor is not strong. It is dangerous	အိမ်သာကမြီးခင်းမခိုင်ခန့်ဘူး။ အနုတရာယ်ရှိ။	6
Difficult to use in the rainy season (no roof)	မိုးတွင်းသုံးရန်ခက်ခဲ။ (အမိုးမရှိလို)	7
It can partly be seen from outside	အပင်္ငြာနမေင်ြရတယ် (မလုံခုံ)ြ	8
Difficult to access the latrine during wet season	မိုးတွင်းမှာ အိမ်သာနား ရကေီဩဖြံ့သွားရတာခက်တယ်	9
No problem (SA)	ပြာနာ၊အခက်အခဲမရှိ	98
Other (Specify)	အခားို (ဖတ်ပပ်)	99

ASK ONLY CODE "2" AT W2.5. W2.5 တွင် 2 ကို ကုဒ်ခဲ့မှ ဆက်မပေပါ

W2.9 What is the main reason for not building and utilizing a latrine? **SA** အိမ်သာမဆဓာက်ဖစ်တဲ့ အဓိကအကခြာင်း အရာကဘာလဲ။ **SA**

No space to build it	အိမ်သာဆဓာက်ရန်မခြမရှိ	1
Can't dig the pit (swamp/daily tide)	တွင်းတူးလို့မရ (နန်းမြေ/နင့စဉ်ဒီရတေက်)	2
Can't dig the pit (hardness of earth	တွင်းတူးလို့မရ (မမြော)	3
Neighbours do not approve	အိမ်နီးချင်းကအတူးမခံ	4
Can't afford to build one	အိမ်သာဆဧာက်ရန်ငွကေြးမတတ်နိုင်လို	5
Not customary	အိမ်သာသုံးသည့်ဓလမေရှိ	6
No one urges me (Health/authority)	တိုက်တွန်းမည့်သူမရှိ(ကျန်းမာရးေ/အာဏာပိုင်)	7
No one urges me (family/friends)	တိုက်တွန်းမည့်သူမရှိ (မိသားစု/သူငယ်ချင်း)	8
Do not know the consequences	အကျိုးဆက်ကိုမသိ	98
Other (Specify)	အခြီ (ဖတ်ပပ်)	99

ASK ONLY FOR THE HOUSEHOLD WITH UNDER 5 CHILDREN.

အသက် ၅ နှစ်အဓာက် ကလဧးရှိသဓာ အိမ်ထဓာင်စုများကိုသာ မဧးရန်။

W2.10 Now, I would like to ask you about disposal of feces of children under 5 years of age. Where are the feces disposed? **MA** ယခု အသက် ၅ နှစ်အကော်ကလမေး မစင်စွန်ပစ်မှနှင့်ပတ်သက်ပီး မြေးချင်ပါတယ်။ မစင်ကို ဘယ်မှာစွန်ုလဲ။ MA

Into the surface latrine	တွင်းမရှိမြေပဓါအိမ်သာထဲ	1
Into the sewer system	မိလ္လလာကန်ရှိသဓာအိမ်သာ	2
In the pit latrine	တွင်းအိမ်သာထဲ	3
In the compound	ခံဉြင်းထဲ	4
Bury	မြေးပြ	5
Into the river / stream	မစ်ိတဲ/စမ်းချဓာင်းထဲ	6
Outside the compound	ခံဉြင်းအပင်ညို	7
Other (Specify)	အဆုံး (ဖတ်ပပ်)	99

ASK ALL အားလုံးကို မဧးရန်

W2.11 When do you wash your hands? \mathbf{MA} ဘယ်လုပ်ဆ၏င်မှတွ (မလုပ်ခင်/လုပ်ပီးချိန်မှာ) က လက်ဆရေန်အလအေ့ကျင့်လိုအပ်သလဲ။ \mathbf{MA}

After defecation	မစင်စွန်ပီြ	1
Before preparing meals	အစားအစာမချက်ပုတ််မီ	2
Before feeding a child	ကလႜႋအစာမကျွႜေခင်	3
Before eating	အစာမစားခင်	4
After eating	အစာစားပီြ	5
After cleaning baby's bottom	ကလးဖင်သန်စင်ပီးချိန်	6
After work	အလုပ်ပီခြိုန်	7
After handling animals	တိရစ္ဆတန်ကိုင်ပီြန္မကေက်	8
Other (Specify)	အခြီ (ဖတ်ပပြ)	99

NOTE FOR INTERVIEWER: W2.12 to W2.14 are for your observation only. Please observe and note down the findings.

NOTE FOR INTERVIEWER: W2.12 မှ W2.14 သည်သင့်၏ ကည့်ရှုစစ်ဆင်းမှ ဖစ်ပါသည်။ ကည့်ရှုစစ်ဆင်းပီြရှာဖွတွေ့ရှေိချက်များကိုမှတ်သားပါ။

W2.12 Please show me where members of your household most often wash their hands. ကျေးဇူးပုပြီး ညင့်အိမ်ထဓာင်စုဝင်တွင် အများဆုံးလက်ဆင်းတဲ့နရောကို ပ ν ပြင်းလိုရမလား။

Observed	ကြည့်ရှခဲ	1	
Not observed (not in dwelling/ yard/ plot)	မကြ့်ရှခဲ့ (အိမ်၊ဝင်းခံမြကြွက်ထဲမှာမရှိ)	2	အချြအပိုင်းသို သွားပါ
Refused permission to see	ကြာ့်ခွင့်မပဧး	3	-65001

W2.13 Check water availability. လက်ဆဧးရန်ရရှိတာ ကည့်ရှခဲ့

Yes	ရေရှိ/ရ	1
No	ရ ေမရှိ/မရ	2

W2.14 Check availability of soap / detergent or other cleansing agent. SA ဆပ်ဟု႔ဆပ်ဟုမှန် (သို့မဟုတ်) အချီးသန်ရှင်းရပေစ္စစည်း ရှိ/မရှိကယ့်ရှခဲ့ပါ SA

Soap present (bar/liquid/powder/paste)	ဆပ်ပာြရှိ (အတဓာင့်/အရည်/အမှန်/အနစ်)	1
Ash/mud/sand	ဟြန္ရုံ/သဲ	2
None	ဘာမှမရှိ	99

Module 5: STRENGTHENED SOCIAL AND COMMUNITY INSTITUTIONS FOR DEVELOPMENT

အပိုင်း (၅) အင်အားပည့် ရပ်ရွာအခြေပုလြူမှအဖွဲ့အစည်းများ

SHOWCARD

CII Are you aware of any of the following community-based groups operating in the village? ရပ်ရွာထဲတွင် အဓာက်ပါအဖွဲ့များထဲမှ တစ်ဖွဲ့ဖွဲ့ကို ကားမှူးပါသလား။ **MA**

Village health development fund	ကျေးရွာကျန်းမာရးေနင့် ဖွံ့ဖိုးရြဲေး ရံပုံငွဲေ	1
Village development committee	ကျေးရွာဖွံဖိုမြှ ကဓာ်မတီ	2
Income generation groups	ဝင်ငွတိုးအဖွဲ့များ	3
Women's savings groups	အမျိုးသမီးငွစေုအဖွဲ့များ	4

Mother's learning groups	အမျိုးသမီး စာဖတ်ဝိုင်း	5
Village farmers groups	လယ်သမားအဖွဲ့များ	6
Agricultural extension networks	စိုက်ပျိုးရးေတိုးချဲ့ ပညာပဧး အဖွဲ့/ ကွန်ယက်	7
Livestock extension networks	မွေးမူရြးေတိုးချဲ ပညာပဧးအဖွဲ့ / ကွန်ယက်	8
None of above	တစ်ခုမှမဟုတ်	99

Note: Although the respondent does not aware of any groups, the following questions will be asked in his/her opinion.

Note: ဖြေဆိုသူသည် ဖတ်ပပါ အဖွဲ့အစည်းများကို မသိသတ်လည်း ဖြေဆိုသူ၏ အတွဲေအမင်များကို သိရှိနိုင်ရန် အတက်ပါမနေခွန်းများကို ဆက်မပေါ။

CI2 Do you believe that such community-based groups deliver a valuable service in your community? ထိုကဲ့သို့ အကျိုးဆဓာင်အဖွဲ့များရှိခင်းသည် လူထုကို လိုအပ်သဓာဝန်ဆဓာင်မှကို အကျိုးရှိစွာ ပင်းနိုင်တယ်လို့ ထင်ပါသလား။

Yes	ထင်ပါတယ်	1
No	မထင်ပါ	0
Don't know	မသိပါ	98

CI3 What do you believe are the valuable contributions that such groups make to the community? MA, UNAIDED မည်ကဲ့သို့ အကျိုးရှိသဓာ လုပ်ငန်းဆဓာင်တာများ ထိုအဖွဲ့များက ပနေနိုင်မည်လို့ သင်ထင်ပါသလဲ။MA, UNAIDED

Delivering services that are not provided by the government	အစိုးရက မလုပ်ပငေးနိုင်သဓာ ဝန်ဆဓာင်မှများပငေးခြီး	1
Helping to implement specific projects to meet the needs of the community	လူထု၏လိုအပ်ချက် အလိုက်စီမံကိန်းများ အကဓာင်အထည် ဖဓာ်ခင်းဖြွေ့်ကူညီခင်း	2
Representing the voice of the people in the community	လူထု၏ အသံကို ကိုယ်စားပုပြားခြင်း	3
Helping community members work together	ရပ်ရွာသူ/သားများအားအတူတကွလုပ်ဆဓာင်နိုင်အဓာင် ကူညီ ပဒေခြ်း	4
Provide the opportunity to build skills and knowledge of community members	လူထု၏ အသိပညာနှင့် အတတ်ပညာအတွက် မှင့််တင်ရန် အခွင့်အရမေျား ယူဆဓာင်လာခင်း	5
Health and hygiene has improved	ကျန်းမာရမေနှင့် တစ်ကိုယ်ရသေန်ရှင်းရမေး ကဓာင်းမွန်လာခြီး	6

Income or livelihoods have improved	ဝင်ငွနေင့် အလုပ်အကိုင် ကဓာင်းမွန်လာခင်း	7
Community water infrastructure improved	ရရေရှိရးေ အခြောံလိုအပ်ချက်များ ကဓာင်းမွန်လာခင်း	8
We communicate/share more with other communities	အခၢြို့ ရွာသူ/သားများနှင့် ဆက်သွယ် နီးနုဓာမုရှိလာခြီး	9
Other (Specify)	အခြီး (ဖတ်ပပ်)	99

CI4 Do you personally take part in any of the following community-based groups? သင်ကိုယ်တိုင် ရှာတွင်းရှိ အဓာက်ဖဓာ်ပပါ ဘယ်ရပ်ရွာအခြေပုန်ကျိုးဆဓာင်အဖွဲ့/ကဓာ်မတီတစ်ခုခုတွင် လုပ်ရှားပါဝင်ပါသလဲ။ **MA**

Village health development fund	ကျေးရွာကျန်းမာရဧးနှင့် ဖွံ့ဖိုးရြဧး ရံပုံငွေ	1
Village development committee	ကျမးရွာဖွံဖိုးမှု ကတ်မတီ	2
Income generation groups	ဝင်ငွတှေိးအဖွဲ့များ	3
Women's savings groups	အမျိုးသမီး ဝင်ငွတိုေး အဖွဲ့/ အမျိုးသမီး စွမ်းအားမှင့် အဖွဲ	4
Mother's learning groups	အမျိုးသမီး စာဖတ်ဝိုင်း	5
Village farmers groups	ကျးေရွာ လယ်သမားများ အဖွဲ့	6
Agricultural extension networks	စိုက်ပျိုးရးေတိုးချဲ့ ပညာပဧး အဖွဲ့/ ကွန်ယက်	7
Livestock extension networks	မွေးေမူရြားတိုးချဲ့ ပညာပဧးအဖွဲ့/ ကွန်ယက်	8
None of above	အထက်ပါတို့မှ တစ်ခုမ မပါဝင်ပါ	99

CI4.2 CI4.3 CI4.4 ဖျက်ထားသည်။

CI5 Have you ever made an enquiry or raised a formal complaint about the public services, project activities, infrastructure or anything else in your village? သင်သည် သိလိုသည်များ/မကျနေပ်သည်များကို သက်ဆိုင်ရာဌာန၊ စီမံကိန်း၊ ရွာတာဝန်ခံ၊ အကျိုးဆဓာင်အဖွဲ့ စသည်တို့ထံတွင် စုံစမ်းမမေန်မှု (သို့) တိုင်ကားခြင်းတို့ကို ပုလြပ်ဖူးပါသလား။

Yes	လုပ်ဖူးပါသည်	1	
No	မလုပ်ဖူးပါ	0	CLOSE INTERVIEW နဓာက်တစ်ခန်းသို့ သွားပါ

CI6 Who did you complain about the most recent issue to? UNAIDED, MA

မည်သူထံတွင် တိုင်ကြႏခဲ့ပါသလဲ။ инаідед, ма

Village head	ရွာသူကီြ	1
Village elders	ရွာ ရှိ လူကီးများ၊ အကီးအကဲများ	2
Other government officials (ie Midwives)	အခါး အစိုးရဝန်ထမ်းများ (ဥပမာ သားဖွားဆရာမ)	3
Village development committee	ကျးေရွာဖွံ့ဖိုးမှု ကဓာ်မတီ	4
(List sub-committees/groups from C1)	C1 မှ အဖွဲ့များ (အဖွဲ့အမည်ကိုရဧးရန်)	5
Township authorities	မိုနယ်ရှိ တာဝန်ရှိသူများ	6
Shae Thot staff	ရှသေ့ စီမံကိန်း ဝန်ထမ်းများ	7
Within (mothers, savings, other group they belong to)	အဖွဲ့ဝင်အချင်းချင်း ဆွှေးနွေးခင်း (မိခင်များအဖွဲ့၊ က၏မတီဝင်များအဖွဲ့)	8
To friends or family	မိသားစု သို့ သူငယ်ချင်းများ	9
Other (Specify)	အခရုး (အသဧးစိတ် ဖတ်ပပြု)	99

SHOWCARD

CI7 How well do you feel that your complaint was dealt with? သင်၏ တိုင်ကႃဨးှမှအပါေ စိတ်ကျနေပ်မှ ဘယ်လဓာက်ရှိပါသလဲ။

My issue was fully and very satisfactorily dealt with မိမိ၏အရေးကိစ္စစ အတွက် အပည့်အဝ စိတ်ကျနေပ်မှ									There was no follow up or resolution on my issue တိုင်ကာြးမှအပင်္ဂါ အရပေယူဆဓာင်ရွက်ခြင်း (သို့) လုပ်ဆဓာင်ပဒောင်း
1	2	3	4	5	6	7	8	9	10

Module 6: SHAE THOT PROJECT AWARENESS AND SERVICES အပိုင်း (၆) ရှသေ့်စီမံကိန်းအား သိရှိမှ

S1. Have you heard of the Shae Thot Project? ရှင့်သို့ စီမံကိန်းအား သင်ကာြးဖူးပါသလား။

Yes	ကြးဖူးသည်	1	
No	မကႃႄၭႃၯႜ	0	အဆုံးသတ်ပါ

S2. What activities are you aware of that have been implemented in your community? ရှသေ့ိ စီမံကိန်းမှ မည်သို့သဓာ ဝန်ဆဓာင်မှ/ပံ့ပိုးမှမျိုး သင်ရရှိဖူးပါသနည်း။ **MA, UNAIDED**

	S2

Mobile clinics	နယ်လှည့်ကျန်းမာရးေ စဓာင့်ရှဓာက်မှ ဆဧးခန်း	1
Medical advice / support from volunteer health workers	ကျန်းမာရးေ စတေနာ့၀န်ထမ်းများထံမှ အကံဉာုဏ်များ	2
Credit provision from the Village Health Development Fund Loans	ကျေးရွာကျန်းမာရးေနှင့် ဖွံ့ဖိုးရြဲေးရံပုံငွဲမှေချေးငွဲထေုတ်ပဲေးခြင်း	3
Service / advice from mobile clinics	နယ်လှည့်ကျန်းမာရးေ စဓာင့်ရှဓာက်မှ ဆေးခန်းမှ အကံဉြဏ်များ	4
Credit provision through microfinance institute	အသးေစားငွစေုငွချေးအဖွဲ့အစည်းမှ ချေးငွထေုတ်ပးေခြး	5
Credit provision through savings group	ငွစေုအဖွဲ့များမှ ချေးငွထေုတ်ပမေခြီး	6
Micro-enterprise training	အသးေစားစီးပွားရးေလုပ်ငန်း သင်တန်း	7
Training on farming techniques	စိုက်ပျိုးရမေနည်းပညာ သင်တန်း	8
Training on irrigation	ရသွေင်းစိုက်ပျိုးရ၊ေ သင်တန်း	9
Training on livestock management	တိရစ္ ဆာန်မွ ေးမူမြှစီမံခန့်ခွဲမှသင်တန်း	10
Training on sanitation and hygiene practices	ရနေင့် ပတ်ဝန်းကျင် သန့်ရှင်းရဧး သင်တန်း	11
Training on building water and sanitation	ရနေင့်ပတ်ဝန်းကျင်သန့်ရှင်းရးေအဆဓာက်အဦးဆဓာက်လုပ်မှသင်တန်း	12
Infrastructure grants for the community	ကျေးရွာလမ်း၊တံတား၊ရကေဓာင်းရသေန့်ရရှိရးေအဆဓာက်အဦးအတွက် ချပးေသဓာင္ပ	13
Establishing of Village Development Committees	ကျးရွာဖွံဖိုးမှုကဓာ်မတီတည်ထဓာင်ခြား	14
other (please specify)	အဆုံး (ဖတ်ပပြ)	99

S3 areas? Compared to 6 years ago, how different are things in your village with respect to each of the following

လွန်ခဲ့သဓာ (၆) နှစ်နဲ့နိုင်းယှဉ်ပါက အဓာက်ဖဓာ်ပပြအချက်တွ ေသင့်ရွာမှာ ဘယ်လိုပခြာင်းလဲသွားခဲ့လဲ။

		Much worse Somewhat worse About the same Somewhat better Much better	အရမ်းဆိုးရွားသွားသည်
Health	ကျန်းမာရေး		
WASH	ရသေန်ရှင်းရဧး နှင့် တစ်ကိုယ်ရသေန့် ရှင်းရဧး		

Food Security	စားနပ်ရိက္ခာဖူလုံရေး	
Access to finance	ငွကေြးလက်လှမ်းမှီမှ	
Livelihoods	ဘဝရပ်တည်နိုင်မှ	
Education	ပညာရေး	
Road infrastructure	လမ်းပန်းဆက်သွယ်ရဧး	
Access to electricity	လျုပ်စစ်ရရှိရေး	

S4 How different are certain aspects of your community compared to 6 years ago:

လွန်ခဲ့သဓာ (၆) နှစ်နဲ့နိုင်းယှဉ်ပါက ရပ်ရွာပတ်ဝန်းကျင်ရဲ့ တစ်ချိုကိစ္စစရပ်တွဘေယ်လိုထူးချားမှတွရှေိပါသလဲ။

Interaction among community	ရပ်ရွာပတ်ဝန်းကျင်အဖွဲ့ဝင်များတစ်ဦးနှဲတစ်ဦးဆ	Much worse Somewhat worse About the same Somewhat better Much better	အရမ်းဆိုးရွားသွားသည်
members	က်ဆံ လာခြီး		
Collaboration among the community members	ရပ်ရွာအဖွဲဝင်များအချင်းချင်း ပူးပဓါင်းပါဝင်လာခြင်း		
How united the community is	ရပ်ရွာစည်းလုံးမှများရှိလာ		
Representation of your needs in community decision-making	ရပ်ရွာဆုံးဖတ်ချက်များတွင် မိမိကိုယ်စားပုခြင့်ရခြီး		
Your awareness of the needs of others in your community	ရပ်ရွာတွင် သင့်အနနေဲ့ အခြာသူများပါဝင်မှလိုအပ် လာမှ ကိုသိရှိလာခင်း		
Representation of the needs of all groups in community decision-making	ရပ်ရွာဆုံးဖတ်ချက်များတွင် အဖွဲ့အစည်းအားလုံးကိုယ် စားပုလြိုအပ်ခင်း		
Women taking leadership roles in the community	အမျိုးသမီးများရပ်ရွာတွင် ဦးဆဓာင်တာဝန်ယူရခြင်း		
Women's economic contributions to household income	အမျိုးသမီးများ အိမ်ထဓာင်စုဝင်ငွရှောဖွရေးေတွင် ပါဝင်မှ		
The collaboration of our community with other villages	မိမိရပ်ရွာအဖွဲ့အစည်းနှင့် အခြီးရပ်ရွာပူးပငါင်း ဆဓာင်ရွက်မှ		

ANNEX VIII: VILLAGE PROFILE SURVEY INSTRUMENT

Shae Thot Evaluation Village Profile Instrument ရှေ့သို့စီမံကိန်း ကျေးရွာသွင်ပြင်လက္ခဏာ မေးခွန်း

This village profile shall be completed in each village where the household survey is conducted. The enumerator or supervisor shall complete this profile by speaking with knowledgeable persons in the village such as village authorities, or health workers, community based organization members, or community based trainers/ volunteers/ extension workers, if any, or school teachers.

ဤကျေးရွာအချက်အလက်ကောက်ယူမှုကို အိမ်ထောင်စုစစ်တမ်း ကောက်ယူမှုပြုလုပ်သည့် ရွာတိုင်းတွင်မေးရန်။ ကွင်းကြီးကြပ်သူ (သို့) စာရင်းကောက်များသည် ရွာရှိ ရွာအုပ်ချုပ်သူ၊ ကျန်းမာရေးဝန်ထမ်း၊ ကျေးရွာအခြေစိုက် အဖွဲ့အစည်းများ (သို့) ကျေးရွာအခြေပြု သင်တန်းဆရာ/ဆရာမ များ၊ လုပ်အားပေးများ (သို့) ကျောင်းဆရာ/ဆရာမ များအားမေးရန်။

ECTIO	ON 1: VILLAGE PROFILE (ကျေးရွာ	သွင်ပြင်လက္ခဏာ)
1	State/Region ပြည်နယ်/တိုင်းဒေသကြီး	
2	Township name မြို့နယ်အမည်	
3	Village tract name ကျေးရွာအုဝ်စု	
4	Village name ကျေးရွာအမည်	
4.1	Is this Village Shac Thot Project Village? ဒီကျေးရွာက ရှေ့သို့စီမံကိန်းကျေးရွာလား။	Yes
5.	Village MIMU Code (if available) ஓள் MIMU Code	
.A1.1	Name of Key respondent (Gender/ Age) မေးမြန်းသူအမည်	; Male(ကျား)/ Female(မ); Age(အသက်)
A1.2	His/her position/title ရာထူး	
A1.3	His/her contact number ဆက်သွယ်ရန်ဖုန်း	
A2.1	Name of alternate respondent အခြားဖြေကြားသူ	; Male(ကျား)/ Female(မ); Age(အသက်)
A2.2	His/her position/title ရာထူး	
A2.3	His/her contact number ဆက်သွယ်ရန်ဖုန်း	

For Shae Thot Project Village ရေသိစီမံကိန်း ကျေးရာဖြစ်က မွေးရန်။

	Do you know Shae Thot Active consortiu partners? ရှေ့သို့စီမံကိန်းမှာပါဝင်တဲ့ အဖွဲ့အစည်းတွေသိလာ		Yes No	1			
6	Active consortium partners စီမံကိန်းတွင်ပါဝင်သော အဖွဲ့ အစည်းများ			7. Year of beginning activities for Shae Thot ရှေ့သို့စီမံကိန်းစတင်သည့်နှစ်		not	
	MSI	I					
	Pact	2					
	UNHabitat	3					
	Worth	4					
	CESVI	.5					
6	Phased out consortium partners လုပ်ငန်းပြီးသွားသော အဖွဲ့အစည်းများ		7. Year of pha ရှေ့သို့စီမံကိန်း			or Shae '	Thot
	UNHabitat	3					
	WORTH	4					

[If Q6 answers not blank, then ask:] Q6 ကိုဖြေဆိုထားပါက မေးရန်။

8	Name of PACT Implementing Partners who are working in this village. MA ရွာတွင် PACT နှင့် ပူးပေါင်းဆောင်ရွက်လျှက်ရှိသော မိတ် ဖက်အဖွဲ့အစည်းများ၏ အမည်များ-	Activities (လုပ်ဆောင်ချက်များ)
1		
2		
3		
4		
5		

9	What improvement have you observed in your community as a result of these programs (Shay Thot?)? (MSI/Pact/UNHabitat/Worth/CESVI) ရှေ့သို့စီမံကိန်းမှ မိမိပတ်ဝန်းကျင်မှာ ဘာတွေတိုးတက်	
	ပြောင်းလဲလာတာတွေသတိထားမိပါသလဲ။	
	(MSI/Pact/UNHabitat/Worth/CESVI)	

Ask All Village: ကျေးရွာအားလုံးကိုမေးရန်

10	Name of other organizations who have worked in this village in the last 5 years? လွန်ခဲ့သော ၅ နှစ်အတွင်းဒီရွာမှာ အခြား ဘယ်အဖွဲ့အ စည်းတွေ စိမ်ကိန်းတွေ ရှိခဲ့ပါသလဲ။	Activities (we would like to have precoded list of activities, please find our suggestions below this question) ဆောင်ရွက်ခဲ့သည့်လုပ်ဆောင်ချက်များ ကိုအောက်ဖော်ပြပါ ယေားမှ ကုခ်ကိုရေးသားပါ။
11		
2		
3		
4		
5		

Code	Acti	vities (ဆောင်ရွက်ခဲ့သည့်လုပ်ဆောင်ချက်များ)
Î	Build common infrastructure	အခြေခံလိုအပ်ချက်များ အဆောက်အအုံ၊ ရေတွင်းရေကန်၊ လမ်းပန်းဆက်သွယ်ရေး
2	Build individual housing	သီးသန့်အိမ်များ တည်ဆောက်ပေးခြင်း
3	Access to finance	ငွေကြေးရရှိမှု
4	Agricultural supports	စိုက်ပျိုးရေးအတောက်အပုံများ
5	Livestock related supports	မွေးမြူရေးဆိုင်ရာအထောက်အပုံများ
6	Health	ကျန်းမာရေး
7	Education	ပညာရေး
8	Emergency after shock help	ဘေးအန္တရယ်ဖြစ်ပြီးနောက် အရေးပေါ် အထောက်အပံ့များ
9	Forestry	သစ်တော
10	Food security & nutrition	စားနပ်ရိက္ခာဖူလုံမှုနှင့်အဟာရ
111	Water & Sanitation	ရေနှင့်သန့်ရှင်းရေး
12	Energy	စွမ်းအင်
13	Other (Specify)	ශලින:

11.	Do you have a Village Development Committee (VDC)?	Yes 1 No 2
	ရပ်ရွာဖွံ့ဖြိုးရေးကော်မတီ ဒီရွာမှာရှိပါသလား။	ရှိပါသည် 1 မရှိပါ 2 >>skip to Q12
Ha.	How many members do you have in your VDC? ရပ်ရွာဖွံ့ဖြိုးရေးကော်မတီ တွင်အဖွဲ့ဝင်ဘယ်နှစ် ယောက်ရှိပါသလဲ။	Write number အရေအတွက်
1 Ib.	In the last year, how many times has the VDC meet to discuss community issues? လွန်ခဲ့တဲ့နှစ်က ရပ်ရွာဖွံ့ဖြိုးရေးကော်မတီနဲ့ ရပ်ရွာ	Write number အရေအတွက်

	အရေးဆွေးနွေးမှုများအတွက် ဘယ်နှစ်ကြိမ် လောက် တွေ့ဆုံဖြစ်ပါသလဲ။	
11c.	In the last three years, how often has the VDC typically met to discuss community issues? လွန်ခဲ့တဲ့သုံးနှစ်က ရပ်ရွာဖွံ့ဖြိုးရေးကော်မတီက ရပ်ရွာအရေးဆွေးနွေးမှုများအတွက် ပုံမှန်ဘယ်နှစ် ကြိမ်လောက်တွေ့ဆုံဖြစ်ပါသလဲ။	[] Once per week or more often တစ်ပတ်တစ်ကြိမ် (သို့) တစ်ကြိမ်ထက်ပို [] Every two weeks နှစ်ပတ်တစ်ကြိမ် [] Every three weeks သုံးပတ်တစ်ကြိမ် [] Once a month တစ်လတစ်ကြိမ် [] Once every two months နှစ်လတတစ်ကြိမ် [] Less often than two months နှစ်လတစ်ကြိမ်
11d.	How does your VDC identify issues that are addressed by your committee. ရပ်ရွာကိစ္စရပ်များကို ရပ်ရွာဖွံ့ဖြိုးရေးကော်မတီမှ ဘယ်လို ဆောင်ရွက်ပါသလဲ။	
11e.	Once an issue has been identified, what is the process to resolve it? အကြောင်းအရာကိစ္စတစ်ခုတင်ပြလာပါက အဲ့ဒီဟာကို ဘယ်လိုဖြေရှင်းတဲ့ အဆင့်ဆင့်ကိုဖော်ပြပါ။	
11f.	Are any of your VDC activities related to the different Shae Thot programs? ရပ်ရွာဖွံ့ဖြိုးရေးကော်မတီရဲ လှုပ်ရှားမှုတွေက Shae Thot ရဲ့မတူညီသောစီမံကိန်းများနှင့် ဆက်စပ် နေ ပါသလား။	Yes
11g.	If yes, which program(s)? To what extent have these activities been influenced by the Shae Thot program? ရှိပါသည်ဆိုက ဘယ်စီမံကိန်းပါလဲ။ အဲ့ဒီစီမံကိန်းတွေ က ဘယ်လောက်အတိုင်းအတာထိ Shae Thot စီမံ ကိန်းကို အကျိုးသက်ရောက် မှုရှိပါသလဲ။	VCD Program GreatExtent SomeExtent NotVeryMuch Not at all လုပ်စောင်ရက်များ အကျိုးအများ တရွိပ္ပဲအကျိုး နည်းနည်းပဲအ လုံးဝအကျိုးသ ကြီးရှိတယ် သက်ရောက် ကျိုးသက်ရောက် က်ရောက်မှုမရှိ [] Health [] [] [] ကျန်းမာရေး [] [] [] [] Livelihoods အသက်မွေး ဝမ်းကျောင်း [] [] [] [] Food security စားနှစ်ရိက္ခာဖူလုံမှု [] [] Water သောက်သုံးရေ [] [] [] [] [] Governance အုပ်ချုပ်မှုစနစ်
12	Do you have Village Development Funds	Yes

	(VDF) in your village? ရပ်ရွာဖွံဖြိုးရေးရံပုံငွေ အဖွဲ့ ဒီရွာမှာရှိပါသလား။	ရှိပါသည် 1 မရှိပါ 2 >>skip to Q13
12a.	In your opinion, how important are village development funds in providing resources for community-based initiatives? ရပ်ရွာအခြေစိုက် လုပ်ငန်းတွေအတွက် လိုအပ်တဲ့ အရင်းအမြစ်တွေ ထောက်ပံ့ပေးဖို့ရပ်ရွာဒေသဖွံ့ဖြိုးရေး ရန်ပုံငွေက ဘယ်လောက်အထိ အရေးကြီးပါသလဲ။ သင့်အမြင်ကို ပြောပါ။	[] Very important အရမ်းအရေးကြီး [] Somewhat important တရျို့တဝက်အရေးကြီး [] Not important အရေးမကြီးပါ။
12b	Please explain why you think so. Why do you think that? ဘာဖြစ်လို့အဲ့လိုထင်တာလဲဆိုတာရှင်းပြပေးပါ။ ဘာကြောင့်အဲဒီလို စဉ်းစားမိတာလဲ။	[Open ended- a few sentences]
13	[If 11=Yes] Has your VDC led to other activities (not related to Shae Thot) intended to improve life in your village (Y/N) If yes, please describe. ရပ်ရွာဖွံဖြိုးရေးကော်မတီကအခြားလုပ်ဆောင်ချက် တွေကို ဦးဆောင်ပြီး လုပ်ဆောင်ချက် များရှိသလား။ အဲ့ဒီ လုပ်ဆောင်ချက်တွေက ရှေ့သို့ နဲ့ ဆက်နွယ်မှုရှိ ပါ သလား။	[Open ended but can add codes] Yes

SECTION 2: VILLAGE LEVEL INFORMATION (ကျေးရွာအဆင့်သတင်းအချက်အလက်)

1. Hous	eholds (အိမ်ထောင်စုဝင်များ)	Total (စုစုပေါင်း)	
1.1	# of households		
2. Villa	ge population (ကျေးရွာလူဦးရေ)	Total (စုစုပေါင်း)	
2.1	Male (ကျား)	- 0	
2.2	Female (w)	<u>(</u>	

3. Land e

Sr	Type of land (မြေအမျိုးအစား)	Percentage of : ရာခိုင်နှုန်းဘယ်လောက်လဲ
	(record for the major types present in village) (ရွာတွင်လက်ရှိ အဓိကရှိသော မြေအမျိုး အစားကိုမှတ်ပါ။)	(based on land area) (မြေဧရိယာပေါ် မူတည်ပြီး)
3.1	Le (wet) လယ်မြေ (အစိုဓာတ်ရှိသောမြေ)	
3.2	Ya (dry) ယာမြေ (ခြောက်သွေ့သောမြေ)	110
3.3	Kaing (Islands etc) ကိုင်း (ကျွန်းမြေစသည့်)	
3.4	Garden ဥယျာဉ်	
3.5	Dani (swamp lands) ဓနိ (ဒီရေတော)	
3.6	Taungya (shifting cultivation) တောင်ယာ	
3.7	Other(specify) 1	1
3.8	Other(specify) 2	1
3.8	Other(specify) 2 කළිලා:	<u> </u>
Ī	Total စုစုပေါင်း	

4. Vil	llage assets (ကျေးရွာဝိုင်ဆိုင်မှု)	Total (စုစုပေါင်း)	
4.1	Power tiller ထွန်စက်	11	
4.2	Thresher ချေလှေ့စက်	111	
4.3	Rice mill ဆန်စက်		
4.4	Pond ရေကန်	11	
4.5	Tube well(Hand/ treadle pump) အဝီစီတွင်း(လက်တုံကင်)		
4.6	Tube well (Motor pump) အဝီစီတွင်း(စက်)	11	
4.7	Shallow well လက်ယက်တွင်း	0==0	
4.8	Powered water pump ရေစုပ်စက်	<u></u>	
4.9	Generator မီးစက်	- II	
4.10	Trawlarjee ထော်လာဂျီ		
4.11	Repair shop စက်ပြင်ဆိုင်		
4,12	Grocery shop ကုန်စုံဆိုင်	1 - 1	
4.13	Phone φδ:	11	
4.14	Other I (Please specify) အခြား (ဖော်ပြပါ)	<u></u>	
4.15	Other 2 (Please specify), အခြား (ဖော်ပြပါ)	1 1 1	
4.16	Other 3 (Please specify) အခြား (ဖော်ပြပါ)	7	
4.17	Other 4 (Please specify) အခြား (ဖော်ပြပါ)	-11	

		Distance from village (mile)(it within village, record as '0'. If "0", then skip b, c, d, e, f, g for that response.) ရွာမှအကွာအရေး (မိုင်) ရွာအတွင်းမှာဆိုရင် 'က' ဟုမှတ်ပါ။ 'က' ဖြစ်ခဲ့ရင် b, c, d, e, f, g ရေးခွန်းများကိုကျော် သွားပါ။	Most common mode of transport အများဆုံးအသုံးပြု သည့်ဆက်သွယ်ရေး		Time needed (One- way) (minutes) သွားဖို့အတွက်အရှိန် ဘယ် လောက်လိုလဲ (အသွားတစ်ကြောင်း)		Cost (Kyats) (Oneway) ဘယ်လောက်ကျလဲ (လမ်းကြောင်းတစ် ကြောင်း)	
			Rainy Season ရိုးရာသီ	Dry මොත් හැ ආභ්	Rainy Season မိုးရာလီ	Dry ခြောက် သွေ့ ရာသီ	Rainy Seuson - - - - - - - - - - - - -	Dry ခြောက် သွေ့ ရာသီ
		a	ь	c	d	e	f	g
5.1	Nearest town အနီးဆုံးမြို့							
5.2	Nearest Rural or Sub-rural health centre အနီးဆုံးကျေးလက်ကျေးရွာ ကျန်းမာရေဌာန							
5.3	Primary school (govt) အစိုးရမှုလတန်းကျောင်း							
5.4	Middle school (govt) အစိုးရအလယ်တန်းကျောင်း							
5.5	High school (govt) အစိုးရအထက်တန်းကျောင်း							
5.6	Bank නත්							
5.7	Grain bank/seed bank မျိုးစေ့ဘဏ်							
5.8	Community building ကျေးရွာအဆောက်အဦး							
5.9	Private clinic ပုဂ္ဂလိကဆေးခန်း							
5.10	Monastery ဘုန်းကြီးကျောင်း							
5.11	Market (weekly) ဈေး(အပတ်စဉ်)							

Codes for Column b and c:

B & C ကော်လံအတွက်ကုခ်

On foot (ခြေလျင်)	I
Ox-cart/ horse cart (နွား/မြင်းလှည်း)	2
Trailer Jeep (ထော်လာဂျီ)	3
Bicycle (စက်ဘီး)	4
Motorcycle(မော်တော်ဆိုင်ကယ်)	5
Car (ကား)	6
Boat (လှေ)	7
OtherSpecify(အခြား(ဖော်ပြပါ)	99

6. Standard of road access to the village: TICK ONE THAT BEST DESCI ရွာသို့ရောက်သည့် လမ်းအခြေအနေကို ဖော်ပြပေးပါ။ (SA)		
No road reaching all the way to the village (eg access by water sea/river) ရွာသို့ကုန်းလမ်းမရှိ (ဥပမာ- ရေလမ်းခရီးဖြင့်သာ သွားလာရန်ရှိသည်)	1	
Rough track reaching all the way to the village (bullock cart or walking only) လမ်းကြမ်း(နွားလှည်း (သို့)လမ်းလျှောက်၍သာသွားလို့ရ)	2	-
Rough track Suitable for trawlargee but not for cars/trucks လမ်းကြမ်း-ထော်လာဂျီနှင့်သာသင့်တော် (ထရပ်ကားနှင့်ကားများသွား၍မရ)	3	
Accessible by car/truck in dry weather only ခြောက်သွေ့ရာသီမှသာ ကား၊ထရပ်ကားများသွားနိုင်	4	7
Accessible by car/truck in all weather ရာသီမရွေး ကား၊ ထရပ်ကားများ သွားနိုင်	5	

	Type (အမျိုးအစား)	Yes 1 No 0 ရရှိသည် 1 မရရှိပါ 0	If 'yes', No. of HH ရရှိသည် ဆိုပါက အိမ်ထောင်စုအရေအတွက်
7. Avail	ability of electricity လျှပ်စစ်ရရှိမှု		
7.1	Electricity (Govt) အစိုးရလျှပ်စစ်	1_1	

7.2	Electricity organized by village ရပ်ရွာမှစီစဉ်ထားသောလျှပ်စစ်မီး	II	II
7.3	Electricity (Private/commercial generator) ပုဂ္ဂလိပိုင်စီးပွားဖြစ်ဆောင်ရွက်ထားရှိသောလျှပ်စစ်မီး	<u> </u>	<u> </u>
7.3	Electricity by solar home system အိမ်သုံးဆိုလာမီးစနစ်	<u> </u>	II

8. Water sources in the village ရွာရှိရေအရင်းအမြစ်

	Main water source ရေအရင်းအပြ	ရှိစ် ခြစ်	Quantity အရေအတွက်	Purpose of use	All-year-round availability တစ်နှစ်ပတ်လုံးရရှိပါ သည်။ Yes
8.1	River	1	a	b 	c
8.2	Creek ချောင်း	2		II	<u></u>
8.3	Pond ကန်	3		<u></u>	
8.4	Brick well အုတ်ကန်	4		<u></u>	<u></u>
8.5	Hand-dug well လက်ယက်တွင်း	5			
8.6	Tube Well (Motor pump) အဝီစိ (မော်တာသုံး)	6		<u> </u>	<u> </u>
8.7	Tube well (Hand pump) အဝီစိ (လက်တုံကင်)	7			Ш
8.8	Spring water (natural) စမ်းရေ (သဘာဝ)	8		<u> </u>	II
8.9	Spring water (stored) စမ်းရေ(သိုလှောင်ထားသော)	9			
8.10	Public water supply system အများသုံးရေစနစ်	10		<u> </u>	<u> </u>
8.11	Dam ရေကာတာ	11		<u></u>	l1

8.12	Rain water storage tank မိုးရေလှောင်ကန်	12	<u> </u>
8.13	Other (specify)	13	L.
8.14	Other (specify)	14	
8.15	Other (specify)	15)

9.1	Have there been cases of Malaria in the past 12 months in this village? ရွာတွင်လွန်ခဲ့သော(၁၂)လအတွင်း ငှက်ဖျားဖြစ်ပွားမှုများရှိခဲ့ပါသလား။	Yes
		မရှိဝါ

Village Selection Process

Stage/Region	Urban/Rural
Sample Township	City/Sub township
	Ward/Village Tract
	Village
Record of random selection	
Total households = Number of	sample households → K=
Number of digit = Row = Column =	
First sample household no = 1 Second sample	household no = and so on

Sr	Name of head of household	Father name of head of household	Address	Sample unit No.
1				
2				
3				
4				
5				
6				
7				
8				
9				
10				
11				
12				
13				
14				
15				
16				
17				
18				
19				
20				
21				
22				
23				
24				
25				
26				
27				
28				
29				
30				

RESPONDENT	CONTACT INFORMATION		
Name			
Address (street	address)		
Landmarks/ dire	ctions to help locate house		
Telephone numbers	Mobile phone		
(include area code)	Home		
code)	Other		
Additional conta	ct I		
	Name		
	Address		
	Telephone numbers (include area code)		
Additional conta	ct 2		
	Name		
	Address		
	Telephone numbers (include area code)		
questions about involuntarily.	it and any questions I have asl	s been read to me. I have had the ked have been answered to my s	
Name:			
Signature:		Date	_(DD/MM/YYYY)

ANNEX IX: EVALUATION STATEMENT OF WORK

SECTION C – STATEMENT OF WORK

FINAL PERFORMANCE EVALUATION OF USAID/BURMA SHAE THOT: THE WAY FORWARD ACTIVITY

SUMMARY INFORMATION

Activity/Project Name	Shae Thot (The Way Forward)
Implementer	Pact, Inc.
Cooperative Agreement #	AID-486-A-11-00010
Type of Evaluation	Final Performance Evaluation
Total Estimated Ceiling of the Evaluated Project/Activity(TEC)	\$70,000,000.00
Life of Project/Activity	September 2011 to March 2018
Active Geographic Regions	Kayah State (Balawkhe, Hpasawng and Mese Townships) Magway Region (Aunglan, Magway, Pakokku, Salin, Seikphyu, Sinbaungwe, Yenangyaung, Yasagyo Townships) Mandalay Region (Madaya, Meiktila, Myingyan, Nyaung-U and Pyin Oo Lwin Townships) Sagaing Region (Budalin, Monywa, Pale and
Development Objective(s) (DOs)	This Activity contributes to Embassy Yangon's Integrated Country Strategy FY2015-FY2017, Goal # 4 "Burmese people, households, communities and systems are more stable,
USAID Office	USAID Burma, Office of Democracy & Governance – Humanitarian Assistance

BACKGROUND

Cyclone Nargis struck Burma in May 2008, resulting in the worst natural disaster in Burma's history and caused significant damage and suffering. In response, the U.S. Government provided significant assistance for immediate relief and rehabilitation efforts, as well as sustained humanitarian recovery in Nargis-affected communities of the Ayeyawaddy Delta. However, profound humanitarian needs and entrenched poverty were present in many communities throughout Burma, including the central Dry Zone area.

In 2011, Burma officially dissolved the military junta and established a nominally civilian government, bringing an end to nearly 50 years of military rule. In 2012, the U.S. Government announced the exchange of Ambassadors between the United States and Burma, and formally affirmed the U.S. –Burma Partnership for Democracy, Peace and Prosperity during President Obama's historic visit to Yangon (Yangon) that year. Since then, the U.S. Government has prioritized support to Burma's transition in the areas of national reconciliation, democratic governance, improving the legal and regulatory environment for trade and investment, building healthy and resilient communities, and regional economic integration.

As one of the U.S. Government's first major assistance investments implemented in Burma, USAID initiated a five-year, \$55 million USD project is to provide humanitarian assistance in three key sectors – maternal child health, livelihoods/food security, and water/sanitation/hygiene (WASH) – to communities in Central Burma, later refined to target Yangon Division, the Dry Zone (Magway and Mandalay divisions, southern Sagaing division, and northern Bago division), and subsequently expanded to include Kayah State. The project emphasizes building of community-based knowledge, improving community participation and gender integration. The approach for this expanded humanitarian assistance project in Burma was to address pressing humanitarian needs while creating opportunities for inclusive community participation and transparent, accountable decision-making.

After the launch of Shae Thot, ongoing reforms, significant private sector growth and a dynamic operating environment opened new opportunities for the project to respond to the changing needs of Burmese society, especially in areas recovering from decades of conflict. Following a 2012 ceasefire agreement between the government and the Karenni National Progressive Party (KNPP), an ethnic armed group active in Kayah State, Shae Thot conducted a feasibility assessment for expanded programming in Kayah State in September 2012.

Based on this assessment and a request from Kayah State Government, USAID expanded the program to Kayah State in May 2013 and revised the program description to reflect new directions, scope and geography. Shae Thot's expansion to underserved townships in southern Kayah presented an opportunity to leverage program resources to achieve noticeable impact in communities affected by decades of armed conflict and chronic underdevelopment. This geographic expansion also demonstrated that U.S. assistance addresses the needs not only of the central, ethnic-majority Burmese areas, but also ethnic-minority areas. Shae Thot baseline survey was conducted in April 2013 and Mid-term Performance Evaluation was undertaken in May 2015.

DESCRIPTION OF THE PROBLEM, DEVELOPMENT HYPOTHESIS(ES), AND THEORY OF CHANGE

After nearly 50 years of misrule by military junta, there have been a lot of unmet needs in humanitarian assistance particularly in health, food security and livelihoods, water and sanitation, and strengthening civil society and building the capacity of community groups. Shae Thot is an integrated model for humanitarian assistance in Burma, recognizing that health, livelihoods, food security, and water are inextricably linked. In each community, Shae Thot provides a comprehensive set of services, building off of existing community structures and empowering

communities to build leadership capacity, self-sufficiency and resilience. Shae Thot puts communities at the center of the development process and facilitates a coordinated process through which they can make decisions around how to best use resources and time.

The development hypothesis for the Shae Thot project is that by addressing health, income, and water needs, which rank as the most needed interventions in the targeted population, the lives of the poorest and most vulnerable households will improve and death and suffering will be reduced. Furthermore, with capacity building, awareness raising and resource mobilization, communities will be able to address shorter-term humanitarian and longer-term development needs because supporting existing and new village-based community-based organizations will be critical to achieving long-term and sustainable program results.

Activity interventions in each of the four target sectors are guided by distinct theories of change to get the intended results.

<u>Maternal and Child Health</u> – If communities have increased understanding of maternal and child health issues, accessibility to health services and access to resources for health care, then maternal, newborn and child mortality will be decreased in target areas.

<u>Livelihoods and Food Security</u> – If communities have increased access to sustainable financial services, opportunities for increased income diversity and small microenterprise ownership, and improved agricultural techniques, then food security at the household level will be increased in target areas.

Water, Sanitation and Hygiene (WASH) – If communities have improved infrastructure for WASH and knowledge on effective management of WASH infrastructure and improved hygiene behaviors, then increased access to sufficient quantities of safe water, potable water and improved hygiene will be attained in target areas.

<u>Strengthened Community Institutions</u> – If community members and community groups are involved in the planning, prioritization, coordination and management of development interventions in an accountable and transparent way, then social and community institution will be strengthened to contribute and maintain sustainable development in target areas.

Results Framework

Goal Reduced suffering and death among the people of Central and Southeastern Burma			
Objective A	Objective B	Objective C	Objective D
Decreased maternal, newborn and child mortality.	Improved household-level food security	Increased access to sufficient quantities of safe water, potable water and improved hygiene	Strengthened social and community institutions for development
Intermediate Results	Intermediate Results	Intermediate Results	Intermediate Results
Enhanced capacity of communities to prioritize and solve problems around MCH issues Reduction in pregnancy-related and neo-natal morbidity and mortality Improved health and development of young children	Increased household income and resilience Increased agricultural production at the household level Strengthened safety nets for the most food-insecure	Increased household-level access to sufficient quantities of safe water Increased household-level access to potable water Improved sanitation and hygiene behaviors	Communities unite around a shared vision and goals Community institutions are able to address development needs Communities, civil society and government collaboratively address local development needs
Key outcomes	Key outcomes	Key outcomes	Key outcomes
Communities have localized knowledge to prevent, diagnose, treat or refer MCH-related illnesses Communities have immediate access to resources for health care, including emergencies Improved capacity of local and township health systems to address community MCH needs Increased access to family planning services and knowledge of options More women receive key antenatal care interventions More women deliver with a skilled birth attendant who stays for 6 hours after birth Improved postnatal follow-up Improved nutrition for children Improved prevention and treatment of childhood diseases Communities more effectively monitor and nurture their children	Increased access to fair and sustainable financial services Increased income diversity and small microenterprise ownership Expanded access to and use of more effective agricultural techniques and inputs, including seeds, irrigation, soil and post-harvest storage Increased household ownership of and capacity to manage healthy livestock Enhanced opportunities for most-inneed households to access community savings funds Improved nutrition of the most inneed	Improved infrastructure makes potable water more available and less costly Improved sustainable community management of water infrastructure Increased quality of available water Increased use of water purification equipment Improved household and community sanitation infrastructure Improved household hygiene behaviors, especially among children	Communities articulate a shared civilidentity Community groups plan, prioritize, coordinate and collaborate with each other to achieve development goals Improved accountability, transparency and representation in community governance Communities are better able to mobilize and manage resources More frequent and enhanced communication and learning across communities Communities Communities Communities Local CSOs have stronger organizational and technical capacity Local CSOs strengthen networks

SUMMARY STRATEGY/PROJECT/ACTIVITY/INTERVENTION TO BE EVALUATED

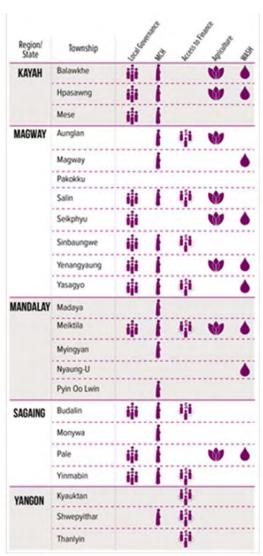
Since September 2011, Shae Thot, "The Way Forward," has provided comprehensive, holistic services in maternal and child health (MCH), livelihoods and food security, and water, sanitation and hygiene (WASH) through an integrated, community-driven development model unique to the Burma context. Shae Thot is implemented by a consortium of Pact, Marie Stopes International, Cesvi, UN-Habitat and PGMF, who coordinate to deliver overlapping and complementary support to communities.

Shae Thot has empowered more than two million people to take self-directed steps to meet their development needs, while building stronger, more resilient communities. Shae Thot partners have been active in a total of 2,424 villages across 23 townships in the Dry Zone, Yangon, and Kayah State. Shae Thot has trained more than a million people in child health and nutrition programs and provided more than half a million people with access to improved water sources. The program has disbursed \$38.2 million in agricultural and rural loans, and almost 90,000 clients have benefitted from Shae Thot financial services. Additionally, Shae Thot has facilitated the creation and election of 1,125 Village Development Committees (VDCs). Through VDCs, citizens exercise basic democratic governance, make decisions about transparent resource allocation, create shared safety nets, and build plans for their future.

The Shae Thot model demonstrates that health, livelihoods, food security clean water and improved sanitation are inextricably linked and have a synergistic effect on development. To achieve sustainable results across these areas, Shae Thot employs an integrated approach across sectors that strengthens community-level governance through VDCs and promotes financial sustainability through Village Development Funds (VDFs). Sector-specific interventions vary according to needs and priorities within each community and are intended to: decrease maternal, newborn and child mortality; improve household-level food security; increase access to sufficient quantities of safe water, potable water and improved hygiene; and strengthen social and community institutions for development.

Maternal and Child Health (MCH) – Shae Thot's improving MCH approach to includes community-based action and mobile clinical services. Volunteer health workers called "Change Agents" are trained in safe pregnancy, diagnosing and treating common illnesses, and facilitating emergency care. They are linked to Mothers Groups, networks of mothers who meet weekly to learn about and discuss MCH-related illnesses, hygiene and nutrition. In addition, Shae Thot has established Village Health and Development Funds (VHDFs), through which communities raise funds from household-level contributions. VHDFs can provide immediate access to financial resources for health emergencies, addressing a common barrier to vital MCH care and services. Shae Thot also addresses this barrier through strengthening the role of auxiliary midwives and deploying mobile clinics to targeted villages at least once every six weeks to offer a range of family planning services.

<u>Livelihoods and Food Security</u> – Household-level food insecurity is widespread in central and southeastern Myanmar as a result of repeated devastation caused by natural disasters and ongoing instability due to decades of armed conflict. Shae Thot takes a dual approach towards improving livelihoods and food security that includes expanded access to financial services and improved agricultural techniques. Credit provision



Life-of-Project Sectoral Interventions by Township

services both institutional and savings-group models – are combined with microenterprise training to promote income generation. In addition, Shae Thot provides technical assistance and resources in support of agricultural diversification and intensification, including new techniques, improved irrigation and livestock management.

<u>Water, Sanitation and Hygiene (WASH)</u> – Shae Thot's WASH activities are conducted through building community members' hands-on kills in order to develop and maintain local expertise. The project trains local carpenters, masons and artisans to create low-cost, low-technology solutions for constructing bio-sand water filters, deep-tube or hand-dug wells, mini-dams, access roads, sanitation for community schools, or other types of water and sanitation infrastructure. Community grants are a central element of the WASH strategy, enabling communities and groups to develop joint plans for infrastructure projects. In addition, training community volunteers on hygiene promotion promotes sustainable behavior change across the community.

<u>Strengthened Community Institutions</u> – In each project village, Shae Thot forms or supports an existing Village Development Committee (VDC), comprised of democratically-elected village members who are independent from village authorities. Through these committees, Shae Thot supports inclusive and participatory village decision making and transparent and accountable community planning, implementation and monitoring. Through the implementation of a Local Partner Initiative (later called the Civil Society Partner Initiative), the project works with a small number of local organizations operating in MCH, livelihoods and WASH sectors to strengthen their organizational capacity and implement complementary interventions in the Dry Zone and Kayah State.

In May 2016, the Shae Thot project was extended by 18 months to consolidate its impact in MCH, livelihoods, and WASH, while scaling up support to VDCs and building linkages with local government institutions. In the extension phase, Shae Thot is working to deepen interventions for a more sustained impact in current villages, increase integration of sector services at the village level, strengthen VDCs as the primary institution at the community level, engage with local government actors as the Government of Burma (GoB) decentralizes, and continue partnering with local organizations to build stronger civil society voice. The Shae Thot project has concentrated efforts in 1,039 villages in 13 townships in the Dry Zone and Kayah State during the extension period. Shae Thot is currently in the final months of implementation and most activities are planned to end in late 2017 to allow sufficient time for project close-out.

SUMMARY OF THE PROJECT/ACTIVITY MONITORING, EVALUATION, AND LEARNING (MEL) PLAN

The Performance Management Plan for Shae Thot builds upon the project's Results Framework, linking objectives to expected intermediate results and outcomes, with appropriate indicators and performance targets for measurement. The project is monitored to determine overall efficiencies and if project implementation is on track and evaluated to determine overall effectiveness in achieving the project's expected outcomes, results and objectives. The project's monitoring system identified a series of both output and outcome indicators, as well as annual performance targets, with progress reported to USAID on a quarterly basis. Targets are revised annually to reflect updated work plans and adjustments due to past achievements. Data sources include preand post-test results, committee and other village institution record keeping, clinic records, and activity logs. In 2012, a baseline assessment of the project was conducted to capture the initial status of key maternal and child health, food security and livelihoods, and WASH variables in the intended intervention and comparison communities in the Dry Zone. The baseline assessment surveyed 4,400 respondents in 220 villages – 3,040 respondents in 152 villages targeted for the

intervention and 1,360 respondents in 68 villages not intended to be involved in the project. The baseline used two quantitative questionnaires, one at the household level and one for village characteristics. The mid-term evaluation used mixed methods, including quantitative and qualitative data sources. A quantitative household survey based on the baseline questionnaire was conducted with a representative sample of 4,680 households – 3,640 in Shae Thot areas and 1,040 in comparison areas. The midterm evaluation was conducted in the same areas as the baseline assessment, with the addition of villages in townships where project implementation had just begun. Ten focus group discussions and 57 in- depth interviews were conducted to provide qualitative data on project outcomes and integration.

Internal and external analyses have been undertaken throughout the project's lifecycle to assess progress, identify best practices, and evaluate project interventions. These include regular application of the Community Organization Performance Index (COPI), participatory community learning and assessment techniques, an external mid-term evaluation, a General Accountability Office Program Performance Audit, an external political economy analysis of local governance dynamics, and an external integrated development model analysis. An illustrative list of internal and external resources that should inform this final evaluation is listed below and will be provided to the evaluation team after award.

Project Evaluations & Learning

- Performance Audit GAO (July 2015)
- Local Governance Political Economy Analysis (May 2017)
- Integrated Development Model Analysis (June 2017)
- Shae Thot Performance Management (i.e., Monitoring, Evaluation and Learning) Plan (FY 2012-2017)
- Shae Thot Annual Reports (Years 1-5)
- Social Return on Investment of Shae Thot's Livelihoods Work (September 2016)

External Resources

- Myanmar Population and Housing Census (August 2014)
- Myanmar Demographic and Health Survey (2015-2016)
- World Development Indicators, World Bank (2016)
- 2016 Human Development Report, United Nations Development Programme
- The State of Local Governance: Trends in Myanmar A Synthesis of people's perspectives across all States and Regions, UNDP (2015)
- Achieving Health Equity in Contested Areas of Southeastern Myanmar, Asia Foundation (June 2016)
- Ethnic conflict and Social services in Contested areas of Myanmar, Asia Foundation (June 2014)

EVALUATION QUESTIONS

The following evaluation questions, in their entirety, must be addressed during the evaluation.

Question 1: To what extent have Shae Thot activities contributed to achieving the project's

expected outcomes, intermediate results, objectives and goal in targeted communities? In answering this question, the offeror should address the following focus areas:

1a: Improved maternal, newborn and child health;

1b: Improved household-level food security and income generation;

1c: Increased access to sufficient quantities of water, potable water and improved hygiene; and

1d: Strengthened social and community institutions for development.

Question 2: To what extent has a multi-sectoral and integrated community development approach contributed to achieving Shae Thot's expected outcomes, results and objectives?

2a. Are there unintended positive or negative effects of this approach?

Question 3: How has the Shae Thot model contributed to the sustainability of project investments, results and/or outcomes?

3a: What elements of this model that promotes sustainability could be applied to similar community development interventions?

3b. Are there certain characteristics of various operating environments that make interventions more or less sustainable?

Question 4: To what extent have Shae Thot activities – and the project as a whole – advanced equality and inclusiveness in project communities in terms of gender equality, inclusion of other marginalized groups, social protection and/or service delivery?

4a. What are some key good practices and/or lessons learned that could be replicated in other community development initiatives?

EVALUATION DESIGN AND METHODOLOGY

To support determination of evaluation design and methodology, the limitations of baseline survey and mid- term evaluations are described below.

Limitations in baseline Survey Sampling design

Due to the methods of selecting the non-treatment villages, selection bias in the results is possible, though using statistical matching in future survey rounds can minimize this.

While the longitudinal design chosen is the most robust design for measuring impact, it is likely to result in a decreased sample size at the midterm and endline rounds. If statistical matching is used, this will also decrease the sample size.

The difference in sample size between the treatment and non-treatment cohorts means that we can measure the treatment group with greater precision than the non-treatment group and have a greater probability of discovering a significant change in the treatment group than in the non-treatment. All of these trade-offs were made with the intention of making the best use of the resources available.

Respondent response bias

While the questions utilize widely accepted criteria for recall time period, recall bias is a limitation, particularly for questions related to agricultural and health service utilization.

There is concern that some responses may be inaccurate due to cultural norms: respondents may be unwilling to answer questions related to household food security and hunger negatively, thus resulting in the high degree of food security suggested by the survey results.

Limitations in Mid-term Evaluation (MTE)

The MTE was modeled on the baseline study as much as possible. However, the later articulation of the integrated approach and community governance as key elements of Shae Thot meant that there were no baseline measurements related to these objectives. Activities in Kayah and Yangon also had no baseline measurement, which, combined with the heightened sensitivities and language barriers in Kayah, led to a decision not to conduct the household survey in either region. Instead, five focus group discussions were held in Yangon and Kayah to discuss what is working, what are the challenges on the ground, and to solicit program recommendations.

Because of the data filtering required, described in detail in the analysis section above, the sample size and statistical power of the results were reduced. Project villages were deliberately chosen to be those most in- need. Comparison villages are also often closer to urban areas, meaning they likely also benefited more from increasing investments in infrastructure and services currently happening in Myanmar. This limited the value of the comparison group as a counterfactual.

This evaluation is expected to use mixed methods, including quantitative and qualitative data collection and analysis. The evaluation is expected to conduct a household survey with existing in-country local research firm that specializes in this area, based on the baseline and mid-term survey questionnaire, among a statistically representative sample size. In addition to the quantitative household survey, the evaluation will collect supplementary qualitative information through key informant interviews and focus group discussions to describe the project context and sufficiently capture results that may not be captured in the quantitative data. Interview and focus group questions should be based on a preliminary analysis of the baseline and midline survey data, desk review materials and existing program data, and focus on the changes in communities and for beneficiaries, due to project activities, how communities feel about the project, intended and unintended outcomes, and project sustainability. Key informants may include USAID and project staff, members of VDCs and VDC sub-groups (mother's groups, agriculture and livestock groups, village development funds, farmer's groups, etc.), microfinance and savings group participants, VDC patrons, township administrators, midwives, auxiliary midwives, and mobile clinic patients.

The evaluator will determine an appropriate sample and questionnaire, as well as key informant and focus group discussion questions, in consultation with USAID. Interviews and focus group discussions are expected to be conducted in a representative subset of villages made up of project beneficiaries. Government approval may be required for travel to certain project areas, particularly in Kayah State, and may limit data collection.

Quantitative data should be analyzed using difference in difference, and qualitative data should be analyzed using most significant change, or other appropriate methods. The evaluator will propose an appropriate method in consultation with USAID. The illustrative design matrix is included to support the identification of specific evaluation methods pertinent to each evaluation question.

Questions	Suggested Data Sources (*)	Suggested Data Collection Methods	Data Analysis Methods
1. To what extent have Shae Thot activities contributed to achieving the project's expected outcomes, intermediate results, objectives and goal in targeted communities? In answering this question, the offeror should address the following focus areas: 1a: Improved maternal, newborn and child health; 1b: Improved household- level food security and income generation; 1c: Increased access to sufficient quantities of water, potable water and improved hygiene; and 1d: Strengthened social and community institutions for development.	Documents (including. performance monitoring data, mid- term evaluation, baseline survey, etc.), national statistics, project staff, implementing partners, local stakeholders, beneficiaries.	Key informant interviews, questionnaires or surveys, focus group discussions, direct observation, desk review.	[To be determined by evaluation team] [Requested level of disaggregation—age, gender, ethnicity, location (region, townships), etc]
2. To what extent has a multi-sectoral, integrated community development approach contributed to achieving Shae Thot's expected outcomes, results and objectives? 2a. Are there unintended positive or negative effects of this approach?	Documents (including. performance monitoring data, mid- term evaluation, Integrated Development Model Analysis (June 2017), project staff, implementing partners, local stakeholders, beneficiaries.	Primarily qualitative: Key informant interviews, focus group discussions, direct observation, and most significant change stories.	[To be determined by evaluation team] [Requested level of disaggregation—age, gender, ethnicity, location (region, townships), etc]

3. How has the Shae Thot model contributed to the sustainability of project investments, results and/or outcomes? 3a: What elements of this model that promotes sustainability could be applied to similar community development interventions? 3b. Are there certain characteristics of various operating environments that make interventions more or less sustainable?	Documents (including. performance monitoring data, mid- term evaluation, Integrated Development Model Analysis (June 2017), project staff, implementing partners, local stakeholders, beneficiaries.	Primarily qualitative: Key informant interviews, in-depth interviews, focus group discussions, direct observation, and most significant change stories.	[To be determined by evaluation team] [Requested level of disaggregation—age, gender, ethnicity, location (region, townships), etc]
4. To what extent have Shae Thot activities – and the project as a whole – advanced equality and inclusiveness in project communities in terms of gender equality, inclusion of other marginalized groups, social protection and/or service delivery? 4a. How can these results be replicated in other community development initiatives?	Documents (including. performance monitoring data, mid- term evaluation, Integrated Development Model Analysis (June 2017), Local Governance Political Economy Analysis (May 2017) project staff, implementing partners, local stakeholders, beneficiaries.	Primarily qualitative: Key informant interviews, focus group discussions, direct observation, individual in-depth interviews, and most significant change stories.	[To be determined by evaluation team] [Requested level of disaggregation—age, gender, ethnicity, location (region, townships), etc]

EVALUATION TEAM

The evaluation team shall consist of the following members:

KEY PERSONNEL:

One (1) **evaluation team lead/integrated community development expert** with experience evaluating multi- sectoral, integrated community development approaches using mixed methods. Experience in Asia and/or Southeast Asia required and experience in Burma highly desired. The Team Lead will have ultimate responsibility for the technical approach, analysis, findings,

recommendations and successful management of the evaluation.

One (1) **research specialist** with experience evaluating humanitarian or community development approaches and extensive knowledge of the operating environment in Burma. Must speak, read and write Myanmar language and English. S/he will be responsible for ensuring technically sound information and analysis throughout the planning, data collection, analysis and reporting processes. S/he will ensure that the data gathered adequately addresses the evaluation questions.

NON-KEY PERSONNEL:

Data analyst with experience evaluating humanitarian or development projects in Burma, including experience analyzing quantitative and qualitative data, leading focus group discussions and administering key informant interviews. Must speak and read Myanmar language. English preferred. They will contribute to the development of the evaluation design and methods, provide technical supervision and quality control for data collection, code and analyze the data, and assist in reporting.

Field supervisors with experience overseeing field data collection of a similar scale and scope to what is required for this evaluation. Must speak and read Myanmar language. Field supervisors will be responsible for ensuring data is collected effectively, efficiently and in a conflict-sensitive manner.

Field workers/survey enumerators experienced at administering household surveys or similar data collection methods in an impartial, unbiased and conflict-sensitive manner. Must speak and read Myanmar language. Ethnic languages spoken in Kayah State preferred. Field workers/survey enumerators will be responsible for administering household surveys and collecting other relevant quantitative and qualitative data in an effective, efficient and conflict-sensitive manner.

Data entry workers familiar with statistical data entry methods and procedures. Must speak and read Myanmar language and English. Data entry workers will be responsible for accurately inputting quantitative and qualitative data into spreadsheets, statistical analysis software, or other platforms for coding and analysis.

Interpreter/administrative assistant/notetaker with experience translating development issues and concepts in Myanmar language among diverse groups and with sufficient administrative and organizational skills to successfully support execution of this scope of work. Must speak, read and write Myanmar language and English. The interpreter/administrative assistants/notetaker will be responsible for translation of written materials and interpretation in meetings, key informant interviews, focus group discussions or other tasks related to this evaluation. The interpreter/administrative assistants/notetaker will also provide logistical support including travel arrangements, meeting arrangements, and other administrative tasks as needed.

Advisory support from the contractor's **technical specialists**, as appropriate, in maternal and child health, food security and livelihoods and/or WASH. Must have extensive experience evaluating interventions in relevant sectors. Experience in Asia and/or Southeast Asia required. Experience in Burma preferred. These specialists will work closely with the evaluation team lead,

evaluation specialist and research analysts to advise on the evaluation design, findings, conclusions and recommendations related to their area of technical expertise.

As part of the team and to provide the support from the mission, Monitoring and Evaluation Specialist from USAID/Burma office will be involved in this evaluation process including but not limited to evaluation design, data collection and reporting.

All team members will be required to provide a signed statement attesting to a lack of conflict of interest or describing any existing conflict of interest.

The evaluation team shall demonstrate familiarity with USAID's Evaluation Policy (Attachment 1) and guidance included in the USAID Automated Directive System (ADS) in Chapter 201. The contractor is responsible for making all travel, transportation and lodging arrangements as per the evaluation work plan. Logistical support in-country will be responsibility of the contractor. A representative of USAID may participate in the meetings with government officials and field data collections.

[END OF SECTION C]

ANNEX X: EVALUATION TEAM

SI conducted this evaluation with a team of highly skilled evaluation and sectoral specialists that thoroughly reviewed and analyzed available documentation through desk review, designed qualitative and quantitative data collection instruments, oversaw enumerator training, conducted KIIs and FGDs, analyzed and presented findings, and developed conclusions and recommendations in the evaluation report. The ET comprised two key personnel, a Team Leader and a Research Specialist. The team was supported by a Data Analyst from Third Eye, **Mr. San Naing**, who provided overall guidance to the survey enumerator teams and oversaw the data entry and coding process. **Ms. Angie Aung**, a translator/logistician, who managed the ET's field agenda while in-country for data collection. Ms. Aung worked closely with all evaluation stakeholders to manage logistics, arrange travel between data collection sites, and organize meetings. Ms. Aung also provided interpretive services to the Team Leader during KIIs and FGDs.

Dr. Nassrin Farzaneh, Team Leader, is a senior research, monitoring and evaluation adviser with over 15 years of experience designing, managing and conducting program evaluations and developing results-based management frameworks and reporting systems for community mobilization/participation, child survival, reproductive health, HIV/AIDS, and economic development related programs/projects funded by USAID and other donors. She has extensive experience in Asia, northeast Asia, and Burma. Dr. Farzaneh brings demonstrated experience evaluating multi-sectoral, integrated community development approaches using mixed methods, having led numerous impact and performance evaluations using both quantitative/statistical and qualitative analysis. She holds a PhD in Sociomedical Sciences from Columbia University. As Team Leader, Dr. Farzaneh was responsible for designing the evaluation approach, developing data collection tools, collecting qualitative data, and analyzing data, and preparing the evaluation report.

Mr. Aung Tun, Research Specialist, is an experienced researcher with over eight years of professional experience evaluating humanitarian and community development approaches for international development donor-funded projects. As an evaluation team member on the Final Evaluation of USAID's Inclusive Natural Resource Management project, Mr. Tun assisted the Team Leader in all aspects of research design and methodology, providing expert local operating environment context, particularly in the research design and methodology phase. Mr. Tun also contributed to the final evaluation report to ensure it considered the local political, economic, and social context. He is a native speaker and writer of Bamar and is proficient in English. Mr. Tun worked with the Team Leader to collect and analyze qualitative data and ensure that all data collection protocols and findings were contextualized.

The ET was supported by an SI home office team of **Dr. Olga Rostapshova**, **Meredith Feenstra**, **Julia Kresky**, and **Tommie Thompson**, who provided technical direction to the evaluation, oversaw technical quality, ensured contractual and budgetary compliance, and provided administrative and logistical support. The home office team was principally responsible for overseeing quantitative data collection and conducting quantitative data analysis, supported quality assurance on all data collection instruments and deliverables and ensured successful implementation of SI's data quality assurance approaches.

ANNEX XI: DISCLOSURE OF CONFLICTS OF INTEREST

Disclosure of Conflict of Interest for USAID Evaluation Team Members

Name	Nassrin Farzaneh
Title	Ms
Organization	Social Impact
Evaluation Position?	■ Team Leader ☐ Team member
Evaluation Award Number (contract or other instrument)	AID-482-TO-17_00002
USAID Project(s) Evaluated (Include project name(s), implementer name(s) and award number(s), if applicable)	USAID Shae Thot
I have real or potential conflicts of	☐ Yes ■ No
interest to disclose.	
If yes answered above, I disclose the following facts: Real or potential conflicts of interest may include, but are not limited to: 1. Close family member who is an employee of the USAID operating unit managing the project(s) being evaluated or the implementing organization(s) whose project(s) are being evaluated. 2. Financial interest that is direct, or is significant though indirect, in the implementing arganization(s) whose projects are being evaluated or in the outcome of the evaluation. 3. Current or previous direct or significant though indirect experience with the project(s) being evaluated, including involvement in the project. 4. Current or previous work experience or seeking employment with the USAID operating unit managing the evaluation or the implementing organization(s) whose project(s) are being evaluated. 5. Current or previous work experience with an organization that may be seen as an industry competitor with the implementing organization(s) whose project(s) are being evaluated. 6. Preconceived ideas toward individuals, groups, organizations, or objectives of the particular projects and organizations being evaluated that could bias the evaluation.	

Signature	11.6%	
Date	9/4/2017	

Name	Aung Tun
Title	Mysiciate-
Organization	85
Evaluation Position?	Team Leader Team member
Evaluation Award Number (contract or other instrument)	The state of the s
USAID Project(s) Evaluated (Include project name(s), implementer name(s) and award number(s), if applicable)	
I have real or potential conflicts of interest to disclose.	☐ Yes 🗖 No
If yes answered above, I disclose the following facts: Beal or potential conflicts of interest may lockade, but are not limited to: 1. Close family member who is an employee of the USAID operating unit managing the project(s) being evaluated or the implementing organization(s) whose project(s) are being evaluated. 2. Financial interest that is direct, or is significant though indivect, in the implementing organization(s) whose project one being evaluated or in the outcome of the evaluation. 2. Current or previous direct as significant though indivect experience with the project (s) being evaluated or in the outcome of the evaluation. 3. Current or previous literations of the project design or previous literations of the project. 4. Current or previous work experience or seeking employment with the USAID operating unit managing the evaluation or the implementing organization(s) whose project(s) are being evaluated. 5. Current or previous work experience with in organization that may be seen as an industry competitor with the implementing argumization(s) whose project(s) are being evaluated. 6. Preconceived ideas toward individuals, groups, organizations, ar objectives of the particular projects and organizations being evaluated that could bigs the evaluation.	

Signature	19	-
Date	第一引-知1子	

Name	Meredith Feenstra
Title	Program Associate
Organization	Social Impact
Evaluation Position?	Team Leader Team member
Evaluation Award Number (contract or other instrument)	AID-486-I-14-00001 / AID-482-TO-00002
USAID Project(s) Evaluated (Include project name(s), implementer name(s) and award number(s), if applicable)	Burma Shae Thot
I have real or potential conflicts of	Yes No
interest to disclose.	
If yes answered above, I disclose the	
following facts: Real or potential conflicts of interest may include, but are not limited to: 1. Close family member who is an employee of the USAID operating unit managing the project(s) being evaluated or the implementing organization(s) whose project(s) are being evaluated. 2. Financial interest that is direct, or is significant though indirect, in the implementing organization(s) whose projects are being evaluated or in the outcome of the evaluation. 3. Current or previous direct or significant though indirect experience with the project(s) being evaluated, including involvement in the project design or previous iterations of the project. 4. Current or previous work experience or seeking employment with the USAID operating unit managing the evaluation or the implementing organization(s) whose project(s) are being evaluated. 5. Current or previous work experience with an organization that may be seen as an industry competitor with the implementing organization(s) whose project(s) are being evaluated. 6. Preconceived ideas toward individuals, groups, organizations, or objectives of the particular projects and organizations being evaluated that could bias the evaluation.	

Signature	Meinstee
Date	September 4, 2017

Name	Julia Kresky
Title	Program Assistant - Impact Evaluation
Organization	Social Impact, Inc.
Evaluation Position?	☐ Team Leader ■ Team member
Evaluation Award Number (contract or other instrument)	AID-486-I-14-0001 / AID-482-TO-00002
USAID Project(s) Evaluated (Include project name(s), implementer name(s) and award number(s), if applicable)	Burma Shae Thot
I have real or potential conflicts of	☐ Yes ■ No
interest to disclose.	
If yes answered above, I disclose the	
following facts: Real or potential conflicts of interest may include, but are not limited to: 1. Close family member who is an emplayee of the USAID operating unit managing the project(s) being evaluated or the implementing organization(s) whose project(s) are being evaluated. 2. Financial interest that is direct, or is significant though indirect, in the implementing organization(s) whose projects are being evaluated or in the outcome of the evaluation. 3. Current or previous direct or significant though indirect experience with the project(s) being evaluated, including involvement in the project design or previous iterations of the project. 4. Current or previous work experience or seeking employment with the USAID operating unit managing the evaluation or the implementing organization(s) whose project(s) are being evaluated.	
evaluatea. 5. Current or previous work experience with an organization that may be seen as an industry competitor with the implementing organization(s) whose project(s) are being evaluated. 6. Preconceived ideas toward individuals, groups, organizations, or objectives of the particular projects and organizations being evaluated that could bias the evaluation.	

Signature	Julia Kresky
Date	12/19/2017

Name	Olga Rostapshova
Title	Technical Director
Organization	Social Impact
Evaluation Position?	☐ Team Leader ☐ Team member
Evaluation Award Number (contract or other instrument)	AID-486-I-14-00001 / AID-482-TO-00002
USAID Project(s) Evaluated (Include project name(s), implementer name(s) and award number(s), if applicable)	Burma Shae Thot
I have real or potential conflicts of interest to disclose.	☐ Yes ■ No
If yes answered above, I disclose the following facts: Real or potential conflicts of interest may include, but are not limited to: 1. Close family member who is an employee of the USAID operating unit managing the project(s) being evaluated or the implementing organization(s) whose project(s) are being evaluated. 2. Financial interest that is direct, or is significant though indirect, in the implementing organization(s) whose projects are being evaluated or in the outcome of the evaluation. 3. Current or previous direct or significant though indirect experience with the project(s) being evaluated, including involvement in the project design or previous iterations of the project. 4. Current or previous work experience or seeking employment with the USAID operating unit managing the evaluation or the implementing organization(s) whose project(s) are being evaluated. 5. Current or previous work experience with an organization that may be seen as an industry competitor with the implementing organization or objectives of the particular projects and organizations being evaluated that could bias the evaluation.	

Signature	Olga Rostapskova	
Date	9/14/2017	

Name	Tommie Thompson
Title	Quantitative Analyst
Organization	Social Impact
Evaluation Position?	☐ Team Leader ■ Team member
Evaluation Award Number (contract	AID-486-I-14-0001 / AID-482-TO-00002
or other instrument)	AID-400-1-14-00017 AID-402-10-00002
USAID Project(s) Evaluated (Include	Burma Shae Thot
project name(s), implementer	
name(s) and award number(s), if	
applicable)	
I have real or potential conflicts of	☐ Yes ■ No
interest to disclose.	
If yes answered above, I disclose the	
following facts:	
Real or potential conflicts of interest may include,	
but are not limited to:	
Close family member who is an employee of the USAID operating unit managing the project(s)	
being evaluated or the implementing	
organization(s) whose project(s) are being	
evaluated.	
Financial interest that is direct, or is significant though indirect, in the implementing	
organization(s) whose projects are being	
evaluated or in the outcome of the evaluation.	
3. Current or previous direct or significant though	
indirect experience with the project(s) being evaluated, including involvement in the project	
design or previous iterations of the project.	
Current or previous work experience or seeking	
employment with the USAID operating unit	
managing the evaluation or the implementing	
organization(s) whose project(s) are being evaluated.	
5. Current or previous work experience with an	
organization that may be seen as an industry	
competitor with the implementing	
organization(s) whose project(s) are being evaluated.	
6. Preconceived ideas toward individuals, groups,	
organizations, or objectives of the particular	
projects and organizations being evaluated that	
could bias the evaluation.	

Signature	Tommie Thompson
Date	1/8/2018

U.S. Agency for International Development
1300 Pennsylvania Avenue NW
Washington, D.C. 20004